

# FOR THE YEAR ENDED JUNE 30, 2023

# ROBERT SPRAGUE

OHIO TREASURER



88 East Broad Street Columbus, Ohio 43215 IPAReport@ohioauditor.gov (800) 282-0370

Governing Board State Treasury Asset Reserve of Ohio (StarOhio) and the Investment Trust Fund of StarOhio 30 East Broad Street, 10th Floor Columbus, Ohio 43215

We have reviewed the *Independent Auditor's Report* of the State Treasury Asset Reserve of Ohio (StarOhio) and the Investment Trust Fund of StarOhio, Franklin County, prepared by Plante & Moran, PLLC, for the audit period July 1, 2022 through June 30, 2023. Based upon this review, we have accepted these reports in lieu of the audit required by Section 117.11, Revised Code. The Auditor of State did not audit the accompanying financial statements and, accordingly, we are unable to express, and do not express an opinion on them.

Our review was made in reference to the applicable sections of legislative criteria, as reflected by the Ohio Constitution, and the Revised Code, policies, procedures and guidelines of the Auditor of State, regulations and grant requirements. The State Treasury Asset Reserve of Ohio (StarOhio) and the Investment Trust Fund of StarOhio is responsible for compliance with these laws and regulations.

Keith Faber Auditor of State Columbus, Ohio

November 16, 2023



### **TABLE OF CONTENTS**

	Page
Treasurer's Letter	2
Management's Discussion & Analysis of Financial Condition and Results of Operations (Unaudited)	3
Independent Auditor's Report	4
Financial Highlights	6
Statement of Investments	7
Statement of Assets and Liabilities	11
Statements of Operations	12
Statements of Changes in Net Position	13
Notes to Financial Statements	14
Appendix (Unaudited)	21
Service Providers	23



# ROBERT SPRAGUE

Dear Public Funds Managers,

It is an honor to provide the State Treasury Asset Reserve of Ohio (STAR Ohio) annual report for the state fiscal year ending June 30, 2023.

Local communities are the heartbeat of the Buckeye State. In so many ways, their collective strength and fiscal well-being dictates the overall economic strength of the State of Ohio. As Ohio Treasurer and the chief administrator of STAR Ohio, I remain as committed as ever before to protecting public monies and supporting local government partners throughout the state.

For decades, STAR Ohio has been a trusted and secure investment option for public funds managers across Ohio. The program provides government subdivisions with the ability to invest in a highly rated public investment pool. Since 1995, STAR Ohio has maintained Standard & Poor's highest rating (AAAm), demonstrating a long history of soundness and security.

During FY 2023, STAR Ohio added yet another chapter of record-setting success and new all-time highs to its storied history. The year saw the program exceed \$22 billion in assets for the first time ever – reaffirming the confidence and trust public entities have in this time-tested investment pool. Additionally, more than \$766 million in investment income was distributed to participating entities throughout FY 2023. This was a striking and significant increase over the \$48 million distributed in the previous fiscal year.

We hope you find the following report to be comprehensive and informative, and we invite you to share your ideas and feedback about STAR Ohio. Your thoughts help us to continuously improve STAR Ohio and optimize the investment pool's performance.

For questions about STAR Ohio, please contact us via email at **info@starohio.com** or by phone at 1-800-648-STAR (7827).

Robert Sprague

Sincerely,

Robert Sprague

Ohio Treasurer

### MANAGEMENT'S DISCUSSION & ANALYSIS OF FINANCIAL CONDITION and results of operations (unaudited)

### BACKGROUND

The State Treasury Asset Reserve of Ohio ("STAR Ohio") is a statewide investment pool ("Pool") managed and administered by the Office of the Ohio Treasurer (the "Treasurer"). Participation is offered to Ohio's political subdivisions and state agencies as a means to invest in a portfolio of high-grade, short-term investment securities. The objectives of STAR Ohio are preservation of capital, maintenance of liquidity, and provision of current income. STAR Ohio is similar in concept to a registered investment company, commonly called a "money market mutual fund". The discussion and analysis below is based upon currently known facts and conditions that we judge to have had a material effect on STAR Ohio's financial condition and operations.

The Treasurer is committed to maintaining STAR Ohio as a top-rated investment option for its participants. As such, the level of safety in the Pool is attributed to the constant monitoring of credit ratings for issuers of investments held by STAR Ohio. An additional level of safety is the custodial arrangement requiring the Pool's assets be held in a specific trust account at the Depository Trust & Clearing Corporation designated for STAR Ohio. Both measures ensure that the underlying assets of STAR Ohio are highly rated, secure, and readily available to the Pool.

### OVERVIEW OF FINANCIAL CONDITION

During the fiscal year ended June 30, 2023, STAR Ohio's net position increased by approximately \$3.7 billion, or 20%, due to net subscriptions. Receipts for many of Ohio's political subdivisions were higher than anticipated and investing in STAR Ohio proved to be an attractive investment option for money that was not immediately needed to cover expenditures.

The Federal Open Market Committee ("FOMC") continues to be vigilant in its efforts to tame persistent inflation. FOMC actions during the fiscal year 2023 have increased the Federal Funds Rate seven times. At the start of fiscal year 2023, the FOMC target range was 1.50% to 1.75%. The fiscal year ended with an FOMC target range of 5.00% to 5.25%. Consequently, the STAR Ohio yield has been able to increase in line with the FOMC's target rate. STAR Ohio's daily yield was 5.28% on June 30, 2023.

STAR Ohio's objectives of safety and liquidity have continued to make the Pool a valuable investment vehicle for Ohio's public fund managers. STAR Ohio maintains its AAAm rating from Standard & Poor's, the highest rating possible for a local government investment pool.

### **OVERVIEW OF OPERATIONS**

STAR Ohio's average yield for fiscal year 2023 was 3.91%. As of June 30, 2023, STAR Ohio held approximately 35% of its portfolio in assets that mature or can otherwise be liquidated within one week.

### INDEPENDENT AUDITOR'S REPORT

To the Treasurer of the State of Ohio, Robert Sprague State Treasury Asset Reserve of Ohio

### Report on the Audit of the Financial Statements

#### Opinion

We have audited the accompanying statement of assets and liabilities, including the statement of investments, of State Treasury Asset Reserve of Ohio (STAR Ohio) as of June 30, 2023 and the related statements of operations and changes in net position and the financial highlights for each of the two years in the period then ended and the related notes to the financial statements, which collectively comprise State Treasury Asset Reserve of Ohio's basic financial statements.

In our opinion, the accompanying financial statements referred to above present fairly, in all material respects, the financial position of STAR Ohio as of June 30, 2023 and the changes in its net position and its financial highlights for each of the two years in the period then ended in accordance with accounting principles generally accepted in the United States of America.

### Basis for Opinion

We conducted our audit in accordance with auditing standards generally accepted in the United States of America (GAAS) and the standards applicable to financial audits contained in Government Auditing Standards issued by the Comptroller General of the United States. Our responsibilities under those standards are further described in the Auditor's Responsibilities for the Audit of the Financial Statements section of our report. We are required to be independent of STAR Ohio and to meet our other ethical responsibilities in accordance with the relevant ethical requirements relating to our audit. We believe that the audit evidence we have obtained is sufficient and appropriate to provide a basis for our audit opinion.

### Responsibilities of Management for the Financial Statements

Management is responsible for the preparation and fair presentation of the financial statements in accordance with accounting principles generally accepted in the United States of America and for the design, implementation, and maintenance of internal control relevant to the preparation and fair presentation of financial statements that are free from material misstatement, whether due to fraud or error.

In preparing the financial statements, management is required to evaluate whether there are conditions or events, considered in the aggregate, that raise substantial doubt about STAR Ohio's ability to continue as a going concern for 12 months beyond the financial statement date, including any currently known information that may raise substantial doubt shortly thereafter.

#### Auditor's Responsibilities for the Audit of the Financial Statements

Our objectives are to obtain reasonable assurance about whether the financial statements as a whole are free from material misstatement, whether due to fraud or error, and to issue an auditor's report that includes our opinion. Reasonable assurance is a high level of assurance but is not absolute assurance and, therefore, is not a guarantee that an audit conducted in accordance with GAAS and Government Auditing Standards will always detect a material misstatement when it exists. The risk of not detecting a material misstatement resulting from fraud is higher than for one resulting from error, as fraud may involve collusion, forgery, intentional omissions, misrepresentations, or the override of internal control. Misstatements are considered material if there is a substantial likelihood that, individually or in the aggregate, they would influence the judgment made by a reasonable user based on the financial statements.

In performing an audit in accordance with GAAS and Government Auditing Standards, we:

- Exercise professional judgment and maintain professional skepticism throughout the audit.
- Identify and assess the risks of material misstatement of the financial statements, whether due to fraud or error, and
  design and perform audit procedures responsive to those risks. Such procedures include examining, on a test basis,
  evidence regarding the amounts and disclosures in the financial statements.
- Obtain an understanding of internal control relevant to the audit in order to design audit procedures that are
  appropriate in the circumstances but not for the purpose of expressing an opinion on the effectiveness of STAR
  Ohio's internal control. Accordingly, no such opinion is expressed.

- Evaluate the appropriateness of accounting policies used and the reasonableness of significant accounting estimates
  made by management, as well as evaluate the overall presentation of the financial statements.
- Conclude whether, in our judgment, there are conditions or events, considered in the aggregate, that raise substantial
  doubt about STAR Ohio's ability to continue as a going concern for a reasonable period of time.

We are required to communicate with those charged with governance regarding, among other matters, the planned scope and timing of the audit, significant audit findings, and certain internal control-related matters that we identified during the audit.

#### Required Supplementary Information

Accounting principles generally accepted in the United States of America require that the management's discussion and analysis on page 3 be presented to supplement the basic financial statements. Such information is the responsibility of management and, although not a part of the basic financial statements, is required by the Governmental Accounting Standards Board, which considers it to be an essential part of financial reporting for placing the basic financial statements in an appropriate operational, economic, or historical context. We have applied certain limited procedures to the required supplementary information in accordance with auditing standards generally accepted in the United States of America, which consisted of inquiries of management about the methods of preparing the information and comparing the information for consistency with management's responses to our inquiries, the basic financial statements, and other knowledge we obtained during our audit of the basic financial statements. We do not express an opinion or provide any assurance on the information because the limited procedures do not provide us with sufficient evidence to express an opinion or provide any assurance.

### Other Information

Management is responsible for the other information included in the annual report. The other information comprises the appendix but does not include the basic financial statements and our auditor's report thereon. Our opinion on the basic financial statements does not cover the other information, and we do not express an opinion or any form of assurance thereon.

In connection with our audit of the basic financial statements, our responsibility is to read the other information and consider whether a material inconsistency exists between the other information and the basic financial statements or whether the other information otherwise appears to be materially misstated. If, based on the work performed, we conclude that an uncorrected material misstatement of the other information exists, we are required to describe it in our report.

### Report on Summarized Comparative Information

Flante & Moran, PLLC

We have previously audited STAR Ohio's 2022 financial statements, and we expressed an unmodified audit opinion on those audited financial statements in our report dated August 24, 2022. In our opinion, the summarized comparative information presented herein as of and for the year ended June 30, 2022 is consistent, in all material respects, with the audited financial statements from which it has been derived.

### Other Reporting Required by Government Auditing Standards

In accordance with Government Auditing Standards, we have also issued our report dated August 21, 2023 on our consideration of STAR Ohio's internal control over financial reporting and on our tests of its compliance with certain provisions of laws, regulations, contracts, grant agreements, and other matters. The purpose of that report is solely to describe the scope of our testing of internal control over financial reporting and compliance and the results of that testing, and not to provide an opinion on the effectiveness of STAR Ohio's internal control over financial reporting or on compliance. That report is an integral part of an audit performed in accordance with Government Auditing Standards in considering STAR Ohio's internal control over financial reporting and compliance.

August 21, 2023

# STATE TREASURY ASSET RESERVE OF OHIO FINANCIAL HIGHLIGHTS Data for each share outstanding throughout the year

	Year ended June 30,		
	20	23	2022
Net asset value, beginning of year	\$ 1	1.00	\$ 1.00
Net investment income	0.0	391	0.0028
Distributions from net investment income	(0.0)	391)	(0.0028)
Net asset value, end of year	\$ 1	1.00	\$ 1.00
Total Return	3.9	91%	0.28%
Ratio/Supplemental Information			
Expenses as a percentage of average net assets (1)	0.03	88%	0.041%
Net investment income as a percentage of average net assets (1)	3.9	91%	0.28%
Net position, end of year	\$22,134,625	,628	\$18,443,766,552

<sup>(1)</sup> These percentages should not be construed as representative of the yield or expenses related to future investment in STAR Ohio.

# STATE TREASURY ASSET RESERVE OF OHIO STATEMENT OF INVESTMENTS JUNE 30, 2023

Principal Amount/ Shares			Maturity Date	Amortized Cost (Note C)
		Federal Agency Issues and U.S. Treasury Obligations — 4.6%		
\$	25,000,000	Federal Farm Credit Bank Debentures, 0.28%	9/14/23	\$ 24,746,917
	25,000,000	Federal Home Loan Bank Floating Rate Notes, 4.50%	8/28/23	25,000,000
	50,000,000	Federal Home Loan Bank Debentures, 4.50% - 5.46%	9/6/23 - 3/15/24	50,000,000
	25,000,000	Federal National Mortgage Association Debentures, 5.13%	2/9/24	25,000,000
	550,000,000	U.S. Treasury Bills, 5.12% - 5.36%	7/20/23 - 10/24/23	544,842,073
	348,000,000	U.S. Treasury Floating Rate Notes, 5.28%	7/31/23 - 10/31/23	347,962,327
		Total Federal Agency Issues and U.S. Treasury Obligations	-	\$ 1,017,551,317
		Negotiable Certificates of Deposit — 24.7%		
\$	150,000,000	Bank of America, 5.43% - 5.73%	11/29/23 - 12/26/23	\$ 150,000,000
	525,000,000	Bank of Montreal - Chicago, 4.26% - 5.69%	7/10/23 - 12/27/23	525,000,000
	100,000,000	Bank of Nova Scotia, 5.34% - 5.40%	11/15/23 - 11/28/23	100,000,000
	100,000,000	Barclays Bank, 5.10% - 5.56%	7/21/23 - 10/23/23	100,000,000
	50,000,000	BNP Paribas, 5.02%	8/9/23	50,000,000
	100,000,000	Credit Agricole, 5.09% - 5.19%	7/13/23 - 8/3/23	100,000,000
	25,000,000	Citigroup Global Markets, 5.01%	9/26/23	25,000,000
	650,000,000	Mizuho Securities, 5.00% - 5.78%	7/19/23 - 3/20/24	650,000,000
	350,000,000	MUFG Bank, Ltd., 5.22% - 5.86%	8/10/23 - 12/8/23	350,000,000
	135,000,000	Natixis, 5.30% - 5.60%	7/14/23 - 2/28/24	135,000,000
	500,000,000	Nordea Bank, 4.97% - 5.45%	7/6/23 - 12/7/23	500,000,000
	50,000,000	Rabobank, 5.01%	8/7/23	50,000,000
	150,000,000	Royal Bank of Canada, 5.42% - 5.86%	10/19/23 - 12/6/23	150,000,000
	725,000,000	Sumitomo Mitsui Bank, 5.34% - 5.94%	7/7/23 - 1/31/24	725,000,000
	350,000,000	Sumitomo Mitsui Trust, 5.21% - 5.57%	7/27/23 - 12/6/23	350,000,000
	200,000,000	Svenska Hanelsbanken, 5.45% - 5.77%	8/14/23 - 12/29/23	200,000,000
	425,000,000	Swedbank, 5.00% - 5.62%	7/24/23 - 12/29/23	425,000,000

Am	Principal ount/ Shares			Amortized Cost (Note C)	
\$	560,000,000	Toronto Dominion Holdings, Inc., 4.07% -			
		5.77%	8/8/23 - 3/4/24	\$ 560,000,000	
	100,000,000	Truist Bank, 5.01%	7/31/23	100,000,000	
	225,000,000	Westpac Bank, 5.25% - 5.58%	7/12/23 - 12/28/23	225,000,000	
		Total Negotiable Certificates of Deposit	-	\$ 5,470,000,000	
		Commercial Paper — 39.1%			
\$	100,000,000	Anglesea Funding, LLC, 5.17%	7/5/23	\$ 99,943,444	
Ψ	450,000,000	Bank of America NA, 5.08% - 5.57%	7/7/23 - 12/13/23	446,413,361	
	50,000,000	Bank of Montreal - Chicago, 5.76%	8/4/23	50,000,000	
	100,000,000	Barclays Bank, 5.50%	8/23/23 - 8/25/23	99,193,000	
	700,000,000	Bedford Row Funding Corp., 5.01% - 5.76%		694,814,153	
	100,000,000	BNP Paribas, 5.08% - 5.26%	9/11/23 - 11/6/23	98,599,111	
	320,000,000	Cabot Trail Funding, 5.20% - 5.72%	7/25/23 - 12/8/23	315,151,375	
	50,000,000	Canadian Imperial Holdings, 5.50%	11/30/23	48,881,111	
	150,000,000	Citigroup Global Markets, 5.28% - 5.74%	7/6/23 - 12/28/23	147,308,528	
	143,325,000	Collateralized Commercial Paper V Co., 5.07% - 5.26%	8/11/23 - 10/2/23	142,633,720	
	475,000,000	Collateralized Commercial Paper FLEX Co., 5.08% - 5.79%	7/10/23 - 12/28/23	470,679,903	
	50,000,000	Credit Agricole, 5.73%	12/5/23	48,798,514	
	365,000,000	Fairway Finance, 5.00% - 5.42%	7/12/23 - 10/13/23	362,009,296	
	165,000,000	Great Bear Funding, 5.29% - 5.47%	10/2/23 - 12/20/23	165,000,000	
	755,750,000	GTA Funding, 5.00% - 5.75%	7/7/23 - 12/18/23	746,951,972	
	50,000,000	Halkin Finance, 5.78%	12/13/23	48,728,125	
	277,160,000	ING Funding, 4.99% - 5.45%	7/5/23 - 11/9/23	274,868,320	
	200,000,000	JPMorgan Securities, LLC, 5.25% - 5.57%	10/10/23 - 3/26/24	200,000,000	
	420,000,000	Liberty Street Fund, 5.08% - 5.78%	7/5/23 - 12/22/23	413,503,681	
	295,150,000	LMA Americas, 5.11% - 5.76%	7/17/23 - 12/21/23	291,494,011	
	425,000,000	Manhattan Asset Fund, 5.28% - 5.75%	8/2/23 - 12/11/23	418,668,971	
	50,000,000	Mizuho Securities, 4.99%	7/25/23	49,836,667	
	250,000,000	MUFG Bank, Ltd., 4.98% - 5.76%	7/26/23 - 12/20/23	246,290,667	
	100,000,000	Natixis, 5.22% - 5.76%	7/5/23 - 12/26/23	98,606,778	
	95,000,000	Pricoa Global Funding, 5.19% - 5.75%	9/25/23 - 1/5/24	93,231,944	
	50,000,000	Rabobank, 5.01%	8/16/23	49,686,306	

Am	Principal nount/ Shares		Maturity Date	An	nortized Cost (Note C)
\$	435,000,000	Ridgefield Funding, 4.99% - 5.58%	7/19/23 - 11/20/23	\$	431,869,756
	200,000,000	Royal Bank of Canada, 5.51% - 5.76%	7/11/23 - 1/26/24		200,000,000
	250,000,000	Sumitomo Mitsui Trust, 5.23% - 5.61%	7/21/23 - 9/26/23		247,612,736
	600,000,000	Toyota Motor Credit Corporation, 4.98% - 5.71%	7/12/23 - 12/19/23		593,388,375
	775,317,555	U.S. Bank NA, 5.15%	7/3/23		775,317,555
	285,000,000	Victory Receivables, 5.30% - 5.75%	7/17/23 - 12/15/23		280,460,928
		Total Commercial Paper		\$ 8	8,649,942,308
		Corporate Bonds — 0.7%			
\$	125,000,000	Citigroup Global, 3.75% - 5.81%	7/20/23 - 10/18/23	\$	125,000,000
	7,400,000	John Deere Capital Corp, 5.18%	7/10/23		7,399,133
	20,000,000	Toyota Motor Credit Corp, 5.81%	12/11/23		20,000,000
		Total Corporate Bonds		\$	152,399,133
\$	77,997,809	Bank Deposits <sup>(1)</sup> — 4.8% CFBank, IntraFi Network, LLC (FDIC insured), 5.40%	7/3/23	\$	77,997,809
	51,888,265	Ohio State Bank, IntraFi Network, LLC (FDIC insured), 5.40%	7/3/23		51,888,265
	734,870,685	PNC Bank, 5.05%	7/3/23		734,870,685
	207,212,556	Truist Bank, 5.05%	7/3/23		207,212,556
		Total Bank Deposits	-	\$	1,071,969,315
		Money Market Funds <sup>(2)</sup> — 9.7%			
	1,987,783	Federated Hermes Institutional Prime Obligations Fund, 5.19%	7/3/23	\$	1,989,236
	1,454,505	Goldman Sachs Government Fund, 5.02%	7/3/23		1,454,505
	3,499,581	HSBC U.S. Government Money Market Fund, 5.02%	7/3/23		3,499,581
1	1,425,886,311	Invesco Government & Agency Portfolio - Institutional, 5.05%	7/3/23		1,425,886,311
	716,729,252	Morgan Stanley Institutional Liquidity Prime Portfolio, 5.20%	7/3/23		717,194,609
		<b>Total Money Market Funds</b>	-	\$ :	2,150,024,242

Principal Amount/ Shares		Maturity Date	Amortized Cost (Note C)
	Repurchase Agreements — 16.1%		
\$ 350,000,000	Bank of Montreal - Chicago, 5.06%, dated 6/29/23, repurchase price \$351,328,250, collateralized by various FMACs, 4.50% - 5.50%, due 8/1/52 - 6/1/53, par \$361,151,386 and fair value of \$357,000,000.	7/26/23	\$ 350,000,000
800,000,000	Bank of Nova Scotia, 5.04%, dated 6/30/23, repurchase price \$800,336,000, collateralized by various U.S. Treasury Notes, FNMAs and FMACs, 0.125% - 7.00%, due 7/31/23 - 7/1/53, par \$854,907,917 and fair value of \$816,000,034.	7/3/23	800,000,000
500,000,000	Credit Agricole, 5.04%, dated 6/30/23, repurchase price \$500,210,000, collateralized by various GNMAs, 2.00%, due 1/20/51, par \$606,905,795 and fair value of \$510,000,000.	7/3/23	500,000,000
800,000,000	HSBC, 5.04%, dated 6/30/23, repurchase price \$800,336,000, collateralized by various FNMAs and FMACs, 1.50% - 6.50%, due 6/1/31 - 6/1/56, par \$889,065,198 and fair value of \$816,000,000.	7/3/23	800,000,000
350,000,000	Mizuho Securities USA, LLC, 5.04%, dated 6/30/23, repurchase price \$350,147,000, collateralized by various FNMAs, 2.00% - 9.50%, due 9/1/23 - 1/1/57, par \$372,935,582 and fair value of \$357,000,000.	7/3/23	350,000,000
750,000,000	RBC Capital Markets, 5.04%, dated 6/30/23, repurchase price \$750,315,000, collateralized by various U.S. Treasury Bills, U.S. Treasury Notes, GNMAs and FMACs, 0.00% - 5.17%, due 7/11/23 - 2/1/53, par \$825,775,948 and fair value of \$765,000,016.	7/3/23	750,000,000
	<b>Total Repurchase Agreements</b>		\$ 3,550,000,000
	Total Investments — 99.7%		\$22,061,886,315
	Assets in excess of other Liabilities — 0.3%		\$ 72,739,313
	Net Position — 100%equivalent to \$1.00 per share for 22,134,625,628 outstanding		
	shares of the Pool		\$22,134,625,628

<sup>(1)</sup> The rate shown represents the rate at June 30, 2023.(2) The yield shown represents the 7-day yield at June 30, 2023.See Accompanying Notes to Financial Statements

# STATE TREASURY ASSET RESERVE OF OHIO STATEMENT OF ASSETS AND LIABILITIES JUNE 30, 2023

### Assets

Investments	
Federal Agency Issues and U.S. Treasury Obligations	\$ 1,017,551,317
Negotiable Certificates of Deposit	5,470,000,000
Commercial Paper	8,649,942,308
Corporate Bonds	152,399,133
Money Market Funds	2,150,024,242
Repurchase Agreements	3,550,000,000
Bank Deposits	1,071,969,315
Total Investments	22,061,886,315
Interest Receivable	78,746,391
Prepaid Expenses/Other Assets	255,060
Total Assets	\$22,140,887,766
Liabilities	
Accrued Co-Administrator Fees	\$ 134,690
Accrued Co-Investment Consultant Fees	223,947
Accrued Audit Fees	46,993
Accrued Custodian, Banking, and Transfer Agent Fees	120,224
Accrued Management Fees	123,288
Other Liabilities	12,648
Dividends Payable	5,600,348
Total Liabilities	6,262,138
Net Position	\$22,134,625,628
Capital Shares Outstanding	22,134,625,628
Participant Net Asset Value, Price Per Unit	\$ 1.00

# STATE TREASURY ASSET RESERVE OF OHIO STATEMENTS OF OPERATIONS

	Year ended June 30,			2 30,
		2023		2022
Investment Income				
Interest Income	\$	774,189,900	\$	55,394,380
Expenses				
Co-Investment Consultant Fees		2,520,866		2,314,290
Management Fees		1,500,000		1,601,370
Co-Administrator Fees		1,600,440		1,574,672
Custodian, Banking, and Transfer Agent Fees		969,200		1,056,617
Bloomberg and Pricing Fees		679,165		375,244
Audit Fees		46,754		48,280
Standard & Poor's Analytical Fees		48,000		46,649
Communication and Technology Support Services Fees		21,785		17,955
Printing and Postage Fees		25,316		17,373
Net Expenses		7,411,526		7,052,450
Net Investment Income	\$	766,778,374	\$	48,341,930

# STATE TREASURY ASSET RESERVE OF OHIO STATEMENTS OF CHANGES IN NET POSITION

	Year ended June 30,	
	2023	2022
Change in Net Position		
Operations		
Net Investment Income	\$ 766,778,374	\$ 48,341,930
Distributions to Shareholders from		
Net Investment Income	(766,778,374)	(48,341,930)
Capital Share Transactions Net Increase (Decrease) - Note F	3,690,859,076	784,286,378
Increase (Decrease) in Net Position	3,690,859,076	784,286,378
Net Position		
Beginning of Year	18,443,766,552	17,659,480,174
End of Year	\$22,134,625,628	\$18,443,766,552

### NOTE A - SUMMARY OF ORGANIZATION AND SIGNIFICANT ACCOUNTING POLICIES

Section 135.45 of the Ohio Revised Code ("ORC") permits the State's political subdivisions to pool their public funds into an investment fund managed by the Office of the Ohio Treasurer (the "Treasurer"). The State Treasury Asset Reserve of Ohio ("STAR Ohio") provides state agencies and units of local government with an investment option for their public funds.

Participation is offered to Ohio political subdivisions as defined in ORC section 135.45(F) (2)(a). The investment objectives of STAR Ohio are the preservation of capital, maintenance of liquidity, and provision of current income. There can be no guarantee that this will be achieved.

The Ohio Treasurer, Robert Sprague, through the Treasurer's Investment Department ("TOS"), serves as the administrator and investment advisor for STAR Ohio. TOS is solely responsible for decisions and manages the investment and reinvestment of STAR Ohio's assets in accordance with STAR Ohio's investment objectives and policies, subject to the general limitations of ORC section 135.143. In addition, TOS is responsible for the overall management of STAR Ohio's business affairs. For the fiscal year ended June 30, 2023, STAR Ohio compensated TOS with a management fee of \$1,500,000.

Public Funds Administrators ("PFA"), a wholly-owned subsidiary of Meeder Investment Management, Inc. ("Meeder"), is the co-administrator for STAR Ohio and provides certain clerical and administrative services for STAR Ohio. Compensation to the co-administrator is based on a percentage of daily net assets with a minimum annual fee of \$800,000.

Fifth Third Bank serves as custodian of STAR Ohio, settling security transactions and collecting investment income. Compensation to the custodian is based upon the month-end net asset value and is charged monthly in arrears.

PFA serves as the dividend and transfer agent for STAR Ohio, and is responsible for maintaining participants' account records, allocating net investment income, and producing account statements for STAR Ohio participants. Compensation to the transfer agent is based on a percentage of daily net assets with a minimum annual fee of \$240,000.

Meeder and Public Trust Advisors, LLC ("PTA") serve as co-investment consultants for STAR Ohio and are compensated based on a percentage of daily net assets.

STAR Ohio applies Governmental Accounting Standards Board ("GASB") Statement No. 72, Fair Value Measurement and Application. GASB Statement No. 72 provides guidance for determining a fair value measurement for reporting purposes and applying fair value to certain investments and disclosures related to all fair value measurements. Because STAR Ohio qualifies for reporting at amortized cost under GASB Statement No. 79, Accounting and Financial Reporting for Certain External Investment Pools and Pool Participants, the applicability

of GASB Statement No. 72 is limited to the disclosures referenced within GASB Statement No. 79.

The preparation of financial statements in conformity with accounting principles generally accepted in the United States of America requires management to make estimates and assumptions that affect the reported amounts of assets, liabilities, income and expenses, and disclosure of both contingent assets and liabilities. Actual results could differ from those estimates. The financial statements include certain prior-year comparative information, but not at the level of detail required for a presentation in accordance with Generally Accepted Accounting Principles ("GAAP"). Accordingly, such information should be read in conjunction with STAR Ohio's annual report for the year ended June 30, 2022.

STAR Ohio is not registered with the Securities & Exchange Commission as an investment company but has adopted GASB Statement No. 79, which establishes accounting and financial reporting standards for qualifying external investment pools that elect to measure all their investments at amortized cost for financial reporting purposes. This Statement also establishes accounting and financial reporting standards for state and local governments that participate in a qualifying external investment pool that measures all its investments at amortized cost for financial reporting purposes. This Statement applies to all state and local governments. This Statement amends GASB Statement No. 31, Accounting and Financial Reporting for Certain Investments and for External Investment Pools, and GASB Statement No. 59, Financial Instruments Omnibus.

STAR Ohio reserves the right to limit participant transactions to \$250,000,000 per day. Transactions in all of a participant's accounts will be combined for this purpose. Twenty-four hours advance notice to STAR Ohio is appreciated for purchases or redemptions of \$100,000,000 or more. For the fiscal year ended June 30, 2023, there were no limitations or restrictions on any participant withdrawals due to redemption notice periods, liquidity fees, or redemption gates.

### NOTE B - FAIR VALUE MEASUREMENT

STAR Ohio's investments on the Statement of Assets and Liabilities are presented at amortized cost, in accordance with GASB Statement No. 79. Information regarding the fair value of investments held by STAR Ohio is presented below in accordance with GASB Statement No. 72.

STAR Ohio categorizes the fair value measurements within the fair value hierarchy established by GAAP. The hierarchy is based on the valuation inputs used to measure the fair value of the asset. Level 1 inputs are quoted prices in active markets for identical assets; level 2 inputs are significant other observable inputs; level 3 inputs are significant unobservable inputs. Investments that are measured at fair value using the net asset value per share (or its equivalent) as a practical expedient are not classified in the fair value hierarchy below.

In instances where inputs used to measure fair value fall into different levels in the below fair value hierarchy, fair value measurements in their entirety are categorized based on the lowest level input that is significant to the valuation. STAR Ohio's assessment of the significance of

particular inputs to these fair value measurements requires judgment and considers factors specific to each asset or liability.

A description of the valuation techniques applied to STAR Ohio's major categories of assets when measured at fair value follows:

Investments in registered open-end investment companies, including money market funds, are valued at the daily redemption value as reported by the underlying fund and are categorized as level 1 of the fair value hierarchy.

Short-term notes (including federal agency issues, U.S. government agency obligations, U.S. Treasury obligations, negotiable certificates of deposit, commercial paper, corporate obligations, municipal bonds, and repurchase agreements) held in STAR Ohio are valued using fair valuation methodologies that incorporate market inputs such as benchmark yields, reported trades, broker/dealer quotes, issuer spreads, two-sided markets, benchmark securities, bids, and offers. Market indicators and industry and economic events are also monitored, which could require the need to acquire further market data. The fair value of these securities is determined primarily based on these level 2 inputs and are categorized as such.

For the period ended June 30, 2023, STAR Ohio did not hold any assets at any time in which significant unobservable inputs were used in determining fair value. Therefore, there are no level 3 securities.

The following table summarizes the inputs used to value STAR Ohio's assets when measured at fair value as of June 30, 2023.

Investments by Fair Value Level	Fair Value at June 30, 2023	Level 1	Level 2	Level 3	Value at Amortized Cost
Federal Agency Issues and U.S. Treasury Obligations	\$ 1,017,508,691	\$ —	\$ 1,017,508,691	\$ —	\$ 1,017,551,317
Negotiable Certificates of Deposit	5,469,670,532	_	5,469,670,532	_	5,470,000,000
Commercial Paper	8,646,508,565	_	8,646,508,565	_	8,649,942,308
Corporate Bonds	152,158,939	_	152,158,939	_	152,399,133
Money Market Funds	2,149,557,630	2,149,557,630	_	_	2,150,024,242
Repurchase Agreements	3,550,000,000	_	3,550,000,000		3,550,000,000
Totals	\$ 20,985,404,357	\$ 2,149,557,630	\$ 18,835,846,727	\$	\$ 20,989,917,000

As of June 30, 2023, STAR Ohio invested in collateralized bank deposits in the amount of \$644,550,490, uncollateralized bank deposits in the amount of \$297,032,751, and federally insured demand deposits totaling \$130,386,074, which are not included in the table above. Total investments on the Statement of Assets and Liabilities totaled \$22,061,886,315.

### **NOTE C - INVESTMENT SECURITIES**

Investment securities, other than money market funds, are valued according to the amortized cost method (which approximates fair value) whereby a security is valued at cost adjusted for the amortization of any premiums or accretion of any discounts over the period until maturity. The difference between the amortized cost and the fair value of the portfolio was -\$4,512,643 as of June 30, 2023. Investments in money market funds are valued at quoted market values.

Security transactions are accounted for on the trade date (the day that the order to buy or sell is executed). Interest income is determined on an accrual basis, with earned discounts (including original issue and market discount) accreted and paid premiums amortized. Any realized gains or losses on sales of securities are calculated on the specific identification basis.

STAR Ohio is permitted to invest in commercial paper, but commercial paper holdings shall not exceed 40 percent of the Total Average Portfolio (the average of the five highest daily balances for the prior 12-month period as calculated on the first day of the month). As of June 30, 2023, commercial paper holdings represented approximately 39.3 percent of the Total Average Portfolio. The Total Average Portfolio calculation is subject to change by the Treasurer.

All repurchase agreements are fully collateralized by U.S. government or federal agency securities, pursuant to ORC section 135.143, and such collateral is in the possession of STAR Ohio's custodians on a daily basis. STAR Ohio evaluates collateral daily to ensure its market value plus accrued interest exceeds the delivery value of the repurchase agreement at maturity. At June 30, 2023, STAR Ohio invested in six repurchase agreements on a tri-party basis totaling \$3,550,000,000, which are included as part of investments at fair value on the Statement of Assets and Liabilities. The value of the related collateral that STAR Ohio received for the agreements exceeded the value of the repurchase agreements at June 30, 2023. STAR Ohio may enter into reverse repurchase (borrowing) agreements. For the fiscal year ended June 30, 2023, STAR Ohio did not enter into any reverse repurchase agreements.

STAR Ohio may purchase securities on a forward settlement basis. Payment and delivery may take place after the customary settlement period for the respective securities. The price of the underlying securities and the date when the securities will be delivered and paid for are fixed at the time the transaction is negotiated. Where applicable, the values of the securities purchased on a forward settlement basis are identified as such in the Statement of Investments. Losses may arise due to changes in the value of the underlying securities, if the counterparty does not perform under the contract's terms, or if the issuer does not issue the securities due to political, economic, or other factors. As of June 30, 2023, STAR Ohio did not transact in any purchases on a forward settlement basis.

STAR Ohio maintains a stable net asset value per share by using the amortized cost method of portfolio valuation. STAR Ohio has established procedures to stabilize the net asset value per share, as computed for the purpose of purchase and redemption, at a single value of \$1.00. The mark-to-market of the portfolio is used to monitor the appropriateness of the amortized cost method and is calculated using available market quotations.

As of June 30, 2023, STAR Ohio had the following investments and maturities:

		Investment Maturities (in Years)	
Investment Type	Value	Less Than 1	1-5
Bank Deposits	\$1,071,969,315	\$1,071,969,315	\$ —
Negotiable Certificates of Deposit	5,470,000,000	5,470,000,000	_
Commercial Paper	8,649,942,308	8,649,942,308	_
Corporate Bonds	152,399,133	152,399,133	_
Federal Agency Issues and U.S. Treasury Obligations	1,017,551,317	1,017,551,317	_
Money Market Funds	2,150,024,242	2,150,024,242	_
Repurchase Agreements	3,550,000,000	3,550,000,000	_
Totals	\$22,061,886,315	\$22,061,886,315	\$ —

Interest Rate Risk: Interest rate risk is the risk that the value of investments will decrease as a result of a rise in interest rates. Through its investment policy, STAR Ohio manages its exposure to fair value losses arising from increasing interest rates by limiting the final stated maturity on any investment to 397 days (762 days for floating and variable rate government obligations) and limiting the weighted average maturity WAM(R) of the portfolio to 60 days and WAM(F) of the portfolio to 90 days. WAM(R) uses the interest rate reset date as the effective maturity in calculating the WAM, whereas WAM(F) is calculated based on the stated final maturity for each security. WAM(F) is also known as weighted average life. At June 30, 2023, STAR Ohio's WAM(R) and WAM(F) were 39 and 64 days, respectively. Investments in STAR Ohio include floating rate corporate notes and federal agency issues with daily and weekly reset dates based on the Federal Funds Overnight Rate, the Overnight Bank Funding Rate, the Secured Overnight Financing Rate, and the 91-day U.S. Treasury Bill rate. There were no illiquid securities held in STAR Ohio's portfolio as of June 30, 2023.

Credit Risk: The risk that an investment's issuer or counterparty will not satisfy its obligation is called credit risk. The exposure to this risk has been minimized through policies adopted by STAR Ohio. STAR Ohio's investment policy requires money market funds to be rated AAAm by Standard & Poor's Corporation, and all other securities held by STAR Ohio to have short-term ratings equivalent of A-1+ or A-1. Commercial paper holdings are required to have short-term ratings of A-1/P-1 or above. Collateralization of bank deposit investments

is required to secure a rating of AAAm. Corporate bonds are purchased within 13 months of maturity. As of June 30, 2023, all investments met the short-term and long-term credit ratings requirements of STAR Ohio's investment policies. The long-term credit ratings are categorized in the table below.

Investment Type	Total Value	AAA/Aaa	AA/Aa	A/A	Unrated*
Bank Deposits	\$ 1,071,969,315	\$ _	\$ 337,098,630	\$ 734,870,685	\$ —
Negotiable Certificates of Deposit	5,470,000,000	_	1,635,000,000	3,835,000,000	_
Commercial Paper	8,649,942,308	_	200,000,000	3,474,801,029	4,975,141,279
Corporate Bonds	152,399,133	_	_	152,399,133	_
Federal Agency Issues and U.S. Treasury Obligations	1,017,551,317	_	1,017,551,317	_	_
Money Market Funds	2,150,024,242	2,150,024,242	_	_	_
Repurchase Agreements	3,550,000,000	_	_	_	3,550,000,000
Totals	\$22,061,886,315	\$ 2,150,024,242	\$ 3,189,649,947	\$ 8,197,070,847	\$ 8,525,141,279

<sup>\*</sup> The issuers of the commercial paper holdings reflected in this table as "Unrated" do not have long-term ratings. All of STAR Ohio's commercial paper holdings have short-term ratings from S&P of A-1+ or A-1. All repurchase agreements are with counterparties rated at least A-1 by S&P and are fully collateralized in accordance with Ohio law.

Concentration of Credit Risk: STAR Ohio, through its investment policy, follows the diversification guidelines for Standard & Poor's Principal Stability Fund Rating criteria for AAAm rated money market funds and ORC section 135.143. Through its investment policy, STAR Ohio further limits its investments in municipal bonds to 10 percent of the net assets. STAR Ohio limits the maximum exposure per issuer to 5 percent of net assets, except U.S. Treasury and federal agency obligations, overnight bank deposits (including uninvested cash), instruments that are at least 100 percent collateralized, and investments in other rated money market funds.

As of June 30, 2023, STAR Ohio had 5 percent or more of its net assets invested in the following issuer:

Foreign Currency Risk: STAR Ohio does not have exposure to foreign exchange risk.

Custodial Credit Risk: As required by state law, the financial institutions holding STAR Ohio demand deposits collateralize accounts for balances in excess of the amounts covered by federal insurance. Certain financial institutions are permitted to have a reduced collateral floor. At June 30, 2023, a portion of the bank deposits was exposed to custodial credit risk. Demand deposits totaling \$130,386,074 were federally insured; \$644,550,490 was collateralized; and \$297,032,751 was uncollateralized. STAR Ohio's other investments are not exposed to custodial credit risk, as defined by GASB Statement No. 40, Deposit and Investment Risk

*Disclosures.* Securities in STAR Ohio are insured, registered, held by STAR Ohio, or held in a specific trust account designated for STAR Ohio. The carrying amount of cash and bank balance was zero at the end of the fiscal year.

### **NOTE D - SECURITIES LENDING**

Pursuant to ORC section 135.143, the Pool may lend up to 25 percent of its securities to any eligible financial institution that is a member of the Federal Reserve System or any recognized United States government securities dealer. However, STAR Ohio has not established a securities lending program.

For the fiscal year ended June 30, 2023, STAR Ohio did not participate in security lending transactions.

### NOTE E - INCOME DISTRIBUTIONS

Each business day, STAR Ohio declares a distribution of its net investment income and realized capital gains, if any. Such distributions are automatically reinvested in additional shares or paid in cash to shareholders at the end of each month.

### **NOTE F - CAPITAL SHARES**

Transactions in capital shares (all at \$1.00 per share) were as follows:

	Year Ended June 30,		
	2023	2022	
Shares Sold	41,905,233,787	33,205,381,619	
Shares Issued for Distributions	726,498,462	46,108,973	
	42,631,732,249	33,251,490,592	
Shares Redeemed	(38,940,873,173)	(32,467,204,214)	
Capital Shares Transactions Net Increase (Decrease)	3,690,859,076	784,286,378	

### STANDARD & POOR'S RATING OF STAR OHIO

Standard & Poor's has assigned an AAAm money market rating, its highest rating, to STAR Ohio. By obtaining a AAAm rating, STAR Ohio is considered to have a superior capacity to maintain principal (\$1.00 per share value) and limit exposure to loss. The rating is based on an analysis of STAR Ohio's management, investment guidelines, portfolio holdings and market price exposure.

### SUMMARY OF INVESTMENT OBJECTIVES AND ALL PERMITTED & ELIGIBLE INVESTMENTS

The investment objectives of STAR Ohio are the preservation of capital, maintenance of liquidity, and provision of current income. STAR Ohio seeks to achieve these objectives by investing only in certain high-grade short-term investment instruments, which are authorized for investment by the State of Ohio as specified in ORC section 135.143. Instruments in which STAR Ohio may invest include:

- (1) United States Treasury bills, notes, bonds or any other obligations or securities issued by the United States Treasury or any other obligation guaranteed as to principal and interest by the United States;
- (2) Bonds, notes, debentures, or any other obligations or securities issued by any federal government agency or instrumentality;
- (3) Written repurchase agreements with any eligible counterparties domiciled or registered in the United States subject to the guidelines in STAR Ohio's Investment Policy;
- (4) STAR Ohio may invest in reverse repurchase agreements with a maximum maturity of 30 days, provided the securities have been fully paid for and are owned by STAR Ohio at the time of sale and subject to the guidelines in STAR Ohio's Investment Policy;
- (5) The Treasurer also may sell any securities, listed in items (1) or (2) above, regardless of maturity or time of redemption of the securities, under the same terms and conditions for repurchase, provided that the securities have been fully paid for and are held in trust by the Treasurer at the time of the sale;
- (6) Securities lending agreements with any eligible financial institution that is a member of the Federal Reserve System or Federal Home Loan Bank or any recognized United States government securities dealer, under the terms of which agreement the Treasurer lends securities and the eligible financial institution or dealer agrees to simultaneously exchange similar securities or cash, equal value for equal value;
- (7) Various forms of commercial paper, maturing in 397 days or less, issued by any corporation that is incorporated under the laws of the United States or a state, which such notes are rated in the two highest categories by two nationally recognized rating agencies, provided that the

total amount invested in commercial paper at any time shall not exceed 40 percent of the Total Average Portfolio which is defined as the average of the five highest daily balances for the prior 12-month period as calculated on the first day of the month (the Total Average Portfolio calculation is subject to change by the Treasurer);

- (8) Corporate obligations of domestic corporations that, at the time of purchase must be rated in the three highest categories by two nationally recognized rating agencies provided that the total amount invested in corporate obligations at any time shall not exceed 25 percent of the Total Average Portfolio;
- (9) Negotiable certificates of deposit denominated in United States dollars issued by a nationally or state-chartered bank, a savings association or a federal association, a state or federal credit union, or a federally licensed or state-licensed branch of a foreign bank, which are rated in the two highest categories by two nationally recognized rating agencies, provided that the total amount invested in negotiable certificates of deposit at any time shall not exceed 25 percent of the Total Average Portfolio;
- (10) Municipal bonds and other direct obligations of any state or political subdivision rated in the three highest categories by at least one nationally recognized rating agency, provided that the total amount invested in municipal bonds at any time shall not exceed 10 percent of the value of STAR Ohio;
- (11) Banker's acceptances, maturing in 270 days or less, which are eligible for purchase by the Federal Reserve System, provided that the total amount invested in the banker's acceptances at any time shall not exceed 10 percent of the Total Average Portfolio, as determined and calculated by the Treasurer;
- (12) Bank deposits, certificates of deposits, and savings in eligible institutions applying for interim monies as provided in ORC section 135.08; and
- (13) No-load money market mutual funds rated in the highest category by one nationally recognized rating agency or consisting exclusively of obligations described in (1), (2), or (7) of this section and repurchase agreements secured by such obligations.

### SERVICE PROVIDERS

### INVESTMENT ADVISOR AND ADMINISTRATOR

The Honorable Robert Sprague Ohio Treasurer

### **CO-ADMINISTRATOR**

**Public Funds Administrators** 

### **CUSTODIAN**

Fifth Third Bank

### TRANSFER AGENT

**Public Funds Administrators** 

### CO-INVESTMENT ADVISOR

Meeder Public Funds, Inc.


### CO-INVESTMENT ADVISOR


Public Trust Advisors, LLC


For more information on current yields or assistance in opening a STAR Ohio account, call toll free: 1-800-648-STAR (7827).

Additional information regarding STAR Ohio and other Ohio Treasurer programs may be accessed through <a href="www.OhioTreasurer.gov">www.OhioTreasurer.gov</a>. The Treasurer's office also welcomes your feedback and questions; please call 1-800-228-1102.

The Office of the Ohio Treasurer, Public Funds Administrators, Fifth Third Bank, Meeder Public Funds, Inc., and Public Trust Advisors, LLC are Equal Opportunity Employers and Service Providers.









An Investment Alternative Offered by Ohio Treasurer Robert Sprague

30 East Broad Street — 9th Floor Columbus, Ohio 43215



Suite 100 250 S. High Street Columbus, OH 43215 Tel: 614.849.3000 Fax: 614.221.3535 plantemoran.com

Report on Internal Control Over Financial Reporting and on Compliance and Other Matters Based on an Audit of Financial Statements Performed in Accordance with *Government Auditing Standards* 

### **Independent Auditor's Report**

To Management and the Treasurer of the State of Ohio, Robert Sprague State Treasury Asset Reserve of Ohio

We have audited, in accordance with auditing standards generally accepted in the United States of America and the standards applicable to financial audits contained in *Government Auditing Standards* issued by the Comptroller General of the United States, the financial statements of State Treasury Asset Reserve of Ohio (STAR Ohio), which comprise the statement of assets and liabilities, including the statement of investments, as of June 30, 2023 and the related statements of operations and changes in net position and the financial highlights for each of the two years in the period then ended, and the related notes to the financial statements and have issued our report thereon dated August 21, 2023.

### Report on Internal Control Over Financial Reporting

In planning and performing our audit of the financial statements, we considered STAR Ohio's internal control over financial reporting (internal control) as a basis for designing audit procedures that are appropriate in the circumstances for the purpose of expressing our opinion on the financial statements, but not for the purpose of expressing an opinion on the effectiveness of STAR Ohio's internal control. Accordingly, we do not express an opinion on the effectiveness of STAR Ohio's internal control.

A deficiency in internal control exists when the design or operation of a control does not allow management or employees, in the normal course of performing their assigned functions, to prevent, or detect and correct, misstatements on a timely basis. A material weakness is a deficiency, or a combination of deficiencies, in internal control such that there is a reasonable possibility that a material misstatement of STAR Ohio's financial statements will not be prevented, or detected and corrected, on a timely basis. A significant deficiency is a deficiency, or a combination of deficiencies, in internal control that is less severe than a material weakness, yet important enough to merit attention by those charged with governance.

Our consideration of internal control was for the limited purpose described in the first paragraph of this section and was not designed to identify all deficiencies in internal control that might be material weaknesses or significant deficiencies. Given these limitations, during our audit we did not identify any deficiencies in internal control that we consider to be material weaknesses. However, material weaknesses may exist that have not been identified.

### **Report on Compliance and Other Matters**

As part of obtaining reasonable assurance about whether STAR Ohio's financial statements are free from material misstatement, we performed tests of its compliance with certain provisions of laws, regulations, contracts, and grant agreements, noncompliance with which could have a direct and material effect on the financial statements. However, providing an opinion on compliance with those provisions was not an objective of our audit, and, accordingly, we do not express such an opinion. The results of our tests disclosed no instances of noncompliance or other matters that are required to be reported under *Government Auditing Standards*.



To Management and the Treasurer of the State of Ohio, Robert Sprague State Treasury Asset Reserve of Ohio

### **Purpose of This Report**

The purpose of this report is solely to describe the scope of our testing of internal control and compliance and the results of that testing, and not to provide an opinion on the effectiveness of STAR Ohio's internal control or on compliance. This report is an integral part of an audit performed in accordance with *Government Auditing Standards* in considering STAR Ohio's internal control and compliance. Accordingly, this communication is not suitable for any other purpose.

Plante & Moran, PLLC

August 21, 2023

### State Treasury Asset Reserve of Ohio Investment Trust Fund

Franklin County
Financial Report
For the Year Ended
June 30, 2023

### State Treasury Asset Reserve of Ohio Investment Trust Fund

	Contents	
Independent Auditor's Report		
Management's Discussion and Analysis		
Financial Statements		
Statement of Net Position	5	
Statement of Operations and Changes in Net Position	6	
Notes to Financial Statements	7-13	
Report on Internal Control Over Financial Reporting and on Compliance and Other Matters Based on an Audit of Financial Statements Performed in Accordance with Government		
Auditing Standards	14-15	



Suite 100 250 S. High Street Columbus, OH 43215 Tel: 614.849.3000 Fax: 614.221.3535 plantemoran.com

## **Independent Auditor's Report**

To the Treasurer of the State of Ohio, Robert Sprague State Treasury Asset Reserve of Ohio Investment Trust Fund

#### Report on the Audit of the Financial Statements

## **Opinion**

We have audited the accompanying statement of net position of State Treasury Asset Reserve of Ohio Investment Trust Fund (the "Trust Fund") as of June 30, 2023 and the related statements of operations and changes in net position for each of the two years for the period then ended and the related notes to the financial statements, which collectively comprise the Trust Fund's basic financial statements.

In our opinion, the accompanying financial statements referred to above present fairly, in all material respects, the financial position of the Trust Fund as of June 30, 2023 and the changes in its net position for each of the two years for the period then ended in accordance with accounting principles generally accepted in the United States of America.

#### **Basis for Opinion**

We conducted our audit in accordance with auditing standards generally accepted in the United States of America (GAAS) and the standards applicable to financial audits contained in *Government Auditing Standards*, issued by the Comptroller General of the United States. Our responsibilities under those standards are further described in the *Auditor's Responsibilities for the Audit of the Financial Statements* section of our report. We are required to be independent of the Trust Fund and to meet our other ethical responsibilities in accordance with the relevant ethical requirements relating to our audit. We believe that the audit evidence we have obtained is sufficient and appropriate to provide a basis for our audit opinion.

#### **Emphasis of Matter**

As described in Note 1, the financial statements present only State Treasury Asset Reserve of Ohio Investment Trust Fund and do not purport to, and do not, present fairly the financial position of State Treasury Asset Reserve of Ohio as of June 30, 2023 or the results of its operations and changes in its net position for each of the two years for the period then ended in conformity with accounting principles generally accepted in the United States of America. Our opinion is not modified with respect to this matter.

#### Responsibilities of Management for the Financial Statements

Management is responsible for the preparation and fair presentation of the financial statements in accordance with accounting principles generally accepted in the United States of America and for the design, implementation, and maintenance of internal control relevant to the preparation and fair presentation of financial statements that are free from material misstatement, whether due to fraud or error.

In preparing the financial statements, management is required to evaluate whether there are conditions or events, considered in the aggregate, that raise substantial doubt about the Trust Fund's ability to continue as a going concern for 12 months beyond the financial statement date, including any currently known information that may raise substantial doubt shortly thereafter.



To the Treasurer of the State of Ohio, Robert Sprague State Treasury Asset Reserve of Ohio Investment Trust Fund

## Auditor's Responsibilities for the Audit of the Financial Statements

Our objectives are to obtain reasonable assurance about whether the financial statements as a whole are free from material misstatement, whether due to fraud or error, and to issue an auditor's report that includes our opinion. Reasonable assurance is a high level of assurance but is not absolute assurance and, therefore, is not a guarantee that an audit conducted in accordance with GAAS and *Government Auditing Standards* will always detect a material misstatement when it exists. The risk of not detecting a material misstatement resulting from fraud is higher than for one resulting from error, as fraud may involve collusion, forgery, intentional omissions, misrepresentations, or the override of internal control. Misstatements are considered material if there is a substantial likelihood that, individually or in the aggregate, they would influence the judgment made by a reasonable user based on the financial statements.

In performing an audit in accordance with GAAS and Government Auditing Standards, we:

- Exercise professional judgment and maintain professional skepticism throughout the audit.
- Identify and assess the risks of material misstatement of the financial statements, whether due to fraud or error, and design and perform audit procedures responsive to those risks. Such procedures include examining, on a test basis, evidence regarding the amounts and disclosures in the financial statements.
- Obtain an understanding of internal control relevant to the audit in order to design audit procedures that are appropriate in the circumstances but not for the purpose of expressing an opinion on the effectiveness of the Trust Fund's internal control. Accordingly, no such opinion is expressed.
- Evaluate the appropriateness of accounting policies used and the reasonableness of significant accounting estimates made by management, as well as evaluate the overall presentation of the financial statements.
- Conclude whether, in our judgment, there are conditions or events, considered in the aggregate, that raise substantial doubt about the Trust Fund's ability to continue as a going concern for a reasonable period of time.

We are required to communicate with those charged with governance regarding, among other matters, the planned scope and timing of the audit, significant audit findings, and certain internal control-related matters that we identified during the audit.

#### Required Supplementary Information

Accounting principles generally accepted in the United States of America require that the management's discussion and analysis be presented to supplement the basic financial statements. Such information is the responsibility of management and, although not a part of the basic financial statements, is required by the Governmental Accounting Standards Board, which considers it to be an essential part of financial reporting for placing the basic financial statements in an appropriate operational, economic, or historical context. We have applied certain limited procedures to the required supplementary information in accordance with auditing standards generally accepted in the United States of America, which consisted of inquiries of management about the methods of preparing the information and comparing the information for consistency with management's responses to our inquiries, the basic financial statements, and other knowledge we obtained during our audit of the basic financial statements. We do not express an opinion or provide any assurance on the information because the limited procedures do not provide us with sufficient evidence to express an opinion or provide any assurance.

### Report on Summarized Comparative Information

We have previously audited the Trust Fund's 2022 financial statements, and we expressed an unmodified audit opinion on those audited financial statements in our report dated September 30, 2022. In our opinion, the summarized comparative information presented herein as of and for the year ended June 30, 2022 is consistent, in all material respects, with the audited financial statements from which it has been derived.

To the Treasurer of the State of Ohio, Robert Sprague State Treasury Asset Reserve of Ohio Investment Trust Fund

## Other Reporting Required by Government Auditing Standards

In accordance with *Government Auditing Standards*, we have also issued our report dated September 18, 2023 on our consideration of the Trust Fund's internal control over financial reporting and on our tests of its compliance with certain provisions of laws, regulations, contracts, grant agreements, and other matters. The purpose of that report is solely to describe the scope of our testing of internal control over financial reporting and compliance and the results of that testing, and not to provide an opinion on the effectiveness of the Trust Fund's internal control over financial reporting or on compliance. That report is an integral part of an audit performed in accordance with *Government Auditing Standards* in considering the Trust Fund's internal control over financial reporting and compliance.

Plante & Moran, PLLC

September 18, 2023

Management's Discussion and Analysis (Unaudited)

June 30, 2023

### **Background**

The State Treasury Asset Reserve of Ohio ("STAR Ohio") is a statewide investment pool ("Pool") managed and administered by the Office of the Ohio Treasurer (the "Treasurer"). Participation is offered to Ohio's political subdivisions as a means to invest in a portfolio of short-term investment securities. The objectives of STAR Ohio are the preservation of capital, the maintenance of liquidity, and providing current income. STAR Ohio is similar in concept to a registered investment company, commonly called a "money market mutual fund". Our discussion and analysis below is based upon currently known facts and conditions that we judge to have had a material effect on STAR Ohio's financial condition and operations.

The Treasurer is committed to maintaining STAR Ohio as a top-rated investment option for all government subdivisions of the State. As such, the level of safety in the Pool is attributed to the constant monitoring of credit ratings for issuers of investments held by STAR Ohio. An additional level of safety is the custodial arrangement requiring the Pool's assets be held in a specific trust account at the Depository Trust & Clearing Corporation designated for STAR Ohio. Both measures ensure that the underlying assets of STAR Ohio are highly rated, secure, and readily available to the Pool.

#### **Overview of Financial Condition**

The Trust Fund's net position increased by approximately \$2.6 billion or 17.4%, during the fiscal year ended June 30, 2023, due to net subscriptions. Receipts for many of Ohio's political subdivisions were higher than anticipated and investing in STAR Ohio proved to be an attractive investment option for money that was not immediately needed to cover expenditures.

The Federal Open Market Committee ("FOMC") continues to be vigilant to tame persistent inflation. FOMC actions during the fiscal year 2023 have increased the Federal Funds Rate seven times. At the start of fiscal year 2023, the FOMC target range was 1.50% to 1.75%. The fiscal year ended with an FOMC target range of 5.00% to 5.25%. Consequently, the STAR Ohio yield has been able to increase in line with the FOMC's target rate. STAR Ohio's daily yield was 5.28% on June 30, 2023.

STAR Ohio's objectives of safety and liquidity have continued to make the Pool a valuable investment vehicle for Ohio's public fund managers. STAR Ohio maintains its AAAm rating from Standard & Poor's, the highest rating possible for a local government investment pool.

## **Overview of Operations**

STAR Ohio's average yield for fiscal year 2023 was 3.91%. As of June 30, 2023, STAR Ohio held approximately 35% of its portfolio in assets that mature or can otherwise be liquidated within one week.

# Statement of Net Position

June 30, 2023

Assets	
Investments:	
Federal agency issues and U.S. Treasury obligations	\$ 807,592,090
Negotiable Certificates of Deposit	4,341,332,625
Commercial paper	6,865,132,861
Corporate bonds	120,953,442
Money market funds	1,706,393,124
Repurchase agreements	2,817,501,064
Bank deposits	 850,781,602
Total investments	17,509,686,808
Interest receivable	62,498,040
Prepaid expenses and other assets	 202,431
Total assets	\$ 17,572,387,279
Liabilities and Net Position Held in Trust for Pool Participants	
Liabilities	
Accrued co-administrator fees	\$ 106,898
Accrued investment consultant fees	177,738
Accrued audit fees	37,297
Accrued custodian and transfer agent fees	95,417
Accrued management fees	97,849
Other liabilities	10,038
Dividends payable	 4,444,786
Total liabilities	4,970,023
Net Position Held in Trust for Pool Participants	\$ 17,567,417,256
Capital Shares Outstanding	\$ 17,567,417,256
Participant Net Asset Value, Price Per Unit	\$ 1.00

# Statements of Operations and Changes in Net Position

	Year Ended June 30				
		2023	2022		
Investment Income					
Interest	\$	605,293,963	\$	44,782,434	
Expenses					
Co-Investment consultant fees		1,994,980		1,909,155	
Management fees		1,188,737		1,322,837	
Co-administrator fees		1,267,844		1,298,998	
Custodian, banking, and transfer agent fees		767,668		873,519	
Bloomberg and pricing fees		532,414		306,531	
S&P analytical fees		37,956		38,124	
Audit fees		38,619		39,381	
Communication and technology support services fees		17,297		14,757	
Printing and postage fees		20,157		14,129	
Total expenses		5,865,672		5,817,431	
Net Investment Income		599,428,291		38,965,003	
Distributions to Shareholders From - Net investment income		(599,428,291)		(38,965,003)	
Capital Share Transactions - Net increase		2,605,842,190		5,952,957	
Increase in Net Position		2,605,842,190		5,952,957	
Net Position - Beginning of year		14,961,575,066	-	14,955,622,109	
Net Position - End of year	\$	17,567,417,256	\$	14,961,575,066	

## Notes to Financial Statements

June 30, 2023 and 2022

## **Note 1 - Summary of Organization**

### **Description of Fund**

State Treasury Asset Reserve of Ohio (STAR Ohio or the "Pool") is a statewide investment pool managed by the Office of the Ohio Treasurer (the "TOS"). Participation is offered to Ohio political subdivisions, as defined in ORC Section 135.45(F)(2)(a). STAR Ohio offers these subdivisions a means of investing in a portfolio of investment instruments. The investment objectives of STAR Ohio are the preservation of capital, maintenance of liquidity, and provision of current income. There can be no guarantee that they will be achieved.

In accordance with Governmental Accounting Standards Board (GASB) Statement No. 31, Accounting and Financial Reporting for Certain Investments and for External Investment Pools, the State of Ohio (the "State") reports the external portion of STAR Ohio as a separate investment trust fund. The external portion of STAR Ohio, State Treasury Asset Reserve of Ohio Investment Trust Fund (the "Trust Fund"), is the portion that belongs to legally separate entities that are not part of the State's financial reporting entity. The STAR Ohio investment pool does not have separate investments or activities for the external portion. The statement of net position of the Trust Fund has been prepared by prorating the assets and liabilities of STAR Ohio related to the external portion. Additionally, the statements of operations and changes in net position of the Trust Fund were prepared by prorating investment income and expenses of STAR Ohio related to the external portion using average daily balances.

#### Legal Authority

Section 135.45 of the Ohio Revised Code permits the State's political subdivisions to pool their public funds into an investment fund managed by the Treasurer. STAR Ohio provides units of local government with an alternative investment option for their public funds.

STAR Ohio is not registered with the Securities and Exchange Commission (SEC) as an investment company but has adopted GASB Statement No. 79, *Accounting and Financial Reporting for Certain External Investment Pools and Pool Participants*, which establishes accounting and financial reporting standards for qualifying external investment pools that elect to measure for financial reporting purposes all of their investments at amortized cost. This statement also establishes accounting and financial reporting standards for state and local governments that participate in a qualifying external investment pool that measures for financial reporting purposes all of its investments at amortized cost. This statement applies to all state and local governments. This statement amends GASB Statement No. 31 and GASB Statement No. 59, *Financial Instruments Omnibus*. For the fiscal year ended June 30, 2023, there were no limitations or restrictions on any participant withdrawals due to redemption notice periods, liquidity fees, or redemption gates. However, 24 hours' advance notice for deposits or redemptions of \$100 million or more is appreciated. STAR Ohio reserves the right to limit the transaction to \$250 million per day.

#### Investment Advisor and Administrator

The Ohio Treasurer, Robert Sprague, through the Treasurer's Investment Department, 30 East Broad Street, 9th Floor, Columbus, OH 43215-3461, serves as the administrator and investment advisor to STAR Ohio. The TOS manages the investment and reinvestment of STAR Ohio's assets in accordance with STAR Ohio's investment objectives and policies, subject to the general limitations of Section 135.143 of the Ohio Revised Code. In addition, the TOS is responsible for the overall management of STAR Ohio's business affairs. For the fiscal year ended June 30, 2023, STAR Ohio compensated the TOS with a management fee of \$1,500,000.

#### Co-administrator

Public Funds Administrators (PFA) in Dublin, Ohio is the co-administrator for STAR Ohio and provides certain clerical and administrative services for STAR Ohio. Compensation to the co-administrator is based on a percentage of daily net assets of STAR Ohio, with a minimum annual fee of \$800,000.

## Notes to Financial Statements

June 30, 2023 and 2022

## Note 1 - Summary of Organization (Continued)

### Custodian, Transfer Agent, and Investment Consultant

Fifth Third Bank serves as custodian of STAR Ohio, settling security transactions and collecting investment income. Compensation to the custodian is based upon the month-end net asset value and is charged monthly in arrears.

PFA serves as the dividend and transfer agent for STAR Ohio and is responsible for maintaining participants' account records, allocating net investment income, and producing account statements for STAR Ohio participants. Compensation to the transfer agent is based on a percentage of daily net assets, with a minimum annual fee of \$240,000.

Meeder Asset Management, Inc. (Meeder) and Public Trust Advisors, LLC (PTA) serve as co-investment consultants for STAR Ohio and are compensated based on a percentage of daily net assets.

## **Note 2 - Significant Accounting Policies**

## Security Valuations

Investment securities, other than money market funds, are valued according to the amortized cost method (which approximates fair value), where a security is valued at cost adjusted for the amortization of any premiums or accretion of any discounts over the period until maturity. Investments in money market funds are valued at quoted market values.

## Security Transactions and Related Investment Income

Security transactions are accounted for on the trade date (the day the order to buy or sell is executed). Interest income is determined on an accrual basis with earned discounts (including original issue and market discount) accreted and paid premiums amortized. Any realized gains or losses on sales of securities are calculated on the specific identification basis.

#### Mark-to-market Procedures

The Pool maintains a stable net asset value per share by using the amortized cost method of portfolio valuation. The Pool has established procedures to stabilize net asset value per share, as computed for the purpose of purchase and redemption, at a single value of \$1.00. The mark-to-market of the portfolio is used to monitor the appropriateness of the amortized cost method and is calculated using available market quotations.

#### Federal Income Taxes

STAR Ohio is not subject to income taxes.

## Use of Estimates

The preparation of financial statements in conformity with generally accepted accounting principles requires management to make estimates and assumptions that affect the reported amounts of assets and liabilities and disclosure of contingent assets and liabilities at the date of the financial statements and the reported amounts of revenue and expenses during the reporting period. Actual results could differ from those estimates.

## **Summarized Comparative Information**

The financial statements include certain prior year comparative information but not at the level of detail required for a presentation in accordance with accounting principles generally accepted in the United States of America. Accordingly, such information should be read in conjunction with the Trust Fund's 2022 financial statements, from which the summarized information was derived.

## Notes to Financial Statements

June 30, 2023 and 2022

## **Note 3 - Investment Securities**

#### Commercial Paper

STAR Ohio is permitted to invest in commercial paper, but commercial paper holdings shall not exceed 40 percent of the total average portfolio (the average of the five highest daily balances for the prior 12-month period, as calculated on the first day of the month). As of June 30, 2023, commercial paper holdings represented approximately 39.3 percent of the total average portfolio.

## Repurchase Agreements

All repurchase agreements are fully collateralized by United States government or federal agency securities, pursuant to Section 135.143 of the Ohio Revised Code, and such collateral is in the possession of STAR Ohio's custodian on a daily basis. STAR Ohio evaluates collateral daily to ensure its market value plus accrued interest exceeds the delivery value of the repurchase agreement at maturity. At June 30, 2023, the Trust Fund invested in six repurchase agreements on a tri-party basis in the amount of \$2,817,501,064, which is included as part of investments on the statement of net position. The value of the related collateral that STAR Ohio received for the agreement exceeded the value of the repurchase agreement at June 30, 2023. STAR Ohio may enter into reverse repurchase (borrowing) agreements. For the fiscal year ended June 30, 2023, STAR Ohio did not enter into any reverse repurchase agreements.

#### Forward Settlement

STAR Ohio may purchase securities on a forward settlement basis. Payment and delivery may take place after the customary settlement period for the respective securities. The price of the underlying securities and the date when the securities will be delivered and paid for are fixed at the time the transaction is negotiated. Losses may arise due to changes in the value of the underlying securities if the counterparty does not perform under the contract's terms or if the issuer does not issue the securities due to political, economic, or other factors. At June 30, 2023, STAR Ohio did not transact any purchases on a forward settlement basis.

## Schedule of Investments by Type and Maturity

As of June 30, 2023, the Trust Fund had the following prorated share of the Pool's investments and maturities:

	Investment Maturities (in Years)								
		Total	_	Less Than 1		1 - 5		Principal Amount	Range of Interest Rates
Bank deposits Negotiable certificates of	\$	850,781,602	\$	850,781,602	\$		-	\$ 850,781,602	5.05%-5.40%
deposit		4,341,332,625		4,341,332,625			-	4,341,332,625	4.07%-5.94%
Commercial paper		6,865,132,861		6,865,132,861			-	6,930,022,884	4.98%-5.79%
Corporate bonds Federal agency issues and		120,953,442		120,953,442			-	120,954,130	3.75%-5.81%
U.S. Treasury obligations		807,592,090		807,592,090			-	811,916,504	0.28%-5.46%
Money market funds		1,706,393,124		1,706,393,124			-	1,706,022,634	5.02%-5.20%
Repurchase agreements	_	2,817,501,064	_	2,817,501,064				2,817,501,064	5.04%-5.06%
Total	\$1	7,509,686,808	\$	17,509,686,808	\$			\$17,578,531,443	

## Notes to Financial Statements

June 30, 2023 and 2022

## **Note 3 - Investment Securities (Continued)**

#### Interest Rate Risk

Through its investment policy, STAR Ohio manages its exposure to fair value losses arising from increasing interest rates by limiting the final stated maturity on any investment to 397 days (762 days for floating- and variable-rate government obligations) and limiting the weighted-average maturity WAM(R) of the portfolio to 60 days and WAM(F) of the portfolio to 90 days. WAM(R) uses the interest rate reset date as the effective maturity date in calculating the WAM, whereas WAM(F) is calculated based on the stated final maturity for each security. WAM(F) is also known as weighted-average life. At June 30, 2023, STAR Ohio's WAM(R) and WAM(F) were 39 and 64 days, respectively. Investments in STAR Ohio include floating-rate corporate notes and federal agency issues with daily and weekly reset dates based on the Federal Funds Overnight Rate, the Overnight Bank Funding Rate, the Secured Overnight Financing Rate, and the 91-day U.S. Treasury bill rate. There were no illiquid securities held in STAR Ohio's portfolio at June 30, 2023.

#### Credit Risk

STAR Ohio's investment policy requires money market funds to be rated at AAAm by Standard & Poor's Corporation and all other securities held by STAR Ohio to be rated the equivalent of A-1+ or A-1. Commercial paper holdings are required to have short-term ratings of A-1/P-1 or above. For issuers of bank deposits, collateralization of the investment is required to secure a rating of AAAm. As of June 30, 2023, STAR Ohio's investments met the short-term and long-term credit rating requirements of STAR Ohio's investment policies.

STAR Ohio's investments are categorized under the Standard & Poor's and Moody's long-term credit ratings in the table below. If the rating agencies classify a security with different ratings, the security is categorized under the lower rating. STAR Ohio's investments had the following long-term ratings at issuance:

		Total Value	_	AAA/Aaa	A	4/Aa	A/A	Unrated
Bank deposits	\$	850,781,602	\$	-		,542,465	. , ,	\$ -
Negotiable certificates of deposit Commercial paper		4,341,332,625 6,865,132,861		<del>-</del>	,	,637,814 ,732,454	3,043,694,811 2,757,818,478	- 3,948,581,929
Corporate bonds		120,953,442		- -	130	-	120,953,442	-
Federal agency issues and U.S.								
Treasury obligations		807,592,090		-	807	,592,090	-	-
Money market funds		1,706,393,124		1,706,393,124		-	-	- 0.047.504.004
Repurchase agreements	_	2,817,501,064	_	-		-	· <del>-</del>	2,817,501,064
Total	\$	17,509,686,808	\$	5 1,706,393,124	\$ 2,531	,504,823	\$ 6,505,705,868	\$ 6,766,082,993

The issuers of the commercial paper holdings reflected in the above table as unrated do not have long-term ratings. All of STAR Ohio's commercial paper holdings have short-term ratings from Standard & Poor's of A-1+ or A-1. All repurchase agreements are with counterparties rated at least A-1 by Standard & Poor's and are fully collateralized in accordance with Ohio law.

#### Concentration of Credit Risk

STAR Ohio, through its investment policy, follows the diversification guidelines for Standard & Poor's Principal Stability Fund Rating (PSFR) criteria for AAAm-rated money market funds and ORC Section 135.143. Through its investment policy, STAR Ohio further limits its investments in municipal bonds to 10 percent of net assets. STAR Ohio limits the maximum exposure per issuer to 5 percent of net assets, except U.S. Treasury and federal agency obligations, overnight bank deposits (including uninvested cash), instruments that are at least 100 percent collateralized, and investments in other rated money market funds.

## Notes to Financial Statements

June 30, 2023 and 2022

## **Note 3 - Investment Securities (Continued)**

As of June 30, 2023, STAR Ohio had 5 percent or more of its net assets invested in the following issuers:

Invesco Funds 6.40~%

#### Foreign Currency Risk

STAR Ohio does not have exposure to foreign exchange risk.

#### **Custodial Credit Risk**

As required by state law, the financial institutions holding STAR Ohio demand deposits collateralize accounts for balances in excess of the amounts covered by federal insurance. Certain financial institutions are permitted to have a reduced collateral floor. At June 30, 2023, a portion of STAR Ohio's bank deposits were exposed to custodial credit risk. At June 30, 2023, for the Trust Fund, demand deposits totaling \$103,482,508 were federally insured, \$511,555,406 was collateralized, and \$235,743,688 was uncollateralized. STAR Ohio's other investments are not exposed to custodial credit risk, as defined by GASB Statement No. 40, *Deposit and Investment Risk Disclosures*. Securities in STAR Ohio are insured, registered, and held by STAR Ohio or a specific trust account designated for STAR Ohio. The carrying amount of cash and bank balance was zero as of June 30, 2023.

#### **Note 4 - Fair Value Measurements**

STAR Ohio's investments on the statement of net position are presented at amortized cost in accordance with GASB Statement No. 79. Information regarding the fair value of investments held by STAR Ohio is presented below in accordance with GASB Statement No. 72, *Fair Value*.

STAR Ohio categorizes its fair value measurements within the fair value hierarchy established by generally accepted accounting principles. The hierarchy is based on the valuation inputs used to measure the fair value of the assets. Level 1 inputs are quoted prices in active markets for identical assets, Level 2 inputs are significant other observable inputs, and Level 3 inputs are significant unobservable inputs. Investments that are measured at fair value using net asset value per share (or its equivalent) as a practical expedient are not classified in the fair value hierarchy below.

In instances where inputs used to measure fair value fall into different levels in the fair value hierarchy, fair value measurements in their entirety are categorized based on the lowest level input that is significant to the valuation. STAR Ohio's assessment of the significance of particular inputs to these fair value measurements requires judgment and considers factors specific to each asset.

A description of the valuation techniques applied to STAR Ohio's major categories of assets when measured at fair value is as follows:

Investments in registered open-end investment companies, including money market funds, are valued at the daily redemption value, as reported by the underlying fund, and are categorized in Level 1 of the fair value hierarchy.

Short-term Notes (Including Federal Agency Issues, U.S. Government Agency Obligations, U.S. Treasury Obligations, Negotiable Certificates of Deposit, Commercial Paper, Corporate Obligations, and Repurchase Agreements)

Short-term notes held in STAR Ohio are valued using fair valuation methodologies that incorporate market inputs, such as benchmark yields, reported trades, broker/dealer quotes, issuer spreads, two-sided markets, benchmark securities, bids, and offers. Market indicators and industry and economic events are also monitored, which could require the need to acquire further market data. The fair value of these securities is determined primarily based on these Level 2 inputs and is categorized as such.

## Notes to Financial Statements

June 30, 2023 and 2022

## **Note 4 - Fair Value Measurements (Continued)**

For the year ended June 30, 2023, STAR Ohio did not hold any assets at any time in which significant unobservable inputs were used in determining fair value. Therefore, there are no Level 3 securities.

The following table summarizes the inputs used to value the Trust Fund's assets when measured at fair value as of June 30, 2023:

	Assets Measured at Fair Value on a Recurring Basis at June 30, 2023						
	Quoted Prices in Active Markets for Identical Assets (Level 1)	Significant Other Observable Inputs (Level 2)	Significant Unobservable Inputs (Level 3)	Balance at June 30, 2023	Value at Amortized Cost		
Assets							
Debt securities: Federal agency issues and U.S. Treasury							
obligations Negotiable certificates	\$ -	\$ 807,558,259	\$ -	\$ 807,558,259	\$ 807,592,090		
of deposit	-	4,341,071,139	-	4,341,071,139	4,341,332,625		
Commercial paper	-	6,862,407,629	-	6,862,407,629	6,865,132,861		
Corporate bonds		120,762,809		120,762,809	120,953,442		
Total debt securities	-	12,131,799,836	-	12,131,799,836	12,135,011,018		
Money market funds	1,706,022,791	-	-	1,706,022,791	1,706,393,124		
Repurchase agreements		2,817,501,064		2,817,501,064	2,817,501,064		
Total investments by fair value level	\$ 1,706,022,791	\$14,949,300,900	\$ -	\$16,655,323,691	\$16,658,905,206		
by fair value level	\$ 1,706,022,791	\$14,949,300,900	\$ -	\$16,655,323,691	\$16,658,905,206		

As of June 30, 2023, the Trust Fund invested in bank deposits in the amount of \$850,781,602, which is not included in the table above. Total investments on the statement of net position totaled \$17,509,686,808.

# Note 5 - Securities Lending

Pursuant to ORC Section 135.143, the Pool may lend up to 25 percent of its securities to any eligible financial institution that is a member of the Federal Reserve System or any recognized United States government securities dealer. However, STAR Ohio has not established a securities lending program.

For the fiscal year ended June 30, 2023, STAR Ohio did not participate in security lending transactions.

## **Note 6 - Income Distributions**

Each business day, STAR Ohio declares a distribution of its net investment income and realized capital gains, if any. Such distributions are automatically reinvested in additional shares or paid in cash to shareholders at the end of each month.

# Notes to Financial Statements

June 30, 2023 and 2022

# **Note 7 - Capital Shares**

Transactions in capital shares (all at \$1.00 per share) were as follows:

	2023	2022
Shares subscribed Shares issued for distributions	31,855,063,126 726,498,462	28,535,353,874 46,108,973
Total	32,581,561,588	28,581,462,847
Shares redeemed	(29,975,719,398)	(28,575,509,890)
Capital shares transactions - Net increase	2,605,842,190	5,952,957





Suite 100 250 S. High Street Columbus, OH 43215 Tel: 614.849.3000 Fax: 614.221.3535 plantemoran.com

Report on Internal Control Over Financial Reporting and on Compliance and Other Matters Based on an Audit of Financial Statements Performed in Accordance with *Government Auditing Standards* 

#### **Independent Auditor's Report**

To Management and the Treasurer of the State of Ohio, Robert Sprague
State Treasury Asset Reserve of Ohio
Investment Trust Fund

We have audited, in accordance with auditing standards generally accepted in the United States of America and the standards applicable to financial audits contained in *Government Auditing Standards* issued by the Comptroller General of the United States, the financial statements of State Treasury Asset Reserve of Ohio Investment Trust Fund (the "Trust Fund"), which comprise the statement of net position as of June 30, 2023 and the related statements of operations and changes in net assets for each of the two years for the period then ended, and the related notes to the financial statements and have issued our report thereon dated September 18, 2023.

## Report on Internal Control Over Financial Reporting

In planning and performing our audit of the financial statements, we considered the Trust Fund's internal control over financial reporting (internal control) as a basis for designing audit procedures that are appropriate in the circumstances for the purpose of expressing our opinion on the financial statements, but not for the purpose of expressing an opinion on the effectiveness of the Trust Fund's internal control. Accordingly, we do not express an opinion on the effectiveness of the Trust Fund's internal control.

A deficiency in internal control exists when the design or operation of a control does not allow management or employees, in the normal course of performing their assigned functions, to prevent, or detect and correct, misstatements on a timely basis. A material weakness is a deficiency, or a combination of deficiencies, in internal control such that there is a reasonable possibility that a material misstatement of the Trust Fund's financial statements will not be prevented, or detected and corrected, on a timely basis. A significant deficiency is a deficiency, or a combination of deficiencies, in internal control that is less severe than a material weakness, yet important enough to merit attention by those charged with governance.

Our consideration of internal control was for the limited purpose described in the first paragraph of this section and was not designed to identify all deficiencies in internal control that might be material weaknesses or significant deficiencies. Given these limitations, during our audit we did not identify any deficiencies in internal control that we consider to be material weaknesses. However, material weaknesses or significant deficiencies may exist that have not been identified.

### **Report on Compliance and Other Matters**

As part of obtaining reasonable assurance about whether the Trust Fund's financial statements are free from material misstatement, we performed tests of its compliance with certain provisions of laws, regulations, contracts, and grant agreements, noncompliance with which could have a direct and material effect on the financial statements. However, providing an opinion on compliance with those provisions was not an objective of our audit, and, accordingly, we do not express such an opinion. The results of our tests disclosed no instances of noncompliance or other matters that are required to be reported under *Government Auditing Standards*.



To Management and the Treasurer of the State of Ohio, Robert Sprague State Treasury Asset Reserve of Ohio Investment Trust Fund

## **Purpose of This Report**

The purpose of this report is solely to describe the scope of our testing of internal control and compliance and the results of that testing, and not to provide an opinion on the effectiveness of the Trust Fund's internal control or on compliance. This report is an integral part of an audit performed in accordance with *Government Auditing Standards* in considering the Trust Fund's internal control and compliance. Accordingly, this communication is not suitable for any other purpose.

Plante & Moran, PLLC

September 18, 2023



## **STAR OHIO**

## **FRANKLIN COUNTY**

#### **AUDITOR OF STATE OF OHIO CERTIFICATION**

This is a true and correct copy of the report, which is required to be filed pursuant to Section 117.26, Revised Code, and which is filed in the Office of the Ohio Auditor of State in Columbus, Ohio.



Certified for Release 11/28/2023

88 East Broad Street, Columbus, Ohio 43215 Phone: 614-466-4514 or 800-282-0370