



TABLE OF CONTENTS

IIILE	PAGE
Independent Accountants' Report	1
Management's Discussion and Analysis	3
Basic Financial Statements:	
Government-Wide Financial Statements:	
Statement of Net Assets – June 30, 2007	11
Statement of Activities – For the Fiscal Year Ended June 30, 2007	12
Fund Financial Statements:	
Balance Sheet - Governmental Funds – June 30, 2007	13
Reconciliation of Total Governmental Fund Balance to Net Assets Of Governmental Activities – June 30, 2007	14
Statement of Revenues, Expenditures, and Changes in Fund Balance - Governmental Funds – For the Fiscal Year Ended June 30, 2007	15
Reconciliation of the Statement of Revenues, Expenditures, and Changes in Fund Balance of Governmental Funds to the Statement of Activities – For the Fiscal Year Ended June 30, 2007	16
Statement of Revenues, Expenditures, and Changes in Fund Balance Budget (Non-GAAP Basis) and Actual - General Fund – For the Fiscal Year Ended June 30, 2007	17
Statement of Fiduciary Net Assets – June 30, 2007	18
Notes to the Basic Financial Statements	19
Schedule of Federal Awards Receipts and Expenditure	43
Notes to the Schedule of Federal Awards Receipts and Expenditures	44
Independent Accountants' Report on Internal Control Over Financial Reporting and On Compliance and Other Matters Required by Government Auditing Standards	45
Independent Accountants' Report on Compliance with Requirements Applicable to Each Major Federal Program and on Internal Control Over Compliance in Accordance With OMB Circular A-133	47
Schedule of Findings.	49





Mary Taylor, CPA Auditor of State

INDEPENDENT ACCOUNTANTS' REPORT

Northwestern Local School District Clark County 5610 Troy Road Springfield, Ohio 45502

To the Board of Education

We have audited the accompanying financial statements of the governmental activities, the major fund, and the aggregate remaining fund information of Northwestern Local School District, Clark County, (the District), as of and for the year ended June 30, 2007 which collectively comprise the District's basic financial statements as listed in the table of contents. These financial statements are the responsibility of the District's management. Our responsibility is to express opinions on these financial statements based on our audit.

We conducted our audit in accordance with auditing standards generally accepted in the United States of America and the standards applicable to financial audits contained in the Comptroller General of the United States' *Government Auditing Standards*. Those standards require that we plan and perform the audit to reasonably assure whether the financial statements are free of material misstatement. An audit includes examining, on a test basis, evidence supporting the amounts and disclosures in the financial statements. An audit also includes assessing the accounting principles used and significant estimates made by management, as well as evaluating the overall financial statement presentation. We believe our audit provides a reasonable basis for our opinions.

In our opinion, the financial statements referred to above present fairly, in all material respects, the respective financial position of the governmental activities, the major fund, and the aggregate remaining fund information of Northwestern Local School District, Clark County, as of June 30, 2007, and the respective changes in financial position budgetary comparison for the General Fund for the year then ended in conformity with accounting principles generally accepted in the United States of America.

In accordance with *Government Auditing Standards*, we have also issued our report dated March 12, 2008, on our consideration of the District's internal control over financial reporting and our tests of its compliance with certain provisions of laws, regulations, contracts and grant agreements and other matters. While we did not opine on the internal control over financial reporting or on compliance, that report describes the scope of our testing of internal control over financial reporting and compliance and the results of that testing. That report is an integral part of an audit performed in accordance with *Government Auditing Standards*. You should read it in conjunction with this report in assessing the results of our audit.

Management Discussion and Analysis is not a required part of the basic financial statements but is supplementary information accounting principles generally accepted in the United States of America requires. We have applied certain limited procedures, consisting principally of inquiries of management regarding the methods of measuring and presenting the required supplementary information. However, we did not audit the information and express no opinion on it.

Northwestern Local School District Clark County Independent Accountants' Report Page 2

Mary Taylor

We conducted our audit to opine on the financial statements that collectively comprise the District's basic financial statements. The Schedule of Federal Awards Receipts and Expenditures is required by U.S. Office of Management and Budget Circular A-133, *Audits of States, Local Governments, and Non-Profit Organizations*, and is not a required part of the basic financial statements. We subjected the federal awards expenditure schedule to the auditing procedures applied in the audit of the basic financial statements. In our opinion, this information is fairly stated in all material respects in relation to the basic financial statements taken as a whole.

Mary Taylor, CPA Auditor of State

March 12, 2008

MANAGEMENT'S DISCUSSION AND ANALYSIS FOR THE FISCAL YEAR ENDED JUNE 30, 2007 UNAUDITED

The discussion and analysis of Northwestern Local School District's financial performance provides an overall review of the School District's financial activities for the fiscal year ended June 30, 2007. The intent of this discussion and analysis is to look at the School District's financial performance as a whole; readers should also review the notes to the basic financial statements and financial statements to enhance their understanding of the School District's financial performance.

Financial Highlights

Key financial highlights for 2007 are as follows:

- Net assets, excluding amounts invested in capital assets net related of debt, were \$3.30 million. Of this amount, \$2.79 million is unrestricted for the School District's discretionary use.
- General revenues accounted for \$13.36 million in revenue or 83.71 percent of all revenues. Program specific revenues in the form of charges for services, grants and contributions accounted for \$2.60 million or 16.29 percent of total revenues of \$15.96 million.
- Assets, excluding capital assets, increased by \$.48 million including increases in cash and cash equivalents of \$.21 million and intergovernmental receivables of \$.46 million.
- The School District had \$15.81 million in expenses related to governmental activities; only \$2.60 million of these expenses were offset by program specific charges for services, grants or contributions. General revenues of \$13.36 million, along with cash balances, were adequate to provide for these programs.
- The general fund had \$14.12 million in revenues and \$13.80 million in expenditures. The general fund's balance at the close of the current year was 24.17 percent of the current year's expenditures.

Overview of the Financial Statements

The discussion and analysis is intended to serve as an introduction to the School District's basic financial statements. The School District's basic financial statements comprise three components: 1) government-wide financial statements, 2) fund financial statements, and 3) notes to the financial statements.

Government-wide financial statements - The *government-wide financial statements* are designed to provide readers with a broad overview of the School District's finances, in a manner similar to private-sector business.

The *statement of net assets* presents information on all the School District's assets and liabilities, with the difference between the two reported as *net assets*. Over time, increases and decreases in net assets may serve as a useful indicator of whether the financial position of the School District is improving or deteriorating.

The *statement of activities* presents information showing how the government's net assets changed during the most recent fiscal year. All changes in net assets are reported as soon as the underlying event giving rise to the change occurs, regardless of the timing of related cash flows. Thus, revenues and expenses are reported in this statement for some items that will only result in cash flows in future fiscal periods (e.g. uncollected taxes and earned but unused vacation leave.)

Both of the government-wide financial statements distinguish functions of the School District that are principally supported by taxes and intergovernmental revenues (*governmental activities*). The government-wide financial statements can be found on pages 11 - 12 of this report.

MANAGEMENT'S DISCUSSION AND ANALYSIS FOR THE FISCAL YEAR ENDED JUNE 30, 2007 UNAUDITED (Continued)

Fund financial statements - A fund is a grouping of related accounts that is used to maintain control over resources that have been segregated for specific activities or objectives. The School District, like other state and local governments, uses fund accounting to ensure and demonstrate compliance with finance-related legal requirements. All the funds of the School District can be divided into two categories: governmental funds and fiduciary funds.

Governmental funds - Governmental funds are used to account for essentially the same functions reported as governmental activities in the government-wide financial statements. However, unlike the government-wide financial statements, governmental fund financial statements focus on near-term inflows and outflows of spendable resources, as well as on balances of spendable resources available at the end of the fiscal year. Such information may be useful in evaluating the School District's near-term financing requirements.

Because the focus of governmental funds is narrower than that of the government-wide financial statements, it is useful to compare the information presented for governmental funds with similar information presented for governmental activities in the government-wide financial statements. By doing so, readers may better understand the long-term impact of the government's near-term financing decisions. Both the governmental fund balance sheet and the statement of revenues, expenditures, and changes in fund balances provide a reconciliation to facilitate this comparison between the governmental activities statement of net assets and statement of activities.

The School District maintains twenty-one individual governmental funds. Information is presented separately in the governmental fund balance sheet and the statement of fund revenues, expenditures and changes in fund balance for the general fund which is considered a major fund. Data from the other twenty governmental funds are combined into a single, aggregate presentation.

The School District adopts an annual appropriation budget for all of its governmental funds. Budgetary comparison statements have been provided for the general fund to demonstrate compliance with this budget. The basic governmental fund financial statements can be found on pages 13 - 17 of this report.

Fiduciary Funds - Fiduciary funds are used to account for resources held for the benefit of parties outside the School District. Fiduciary funds are not reflected in the government-wide financial statements because the resources of those funds are not available to support the School District's own programs. The accounting used for fiduciary funds is much like that used for governmental funds. The basic fiduciary fund financial statement can be found on page 18 of this report.

Notes to the Financial Statement - The notes provide additional information that is essential to a full understanding of the data provided in the government-wide and fund financial statements. The notes to the financial statements can be found on starts on page 19 of this report.

MANAGEMENT'S DISCUSSION AND ANALYSIS FOR THE FISCAL YEAR ENDED JUNE 30, 2007 UNAUDITED (Continued)

Government-Wide Financial Analysis

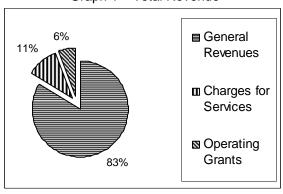
Recall that the Statement of Net Assets provides the perspective of the School District as a whole. Table 1 provides a comparison of the School District's net assets for 2006 to 2007.

Table 1
Net Assets
(in Millions)

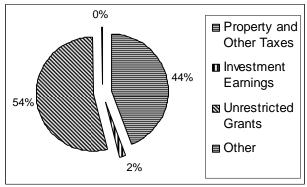
	(in willions)		
	2006	2007	Change
Assets			
Current and Other Assets	\$9.73	\$10.21	\$0.48
Capital Assets	6.89	6.56	(0.33)
Total Assets	16.62	16.77	0.15
Liabilities			
Long-term Liabilities	(1.66)	(1.56)	0.10
Other Liabilities	(6.09)	(6.19)	(.10)
Total Liabilities	(7.75)	(7.75)	(.00)
Net Assets			
Invested in Capital Assets	5.95	5.73	(0.22)
Restricted for:			
Grants	0.00	0.01	0.01
State Mandates	0.04	0.04	0.00
Capital Improvements	0.37	0.45	0.08
Unrestricted	2.51	2.79	0.28
Total Net Assets	\$8.87	\$ 9.02	\$0.15

Graphs 1 and 2 break down the School District's Fiscal Year 2007 revenue into percentages by type of revenue.

Graph 1 - Total Revenue



Graph 2 - General Revenues



MANAGEMENT'S DISCUSSION AND ANALYSIS FOR THE FISCAL YEAR ENDED JUNE 30, 2007 UNAUDITED (Continued)

Table 2 shows the revenue for the School District as a whole during fiscal years 2006 and 2007.

Table 2 Revenues (in Millions)

111 1 1 111110110 <i>j</i>		
2006	2007	Change
\$ 1.63	\$ 1.69	\$.06
0.86	0.91	.05
6.20	5.89	(.31)
7.11	7.16	`.05 [°]
0.18	0.26	.08
0.08	0.05	(.03)
\$16.06	\$15.96	(\$0.10)
	\$ 1.63 0.86 6.20 7.11 0.18 0.08	2006 2007 \$ 1.63 \$ 1.69 0.86 0.91 6.20 5.89 7.11 7.16 0.18 0.26 0.08 0.05

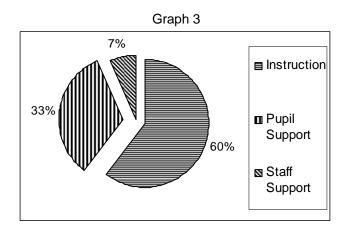
Table 3 shows total program expenses for fiscal years 2006 and 2007.

Table 3
Total Program Expenses
(in Millions)

	(111 14111110110)		
	2006	2007	Change
Program Expenses			
Instruction			
Regular	\$7.53	\$7.72	\$.19
Special	1.87	1.78	(0.09)
Other	0.00	0.05	0.05
Support Services:			
Pupil/Staff	1.09	1.25	0.16
Administration	1.56	1.55	(0.01)
Program Expenses			, ,
Maintenance	1.31	1.35	0.04
Transportation	0.99	1.03	0.04
Other	0.03	0.02	(0.01)
Food Services/Latchkey	0.57	0.60	0.03
Extracurricular Activities	0.42	0.45	0.03
Loss on Disposal of Cap Assets	0.04	0.00	(0.04)
Interest and Fiscal Charges	0.05	0.01	(0.04)
Total Expenses	15.46	15.81	0.35
Change in Net Assets	0.60	0.15	(0.45)
Beginning Balance	8.27	8.87	0.60
Ending Balance	\$8.87	\$9.02	\$0.15
-			

MANAGEMENT'S DISCUSSION AND ANALYSIS FOR THE FISCAL YEAR ENDED JUNE 30, 2007 UNAUDITED (Continued)

Graph 3 shows a breakdown of Fiscal Year 2007 expenditures by percentages in the major categories.



Capital Assets

At the end of the year, the School District had \$6,564,127 invested in land, buildings, equipment, and vehicles net of accumulated depreciation. For more detail information about the capital assets, refer to Note 8. Table 4 shows the breakdown of the individual classes for capital assets:

Table 4
Capital Assets

Class	Historical Cost	Accumulated Depreciation	Book Value
Land and Improvements	\$949,676	\$24,293	\$925,383
Buildings and Improvements	10,896,710	6,146,384	4,750,326
Furniture and Equipment	2,229,716	1,695,232	534,484
Vehicles	1,441,155	1,087,221	353,934
Totals	\$15,517,257	\$8,953,130	\$6,564,127

Debt Administration

The School District has no long term general obligation debt. The School District does have a capital lease for \$980,262 (principal and interest) for an addition to Northwestern Elementary. Eight additional classrooms and a gymnasium were added to the school. The lease was originated in 1998, and will be completely paid in December, 2013. For further information on the School District's obligation refer to note 13 of the financial statements.

The Major Fund

The School District's presentation of the major fund starts on page 13. This fund is accounted for using the modified accrual basis of accounting, focusing on the near term financial resources of the District. All governmental funds had total revenues of \$15.94 million and expenditures of \$15.56 million. The net change in fund balance for the year was an increase of \$.39 million in all funds. The net change was most significant in the General Fund with an increase of \$.32 million.

The general fund recognized \$1.55 million in current liabilities for fiscal year 2007. Accrued salaries and benefits accounted for 71.45% of those liabilities. Taxes Receivable accounted for 98.97% of the \$5.72 million receivables in the general fund.

MANAGEMENT'S DISCUSSION AND ANALYSIS FOR THE FISCAL YEAR ENDED JUNE 30, 2007 UNAUDITED (Continued)

General Fund Budgetary

Table 5 depicts the change from the original to the final general fund revenue budget for the fiscal year ended June 30, 2007.

Table 5
Original Budget versus Final Budget for General Fund Revenues

	Budget		
	Original	Final	
Revenues			
Property and Other Local Taxes	\$5,491,764	\$5,622,104	
Intergovernmental	6,972,553	7,138,037	
Other	1,195,749	1,224,128	
Total Revenues	\$13,660,066	\$13,984,269	

The original revenue estimates come from the Tax Budget completed in January 2006. During 2007, over \$140, 000 was collected in additional delinquent taxes as compared to previous years. This large increase was not expected on the original estimate.

State revenue makes up the majority of the intergovernmental revenue. Several smaller increases resulted in the total increase in state funding. Increases came from additional open enrollment students, higher rollback/homestead, and "guarantees" on the state formula that reduced expected losses in state funding.

Other revenues were up to due an increase in interest earnings. In addition to a higher than anticipated cash balance, over all interest rates increased during the fiscal year.

Table 6 depicts the change from the original to the final general fund expenditure budget for the fiscal year ended June 30, 2007.

Table 6
Original Budget versus Final Budget for General Fund Expenditures

	Budget		
	Original Final		
Expenditures			
Instruction	\$8,704,720	\$8,719,873	
Support Services	5,136,105	5,156,245	
Other	352,200	352,275	
Total Expenditures	\$14,193,025	\$14,228,393	

The original budget comes for the Tax Budget filed in January of 2006. Traditionally the tax budget expenditures include all possible needs for the future year.

The variances from the original to final budget were insignificant.

MANAGEMENT'S DISCUSSION AND ANALYSIS FOR THE FISCAL YEAR ENDED JUNE 30, 2007 UNAUDITED (Continued)

For the Future

At this time, the Northwestern Local School District is financially stable. In 2005, the school district residents approved the renewal two emergency levies. A 3/4% earned income tax was on the ballot in November, 2006. The income tax was not approved. A proposal for additional revenue will be placed on the ballot again in the future.

In November, 2003 a bond issue to replace the Middle School and an addition to the High School failed. Replacement of the Middle School is an issue the school district will face in the future. The School District has been informed by the Ohio School Facilities Commission that it will be eligible for building funds within the next two years. This funding would be for replacement and/or renovation of all the school buildings. The Board of Education is beginning discussion of how to proceed.

The School District continues to be on the "guarantee" under the latest budget bill from the State of Ohio. This means state funding will have very little increases in funding from the State of Ohio. The gradual elimination of most personal property taxes was part of the previous biennial state budget. Under that legislation, the school district should receive an increase in revenue from the state to nearly equal the loss in local revenue from the elimination of the personal property taxes. It is too soon to tell the true of effects of this change over the next several years.

In conclusion, the Northwestern Local School District has committed itself to financial excellence for many years. The last increase in local tax millage was approved in 1992. The School District's system of financial planning, budgeting, and internal financial controls are well regarded. The School District plans to continue its sound fiscal management to meet the challenges of the future.

Contacting the School District's Financial Management

This financial report is designed to provide our citizens, taxpayers, and investors and creditors with a general overview of the School District's finances and to show the School District's accountability for the money it receives. If you have questions about this report or need additional financial information contact David Bollheimer, Office of the Treasurer, Northwestern Local Schools, 5610 Troy Road, Springfield, OH 45502.

This page intentionally left blank.

STATEMENT OF NET ASSETS JUNE 30, 2007

	Primary Government
	Governmental Activities
Assets	
Equity in Pooled Cash and Cash Equivalents	\$4,149,874
Receivables:	
Property and Other Taxes	5,854,012
Accounts	17,496
Accrued Interest	20,636
Intergovernmental	81,567
Materials and Supplies Inventory	43,860
Prepaid Items	5,056
Restricted Cash and Cash Equivalents	39,318
Non-Depreciable Capital Assets	949,676
Depreciable Capital Assets	5,614,451
Total Assets	16,775,946
Liabilities Payables:	
Accounts	5,413
Intergovernmental	436,919
Salaries and Employee Benefits	1,170,620
Deferred Revenue	4,580,174
Non-current Liabilities:	
Due within one year	221,305
Due in more than one year	1,337,218
Total Liabilities	7,751,649
Net Assets	
Invested in capital assets, net of related debt	5,729,127
Restricted for:	-,,
Scholarships	5,063
Grants	14,660
State Mandates	39,318
Capital Improvements	444,751
Unrestricted	2,791,378
Total Net Assets	\$9,024,297

STATEMENT OF ACTIVITIES FOR THE FISCAL YEAR ENDED JUNE 30, 2007

		Program	Revenues	Net (Expense) Revenue and Changes in Net Assets
Function/Programs	Expenses	Charges for Services	Operating Grants and Contributions	Governmental Activities
Governmental Activities:				
Instruction:				
Regular	\$7,717,875	\$1,128,992	\$97,302	(\$6,491,581)
Special	1,782,873		603,807	(1,179,066)
Other	48,238		5,186	(43,052)
Support Services:				
Pupils	487,695		12,050	(475,645)
Instructional Staff	766,633		42,653	(723,980)
Board of Education	90,143			(90,143)
Administration	1,090,443			(1,090,443)
Fiscal	372,141			(372,141)
Operation and Maintenance of Plant	1,347,115			(1,347,115)
Pupil Transportation	1,026,093			(1,026,093)
Central	24,961		2,990	(21,971)
Operation of Non-Instructional Services	290			(290)
Food Service	551,338	395,471	146,775	(9,092)
Latchkey	50,432	61,690		11,258
Extracurricular Activities	446,412	107,584		(338,828)
Interest and Fiscal Charges	10,554			(10,554)
Total Primary Government	\$15,813,236	\$1,693,737	\$910,763	(13,208,736)
General Reve	nues:			
Property Taxe	es			5,894,338
Grants and C	ontributions not res	tricted to specific	programs	7,160,675
Unrestricted i	nvestment earnings	3		256,431
Miscellaneous	3			50,107
Total Genera	al Revenues			13,361,551
Changes i	n Net Assets			152,815
Net Assets-Be	ginning			8,871,482
Net Assets-End	ding			\$9,024,297

BALANCE SHEET - GOVERNMENTAL FUNDS JUNE 30, 2007

	General	Other Governmental Funds	Total Governmental Funds
Assets	General	- I unus	i unus
Equity in Pooled Cash and Cash Equivalents	\$3,518,595	\$631,279	\$4,149,874
Receivables:			
Property and Other Taxes	5,662,414	191,598	5,854,012
Accounts	16,754	742	17,496
Interfund	404		404
Accrued Interest	20,636		20,636
Intergovernmental	21,420	60,147	81,567
Prepaid Items	5,056		5,056
Materials and Supplies Inventory	39,564	4,296	43,860
Restricted Assets:			
Cash and Cash Equivalents	39,318		39,318
Total Assets	9,324,161	888,062	10,212,223
Liabilities and Fund Balances			
Liabilities			
Payables:			
Accounts	\$4,111	\$1,302	\$5,413
Due to Local Governments	393,910	43,009	436,919
Salaries and Employee Benefits	1,104,501	66,119	1,170,620
Interfund	, ,	404	404
Matured Leave Payable	43,376		43,376
Deferred Revenue	4,442,409	168,967	4,611,376
Total Liabilities	5,988,307	279,801	6,268,108
Fund Balances:			
Designated for:			
Budget Stabilization	162,113		162,113
Reserved for:	102,110		102,110
Encumbrances	131,946	43,189	175,135
Inventory	39,564	.5,.55	39,564
Property Taxes	986,608	31,388	1,017,996
Budget Stabilization	39,318	- 1,	39,318
Unreserved, reported in:			,
General	1,976,305		1,976,305
Special Revenue	, ,	156,560	156,560
Capital Projects		372,061	372,061
Permanent Fund		5,063	5,063
Total Fund Balances	3,335,854	608,261	3,944,115
Total Liabilities and Fund Balances	\$9,324,161	\$888,062	\$10,212,223

RECONCILIATION OF TOTAL GOVERNMENTAL FUND BALANCE TO NET ASSETS OF GOVERNMENTAL ACTIVITIES - JUNE 30, 2007

Total Governmental Fund Balances	\$3,944,115
Amounts reported for governmental activities in	
the statement of net assets are different because:	
Capital assets used in governmental activities are not financial	
resources and, therefore, are not reported in the funds.	6,564,127
Some of the School District's revenues will be collected after fiscal	
year-end, but are not available soon enough to pay for the current	
period's expenditures and therefore are deferred in the funds.	31,202
Long-term liabilities are not due and payable in the current period	
and therefore are not reported in the funds.	(1,515,147)
Net Assets of Governmental Activities	\$9,024,297

STATEMENT OF REVENUES, EXPENDITURES AND CHANGES IN FUND BALANCES - GOVERNMENTAL FUNDS FOR THE FISCAL YEAR ENDED JUNE 30, 2007

	General	Other Governmental Funds	Total Governmental Funds
Revenues:			
Property and Other Taxes	\$5,715,928	\$178,410	\$5,894,338
Intergovernmental	7,138,037	918,961	8,056,998
Charges for Services		395,674	395,674
Tuition and Fees	981,244	73,346	1,054,590
Interest	254,037	2,394	256,431
Rent	3,614		3,614
Gifts and Donations	750		750
Extracurricular Activities		235,833	235,833
Miscellaneous	24,092	21,651	45,743
Total Revenues	14,117,702	1,826,269	15,943,971
Expenditures: Current:			
Instruction:	7.045.700	050 004	7 400 000
Regular	7,215,762	253,201	7,468,963
Special	1,181,379	595,084	1,776,463
Adult Education	47.705	540	40.000
Other	47,725	513	48,238
Support Services:	472.024	12.050	40E 071
Pupils Instructional Staff	473,021	12,050	485,071
Board of Education	715,669	49,082	764,751
	90,143	1 700	90,143
Administration Fiscal	1,085,460 366,819	1,729 3,029	1,087,189 369,848
		3,029	
Operation and Maintenance of Plant	1,233,677 1,016,046	321	1,233,677
Pupil Transportation		321	1,016,367
Central	24,846	COE 40E	24,846
Operation of Non-Instructional Services	222 774	605,125	605,125
Extracurricular Activities	332,771	116,629	449,400
Capital Outlay	18,788	2,100	20,888
Debt Service:		105.000	105 000
Principal Retirement		105,000	105,000
Interest and Fiscal Charges	13,802,106	10,554 1,754,417	10,554 15,556,523
Total Expenditures	13,802,100	1,754,417	15,556,525
Deficiency of Revenues			
Under Expenditures	315,596	71,852	387,448
Other Financing Sources (Uses):			
Sale of Capital Assets	3,560	1,026	4,586
Transfers - In		649	649
Transfers - Out	(649)		(649)
Total Other Financing Sources (Uses)	2,911	1,675	4,586
Net Change in Fund Balances	318,507	73,527	392,034
Fund Balances - beginning	3,011,624	534,734	3,546,358
Increase in Inventory	5,723		5,723
Fund Balances - ending	\$3,335,854	\$608,261	\$3,944,115

RECONCILIATION OF THE STATEMENT OF REVENUES, EXPENDITURES AND CHANGES IN FUND BALANCES OF GOVERNMENTAL FUNDS TO THE STATEMENT OF ACTIVITIES - FOR THE FISCAL YEAR ENDED JUNE 30, 2007

Net Change in Governmental Fund Balances	\$392,034
Amounts reported in governmental activities in the statement of activities are different because:	
Governmental funds report capital outlays as expenditures. However, in the statement of activities the cost of those assets is allocated over their estimated useful lives and reported as depreciation expense. This is the amount by which	
capital outlays exceeded depreciation in the current period.	(321,181)
Revenues in the statement of activities that do not provide current financial resources are not reported as revenues in the funds.	27,847
Repayment of long-term obligations is reported as an expenditure in governmental funds, the the repayment reduces long-term liabilities in the statement of net assets. In the current year, this amount is:	105,000
Some items reported in the statement of activities do not require the use of current financial resources and, therefore, are not reported as expenditures/revenues in	
governmental funds.	(50,885)
Change in net assets of governmental activities	\$152,815

STATEMENT OF REVENUES, EXPENDITURES AND CHANGES IN FUND BALANCE - BUDGET (NON-GAAP BASIS) AND ACTUAL - GENERAL FUND FOR THE FISCAL YEAR ENDED JUNE 30, 2007

	General Fund			
·	D. Instal	A		Variance with Final Budget
	Budgeted A	Amounts Final	Actual	Positive (Negative)
Revenues:	Original	<u> Finai</u>	Actual	(Negative)
Property and Other Local Taxes	\$5,491,764	\$5,622,104	\$5,622,104	
Intergovernmental	6,972,553	7,138,037	7,138,037	
Tuition and Fees	939,358	961,652	961,652	
Interest	228,762	234,191	234,191	
Rent	3,530	3,614	3,614	
Gifts and Donations	733	750	750	
Miscellaneous	23,366	23,921	23,921	
Total Revenues	13,660,066	13,984,269	13,984,269	
Expenditures:				
Current:				
Instruction:				
Regular	7,543,327	7,554,556	7,302,879	\$251,677
Special	1,127,783	1,128,156	1,247,430	(119,274)
Other	33,610	37,161	48,037	(10,876)
Support Services:				
Pupils	478,719	475,294	468,907	6,387
Instructional Staff	707,825	702,133	709,530	(7,397)
Board of Education	106,943	106,943	85,903	21,040
Administration	1,136,734	1,133,016	1,097,376	35,640
Fiscal	371,056	371,056	365,115	5,941
Operation and Maintenance of Plant	1,277,256	1,308,831	1,255,775	53,056
Pupil Transportation	1,035,036	1,036,436	1,023,024	13,412
Central	22,536	22,536	24,846	(2,310)
Extracurricular Activities	327,250	327,325	320,019	7,306
Capital Outlay	24,950	24,950	38,026	(13,076)
Total Expenditures	14,193,025	14,228,393	13,986,867	241,526
Excess of Revenues Over (Under) Expenditures	(532,959)	(244,124)	(2,598)	241,526
Other Financing Sources (Uses):				
Proceeds from Sale of Capital Assets		3,560	3,560	
Refund of Prior Year Expenditures	16,606	17,000	17,000	
Advances In	250	256	256	
Advances Out	(10,000)	(10,000)	(259)	9,741
Transfers Out	(10,649)	(10,649)	(649)	10,000
Total Other Financing Sources (Uses)	(3,793)	167	19,908	19,741
Net Change in Fund Balance	(536,752)	(243,957)	17,310	261,267
Fund Balances at Beginning of Year	3,355,671	3,355,671	3,355,671	
Prior Year Encumbrances Appropriated	45,969	45,969	45,969	
Fund Balance at End of Year	\$2,864,888	\$3,157,683	\$3,418,950	\$261,267

STATEMENT OF FIDUCIARY ASSETS AND LIABILITIES -FIDUCIARY FUNDS JUNE 30, 2007

	Agency
Assets Equity in Pooled Cash and Cash Equivalents	\$32,151
Liabilities Due to Students	32,151
Total Liabilities	\$32,151

NOTES TO THE BASIC FINANCIAL STATEMENTS FOR THE FISCAL YEAR ENDED JUNE 30, 2007

1. DESCRIPTION OF THE SCHOOL DISTRICT AND REPORTING ENTITY

Northwestern Local School District (the "School District") is organized under Article VI, Sections 2 and 3 of the Constitution of the State of Ohio. The School District operates under a locally elected Board form of government consisting of five members elected at-large for staggered four-year terms. The School District provides educational services as authorized by State statute and/or federal guidelines.

The School District is located in Clark County It is staffed by 74 non-certificated employees, 117 certificated full-time teaching personnel and 12 administrative employees who provide services to 1,976 students and other community members.

The reporting entity is comprised of the School District, component units, and other organizations that are included to insure that the financial statements of the School District are not misleading. The School District consists of all funds, departments, boards, and agencies that are not legally separate from the School District. For Northwestern Local School District, this includes general operations, food service, preschool and student related activities of the School District.

Component units are legally separate organizations for which the School District is financially accountable. The School District is financially accountable for an organization if the School District appoints a voting majority of the organization's governing board and (1) the School District is able to significantly influence the programs or services performed or provided by the organization; or (2) the School District is legally entitled to or can otherwise access the organization's resources; the School District is legally obligated or has otherwise assumed the responsibility to finance the deficits of, or provide financial support to, the organization; or the School District is obligated for the debt of the organization. Component units may also include organizations that are fiscally dependent on the School District in that the School District approves the budget, the issuance of debt, or the levying of taxes. The School District has no component units.

The School District is associated with four jointly governed organizations and one insurance purchasing pool. These organizations are discussed in Note 16 to the basic financial statements. These organizations are:

Jointly Governed Organizations:

Miami Valley Educational Computer Association Southwestern Ohio Educational Purchasing Council Southwestern Ohio Instructional Technology Association Clark County Family and Children First Council

Insurance Purchasing Pool:

Southwestern Ohio Educational Purchasing Council Workers' Compensation Group Rating Plan

2. SUMMARY OF SIGNIFICANT ACCOUNTING POLICIES

The financial statements of the Northwestern Local School District have been prepared in conformity with generally accepted accounting principles (GAAP) as applied to governmental units. The Governmental Accounting Standards Board (GASB) is the accepted standard-setting body for establishing governmental accounting and financial reporting principles. The most significant of the School District's accounting policies are described below.

NOTES TO THE BASIC FINANCIAL STATEMENTS FOR THE FISCAL YEAR ENDED JUNE 30, 2007 (Continued)

2. SUMMARY OF SIGNIFICANT ACCOUNTING POLICIES (Continued)

A. Government-wide and Fund Financial Statements

The government-wide financial statements (i.e., the statement of net assets and the statement of activities) report information on all of the non-fiduciary activities of the School District. The effect of interfund activity has been removed from these statements. *Governmental activities*, normally are supported by taxes and intergovernmental revenues.

The statement of activities demonstrates the degree to which the direct expenses of a given function or segment are offset by program revenues. *Direct expenses* are those that are clearly identifiable with a specific function or segment. *Program Revenues* include 1) charges to customers or applicants who purchase, use or directly benefit from goods, services, or privileges provided by a given function or segment and 2) grants and contributions that are restricted to meeting the operational or capital requirements of a particular function or segment. Taxes and other items not properly included among program revenues are reported instead as *general revenues*.

Separate financial statements are provided for governmental funds and fiduciary fund, even though the latter is excluded from the government-wide financial statements. Major individual governmental funds are reported as separate columns in the fund financial statements.

B. Measurement focus, basis of accounting, and financial statement presentation

The government-wide financial statements are reported using the economic resources measurement focus and the accrual basis of accounting. Revenues are recorded when earned and expenses are recorded when a liability is incurred, regardless of the timing of related cash flows

Property taxes are recognized as revenues in the year for which they are levied. Grants and similar items are recognized as revenue as soon as all eligibility requirements imposed by the provider have been met.

Governmental fund financial statements are reported using the *current financial resources* measurement focus and the modified accrual basis of accounting. Revenues are recognized as soon as they are both measurable and available. Revenues are considered to be available when they are collectible within the current period or soon enough thereafter to pay liabilities of the current period. For this purpose, the School District considers revenues to be available if they are collected within sixty days of the end of the fiscal period. Expenditures generally are recorded when a liability is expected to be liquidated with expendable, available resources. However, debt expenditures for the capital lease, as well as compensated absences, are recorded only when payment is due.

Property taxes, grants and entitlements, tuition, fees and interest associated with the current fiscal period are all considered to susceptible to accrual and so have been recognized as revenues of the current fiscal period. All other revenue items are considered measurable and available only when cash is received by the District.

1. Fund Accounting

The School District uses funds to maintain its financial records during the year. A fund is defined as a fiscal and accounting entity with a self-balancing set of accounts. The District employs the use of two categories of funds: governmental and fiduciary.

NOTES TO THE BASIC FINANCIAL STATEMENTS FOR THE FISCAL YEAR ENDED JUNE 30, 2007 (Continued)

2. SUMMARY OF SIGNIFICANT ACCOUNTING POLICIES (Continued)

2. Governmental Funds

Governmental funds are those through which most governmental functions typically are financed. Governmental funds reporting focuses on the sources, uses and balances of current financial resources. Expendable assets are assigned to the various governmental funds according to the purpose for which they may or must be used. Current liabilities are assigned to the fund from which they will be paid. The difference between governmental fund assets and liabilities is reported as fund balance.

The School District reports the following major governmental fund:

The *general fund* is the government's primary operating fund. It accounts for all financial resources of the School District, except those required to be accounted for in another fund.

3. Fiduciary Fund

Fiduciary fund reporting focuses on net assets and changes in net assets. The District maintains only one fiduciary fund, an agency fund known as the Student Activities Fund. The fund was established to account for revenues generated by student managed activities. The District's agency fund is custodial in nature (assets equal liabilities) and reported on the accrual basis of accounting; however, it does not have a measurement focus.

When both restricted and unrestricted resources are available for use, it is the District's policy to use the restricted resources first, then unrestricted resources as they are needed.

C. Budgetary Process

The budgetary process is prescribed by provisions of the Ohio Revised Code and entails the preparation of budgetary documents within an established timetable. The major documents prepared are the tax budget, the certificate of estimated resources, and the appropriation resolution, all of which are prepared on the budgetary basis of accounting. The certificate of estimated resources and the appropriations resolution are subject to amendment throughout the year with the legal restriction that appropriations cannot exceed estimated resources, as certified.

All funds, other than agency funds, are legally required to be budgeted and appropriated. The Board of Education determines the District's legal level of control through passage of the appropriation resolution, which was at the object level for the General Fund and at the fund level for all other funds. Any budgetary modifications at this level may only be made by resolution of the Board of Education.

1. Tax Budget:

Prior to January 15, the Superintendent and Treasurer submit to the Board of Education a proposed operating budget for the fiscal year commencing the following July 1. The budget includes proposed expenditures and the means of financing for all funds. Public hearings are publicized and conducted to obtain taxpayers' comments. The express purpose of this budget document is to reflect the need for existing (or increased) tax rates. By no later than January 20, the Board-adopted budget is filed with the Clark County Budget Commission for rate determination.

NOTES TO THE BASIC FINANCIAL STATEMENTS FOR THE FISCAL YEAR ENDED JUNE 30, 2007 (Continued)

2. SUMMARY OF SIGNIFICANT ACCOUNTING POLICIES (Continued)

2. Estimated Resources:

Prior to April 1, the Board of Education accepts, by formal resolution, the tax rates as determined by the County Budget Commission and receives the Commission's certificate of estimated resources which states the projected revenue of each fund. Prior to June 30, the School District must revise its budget so that total contemplated expenditures from any fund during the ensuing year will not exceed the amount stated in the certificate of estimated resources. The revised budget then serves as the basis for the appropriation measure. On or about July 1, the certificate is amended to include any unencumbered cash balances from the preceding year. The certificate may be further amended during the year if projected increases or decreases in revenue are identified by the School District Treasurer. The amounts reported in the budgetary statement reflect the amounts in the final amended certificate that was in effect at the time the final appropriations were passed by the Board of Education. Prior to year-end, the School District requested and received an amended certificate of estimated resources that reflected actual revenue for the fiscal year.

3. Appropriations:

Upon receipt from the County Auditor of an amended certificate of estimated resources based on final assessed values and tax rates or a certificate saying no new certificate is necessary, the annual appropriation resolution is legally enacted by the Board of Education. The Board of Education determines the District's legal level of control through passage of the appropriation resolution, which was at the object level for the General Fund and at the fund level for all other funds. Prior to the passage of the annual appropriation measure, the Board may pass a temporary appropriation measure to meet the ordinary expenses of the School District. The appropriation resolution, by fund, must be within the estimated resources as certified by the County Budget Commission. Some revisions that alter the total of any fund appropriation, or alter total function appropriations within a fund must be approved by the Board of Education. The Board may pass supplemental fund appropriations so long as the total appropriations by fund do not exceed the amounts set forth in the most recent certificate of estimated resources.

During the year, eight supplemental appropriations were legally enacted; however, none of them were significant. The budget figures that appear in the statement of budgetary comparisons represent the final appropriation amounts, including all supplemental appropriations. The Treasurer has been given the authority to further allocate appropriations to objects within each fund and function. Formal budgetary integration is employed as a management control device during the year for all funds, other than agency funds, consistent with statutory provisions.

4. Lapsing of Appropriations:

At the close of each fiscal year, the unencumbered balance of each appropriation reverts to the respective fund from which it was appropriated and becomes subject to future appropriation. Encumbered appropriations are carried forward to the succeeding fiscal year and are not reappropriated.

D. Cash and Cash Equivalents

To improve cash management, all cash received by the School District is pooled in a central bank account. Monies for all funds are maintained in this account or temporarily used to purchase short-term investments. Individual fund integrity is maintained through School District records. Each fund's interest in the pool is presented as "Equity in Pooled Cash and Cash Equivalents" on the statement of net assets and governmental fund balance sheet.

NOTES TO THE BASIC FINANCIAL STATEMENTS FOR THE FISCAL YEAR ENDED JUNE 30, 2007 (Continued)

2. SUMMARY OF SIGNIFICANT ACCOUNTING POLICIES (Continued)

During fiscal year 2007, the School District's investments were limited to funds invested in the State Treasury Assets Reserve of Ohio (STAR Ohio), Federal Home Loan Bank Bonds, Federal National Mortgage Association Notes, Federal Home Loan Mortgage Corporation Discount Notes, Federal National Mortgage Association Discount Notes, and First America Treasury Market Fund.

STAR Ohio is an investment pool managed by the State Treasurer's Office that allows governments within the State to pool their funds for investment purposes. STAR Ohio is not registered with the SEC as an investment company, but does operate in a manner consistent with Rule 2a7 of the Investment Company Act of 1940. Investments in STAR Ohio are valued at STAR Ohio's share price that is the price the investment could be sold for on June 30, 2007.

Following Ohio statutes, the Board of Education has, by resolution, specified the funds to receive an allocation of interest earnings. Interest revenue credited to the general fund during fiscal year 2007 amounted to \$254,037 which includes \$35,504 assigned from other funds. The food service special revenue fund and permanent fund received \$2,161 and \$233 respectively, in interest.

E. Inventory

Inventories of all funds are stated at cost. Cost is determined on a first-in, first-out basis. Inventory consists of expendable supplies held for consumption. The cost of inventory items is recorded as expenditure when purchased. Reported material and supplies inventory is equally offset by a fund balance reserve on the governmental fund balance sheet which indicates that it does not constitute available expendable resources even though it is a component of net current assets.

F. Prepaid Items

Payments made to vendors for services that will benefit periods beyond June 30, 2007, are recorded as prepaid items using the consumption method. A current asset for the prepaid amount is recorded at the time of the purchase and an expenditure/expense is reported in the year in which services are consumed.

G. Capital Assets and Depreciation

Capital assets, which include property, plant, equipment, and vehicles, are reported on the government-wide statements. All capital assets are capitalized at cost (or estimated historical cost) and updated for additions and retirements during the year. Donated capital assets are recorded at their fair market values as of the date received. The School District maintains a capitalization threshold of \$500. The School District does not have any infrastructure.

Improvements are capitalized. The costs of normal maintenance and repairs that do not add to the value of the asset or materially extend an asset's life are not capitalized. Interest incurred during the construction of capital assets is also not capitalized.

Depreciation of furniture and equipment is computed using the straight-line method over an estimated useful life of ten years, with building improvements being depreciated over twenty years and buildings over fifty years. Improvements to fund capital assets are depreciated over the remaining useful lives of the related assets.

NOTES TO THE BASIC FINANCIAL STATEMENTS FOR THE FISCAL YEAR ENDED JUNE 30, 2007 (Continued)

2. SUMMARY OF SIGNIFICANT ACCOUNTING POLICIES (Continued)

H. Compensated Absences

Vacation benefits are accrued as a liability as the benefits are earned if the employees' rights to receive compensation are attributable to services already rendered and it is probable that the School District will compensate the employees for the benefits through paid time off or some other means. The School District records a liability for accumulated unused vacation time when earned for all employees with more than one year of service.

Sick leave benefits are accrued as a liability using the termination method. An accrual for earned sick leave is made to the extent that it is probable that benefits will result in termination payments. The liability is an estimate based on the School District's past experience of making termination payments.

For governmental funds, the current portion of unpaid compensated absences is the amount normally due for payment during the current year. Matured leave payable in the fund financial statements represents the entire current portion. These amounts are reported in governmental funds only if they have matured, for example, as a result of employee resignations and retirements. The entire liability is reported on the government-wide statement of net assets.

I. Accrued Liabilities and Long-Term Obligations

All payables, accrued liabilities and other long-term obligations are reported on the government-wide financial statements. In general, governmental fund payables and accrued liabilities are reported as obligations of the funds regardless of whether they will be liquidated with current resources. However, compensated absences are reported as liabilities in the fund financial statements only to the extent they will not be paid with current expendable available financial resources. In general, amounts paid more than sixty days after year-end are considered not to have been paid using current available financial resources.

J. Interfund Transactions

Exchange transactions between funds are reported as revenues in the seller fund and as expenditures in the purchase funds. Flows of cash or goods from one fund to another without requirement for repayment are reported as interfund transfers. Repayments from funds responsible for particular expenditures to the funds that initially paid for them are not presented on the financial statements.

K. Deferred Revenues

Deferred revenues arise when assets are recognized before revenue recognition criteria have been satisfied.

Property taxes for which there is an enforceable legal claim as of June 30, 2007, but which were levied to finance fiscal year 2008 operations, have been recorded as deferred revenues. Grants and entitlements received before the eligibility requirements are met are also recorded as deferred revenues.

On governmental fund financial statements, receivables that will not be collected with the available period have also been reported as deferred revenue.

NOTES TO THE BASIC FINANCIAL STATEMENTS FOR THE FISCAL YEAR ENDED JUNE 30, 2007 (Continued)

2. SUMMARY OF SIGNIFICANT ACCOUNTING POLICIES (Continued)

L. Exchange/Non-Exchange Transactions

Revenue resulting from exchange transactions, in which each party gives and receives essentially equal value, is recorded on the accrual basis when the exchange takes place. On a modified accrual basis, revenue is recorded in the fiscal year in which the resources are measurable and become available. Available means that the resources will be collected within the current fiscal year or are expected to be collected soon enough thereafter to be used to pay liabilities of the current fiscal year.

Non-exchange transactions, in which the School District receives value without directly giving equal value in return, include property taxes, grants, entitlements and donations. On an accrual basis, revenue from property taxes is recognized in the fiscal year for which the taxes are levied (see Note 6). Revenue from grants, entitlements and donations is recognized in the fiscal year in which all eligibility requirements have been satisfied. Eligibility requirements include timing requirements, which specify the year when the resources are required to be used or the fiscal year when use is first permitted, matching requirements, in which the School District must provide local resources to be used for a specified purpose, and expenditure requirements, in which the resources are provided to the School District on a reimbursement basis. On a modified accrual basis, revenue from non-exchange transactions must also be available before it can be recognized.

M. Restricted Assets

Restricted assets in the General Fund are cash and cash equivalents whose use is limited by legal requirements. Restricted assets represent resources required by statute to be set-aside by the School District to create a reserve for budget stabilization. See Note 18 for the calculation of the year-end restricted asset balance and the corresponding fund balance reserve.

N. Fund Balance Reserves

The School District reserves those portions of fund equity which are legally segregated for a specific future use or which do not represent available expendable resources and therefore are not available for appropriation or expenditure. Unreserved fund balance indicates that portion of fund equity that is available for appropriation in future periods. Fund equity reserves have been established for encumbrances, inventory, property taxes, and budget stabilization.

The reserve for property taxes represents taxes recognized as revenue under generally accepted accounting principles but not available for appropriation under State statute. The reserve for budget stabilization represents money required to be set-aside by statute to protect against cyclical changes in revenues and expenditures.

O. Fund Designations

The School District designates fund balance to indicate tentative planned expenditures of financial resources. The designations reflect the school district's intentions, are subject to change and are reported as part of unreserved fund balance. Fund designations are established for budget stabilization.

The designation for budget stabilization represents money set-aside for budget stabilization in excess of statutory requirements.

NOTES TO THE BASIC FINANCIAL STATEMENTS FOR THE FISCAL YEAR ENDED JUNE 30, 2007 (Continued)

2. SUMMARY OF SIGNIFICANT ACCOUNTING POLICIES (Continued)

P. Net Assets

Net assets represent the difference between assets and liabilities in the statements of net assets. Net assets invested in capital assets are calculated, net of accumulated depreciation and reduced by the outstanding balances of any borrowing used for the acquisition, construction or improvement of those assets. Net assets are reported as restricted when there are limitations imposed on their use either through the enabling legislation adopted by the School District or through external restrictions imposed by creditors, grantors or laws or regulations of other governments.

Q. Estimates

The preparation of financial statements in conformity with generally accepted accounting principles requires management to make estimates and assumptions that affect the amounts reported in the financial statements and accompanying notes. Actual results may differ from those estimates.

R. Reconciliation of government-wide and fund financial statements

Explanation of certain differences between the governmental fund balance sheet and the government-wide statement of net assets.

The governmental fund balance sheet includes a reconciliation between *fund balance – total governmental funds* and *net assets – governmental activities* as reported in the government-wide statement of net assets. One element of that reconciliation explains that "long-term liabilities are not due and payable in the current period and therefore are not reported in the funds." The details of this (\$1,515,147) difference are as follows:

Capital Lease Payable	(\$835,000)
Compensated Absences	(680,147)
Net Adjustment to reduces fund balance – total governmental	
funds to arrive at net assets – governmental activities	(\$1,515,147)

Explanation of certain differences between the governmental fund statement of revenues, expenditures, and changes in fund balances and the government-wide statement of activities.

Another element of that reconciliation explains that "capital assets used in governmental activities are not financial resources and, therefore, are not reported in the fund." The details of the \$6,564,127 difference are as follows:

Capital Assets	\$15,682,564
Accumulated Depreciation	(9,118,437)
Net Adjustment to increase fund balance – total governmental	
funds to arrive at net assets – governmental activities	\$ 6,564,127

The reconciliation between changes in fund balances and change in net assets states that "Capital outlay are reported as expenditures in governmental funds. However, in the statement of activities, the cost of capital assets is allocated over their estimated useful lives as depreciation expense." The details of this (\$321,181) are as follows:

NOTES TO THE BASIC FINANCIAL STATEMENTS FOR THE FISCAL YEAR ENDED JUNE 30, 2007 (Continued)

2. SUMMARY OF SIGNIFICANT ACCOUNTING POLICIES (Continued)

Current Capital Additions	\$202,232
Depreciation Expense	(496,076)
Loss on Disposal of Capital Assets	(27,337)
Net Adjustment – capital assets to increase fund balance – total	
governmental funds to arrive at net assets – governmental activities	(\$321,181)

Another element of the reconciliation states that "Revenues in the statement of activities that do not provide current financial resources are not reported as revenue in the funds." The details of the \$27,847 are as follows:

Increase in Consumable Inventory	\$ 5,723
Change in Grant Revenue	22,124
Net Adjustment – revenues that do not provide current financial resources	\$27,847

3. ACCOUNTABILITY AND COMPLIANCE

At June 30, 2007, the Food Service, Adult Education, Entry Year Teachers, Ohio Reads, IDEA, and Title V special revenue funds have deficit fund balances of \$926, \$259, \$62, \$110, \$10,197, and \$30 respectively.

The General Fund is liable for any deficit in the Entry Year Teachers, Ohio Reads, IDEA, and Title V special revenue funds and provides transfers to cover deficit balances; however, this is done when cash is needed rather than when accruals occur.

The result of the deficit in the Food Service and Adult Education special revenue funds are the result of revenues not covering operational costs (previous year for Adult Education). The School District will continue to monitor these deficits and take appropriate actions if necessary.

4. BUDGETARY BASIS OF ACCOUNTING

While the School District is reporting financial position, results of operations, and changes in fund balances on the basis of generally accepted accounting principles (GAAP), the budgetary basis as provided by law is based upon accounting for certain transactions on a basis of cash receipts, disbursements, and encumbrances.

The Statement of Revenues, Expenditures and Changes in Fund Balances - Budget (non-GAAP Basis) and Actual - General Fund is presented on the budgetary basis to provide a meaningful comparison of actual results with the budget. The major differences between the budget basis and GAAP basis are that:

- 1. Revenues are recorded when received in cash (budget basis) as opposed to when susceptible to accrual (GAAP basis).
- 2. Expenditures are recorded when paid in cash (budget basis) as opposed to when the liability is incurred (GAAP basis).
- 3. Encumbrances are treated as expenditures/expenses for all funds (budget basis) rather than as a reservation of fund balance.
- 4. Advances-in and advances-out are operating transactions (budget basis) as opposed to balance sheet transactions (GAAP basis).

NOTES TO THE BASIC FINANCIAL STATEMENTS FOR THE FISCAL YEAR ENDED JUNE 30, 2007 (Continued)

4. BUDGETARY BASIS OF ACCOUNTING (Continued)

The following tables summarize the adjustments necessary to reconcile the GAAP and budgetary basis statements by fund type:

Net Change in Fund Balances - General Fund

	General
GAAP Basis:	\$318,507
Revenue Accruals	(116,177)
Expenditure Accruals	(50,937)
Encumbrances	(133,827)
Advances	(259)
Budget Basis	\$ 17,307

5. DEPOSITS AND INVESTMENTS

State statutes classify monies held by the School District into three categories.

Active deposits are public deposits necessary to meet current demands on the treasury. Such monies must be maintained either as cash in the School District Treasury, in commercial accounts payable or withdrawable on demand, including negotiable order of withdrawal (NOW) accounts, or in money market deposit accounts.

Inactive deposits are public deposits that the Board of Education has identified as not required for use within the current two-year period of designation of depositories.

Inactive deposits must either be evidenced by certificates of deposit maturing not later than the end of the current period of designation of depositories, or by savings or deposit accounts including, but not limited to, passbook accounts.

Interim deposits are deposits of interim monies. Interim monies are those monies which are not needed for immediate use but which will be needed before the end of the current period of designation of depositories. Interim deposits must be evidenced by, but not limited to, time certificates of deposit maturing not more than one year from the date of deposit, or must evidence interim deposits by savings or deposit accounts including passbook accounts.

Protection of School District's deposits is provided by the Federal Deposit Insurance Corporation, by eligible securities pledged by the financial institution as security for repayment, by surety company bonds deposited with the Treasurer by the financial institution, or by a single collateral pool established by the financial institution to secure the repayment of all public monies deposited with the institution.

State statute permits interim monies to be deposited or invested in the following securities:

1. United States treasury notes, bills, bonds, or any other obligation or security issued by the United States treasury or any other obligation guaranteed as to principal and interest by the United States;

NOTES TO THE BASIC FINANCIAL STATEMENTS FOR THE FISCAL YEAR ENDED JUNE 30, 2007 (Continued)

5. DEPOSITS AND INVESTMENTS (Continued)

- 2. Bonds, notes debentures, or any other obligations or security issued by any federal government agency or instrumentality, including but not limited to, the federal national mortgage association, federal home loan bank, federal farm credit bank, federal home loan mortgage corporation, government national mortgage association, and student loan marketing association. All federal agency securities shall be direct issuance of federal government agencies or instrumentalities;
- Written repurchase agreements in the securities listed above provided that the market value of
 the securities subject to the repurchase agreement must exceed the principal value of the
 agreement by at least two percent and be marked to market daily, and that the term of the
 agreement must not exceed thirty days;
- 4. Bonds and other obligations of the State of Ohio;
- 5. No-load money market mutual funds consisting exclusively of obligations described in division (1) or (2) of this section and repurchase agreements secured by such obligations, provided that investments in securities described in this division are made only through eligible institutions;
- 6. The State Treasurer's investment pool (STAR Ohio); and
- 7. Certain bankers' acceptances and commercial paper notes for a period not to exceed one hundred eighty days from the date of purchase in an amount not to exceed twenty-five percent of the interim monies available for investment at any one time.

Investments in stripped principal or interest obligations, reverse repurchase agreements and derivatives are prohibited. The issuance of taxable notes for the purpose of arbitrage, the use of leverage and short selling are also prohibited. An investment must mature within five years from the date of purchase unless matched to a specific obligation or debt of the School District, and must be purchased with the expectation that it will be held to maturity.

Investments may only be made through specified dealers and institutions. Payment for investments may be made only upon delivery of the securities representing the investments to the Treasurer or, if the securities are not represented by a certificate, upon receipt of confirmation of transfer from the custodian.

The following information classifies deposits and investments by categories of risk as defined in GASB Statement No. 3, "Deposits with Financial Institutions, Investments (including Repurchase Agreements), and Reverse Repurchase Agreements."

A. Deposits

At fiscal year end, the carrying amount of the School District's deposits was \$1,493,847 and the bank balance was \$2,552,173. \$300,000 was insured by federal depository insurance. Based on criteria described in GASB 40, "Deposits and Investment Risk Disclosures", as of June 30, 2007, \$2,252,173 of the School District's bank balance was exposed to custodial credit risk because it was uninsured and uncollateralized with securities held by the pledging financial institution's trust department or agent, but not in the School District's name.

NOTES TO THE BASIC FINANCIAL STATEMENTS FOR THE FISCAL YEAR ENDED JUNE 30, 2007 (Continued)

5. DEPOSITS AND INVESTMENTS (Continued)

The School District has no deposit policy for custodial risk beyond the requirements of State statute. Ohio law requires that deposits be either insured or be protected by eligible securities pledged to and deposited either with the School District or a qualified trustee by the financial institution as security for repayment, or by a collateral pool of eligible securities deposited with a qualified trustee and pledged to secure the repayment of all public monies deposited in the financial institution whose market value at all times shall be at least one hundred five percent of the deposits being secured.

B. Investments

As of June 30, 2007, the School District had the following investments.

		Maturity in Years		
		Less than One	One to Five	
Investment Type	Fair Value	Year	Years	
FHLB Notes	\$1,695,915	\$ 749,282	\$ 946,633	
FNMA Notes	299,484	149,906	149,578	
FNMA Discount Notes	365,533	365,533		
First America Treasury Market Fund	26,983	26,983		
STAR Ohio	339,581	339,581		
Total Investments	\$2,727,496	\$1,631,285	\$1,096,211	

Interest Rate Risk - The School District has no investment policy that addresses interest rate risk. State statute requires that an investment mature within five years from the date of purchase, unless matched to a specific obligation or debt of the School District, and that an investment must be purchased with the expectation that it will be held to maturity.

Credit Risk - The Federal Home Loan Bank Notes carry a rating of Aaa/AAA and P-1/A-1. Federal National Mortgage Association Notes and Federal Home Mortgage Corporation Notes carry a rating of P-1/A-1. The First American Treasury Markey fund carries a Aaa from Moodys. STAR Ohio carries a AAAm rating from Standard and Poor's. The School District has no investment policy that would further limit its investment choices.

Custodial Credit Risk - For an investment, custodial credit risk is the risk that, in the event of the failure of the counterparty, the School District will not be able to recover the value of its investments or collateral securities that are in the possession of an outside party. The Federal National Mortgage Association Notes and the Federal Home Loan Bank Bonds are exposed to custodial credit risk in that they are uninsured, unregistered, and held by the counterparty's trust department or agent but not in the School District's name. The School District has no investment policy dealing with investment custodial risk beyond the requirement in state statute that prohibits payment for investments prior to the delivery of the securities representing such investments to the treasurer or qualified trustee.

Concentration of Credit Risk - The School District places no limit on the amount it may invest in any one issuer. The School District's investment in Federal Home Loan Bank Notes represent 62.2%, Federal National Mortgage Discount Notes represent 13.4%, and Federal National Mortgage Association Notes represent 11.0% of the School Districts total investments.

Cash and cash equivalents and investments are pooled for balance sheet classification on the basic financial statements because the pool consists of deposits, short-term investments or long-term investments that can be converted to liquid assets.

NOTES TO THE BASIC FINANCIAL STATEMENTS FOR THE FISCAL YEAR ENDED JUNE 30, 2007 (Continued)

5. DEPOSITS AND INVESTMENTS (Continued)

A reconciliation between the classifications of cash and investments on the fund financial statements and classification per GASB Statement No. 3 is as follows:

	Cash and Cash Equivalents/Deposits	Investments
Equity in Pooled Cash and Cash Equivalents – Basic Financial Statements	\$4,221,343	
Investments:		
FHLB Notes	(1,695,915)	\$1,695,915
FNMA Notes	(299,484)	299,484
FHLMA Discount Notes	(365,533)	365,533
First America Treasury Market Fund	(26,983)	26,983
STAR Ohio	(339,581)	339,581
GASB Statement No. 3	\$1,493,847	\$2,727,496

6. PROPERTY TAXES

Property taxes are levied and assessed on a calendar year basis while the School District fiscal year runs from July through June. First half tax collections are received by the School District in the second half of the fiscal year. Second half tax distributions occur in the first half of the following fiscal year.

Property taxes include amounts levied against all real, public utility and tangible personal property located in the School District. Property tax revenue received during calendar 2007 for real and public utility property taxes represents collections of calendar 2006 taxes. Property tax payments received during calendar 2007 for tangible personal property (other than public utility property) is for calendar 2007 taxes.

2007 real property taxes are levied after April 1, 2007, on the assessed value as of January 1, 2007, the lien date. Assessed values are established by State law at thirty-five percent of appraised market value.

Public utility tangible personal property currently is assessed at varying percentages of true value; public utility real property is assessed at thirty-five percent of true value. 2006 public utility property taxes became a lien December 31, 2006, are levied after April 1, 2007, and are collected in 2007 with real property taxes.

2007 tangible personal property taxes are levied after April 1, 2006, on the value as of December 31, 2006. Collections are made in 2007. Tangible personal property assessments are 12.5 percent of true value.

Real property taxes are payable annually or semiannually. If paid annually, payment is due December 31; if paid semiannually, the first payment is due December 31 with the remainder payable by June 20. Under certain circumstances, State statute permits alternate payment dates to be established.

Tangible personal property taxes paid by multi-county taxpayers are due September 20. Single county taxpayers may pay annually or semiannually. If paid annually, payment is due April 30; if paid semiannually, the first payment is due April 30, with the remainder payable by September 20.

NOTES TO THE BASIC FINANCIAL STATEMENTS FOR THE FISCAL YEAR ENDED JUNE 30, 2007 (Continued)

6. PROPERTY TAXES (Continued)

The School District receives property taxes from Clark and Champaign Counties. The Clark County Auditor periodically advances to the School District its portion of the taxes collected. Second-half real property tax payments collected by the County by June 30, 2006, are available to finance fiscal year 2007 operations. The amount available to be advanced can vary based on the date the tax bills are sent.

Accrued property taxes receivable represent delinquent taxes outstanding and real property, personal property and public utility taxes, which became measurable as of June 30, 2007, and for which there is an enforceable claim. Although total property tax collections for the next fiscal year are measurable, only the amounts available as an advance at June 30, were levied to finance current year operations. The receivable is therefore offset by a credit to deferred revenue for that portion not levied to finance current year operations. The total amount available as an advance at June 30, 2007 was \$1,017,996 and is recognized as revenue. \$986,608 was available to the general fund and \$31,388 was available to the permanent improvement capital projects fund.

The assessed values upon which fiscal year 2007 taxes were collected are:

	2006 Second- Half Collections		2007 First- Half Collections	
	Amount	Percent	Amount	Percent
Agricultural/Residential and Other Real Estate	\$188,418,500	88.97%	\$192,810,050	90.85%
Public Utility Personal	6,157,540	2.91	5,972,814	2.82
Tangible Personal Property	17,196,935	8.12	13,434,919	6.33
Total Assessed Value	\$211,772,975	100.00%	\$212,217,783	100.00%
Tax rate per \$1,000 of Assessed valuation	\$32.02		\$32.48	

7. RECEIVABLES

Receivables at June 30, 2007, consisted of property taxes, accounts (student fees), interfund, accrued interest and intergovernmental grants. All receivables are considered collectible in full due.

A summary of the principal items of intergovernmental receivables follows:

Intergovernmental Receivables:	Amount
General Fund	\$21,240
Non-major Governmental Funds	
Food Service	13,003
Title I	28,854
Title V	144
Preschool	609
Title IIA	17,537
Total	\$81,387

NOTES TO THE BASIC FINANCIAL STATEMENTS FOR THE FISCAL YEAR ENDED JUNE 30, 2007 (Continued)

8. CAPITAL ASSETS

Capital asset activity for the fiscal year ended June 30, 2007, was as follows:

	Balance 7/01/06	Increases	Decreases	Balance 6/30/07
Governmental Activities				
Capital Assets, not being depreciated				
Land	\$ 919,999	\$ 29,677		\$ 949,676
Capital Assets, being depreciated				
Buildings and Improvements	10,893,254	3,456		10,896,710
Furniture and Equipment	2,263,191	95,199	(\$128,674)	2,229,716
Vehicles	1,403,887	73,900	(36,632)	1,441,155
Total at Historical Cost	15,480,331	202,232	(165,306)	15,517,257
Total Accumulated Depreciation Governmental Activities	(8,595,023)	(496,076)	137,969	(8,953,130)
Capital Assets, Net	\$6,885,308	(\$293,844)	(\$27,337)	\$6,564,127

Depreciation expense was charged to governmental functions as follows:

Instruction:	
Regular	\$250,219
Special	155
Support Services:	
Pupils	699
Instructional Staff	3,103
Administration	3,488
Fiscal	97
Operation and Maintenance of Plant	142,502
Pupil Transportation	79,472
Central	814
Non-Instructional Services	2,962
Extracurricular Activities	12,565
Total Depreciation Expense	\$496,076

9. RISK MANAGEMENT

A. Property and Liability

The School District is exposed to various risks of loss related to torts; theft or damage to, and destruction of assets; errors and omissions; injuries to employees; and natural disasters. During fiscal year 2007, the School District contracted with Marsh Insurance for property, general liability, professional and fleet insurance. Coverage provided by Marsh is as follows:

NOTES TO THE BASIC FINANCIAL STATEMENTS FOR THE FISCAL YEAR ENDED JUNE 30, 2007 (Continued)

9. RISK MANAGEMENT (Continued)

Building and Contents-replacement cost (\$2,500 deductible) Boiler and Machinery (\$2,500 deductible) Automobile Liability (\$1,000 deductible)	\$50,000,000 50,000,000 1,000,000
Professional Liability (\$5,000 deductible) Single Occurrence	1,000,000
Aggregate General Liability (no deductible)	3,000,000
Per occurrence Total per year (per member)	1,000,000 1,000,000

Settled claims have not exceeded this commercial coverage in any of the past three years. There have been no significant reductions in insurance coverage from last year.

B. Workers' Compensation

For fiscal year 2007, the School District participated in the Southwestern Ohio Educational Purchasing Council Workers' Compensation Group Rating Plan (GRP), a workers' compensation insurance purchasing pool (Note 16). The intent of the GRP is to achieve the benefit of a reduced premium for the School District by virtue of its grouping and representation with other participants in the GRP. The workers' compensation experience of the participating school districts is calculated as one experience and a common premium rate is applied to all school districts in the GRP. Each participant pays its workers' compensation premium to the State based on the rate for the GRP rather than its individual rate. Total savings are then calculated and each participant's individual performance is compared to the overall savings percentage of the GRP. A participant will then either receive money from or be required to contribute to the "Equity Pooling Fund." This "equity pooling" arrangement insures that each participant shares equally in the overall performance of the GRP. Participation in the GRP is limited to school districts that can meet the GRP's selection criteria. The firm of Integrated Comp Inc. provides administrative, cost control, and actuarial services to the GRP.

10. DEFINED BENEFIT PENSION PLANS

A. School Employees Retirement System

The School District contributes to the School Employees Retirement System of Ohio (SERS), a cost-sharing multiple employer defined benefit pension plan. SERS provides retirement and disability benefits, annual cost-of-living adjustments, and death benefits to plan members and beneficiaries. Authority to establish and amend benefits is provided by Chapter 3309 of the Ohio Revised Code. SERS issues a publicly available, stand-alone financial report that includes financial statements and required supplementary information. That report may be obtained by writing to the School Employees Retirement System, 300 East Broad Street, Suite 100, Columbus, Ohio 43215-3476 or by calling (614) 222-5853.

NOTES TO THE BASIC FINANCIAL STATEMENTS FOR THE FISCAL YEAR ENDED JUNE 30, 2007 (Continued)

10. DEFINED BENEFIT PENSION PLANS (Continued)

Plan members are required to contribute 10 percent of their annual covered salary and the School District is required to contribute at an actuarially determined rate. The current rate is 14 percent of annual covered payroll. A portion of the School District's contribution is used to fund pension obligations with the remainder being used to fund health care benefits; for fiscal year 2007, 10.68 percent of annual covered salary was the portion used to fund pension obligations. For fiscal year 2006, 10.58 percent was used to fund pension obligations. The contribution requirements of plan members and employers are established and may be amended, up to a statutory maximum amount, by the SERS' Retirement Board. The School District's required contributions for pension obligations to SERS for the fiscal years ended June 30, 2007, 2006, and 2005, were \$213,103, \$185,310, and \$193,024 respectively; 47.49 percent has been contributed for fiscal year 2007 and 100 percent for fiscal years 2006 and 2005. \$101,206 representing the unpaid contribution for fiscal year 2007, is recorded as a liability within the respective funds and the full liability on the government-wide statement of net assets.

B. State Teachers Retirement System

The School District contributes to the State Teachers Retirement System of Ohio (STRS), a cost-sharing multiple employer public employee retirement system. STRS provides retirement and disability benefits, annual cost-of-living adjustments, and death and survivor benefits to members and beneficiaries. Benefits are established by Chapter 3307 of the Ohio Revised Code. STRS issues a publicly available, stand-alone financial report that includes financial statements and required supplementary information for STRS. That report may be obtained by writing to the State Teachers Retirement System, 275 East Broad Street, Columbus, Ohio 43215-3371 or by calling (888) 227-7877.

New members have a choice of three retirement plans, a Defined Benefit (DB) Plan, a Defined Contribution (DC) Plan and a Combined Plan. The DB plan offers an annual retirement allowance based on final average salary times a percentage that varies based on years of service, or an allowance based on member contributions and earned interest matched by STRS Ohio funds times an actuarially determined annuity factor. The DC Plan allows members to place all their member contributions and employer contributions equal to 10.5% of earned compensation into an investment account. Investment decisions are made by the member. A member is eligible to receive a retirement benefit at age 50 and termination of employment. The Combined Plan offers features of both the DC Plan and the DB Plan. In the Combined Plan, member contributions are invested by the member, and employer contributions are used to fund the defined benefit payment at a reduced level from the regular DB Plan. DC and Combined Plan members will transfer to the Defined Benefit Plan during their fifth year of membership unless they permanently select the DC or Combined Plan.

Existing members with less than five years of service credit as of June 30, 2001, were given the option of making a one time irrevocable decision to transfer their account balances from the existing DB Plan into the DC Plan or the Combined Plan. This option expired on December 31, 2001. Benefits are established by Chapter 3307 of the Ohio Revised Code.

NOTES TO THE BASIC FINANCIAL STATEMENTS FOR THE FISCAL YEAR ENDED JUNE 30, 2007 (Continued)

10. DEFINED BENEFIT PENSION PLANS (Continued)

A DB or Combined Plan member with five or more years credited service who becomes disabled may qualify for a disability benefit. Eligible spouses and dependents of these active members who die before retirement may qualify for survivor benefits. Members in the DC Plan who become disabled are entitled only to their account balance. If a member dies before retirement benefits begin, the member's designated beneficiary is entitled to receive the member's account balance. For the fiscal year ended June 30, 2007 plan members are required to contribute 10% of their annual covered salary and the District is required to contribute 14%; 13% was the portion used to fund pension obligations. Contribution rates are established by STRS, upon recommendation of its consulting actuary, not to exceed statutory maximum rates of 10% for members and 14% for employers. Chapter 3307 of the Ohio Revised Code provides statutory Authority for member and employer contributions. District's contributions to STRS for the years ending June 30, 2007, 2006, and 2005, were \$872,320, \$882,800, and \$863,987 respectively; 83.37 percent has been contributed for fiscal year 2007 and 100 percent for the fiscal years 2006 and 2005. \$145,032 represents the unpaid contribution for fiscal year 2007 and is recorded as a liability within the respective funds and on statement of net assets. Contributions to the DC and Combined Plans for fiscal year 2007 were \$12,720 made by the School District and \$14,862 made by the plan members.

C. Social Security System

Effective July 1, 1991, all employees not otherwise covered by the School Employees Retirement System or the State Teachers Retirement System of Ohio have an option to choose Social Security or the School Employees Retirement System. As of June 30, 2007, four member of the Board of Education have elected Social Security. The School District's liability is 6.2% of wages paid.

11. POST-EMPLOYMENT BENEFITS

The School District provides comprehensive health care benefits to retired teachers and their dependents through the State Teachers Retirement System (STRS), and to retired non-certified employees and their dependents through the School Employees Retirement System (SERS). Benefits include hospitalization, physicians' fees, prescription drugs and reimbursement of monthly Medicare premiums. Benefit provisions and the obligations to contribute are established by the Systems based on authority granted by State statute. Both systems are on a pay-as-you-go basis.

All STRS benefit recipients and sponsored dependents are eligible for health care coverage. The STRS Board has statutory authority over how much, if any, of the health care costs will be absorbed by STRS. Most benefit recipients pay a portion of the health care cost in the form of a monthly premium. By law, the cost of coverage paid from STRS funds is included in the employer contribution rate, currently 14 percent of covered payroll. For the fiscal year ended June 30, 2007, the STRS Board allocated employer contributions equal to 1.0 percent of covered payroll to the Health Care Stabilization Fund. For the School District, this amount equaled \$67,250 for fiscal year 2006.

STRS pays health care benefits from the Health Care Stabilization Fund. At June 30, 2007, (the latest information available) the balance in the Fund was \$4.1 billion. At June 30, 2007, net health care costs paid by STRS were \$265.6 million and STRS had 112,934 eligible benefit recipients.

NOTES TO THE BASIC FINANCIAL STATEMENTS FOR THE FISCAL YEAR ENDED JUNE 30, 2007 (Continued)

11. POST-EMPLOYMENT BENEFITS (Continued)

For SERS, coverage is made available to service retirees with ten or more fiscal years of qualifying service credit, and to disability and survivor benefit recipients. Effective January 1, 2004, all retirees and beneficiaries are required to pay a portion of their health care premium. The portion is based on years of service, Medicare eligibility and retirement status. After the allocation for basic benefits, the remainder of the employer's 14 percent contribution is allocated to providing health care benefits. For the fiscal year ended June 30, 2006, employer contributions to fund health care benefits were 3.42 percent of covered payroll. In addition, SERS levies a surcharge to fund health care benefits equal to 14 percent of the difference between a minimum pay and the member's pay, pro-rated for partial service credit. For fiscal year 2007, the minimum pay was established at \$35,800. For the School District, the amount contributed to fund health care benefits, including the surcharge, during the 2007 fiscal year equaled \$107,174.

The surcharge, added to the unallocated portion of the 14 percent employer contribution rate, provides for maintenance of the asset target level for the health care fund. The target level for the health care reserve is 150 percent of the annual health care expenses. Expenses for health care for the fiscal year ended June 30, 2006 (the latest information available) were \$158,751,207. At June 30, 2005 SERS had net assets available for payment of health care benefits of \$295.6 million. SERS has 59,492 participants eligible to receive health care benefits.

12. EMPLOYEE BENEFITS

A. Compensated Absences

The criteria for determining vacation and sick leave components are derived from negotiated agreements and State laws. Classified employees earn five to twenty-five days of vacation per fiscal year, depending upon length of service. Accumulated, unused vacation time is paid to classified employees and administrators. Teachers do not earn vacation time.

Teachers, administrators, and classified employees earn sick leave at the rate of one and one-fourth days per month. Sick leave may be accumulated up to a maximum of 220 days for classified personnel and 255 days for certified personnel. Upon retirement, payment is made for 25 percent for teachers and 25 percent for other employees of accrued, but unused sick leave credit to a maximum of 55 days for certified employees.

B. Insurance Benefits

The School District provides life insurance and accidental death and dismemberment insurance to most employees through Met Life. Medical/surgical benefits are provided through Anthem, dental and vision insurances through EPC Benefits Plan Trust.

13. CAPITAL LEASES - LESSEE DISCLOSURE

The District has entered into a capitalized lease for an addition to the Elementary School.

The lease meets the criteria of a capital lease as defined by Statement of Financial Accounting Standards No. 13, "Accounting for Leases," which defines a capital lease generally as one which transfers benefits and risks of ownership to the lessee. Capital lease payments have been reclassified and are reflected as debt service expenditures in the basic financial statements. These expenditures are reported as function expenditures on a budgetary basis.

NOTES TO THE BASIC FINANCIAL STATEMENTS FOR THE FISCAL YEAR ENDED JUNE 30, 2007 (Continued)

13. CAPITAL LEASES - LESSEE DISCLOSURE (Continued)

Capital assets have been capitalized on the statement of net assets in the amount \$1,625,000 and a corresponding liability was recorded. This amount represents the present value of the minimum lease payments at the time of acquisition.

Principal payments in fiscal year 2007 totaled \$105,000.

The following is a schedule of the future long-term minimum lease payments required under the capital leases and the present value of the minimum lease payments as of June 30, 2007.

Fiscal Year Ending June 30,	Capital Lease
2008	\$148,210
2009	147,838
2010	147,168
2011	146,195
2012	145,012
2013 – 2014	245,839
Total	980,262
Less: Amount Representing Interest	(145,262)
Present Value of Net Minimum Lease Payments	\$835,000

The annual debt service requirements to maturity for the capital lease payments are as follows:

	Governmental Activities			
Fiscal Year Ending June 30,	Principal	Interest	Total	
2008	\$110,000	\$ 38,210	\$148,210	
2009	115,000	32,838	147,838	
2010	120,000	27,168	147,168	
2011	125,000	21,195	146,195	
2012	130,000	15,012	145,012	
2013 – 2014	235,000	10,839	245,839	
Total	\$835,000	\$145,262	\$980,262	

14. LONG-TERM LIABILITIES

The changes in the School District's long-term obligations (non-current liabilities) during fiscal year 2007 were as follows:

	Amount Outstanding 6/30/06	Additions	Deductions	Amount Outstanding 6/30/07	Amounts Due in One Year
Governmental Activities					
Capital Leases	\$940,000	\$0	\$105,000	\$835,000	\$110,000
Compensated Absences	715,766	400,314	392,557	723,523	111,305
Total	\$1,655,766	\$400,314	\$497,557	\$1,558,523	\$221,305

Capital leases will be paid from the Permanent Improvement Fund. Compensated absences will be paid from the fund from which the employees' salaries are paid.

The School District's overall legal debt margin was \$19,099,600 with an unvoted debt margin of \$212,218 and an energy conservation debt margin of \$1,909,960 at June 30, 2007.

NOTES TO THE BASIC FINANCIAL STATEMENTS FOR THE FISCAL YEAR ENDED JUNE 30, 2007 (Continued)

15. INTERFUND ACTIVITY

Interfund balances at June 30, 2007, consist of the following individual receivables and payables and operating transfers in the governmental fund balance sheet (such amounts are removed in the statement of net assets):

	Advances Outstanding 6/30/2006	Advances Out	Advances In	Advances Outstanding 6/30/07
General Fund	\$256	\$259	(\$256)	\$259
Non-Major Funds	(256)	256	(259)	(259)
Total All Funds	\$0	\$515	(\$515)	\$0

The advance amounts will be returned in Fiscal Year 2008.

The following interfund transfers were made in Fiscal Year 2007 and will not be returned to the General Fund:

	Transfers Out	Transfers In
General Fund	\$649	
Non-Major Funds		\$649
Total All Funds	\$649	\$649

16. JOINTLY GOVERNED ORGANIZATIONS AND INSURANCE PURCHASING POOL

A. Jointly Governed Organizations

Miami Valley Educational Computer Association - The School District is a participant in the Miami Valley Educational Computer System (MVECA) which is a computer consortium. MVECA is an association of public schools within the boundaries of Clark, Clinton, Fayette, Greene and Highland Counties and Cities of Springfield, Wilmington, Washington Court House, Xenia and Hillsboro. The organization was formed for the purpose of applying modern technology with the aid of computers and other electronic equipment to administrative and instructional functions among member districts.

The governing board of MVECA consists of three Superintendents and three Treasurers of member school districts, with three of the four Superintendents and all three Treasurers elected by a majority vote of all member school districts except the Greene County Career Center. The fourth Superintendent is from the Greene County Career Center. The School District paid MVECA \$47,286 for services provided during the year.

Financial information can be obtained from Dean Reineke, who serves as Executive Director, at 330 East Enon Road, Yellow Springs, Ohio 45387.

Southwestern Ohio Educational Purchasing Council -The Southwestern Ohio Educational Purchasing Council (SOEPC) is a purchasing cooperative made up of nearly 100 school districts in 12 counties. The purpose of the cooperative is to obtain prices for quality merchandise and services commonly used by schools. All member districts are obligated to pay all fees, charges, or other assessments as established by the SOEPC.

NOTES TO THE BASIC FINANCIAL STATEMENTS FOR THE FISCAL YEAR ENDED JUNE 30, 2007 (Continued)

16. JOINTLY GOVERNED ORGANIZATIONS AND INSURANCE PURCHASING POOL (Continued)

One year prior notice is necessary for withdrawal from the group. During this time, the withdrawing member is liable for all member obligations. Payments to SOEPC are made from the General Fund. During the fiscal year, the School District paid its medical, dental and vision insurances through the SOEPC. To obtain financial information, write to the Southwestern Ohio Educational Purchasing Cooperative, Robert Brown, who serves as Director, at 303 Corporate Center Dr., Vandalia, Ohio 45373.

Southwestern Ohio Instructional Technology Association - The Southwestern Ohio Instructional Technology Association (SOITA) is a not-for-profit corporation formed under Section 1702.01 of the Ohio Revised Code. The purpose of the corporation is to serve the educational needs of the area through television programming for the advancement of educational programs.

The Board of Trustees is comprised of twenty-one representatives of SOITA member schools or institutions. The qualified members within the counties, i.e. Auglaize, Butler, Champaign, Clark, Clinton, Darke, Fayette, Greene, Hamilton, Logan, Mercer, Miami, Montgomery, Preble, Shelby, and Warren. Montgomery, Greene and Butler Counties elect two representatives per area. One at-large non-public representative is elected by the non-public school SOITA members as the state-assigned SOITA service area representative. One at-large higher education representative is elected by higher education SOITA members from within state-assigned SOITA service area.

All member districts are obligated to pay all fees, charges, or other assessments as established by the SOITA. Upon dissolution, the net assets shall be distributed to the federal government, or to a state or local government, for a public purpose. Payments to SOITA are made from the General Fund. During the fiscal year, the School District did not make any payments to SOITA. To obtain financial information, write to the Southwestern Ohio Instructional Technology Association, Steve Strouse, who serves as Director, at 150 East Sixth Street, Franklin, Ohio 45005.

Clark County Family and Children First Council – The Clark County Family and Children First Council (the Council) is a voluntary association established with the purpose to coordinate and integrate those services within Clark County which are available for families and children and to establish a comprehensive, coordinated, multi-disciplinary, interagency system for the delivery of such services in order to more effectively meet the needs of families and children.

The Board of Trustees is comprised of eighteen representatives of each of the members of the Council, including the Superintendent of the Clark County Educational Service Center, who was appointed by the Superintendents of the Clark County schools. All members are obligated to pay all dues as established by the Council to aid the financing of the operations and programs of the Council. The Northwestern Local School District does not pay any dues since the Clark County Educational Service Center represents the District. Any member withdrawing from the Council must give one hundred eighty days written notice to the Council after formal action of the member's governing board. To obtain financial information, write to the Clark County Family and Children First Council, Marilyn Demma, who serves as Treasurer, at 6 West High Street, Suite 500, Springfield, Ohio 45502.

NOTES TO THE BASIC FINANCIAL STATEMENTS FOR THE FISCAL YEAR ENDED JUNE 30, 2007 (Continued)

16. JOINTLY GOVERNED ORGANIZATIONS AND INSURANCE PURCHASING POOL (Continued)

B. Insurance Purchasing Pool

Southwestern Ohio Educational Purchasing Council Workers' Compensation Group Rating Plan - The School District participates in the Southwestern Ohio Educational Purchasing Council Workers' Compensation Group Rating Plan (GRP), an insurance purchasing pool. The GRP's business and affairs are conducted by an eleven member Executive Committee consisting of the Chairperson, the Vice-Chairperson, a representative from the Montgomery County Educational Service Center and eight other members elected by majority vote of all member school districts. The Chief Administrator of GRP serves as the coordinator of the program. Each year, the participating school districts pay an enrollment fee to the GRP to cover the costs of administering the program.

17. CONTINGENCIES

Grants

The School District received financial assistance from federal and state agencies in the form of grants. The expenditure of funds received under these programs generally requires compliance with terms and conditions specified in the grant agreements and are subject to audit by the grantor agencies. Any disallowed claims resulting from such audits could become a liability of the General Fund or other applicable funds. However, in the opinion of management, any such disallowed claims will not have a material adverse effect on the overall financial position of the School District at June 30, 2007.

18. SET-ASIDE CALCULATIONS AND FUND RESERVES

The School District is required by State statute to annually set aside in the general fund an amount based on a statutory formula for the purchase of textbooks and other instructional materials and an equal amount for the acquisition and construction of capital improvements. Amounts not spent by year-end or offset by similarly restricted resources received during the year must be held in cash at year-end and carried forward to be used for the same purposes in future years. The School District is also required to set aside money for budget stabilization to the extent of Workers' Compensation refunds.

The following cash basis information describes the change in the year-end set-aside amounts for textbooks, capital acquisition, and budget stabilization. Disclosure of this information is required by State statute.

Set-aside Cash Balance as of June 30, 2006 Current Year Set-aside Requirement	<u>Textbooks</u> (\$236,186) 283,770	Capital <u>Acquisition</u> (\$169,883) 283,770	Budget Stabilization \$39,318
Current Year Offsets Qualifying Disbursements Totals	(439,553) (\$391,969)	(201,647) (147,409) (\$235,169)	\$39,318
Reserve Balance Carried Forward to FY 2007	(\$391,969)	(\$201,647)	φ39,310
Restricted Cash as of June 30, 2006	\$0	\$0	\$39,318

NOTES TO THE BASIC FINANCIAL STATEMENTS FOR THE FISCAL YEAR ENDED JUNE 30, 2007 (Continued)

18. SET-ASIDE CALCULATIONS AND FUND RESERVES

Although the School District had qualifying disbursements during the year that reduced the capital acquisition and textbook set-aside amounts to below zero, the capital acquisition negative amount may only be carried forward to the extent of the proceeds from the Permanent Improvement property tax levy.

FEDERAL AWARDS RECEIPTS AND EXPENDITURES SCHEDULE FOR THE YEAR ENDED JUNE 30, 2007

FEDERAL GRANTOR Pass Through Grantor

Pass Through Grantor				
Program Title	Pass Through Entity Number	Federal CFDA Number	Receipts	Disbursements
UNITED STATES DEPARTMENT OF AGRICULTURE				
Passed Through Ohio Department of Education Food Donation	N/A	10.550	\$24,862	\$24,862
National School Lunch Program	046268-LLP4-2006 043968-LLP4-2007	10.555	15,892 88,316	15,892 88,316
Total National School Lunch Program			104,208	104,208
Total United States Department of Agriculture			129,070	129,070
UNITED STATES DEPARTMENT OF EDUCATION Passed Through Ohio Department of Education				
Title 1 Grants to Local Educational Agencies	046268-C1S12006 046268-C1S12007	84.010	20,898 138,927	24,789 135,829
Total Title 1 Grants to Local Education Agencies	010200 01012007		159,825	160,618
Special Education Cluster:				
Special Education Grants to States	046268-6BSF-2006 046268-6BSF-2007	84.027	7,877 421,035	13,046 421,035
Total Special Education Grants to States			428,912	434,081
Special Education Preschool Grants	046268-PGS1-2006	84.173	942	2,147
Total Special Education Preschool Grants	046268-PGS1-2007		12,671 13,613	12,572 14,719
Total Special Education Cluster			442,525	448,800
Safe and Drug-Free Schools and Communities	046268-DRS1-2007	84.186	5,734	5,734
State Grants for Innovative Programs	046268-C2S1-2007	84.298	2,412	2,556
Education Technology State Grants	046268-TJS1-2006	84.318	(289)	
Total Education Technology State Grants	046268-TJS1-2007		2,437 2,148	2,437
Total Education Technology State Grants			2,140	2,437
Improving Teacher Quality State Grants	04628-TRS1-2006	84.367	4,559	6,933
Total Improving Teacher Quality State Grants	04628-TRS1-2007		44,619 49,178	42,221 49,154
Total Improving Teacher Quality State Statis				40,104
Total United States Department of Education			661,822	669,299
Total Federal Assistance			\$790,892	\$798,369

The accompanying notes are an integral part of this schedule.

NOTES TO THE FEDERAL AWARDS RECEIPTS AND EXPENDITURES SCHEDULE FISCAL YEAR ENDED JUNE 30, 2007

NOTE A - SIGNIFICANT ACCOUNTING POLICIES

The accompanying Federal Awards Expenditures Schedule (the Schedule) summarizes activity of the District's federal award programs. The schedule has been prepared on the cash basis of accounting.

NOTE B - CHILD NUTRITION CLUSTER

Cash receipts from the U.S. Department of Agriculture are commingled with State grants. It is assumed federal monies are expended first.

NOTE C - MATCHING REQUIREMENTS

Certain Federal programs require that the District contribute non-Federal funds (matching funds) to support the Federally-funded programs. The District has complied with the matching requirements. The expenditure of non-Federal matching funds is not included on the Schedule.



Mary Taylor, CPA Auditor of State

INDEPENDENT ACCOUNTANTS' REPORT ON INTERNAL CONTROL OVER FINANCIAL REPORTING AND ON COMPLIANCE AND OTHER MATTERS REQUIRED BY GOVERNMENT AUDITING STANDARDS

Northwestern Local School District Clark County 5610 Troy Road Springfield, Ohio 45502

To the Board of Education:

We have audited the financial statements of the governmental activities, the major fund, and the aggregate remaining fund information of Northwestern Local School District, Clark County, (the District) as of and for the year ended June 30, 2007 which collectively comprise the District's basic financial statements and have issued our report thereon dated March 12, 2008. We conducted our audit in accordance with auditing standards generally accepted in the United States of America and the standards applicable to financial audits contained in the Comptroller General of the United States' *Government Auditing Standards*.

Internal Control Over Financial Reporting

In planning and performing our audit, we considered the District's internal control over financial reporting as a basis for designing our audit procedures for expressing our opinion on the financial statements, but not to opine on the effectiveness of the District's internal control over financial reporting. Accordingly, we have not opined on the effectiveness of the District's internal control over financial reporting.

A control deficiency exists when the design or operation of a control does not allow management or employees, in performing their assigned functions, to prevent or detect misstatements on a timely basis. A significant deficiency is a control deficiency, or combination of control deficiencies, that adversely affects the District's ability to initiate, authorize, record, process, or report financial data reliably in accordance with its applicable accounting basis, such that there is more than a remote likelihood that the District's internal control will not prevent or detect a more-than-inconsequential financial statement misstatement.

A material weakness is a significant deficiency, or combination of significant deficiencies resulting in more than a remote likelihood that the District's internal control will not prevent or detect a material financial statement misstatement.

Our consideration of internal control over financial reporting was for the limited purpose described in the first paragraph of this section and would not necessarily identify all internal control deficiencies that might be significant deficiencies or material weaknesses. We did not identify any deficiencies in internal control over financial reporting that we consider material weaknesses, as defined above.

We noted certain matters that we reported to the District's management in a separate letter dated March 12, 2008.

Northwestern Local School District, Clark County Independent Accountants' Report On Internal Control Over Financial Reporting And On Compliance And Other Matters Required By Government Auditing Standards Page 2

Compliance and Other Matters

As part of reasonably assuring whether the District's financial statements are free of material misstatement, we tested its compliance with certain provisions of laws, regulations, contracts, and grant agreements, noncompliance with which could directly and materially affect the determination of financial statement amounts. However, providing an opinion on compliance with those provisions was not an objective of our audit and accordingly, we do not express an opinion. The results of our tests disclosed no instances of noncompliance or other matters we must report under *Government Auditing Standards*.

We did note certain noncompliance or other matters that we reported to the District's management in a separate letter dated March 12, 2008.

We intend this report solely for the information and use of the audit committee, management, Board of Education, and federal awarding agencies and pass-through. We intend it for no one other than these specified parties.

Mary Taylor, CPA Auditor of State

Mary Taylor

March 12, 2008



Mary Taylor, CPA Auditor of State

INDEPENDENT ACCOUNTANTS' REPORT ON COMPLIANCE WITH REQUIREMENTS APPLICABLE TO EACH MAJOR FEDERAL PROGRAM AND ON INTERNAL CONTROL OVER COMPLIANCE IN ACCORDANCE WITH OMB CIRCULAR A-133

Northwestern Local School District Clark County 5610 Troy Road Springfield, Ohio 45502

To the Board of Education:

Compliance

We have audited the compliance of Northwestern Local School District (the District) with the types of compliance requirements described in the U.S. Office of Management and Budget (OMB) *Circular A-133, Compliance Supplement* that apply to its major federal programs for the year ended June 30, 2007. The summary of auditor's results section of the accompanying schedule of findings identifies the District's major federal programs. The District's management is responsible for complying with the requirements of laws, regulations, contracts, and grants applicable to each major federal program. Our responsibility is to express an opinion on the District's compliance based on our audit.

We conducted our audit of compliance in accordance with auditing standards generally accepted in the United States of America; the standards applicable to financial audits contained in *Government Auditing Standards* issued by the Comptroller General of the United States; and OMB Circular A-133, *Audits of States, Local Governments, and Non-Profit Organizations*. Those standards and OMB Circular A-133 require that we plan and perform the audit to reasonably assure whether noncompliance occurred with the types of compliance requirements referred to above that could directly and materially affect a major federal program. An audit includes examining, on a test basis, evidence about the District's compliance with those requirements and performing other procedures we considered necessary in the circumstances. We believe our audit provides a reasonable basis for our opinion. Our audit does not provide a legal determination on the District's compliance with those requirements.

In our opinion, Northwestern Local School District complied, in all material respects, with the requirements referred to above that apply to its major federal program for the year ended June 30, 2007.

Internal Control Over Compliance

The District's management is responsible for establishing and maintaining effective internal control over compliance with the requirements of laws, regulations, contracts, and grants applicable to federal programs. In planning and performing our audit, we considered the District's internal control over compliance with requirements that could directly and materially affect a major federal program in order to determine our auditing procedures for the purpose of expressing our opinion on compliance, but not for the purpose of expressing an opinion on the effectiveness of internal control over compliance. Accordingly, we do not express an opinion on the effectiveness of the District's internal control over compliance.

One First National Plaza / 130 W. Second St. / Suite 2040 / Dayton, OH 45402 Telephone: (937) 285-6677 (800) 443-9274 Fax: (937) 285-6688

Northwestern Local School District Clark County Independent Accountants' Report On Compliance With Requirements Applicable To Each Major Federal Program And On Internal Control Over Compliance In Accordance With OMB Circular A-133 Page 2

Internal Control Over Compliance (Continued)

A control deficiency in internal control over compliance exists when the design or operation of a control does not allow management or employees, when performing their assigned functions, to prevent or detect noncompliance with a federal program compliance requirement on a timely basis. A significant deficiency is a control deficiency, or combination of control deficiencies, that adversely affects the District's ability to administer a federal program such that there is more than a remote likelihood that the District's internal control will not prevent or detect more-than-inconsequential noncompliance with a federal program compliance requirement.

A material weakness is a significant deficiency, or combination of significant deficiencies, that results in more than a remote likelihood that the District's internal control will not prevent or detect material noncompliance with a federal program's compliance requirements.

Our consideration of internal control over compliance was for the limited purpose described in the first paragraph of this section and would not necessarily identify all deficiencies in internal control that might be significant deficiencies or material weaknesses. We did not identify any deficiencies in internal control over compliance that we consider to be material weaknesses, as defined above.

We intend this report solely for the information and use of the audit committee, management, Board of Education, federal awarding agencies, and pass-through entities. It is not intended for anyone other than these specified parties.

Mary Taylor, CPA Auditor of State

Mary Taylor

March 12, 2008

SCHEDULE OF FINDINGS OMB CIRCULAR A -133 § .505 JUNE 30, 2007

1. SUMMARY OF AUDITOR'S RESULTS

(d)(1)(i)	Type of Financial Statement Opinion	Unqualified
(d)(1)(ii)	Were there any material control weaknesses reported at the financial statement level (GAGAS)?	No
(d)(1)(ii)	Were there any other significant deficiencies in internal control reported at the financial statement level (GAGAS)?	No
(d)(1)(iii)	Was there any reported material noncompliance at the financial statement level (GAGAS)?	No
(d)(1)(iv)	Were there any material internal control weaknesses reported for major federal programs?	No
(d)(1)(iv)	Were there any other significant deficiencies in internal control reported for major federal programs?	No
(d)(1)(v)	Type of Major Programs' Compliance Opinion	No
(d)(1)(vi)	Are there any reportable findings under § .510?	No
(d)(1)(vii)	Major Programs (list):	Special Education Cluster 84.027 Special Education Grants to States 84.173 Special Education Preschool Grants
(d)(1)(viii)	Dollar Threshold: Type A\B Programs	Type A: > \$ 300,000 Type B: all others
(d)(1)(ix)	Low Risk Auditee?	Yes

2. FINDINGS RELATED TO THE FINANCIAL STATEMENTS REQUIRED TO BE REPORTED IN ACCORDANCE WITH GAGAS

None

3. FINDINGS AND QUESTIONED COSTS FOR FEDERAL AWARDS

None



Mary Taylor, CPA Auditor of State

NORTHWESTERN LOCAL SCHOOL DISTRICT

CLARK COUNTY

CLERK'S CERTIFICATION

This is a true and correct copy of the report which is required to be filed in the Office of the Auditor of State pursuant to Section 117.26, Revised Code, and which is filed in Columbus, Ohio.

CLERK OF THE BUREAU

Susan Babbitt

CERTIFIED APRIL 17, 2008