### **AUDIT REPORT**

For the Year Ended June 30, 2010

Charles E. Harris & Associates, Inc.
Certified Public Accountants and Government Consultants



# Mary Taylor, CPA Auditor of State

Board of Education Crestview Local School District 1575 State Route 96 East Ashland, Ohio 44805

We have reviewed the *Report of Independent Accountants* of the Crestview Local School District, Richland County, prepared by Charles E. Harris & Associates, Inc., for the audit period July 1, 2009 through June 30, 2010. Based upon this review, we have accepted these reports in lieu of the audit required by Section 117.11, Revised Code. The Auditor of State did not audit the accompanying financial statements and, accordingly, we are unable to express, and do not express an opinion on them.

Our review was made in reference to the applicable sections of legislative criteria, as reflected by the Ohio Constitution, and the Revised Code, policies, procedures and guidelines of the Auditor of State, regulations and grant requirements. The Crestview Local School District is responsible for compliance with these laws and regulations.

Mary Taylor, CPA Auditor of State

Mary Taylor

December 20, 2010



### **AUDIT REPORT**

### For the Year Ended June 30, 2010

### TABLE OF CONTENTS

TITLE	<b>PAGE</b>
Report of Independent Accountants	1 - 2
Management's Discussion and Analysis	3 - 12
Statement of Net Assets	13
Statement of Activities	14
Balance Sheet – Governmental Funds	15
Reconciliation of Total Governmental Fund Balances to Net Assets of Governmental Activities	16
Statement of Revenues, Expenditures and Changes in Fund Balances – Governmental Funds	17
Reconciliation of the Statement of Revenues, Expenditures and Changes in Fund Balances of Governmental Funds to the Statement of Activities	18
Statement of Revenues, Expenditures and Changes in Fund Balance - Budget and Actual – General Fund	19
Statement of Fiduciary Net Assets – Fiduciary Funds	20
Statement of Changes in Fiduciary Net Assets – Fiduciary Fund	21
Notes to the Basic Financial Statements	22 - 47
Schedule of Federal Awards Expenditures	48
Notes to the Schedule of Federal Awards Expenditures	49
Independent Accountants' Report on Internal Control Over Financial Reporting and on Compliance and Other Matters Required by Government Auditing Standards	50 - 51
Independent Accountants' Report on Compliance with Requirements Applicable to each Major Federal Program and on Internal Control Over Compliance by <i>OMB Circular A-133</i>	52 - 53
Schedule of Findings	54 - 55
Schedule of Prior Audit Findings	56

Cleveland OH 44113-1306

Office phone - (216) 575-1630

Fax - (216) 436-2411

### Charles E. Harris & Associates, Inc.

Certified Public Accountants

### REPORT OF INDEPENDENT ACCOUNTANTS

Crestview Local School District Richland County 1575 St. Rt. 96 Ashland, Ohio 44805

### To the Board of Education:

We have audited the accompanying financial statements of the governmental activities, each major fund, and the aggregate remaining fund information of the Crestview Local School District, Richland County, Ohio, (the District), as of and for the year ended June 30, 2010, which collectively comprise the District's basic financial statements as listed in the table of contents. These financial statements are the responsibility of the District's management. Our responsibility is to express an opinion on these financial statements based on our audit.

We conducted our audit in accordance with auditing standards generally accepted in the United States of America and the standards applicable to financial audits contained in *Government Auditing Standards*, issued by the Comptroller General of the United States. Those standards require that we plan and perform the audit to obtain reasonable assurance about whether the basic financial statements are free of material misstatement. An audit includes examining, on a test basis, evidence supporting the amounts and disclosures in the basic financial statements. An audit also includes assessing the accounting principles used and significant estimates made by management, as well as evaluating the overall financial statement presentation. We believe that our audit provides a reasonable basis for our opinion.

In our opinion, the basic financial statements referred to above present fairly, in all material respects, the respective financial position of the governmental activities, each major fund and the aggregate remaining fund information of the Crestview Local School District, Richland County, Ohio, as of June 30, 2010, and the respective changes in financial position and the budgetary comparison for the General Fund for the year then ended in conformity with accounting principles generally accepted in the United States of America.

The management's discussion and analysis is not a required part of the basic financial statements, but is supplementary information the Governmental Accounting Standards Board requires. We have applied certain limited procedures, which consisted principally on inquiries of management regarding the methods of measurement and presentation of the required supplementary information. However, we did not audit the information and express no opinion on it.

In accordance with *Government Auditing Standards*, we have also issued our report dated November 19, 2010 on our consideration of the District's internal control over financial reporting and our tests of its compliance with certain provisions of laws, regulations, contracts, grant agreements and other matters. While we did not opine on the internal control over financial reporting or on compliance, that report describes the scope of our testing of internal control over financial reporting and compliance and results of that testing. That report is an integral part of an audit performed in accordance with *Government Auditing Standards*. You should read it in conjunction with this report in assessing the results of our audit.

Our audit was conducted for the purpose of forming opinions on the financial statements that collectively comprise the Crestview Local School District's basic financial statements. The accompanying schedule of federal awards expenditures is presented for the purposes of additional analysis as required by U.S. Office of Management and Budget Circular A-133, Audits of States, Local Governments, and Non-Profit Organizations, and is not a required part of the basic financial statements. Such information as been subjected to the auditing procedures applied in the audit of the basic financial statements and, in our opinion, is fairly stated in all material respects, in relation to the basic financial statements taken as a whole.

Charles E. Harris & Associates, Inc. November 19, 2010

MANAGEMENT'S DISCUSSION AND ANALYSIS FOR THE FISCAL YEAR ENDED JUNE 30, 2010 (Unaudited)

The management's discussion and analysis of the Crestview Local School District's (the "District") financial performance provides an overall review of the District's financial activities for the fiscal year ended June 30, 2010. The intent of this discussion and analysis is to look at the District's financial performance as a whole; readers should also review the basic financial statements and the notes to the basic financial statements to enhance their understanding of the District's financial performance.

### **Financial Highlights**

Key financial highlights for fiscal year 2010 are as follows:

- In total, net assets of governmental activities increased \$187,120 which represents a 0.70% increase from fiscal year 2009.
- General revenues accounted for \$10,170,002 in revenue or 81.12% of all revenues. Program specific revenues in the form of charges for services and sales, grants and contributions accounted for \$2,367,755 or 18.88% of total revenues of \$12,537,757.
- The District had \$12,350,637 in expenses related to governmental activities; \$2,367,755 of these expenses was offset by program specific charges for services, grants or contributions. General revenues supporting governmental activities (primarily taxes and unrestricted grants and entitlements) of \$10,170,002 were adequate to provide for these programs.
- The District's major governmental funds are the general fund and the debt service fund. The general fund had \$9,619,531 in revenues and \$9,090,929 in expenditures and other financing uses. During fiscal year 2010, the general fund's fund balance increased \$528,602 from \$4,901,129 to \$5,429,731.
- The District's debt service fund had \$429,955 in revenues and \$486,190 in expenditures. During fiscal year 2010, the debt service fund's fund balance decreased \$56,235 from \$819,488 to \$763,253.

### **Using these Basic Financial Statements**

This annual report consists of a series of financial statements and notes to those statements. These statements are organized so the reader can understand the District as a financial whole, an entire operating entity. The statements then proceed to provide an increasingly detailed look at specific financial activities.

The statement of net assets and statement of activities provide information about the activities of the whole District, presenting both an aggregate view of the District's finances and a longer-term view of those finances. Fund financial statements provide the next level of detail. For governmental funds, these statements tell how services were financed in the short-term as well as what remains for future spending. The fund financial statements also look at the District's most significant funds with all other nonmajor funds presented in total in one column. In the case of the District, the general fund and the debt service fund are by far the most significant funds, and the only governmental funds reported as major funds.

MANAGEMENT'S DISCUSSION AND ANALYSIS FOR THE FISCAL YEAR ENDED JUNE 30, 2010 (Unaudited)

### Reporting the District as a Whole

### Statement of Net Assets and the Statement of Activities

While this document contains the large number of funds used by the District to provide programs and activities, the view of the District as a whole looks at all financial transactions and asks the question, "How did we do financially during 2010?" The statement of net assets and the statement of activities answer this question. These statements include *all assets, liabilities, revenues and expenses* using the *accrual basis of accounting* similar to the accounting used by most private-sector companies. This basis of accounting takes into accounts all of the current year's revenues and expenses regardless of when cash is received or paid.

These two statements report the District's *net assets* and changes in those assets. This change in net assets is important because it tells the reader that, for the District as a whole, the *financial position* of the District has improved or diminished. The causes of this change may be the result of many factors, some financial, some not. Non-financial factors include the District's property tax base, current property tax laws in Ohio restricting revenue growth, facility conditions, required educational programs and other factors.

In the statement of net assets and the statement of activities, the governmental activities include the District's programs and services, including instruction, support services, operation and maintenance of plant, pupil transportation, extracurricular activities, and food service operations.

The District's statement of net assets and statement of activities can be found on pages 13-14 of this report.

### Reporting the District's Most Significant Funds

### Fund Financial Statements

The analysis of the District's major governmental funds begins on page 9. Fund financial reports provide detailed information about the District's major funds. The District uses many funds to account for a multitude of financial transactions. However, these fund financial statements focus on the District's most significant funds. The District's major governmental funds are the general fund and the debt service fund.

### Governmental Funds

Most of the District's activities are reported in governmental funds, which focus on how money flows into and out of those funds and the balances left at year-end available for spending in future periods. These funds are reported using an accounting method called *modified accrual* accounting, which measures cash and all other *financial assets* that can readily be converted to cash. The governmental fund financial statements provide a detailed *short-term* view of the District's general government operations and the basic services it provides. Governmental fund information helps you determine whether there are more or fewer financial resources that can be spent in the near future to finance educational programs. The relationship (or differences) between governmental *activities* (reported in the statement of net assets and the statement of activities) and governmental *funds* is reconciled in the basic financial statements. The basic governmental fund financial statements can be found on pages 15-19 of this report.

### Reporting the District's Fiduciary Responsibilities

The District is the trustee, or fiduciary, for its scholarship programs. This activity is presented as a private-purpose trust fund. The District also acts in a trustee capacity as an agent for individuals or other entities. These activities are reported in agency funds. All of the District's fiduciary activities are reported in separate statements of fiduciary

### MANAGEMENT'S DISCUSSION AND ANALYSIS FOR THE FISCAL YEAR ENDED JUNE 30, 2010 (Unaudited)

net assets and changes in fiduciary net assets on pages 20 and 21. These activities are excluded from the District's other financial statements because the assets cannot be utilized by the District to finance its operations.

### Notes to the Basic Financial Statements

The notes provide additional information that is essential to a full understanding of the data provided in the government-wide and fund financial statements. These notes to the basic financial statements can be found on pages 22-47 of this report.

#### The District as a Whole

The statement of net assets provides the perspective of the District as a whole.

The table below provides a summary of the District's net assets at June 30, 2010 and June 30, 2009.

#### **Net Assets**

	Governmental Activities	Governmental Activities 2009
Assets		
Current and other assets	\$ 10,547,002	\$ 9,732,542
Capital assets, net	23,920,450	24,721,241
Total assets	34,467,452	34,453,783
<u>Liabilities</u>		
Current liabilities	3,393,122	3,343,514
Long-term liabilities	4,207,897	4,430,956
Total liabilities	7,601,019	7,774,470
Net Assets		
Invested in capital		
assets, net of related debt	20,550,832	21,041,623
Restricted	1,522,838	1,376,214
Unrestricted	4,792,763	4,261,476
Total net assets	\$ 26,866,433	\$ 26,679,313

Over time, net assets can serve as a useful indicator of a government's financial position. At June 30, 2010, the District's assets exceeded liabilities by \$26,866,433. Of this total, \$4,792,763 is unrestricted in use.

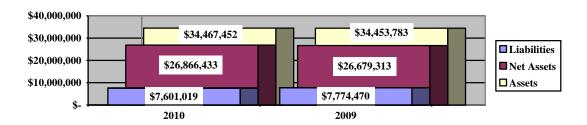
At year end, capital assets represented 69.40% of total assets. Capital assets include land, land improvements, buildings and improvements, furniture and equipment and vehicles. Capital assets, net of related debt to acquire the assets at June 30, 2010, were \$20,550,832. These capital assets are used to provide services to the students and are not available for future spending. Although the District's investment in capital assets is reported net of related debt, it should be noted that the resources to repay the debt must be provided from other sources, since capital assets may not be used to liquidate these liabilities.

### MANAGEMENT'S DISCUSSION AND ANALYSIS FOR THE FISCAL YEAR ENDED JUNE 30, 2010 (Unaudited)

A portion of the District's net assets, \$1,522,838, represents resources that are subject to external restriction on how they may be used. The remaining balance of unrestricted net assets of \$4,792,763 may be used to meet the District's ongoing obligations to the students and creditors.

The graph below shows the District's assets, liabilities and net assets for the governmental activities for 2010 and 2009:

Governmental Activities



The table below shows the change in net assets for fiscal year 2010 and 2009.

	Change in	Net Assets
	Governmental	Governmental
	Activities	Activities
	2010	2009
Revenues		
Program revenues:		
Charges for services and sales	\$ 593,018	\$ 618,708
Operating grants and contributions	1,774,737	1,484,298
Capital grants and contributions	-	13,981
General revenues:		
Property taxes	2,814,053	2,797,490
Grants and entitlements	7,187,886	7,014,522
Investment earnings	121,027	244,598
Other	47,036	19,588
Total revenues	12,537,757	12,193,185

### MANAGEMENT'S DISCUSSION AND ANALYSIS FOR THE FISCAL YEAR ENDED JUNE 30, 2010 (Unaudited)

### **Change in Net Assets**

	Governmental Activities 2010	Governmental Activities 2009		
<b>Expenses</b>				
Program expenses:				
Instruction:				
Regular	\$ 5,250,872	\$ 5,215,292		
Special	1,451,133	1,395,976		
Vocational	236,877	249,988		
Other	20,715	34,942		
Support services:				
Pupil	509,022	409,179		
Instructional staff	532,859	373,686		
Board of education	60,542	62,112		
Administration	731,535	702,929		
Fiscal	258,994	256,240		
Business	178	895		
Operations and maintenance	1,134,879	1,217,723		
Pupil transportation	877,444	827,269		
Central	26,991	80,713		
Operations of non-instructional services:				
Food service operations	442,106	454,645		
Other non-instructional services	42,698	44,189		
Extracurricular activities	525,561	491,346		
Interest and fiscal charges	248,231	247,060		
Total expenses	12,350,637	12,064,184		
Change in net assets	187,120	129,001		
Net assets at beginning of year	26,679,313	26,550,312		
Net assets at end of year	\$ 26,866,433	\$ 26,679,313		

### **Governmental Activities**

Net assets of the District's governmental activities increased \$187,120. Total governmental expenses of \$12,350,637 were offset by program revenues of \$2,367,755 and general revenues of \$10,170,002. Program revenues supported 19.17% of the total governmental expenses.

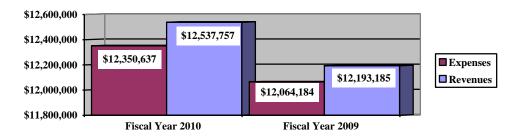
The primary sources of revenue for governmental activities are derived from property taxes, and grants and entitlements. These revenue sources represent 79.77% of total governmental revenue.

The largest expense of the District is for instructional programs. Instruction expenses totaled \$6,959,597 or 56.35% of total governmental expenses for fiscal year 2010.

### MANAGEMENT'S DISCUSSION AND ANALYSIS FOR THE FISCAL YEAR ENDED JUNE 30, 2010 (Unaudited)

The graph below presents the District's governmental activities revenue and expenses for fiscal year 2010 and 2009.

### **Governmental Activities - Revenues and Expenses**



The statement of activities shows the cost of program services and the charges for services and grants offsetting those services. The following table shows, for governmental activities, the total cost of services and the net cost of services. That is, it identifies the cost of these services supported by tax revenue and unrestricted State grants and entitlements.

### **Governmental Activities**

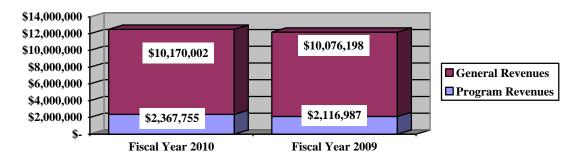
	T	otal Cost of Services 2010	N	Vet Cost of Services 2010	Т	otal Cost of Services 2009	N	Net Cost of Services 2009
Program expenses								
Instruction:								
Regular	\$	5,250,872	\$	5,042,685	\$	5,215,292	\$	4,997,054
Special		1,451,133		649,904		1,395,976		350,630
Vocational		236,877		186,983		249,988		200,466
Other		20,715		20,715		34,942		34,083
Support services:								
Pupil		509,022		394,815		409,179		326,523
Instructional staff		532,859		407,308		373,686		350,978
Board of education		60,542		60,542		62,112		62,112
Administration		731,535		731,535		702,929		702,929
Fiscal		258,994		258,994		256,240		256,240
Business		178		(3)		895		677
Operations and maintenance		1,134,879		727,027		1,217,723		1,216,543
Pupil transportation		877,444		853,535		827,269		791,580
Central		26,991		13,555		80,713		66,713
Operations of non-instructional services								
Food service operations		442,106		2,779		454,645		(15,541)
Other non-instructinal services		42,698		42,698		44,189		44,189
Extracurricular activities		525,561		341,579		491,346		314,961
Interest and fiscal charges		248,231		248,231		247,060	_	247,060
Total expenses	\$	12,350,637	\$	9,982,882	\$	12,064,184	\$	9,947,197

MANAGEMENT'S DISCUSSION AND ANALYSIS FOR THE FISCAL YEAR ENDED JUNE 30, 2010 (Unaudited)

The dependence upon tax and other general revenues for governmental activities is apparent, 84.78% of instruction activities are supported through taxes and other general revenues. For all governmental activities, general revenue support is 80.83%. The District's taxpayers and grants and entitlements received from the State of Ohio, as a whole, are by far the primary support for the District's students.

The graph below presents the District's governmental activities revenue for fiscal year 2010 and 2009.

### **Governmental Activities - General and Program Revenues**



### The District's Funds

The District's governmental funds reported a combined fund balance of \$6,909,825, which is higher than last year's total of \$6,219,171. The schedule below indicates the fund balance and the total change in fund balance as of June 30, 2010 and 2009.

	Fund Balance June 30, 2010	Fund Balance June 30, 2009	Increase (Decrease)	Percentage <u>Change</u>	
General	\$ 5,429,731	\$ 4,901,129	\$ 528,602	10.79 %	
Debt service	763,253	819,488	(56,235)	(6.86) %	
Other governmental	716,841	498,554	218,287	43.78 %	
Total	\$ 6,909,825	\$ 6,219,171	\$ 690,654	11.11 %	

### General Fund

The District's general fund balance increased \$528,602. The increase is primarily due to a decrease in expenditures related to operations and maintenance. Revenues exceeded expenditures for fiscal year 2010 by \$530,602.

### MANAGEMENT'S DISCUSSION AND ANALYSIS FOR THE FISCAL YEAR ENDED JUNE 30, 2010 (Unaudited)

The table that follows assists in illustrating the financial activities and fund balance of the general fund.

	_	2010 Amount	_	2009 Amount	Increase Decrease)	Percentage <u>Change</u>
Revenues						
Taxes	\$	2,119,658	\$	2,293,281	\$ (173,623)	(7.57) %
Earnings on investments		138,771		231,319	(92,548)	(40.01) %
Intergovernmental		7,126,336		7,436,715	(310,379)	(4.17) %
Other revenues		234,766		213,843	 20,923	9.78 %
Total	\$	9,619,531	\$	10,175,158	\$ (555,627)	(5.46) %
Expenditures						
Instruction	\$	5,607,052	\$	5,669,726	\$ (62,674)	(1.11) %
Support services		3,126,738		3,566,223	(439,485)	(12.32) %
Non-instructional services		42,698		32,942	9,756	29.62 %
Extracurricular activities		309,115		272,056	37,059	13.62 %
Facilities acquisition and construction		3,326	_	21,901	 (18,575)	(84.81) %
Total	\$	9,088,929	\$	9,562,848	\$ (473,919)	(4.96) %

Earnings on investments decreased 40.01% due to several investments reaching maturity and also due to decreased interest rates. State funding decreased by 4.17%. Expenditures decreased 4.96%, most of which was due to personnel costs.

### Debt Service Fund

The District's debt service fund had \$429,955 in revenues and \$486,190 in expenditures. During fiscal year 2010, the debt service fund's fund balance decreased \$56,235 from \$819,488 to \$763,253.

MANAGEMENT'S DISCUSSION AND ANALYSIS FOR THE FISCAL YEAR ENDED JUNE 30, 2010 (Unaudited)

### General Fund Budgeting Highlights

The District's budget is prepared according to Ohio law and is based on accounting for certain transactions on a basis of cash receipts, disbursements and encumbrances. The most significant budgeted fund is the general fund.

During the course of fiscal year 2010, the District amended its general fund budget several times. For the general fund, original budgeted revenues and other financing sources were \$9,062,625 and final budgeted revenues and other financing sources were \$9,579,500. Actual revenues and other financing sources for fiscal year 2010 were \$9,750,068. This represents a \$170,568 increase over final budgeted revenues and other financing sources. The increase is primarily due to the conservative budgeting of taxes and intergovernmental revenues.

General fund original appropriations (appropriated expenditures including other financing uses) totaled \$9,278,696 and final appropriations were \$9,327,942. The actual budget basis expenditures and other financing uses for fiscal year 2010 totaled \$9,143,829, which was \$184,113 lower than the final budget appropriations.

### **Capital Assets and Debt Administration**

### Capital Assets

At the end of fiscal year 2010, the District had \$23,920,450 invested in land, land improvements, buildings and improvements, furniture and equipment and vehicles. This entire amount is reported in governmental activities.

The following table shows fiscal year 2010 balances compared to 2009:

## Capital Assets at June 30 (Net of Depreciation)

	Governmental Activities				
	2010	2009			
Land	\$ 194,705	\$ 194,705			
Land improvements	154,394	176,298			
Building and improvements	22,758,717	23,353,590			
Furniture and equipment	309,162	345,348			
Vehicles	503,472	651,300			
Total	\$ 23,920,450	\$ 24,721,241			

The overall decrease in capital assets of \$800,791 is due to depreciation expense of \$830,307 and disposals of \$8,557 (net of accumulated depreciation) exceeding capital outlays of \$38,073. See Note 8 to the basic financial statements for additional information on the District's capital assets.

MANAGEMENT'S DISCUSSION AND ANALYSIS FOR THE FISCAL YEAR ENDED JUNE 30, 2010 (Unaudited)

### **Debt Administration**

At June 30, 2010, the District had \$3,745,116 in general obligation bonds. Of this total, \$325,000 is due within one year and \$3,420,116 is due in greater than one year. The following table summarizes the bonds outstanding.

### Outstanding Debt, at Year End

	Governmental Activities	Governmental Activities 2009
General obligation bonds	\$ 3,745,116	\$ 3,973,992
Total	\$ 3,745,116	\$ 3,973,992

See Note 9 to the basic financial statements for additional information on the District's debt administration.

### **Current Financial Related Activities**

The Crestview School District is currently in a solid financial position. The District had a carryover available cash balance in the general fund of \$5.2 million as of June 30, 2010. In addition, the District had \$653,831 set-aside in a budget reserve fund for a future shortfall. The 5-year financial forecast shows a positive general fund cash balance through fiscal year 2014.

The District, however, is seeing that starting in fiscal year 2011 revenues aren't keeping pace with expenditures. Eventually, the carryover cash balance will be exhausted. This will become a serious issue as the District will need greater revenues in the future.

Since the District relies on the State for approximately 70% of the general operating revenues, one of the largest challenges facing the district is that of State funding. The State of Ohio was found by the Supreme Court in March 1997 to be operating an unconstitutional education funding system, one that was neither adequate nor equitable. Since State funding isn't sufficient to pay the entire cost of an adequate education, districts are forced to make up those funds with local revenues.

In conclusion, the Board of Education of the Crestview School District is committed to being financially responsible. The Board continues to set fiscal goals each year and implement cost-saving and cost-containing measures in an attempt to have a balanced budget.

### **Contacting the District's Financial Management**

This financial report is designed to provide our citizens, taxpayers, and investors and creditors with a general overview of the District's finances and to show the District's accountability for the money it receives. If you have questions about this report or need additional financial information contact Ms. Tina Bennett, Treasurer, Crestview Local School District, 1575 St. Rt. 96, Ashland, Ohio 44805.



## STATEMENT OF NET ASSETS JUNE 30, 2010

	Governmental Activities			
Assets:				
Equity in pooled cash and investments	\$ 7,375,6	09		
Receivables:	2.007.4	40		
Taxes	2,907,4			
Accounts.	55,9			
Accrued interest	16,0			
Intergovernmental	86,7			
Prepayments	66,1			
Materials and supplies inventory	39,0	06		
Capital assets:				
Land and construction in progress	194,7	05		
Depreciable capital assets, net	23,725,7	45		
Capital assets, net	23,920,4	50		
Total assets	34,467,4	52		
Liabilities:				
Accounts payable	20,1	38		
Accrued wages and benefits	808,1	57		
Pension obligation payable	244,6	88		
Intergovernmental payable	58,8	55		
Unearned revenue	2,247,9	61		
Accrued interest payable	13,3	23		
Long-term liabilities:				
Due within one year	396,4	03		
Due within more than one year	3,811,4	94		
Total liabilities	7,601,0	19		
Net assets:				
Invested in capital assets, net				
of related debt	20,550,8	32		
Restricted for:				
Capital projects	231,6	42		
Classroom facilities maintenance	255,6	69		
Debt service	775,0	57		
Locally funded programs	1,1	65		
Federally funded programs	58,9			
Public school support	21,9			
Student activities	17,6			
Other purposes	160,6			
Unrestricted	4,792,7			
Total net assets	\$ 26,866,4	33		

## STATEMENT OF ACTIVITIES FOR THE FISCAL YEAR ENDED JUNE 30, 2010

				Program	Rever	nues	R	et (Expense) Levenue and Changes in Net Assets
	Expenses			harges for Services and Sales	Operating Grants and Contributions		Governmental Activities	
Governmental activities:								
Instruction:								
Regular	\$	5,250,872	\$	105,384	\$	102,803	\$	(5,042,685)
Special		1,451,133		98,724		702,505		(649,904)
Vocational		236,877		-		49,894		(186,983)
Other		20,715		-		-		(20,715)
Support services:								
Pupil		509,022		-		114,207		(394,815)
Instructional staff		532,859		-		125,551		(407,308)
Board of education		60,542		-		-		(60,542)
Administration		731,535		-		-		(731,535)
Fiscal		258,994		-		-		(258,994)
Business		178		176		5		3
Operations and maintenance		1,134,879		275		407,577		(727,027)
Pupil transportation		877,444		-		23,909		(853,535)
Central		26,991		-		13,436		(13,555)
Other non-instructional services		42,698		_		_		(42,698)
Food service operations		442,106		213,546		225,781		(2,779)
Extracurricular activities		525,561		174,913		9,069		(341,579)
Interest and fiscal charges		248,231		<u> </u>	-			(248,231)
Totals	\$	12,350,637	\$	593,018	\$	1,774,737		(9,982,882)
	P	neral revenues:	vied for					2 155 200
		General purpose Special revenue						2,155,399 40,419
		Debt service						378,047
		Capital outlay.						240,188
	G	rants and entitle	ements	not restricted				240,100
	1	to specific progr	ams .					7,187,886
	Ir	vestment earnii	ngs					121,027
	N	liscellaneous .						47,036
	Tot	al general reven	ues					10,170,002
	Cha	ange in net asset	s					187,120
	Net	assets at begin	ning o	f year				26,679,313
	Net	assets at end o	f year				\$	26,866,433

### BALANCE SHEET GOVERNMENTAL FUNDS JUNE 30, 2010

		General		Debt Service	Go	Other overnmental Funds	Go	Total overnmental Funds
Assets:								
Equity in pooled cash								
and investments	\$	5,959,077	\$	696,033	\$	686,503	\$	7,341,613
Receivables:								
Taxes		2,201,897		407,127		298,418		2,907,442
Accounts		55,977		-		-		55,977
Accrued interest		16,091		-		-		16,091
Intergovernmental		7,692		-		79,010		86,702
Prepayments		32,651		-		33,524		66,175
Materials and supplies inventory		32,426		-		6,580		39,006
Restricted assets:								
Equity in pooled cash								
and cash equivalents		33,996		-		-		33,996
Total assets	\$	8,339,807	\$	1,103,160	\$	1,104,035	\$	10,547,002
Liabilities:								
Accounts payable	\$	14,902	\$	-	\$	5,236	\$	20,138
Accrued wages and benefits		703,001		-		105,156		808,157
Compensated absences payable		62,286		-		-		62,286
Intergovernmental payable		53,407		-		5,448		58,855
Unearned revenue		1,702,451		314,780		230,730		2,247,961
Deferred revenue		151,547		25,127		18,418		195,092
Pension obligation payable		222,482		-		22,206		244,688
Total liabilities		2,910,076		339,907		387,194		3,637,177
Fund balances:								
Reserved for encumbrances		74,665		_		53,026		127,691
Reserved for supplies inventory		32,426		_		6,580		39,006
Reserved for prepayments		32,651		_		33,524		66,175
Reserved for tax revenue		ŕ				,		,
unavailable for appropriation		363,549		67,220		49,270		480,039
Reserved for debt service		-		696,033		-		696,033
Reserved for school bus purchases		1,198		-		_		1,198
Reserved for BWC refunds		32,798		_		_		32,798
Unreserved:		ŕ						,
Designated for budget stabilization		621,033		_		_		621,033
Undesignated, reported in:		, , , , , , , , , , , , , , , , , , , ,						, , , , , ,
General fund		4,271,411		_		_		4,271,411
Special revenue funds		-		-		400,818		400,818
Capital projects funds		-		-		173,623		173,623
Total fund balances	_	5,429,731	_	763,253		716,841		6,909,825
Total liabilities and fund balances	\$	8,339,807	\$	1,103,160	\$	1,104,035	\$	10,547,002
Total Habilities and fund balances	Ψ	0,557,007	Ψ	1,103,100	Ψ	1,104,033	Ψ	10,577,002

## RECONCILIATION OF TOTAL GOVERNMENTAL FUND BALANCES TO NET ASSETS OF GOVERNMENTAL ACTIVITIES ${\tt JUNE~30,2010}$

Total governmental fund balances		\$ 6,909,825
Amounts reported for governmental activities in the statement of net assets are different because:		
Capital assets used in governmental activities are not financial		
resources and therefore are not reported in the funds.		23,920,450
Other long-term assets are not available to pay for current-		
period expenditures and therefore are deferred in the funds.		
Taxes receivable	\$ 179,442	
Accrued interest receivable	 15,650	
Total		195,092
Long-term liabilities, including bonds payable, are not due and		
payable in the current period and therefore are not reported		
in the funds.		
Compensated absences	(400,495)	
General obligation bonds	(3,745,116)	
Accrued interest payable	 (13,323)	
Total		 (4,158,934)
Net assets of governmental activities		\$ 26,866,433

## STATEMENT OF REVENUES, EXPENDITURES AND CHANGES IN FUND BALANCES GOVERNMENTAL FUNDS FOR THE FISCAL YEAR ENDED JUNE 30, 2010

			Other	Total
	Comonal	Debt	Governmental	Governmental
Revenues:	General	Service	Funds	Funds
From local sources:				
Taxes	\$ 2,119,658	\$ 370,821	\$ 274,832	\$ 2,765,311
Tuition	135,729	φ 370,021 -	ψ 271,032 -	135,729
Earnings on investments	138,771	_	2,953	141,724
Charges for services	-	_	213,546	213,546
Extracurricular	10,737	-	178,729	189,466
Classroom materials and fees	40,712	-	-	40,712
Rental income	275	-	-	275
Contributions and donations	-	-	18,267	18,267
Other local revenues	47,313	-	13,013	60,326
Intergovernmental - state	7,123,690	59,134	95,669	7,278,493
Intergovernmental - federal	2,646		1,663,476	1,666,122
Total revenue	9,619,531	429,955	2,460,485	12,509,971
Expenditures:				
Current:				
Instruction:				
Regular	4,617,866	-	227,390	4,845,256
Special	722,099	-	703,751	1,425,850
Vocational	246,372	-	-	246,372
Other	20,715	-	-	20,715
Support services:				
Pupil	396,043	-	110,860	506,903
Instructional staff	368,674	-	128,429	497,103
Board of education	58,953	-	-	58,953
Administration	716,419	-	-	716,419
Fiscal	223,147	7,822	5,721	236,690
Business	-	-	178	178
Operations and maintenance	648,955	-	460,263	1,109,218
Pupil transportation	700,787	-	24,780	725,567
Central	13,760	-	13,231	26,991
Operation of non-instructional services:				
Other non-instructional services	42,698	-	-	42,698
Food service operations	-	-	393,540	393,540
Extracurricular activities	309,115	-	176,055	485,170
Facilities acquisition and construction	3,326	-	-	3,326
Debt service:		210.000		210.000
Principal retirement	-	310,000	-	310,000
Interest and fiscal charges	9.088.929	168,368 486,190	2,244,198	168,368
Total expenditures	9,000,929	460,190	2,244,196	11,819,317
Excess (deficiency) of revenues				
over (under) expenditures	530,602	(56,235)	216,287	690,654
Other fine points sources ()				
Other financing sources (uses): Transfers in			2,000	2,000
Transfers (out)	(2,000)	-	2,000	(2,000)
			2,000	(2,000)
Total other financing sources (uses)	(2,000)		2,000	
Net change in fund balances	528,602	(56,235)	218,287	690,654
Fund balances at beginning of year	4,901,129	819,488	498,554	6,219,171
Fund balances at end of year	\$ 5,429,731	\$ 763,253	\$ 716,841	\$ 6,909,825
•				

# RECONCILIATION OF THE STATEMENT OF REVENUES, EXPENDITURES AND CHANGES IN FUND BALANCES OF GOVERNMENTAL FUNDS TO THE STATEMENT OF ACTIVITIES FOR THE FISCAL YEAR ENDED JUNE 30, 2010

Net change in fund balances - total governmental funds	\$	690,654
Amounts reported for governmental activities in the statement of activities are different because:		
Governmental funds report capital outlays as expenditures. However, in the statement of activities, the cost of those assets is allocated over their estimated useful lives as depreciation expense. This is the amount by which depreciation expense exceeds capital outlay in the current period.		
Capital asset additions Current year depreciation	\$ 38,073 (830,307)	
Total		(792,234)
The net effect of various miscellaneous transactions involving capital assets is to decrease net assets.		(8,557)
Revenues in the statement of activities that do not provide current financial resources are not reported as revenues in the funds.		
Taxes Interest Intergovernmental	 48,742 (17,744) (3,212)	
Total		27,786
Repayment of bond principal is an expenditure in the governmental funds, but the repayment reduces long-term liabilities in the statement of net assets.		310,000
In the statement of activities, interest is accrued on outstanding bonds, whereas in governmental funds, interest is expensed when due. The following items resulted in additional interest being reported on the statement of activities:		
Decrease in accrued interest payable Accreted interest on capital appreciation bonds	 1,261 (81,124)	
Total		(79,863)
Some expenses reported in the statement of activities, such as compensated absences, do not require the use of current financial resources and therefore are not reported as expenditures in		
governmental funds.		39,334
Change in net assets of governmental activities	\$	187,120

## STATEMENT OF REVENUES, EXPENDITURES AND CHANGES IN FUND BALANCE - BUDGET AND ACTUAL (NON-GAAP BUDGETARY BASIS) GENERAL FUND

FOR THE FISCAL YEAR ENDED JUNE 30, 2010

	<b>Budgeted Amounts</b>					Variance with Final Budget Positive	
		Original		Final	 Actual	(1	Negative)
Revenues:							
From local sources:							
Property taxes	\$	2,052,479	\$	2,170,000	\$ 2,239,961	\$	69,961
Tuition		94,584		100,000	135,729		35,729
Earnings on investments		148,970		157,500	155,529		(1,971)
Classroom materials and fees		34,145		36,100	40,404		4,304
Rental income		946		1,000	275		(725)
Other local revenues		14,566		15,400	18,974		3,574
Intergovernmental - state		6,681,435		7,064,000	7,123,840		59,840
Total revenue		9,027,125		9,544,000	 9,714,712		170,712
Expenditures:							
Current:							
Instruction:							
Regular		4,675,447		4,700,272	4,661,417		38,855
Special		771,097		775,191	759,395		15,796
Vocational		249,637		250,962	246,849		4,113
Other		22,083		22,200	20,761		1,439
Support Services:							
Pupil		418,561		420,783	405,423		15,360
Instructional staff		386,033		388,083	373,111		14,972
Board of education		62,144		62,474	54,741		7,733
Administration		711,162		714,938	686,685		28,253
Fiscal		228,755		229,970	223,236		6,734
Operations and maintenance		639,368		642,763	629,170		13,593
Pupil transportation		736,107		740,015	720,192		19,823
Central		15,057		15,137	13,947		1,190
Operation of non-instructional services:							
Other non-instructional services		44,888		45,126	42,250		2,876
Extracurricular activities		310,468		312,116	301,326		10,790
Facilities acquisition and construction		4,326		4,349	3,326		1,023
Total expenditures		9,275,133		9,324,379	 9,141,829		182,550
Excess of revenues over (under)							
expenditures		(248,008)		219,621	 572,883		353,262
Other financing sources (uses):							
Refund of prior year's expenditures		35,500		35,500	34,898		(602)
Transfers (out)		(2,000)		(2,000)	(2,000)		_
Contingencies		(1,563)		(1,563)	-		1,563
Sale of capital assets		-		-	458		458
Total other financing sources (uses)		31,937		31,937	33,356		1,419
Net change in fund balance		(216,071)		251,558	606,239		354,681
Fund balance at beginning of year		5,152,903		5,152,903	5,152,903		-
Prior year encumbrances appropriated		127,942		127,942	 127,942		
Fund balance at end of year	\$	5,064,774	\$	5,532,403	\$ 5,887,084	\$	354,681

### STATEMENT OF FIDUCIARY NET ASSETS FIDUCIARY FUNDS JUNE 30, 2010

	Private Purpose Trust					
	Scholarship			Agency		
Assets:						
Current assets:						
Equity in pooled cash						
and cash equivalents	\$	1,080	\$	32,925		
Total assets		1,080	\$	32,925		
Liabilities:						
Due to students			\$	32,925		
Total liabilities			\$	32,925		
Net assets:						
Held in trust for scholarships		1,080				
Total net assets	\$	1,080				

## STATEMENT OF CHANGES IN FIDUCIARY NET ASSETS FIDUCIARY FUNDS

FOR THE FISCAL YEAR ENDED JUNE 30, 2010

	Private Purpose Trust	
	Sch	olarship
Additions:		
Interest	\$	30
Gifts and contributions		1,000
Total additions		1,030
<b>Deductions:</b> Scholarships awarded		1,500
Change in net assets		(470)
Net assets at beginning of year		1,550
Net assets at end of year	\$	1,080

Т	THIS PAGE IS INTENTIO	NALLY LEFT BLANK

NOTES TO THE BASIC FINANCIAL STATEMENTS FOR THE FISCAL YEAR ENDED JUNE 30, 2010

### NOTE 1 - DESCRIPTION OF THE SCHOOL DISTRICT

The Crestview Local School District (the "District") is a body politic and corporate established for the purpose of exercising the rights and privileges conveyed to it by the constitution and laws of the State of Ohio. The District is a local district as defined by Section 3311.03 of the Ohio Revised Code. The District operates under an elected Board of Education and is responsible for providing public education to residents of the District.

The District ranks as the 420<sup>th</sup> largest by total enrollment among the 934 public and community school districts in the State. Average daily membership during fiscal year 2010 was 1,281. The District employed 94 certified employees and 62 non-certified employees.

Management believes the financial statements included in this report represent all of the funds of the District over which the District has the ability to exercise direct operating control.

### NOTE 2 - SUMMARY OF SIGNIFICANT ACCOUNTING POLICIES

The basic financial statements of the District have been prepared in conformity with accounting principles generally accepted in the United States of America (GAAP) as applied to governmental units. The Governmental Accounting Standards Board (GASB) is the accepted standard-setting body for establishing governmental accounting and financial reporting principles. The District also applies Financial Accounting Standards Board (FASB) guidance issued on or before November 30, 1989 to its governmental activities provided they do not conflict with or contradict GASB pronouncements. The District's significant accounting policies are described below.

### A. Reporting Entity

The reporting entity has been defined in accordance with GASB Statement No. 14, "<u>The Financial Reporting Entity</u>" as amended by GASB Statement No. 39, "<u>Determining Whether Certain Organizations Are Component Units</u>". The reporting entity is composed of the primary government and component units. The primary government consists of all funds, departments, boards and agencies that are not legally separate from the District. For the District, this includes general operations, food service and student related activities of the District.

Component units are legally separate organizations for which the District is financially accountable. The District is financially accountable for an organization if the District appoints a voting majority of the organization's Governing Board and (1) the District is able to significantly influence the programs or services performed or provided by the organization; or (2) the District is legally entitled to or can otherwise access the organization's resources; or (3) the District is legally obligated or has otherwise assumed the responsibility to finance the deficits of, or provide financial support to, the organization; or (4) the District is obligated for the debt of the organization. Component units may also include organizations that are fiscally dependent on the District in that the District approves the budget, the issuance of debt or the levying of taxes. Certain organizations are also included as component units if the nature and significance of the relationship between the primary government and the organization is such that exclusion by the primary government would render the primary governments financial statements incomplete or misleading. Based upon the application of these criteria, the District has no component units. The basic financial statements of the reporting entity include only those of the District (the primary government).

### NOTES TO THE BASIC FINANCIAL STATEMENTS FOR THE FISCAL YEAR ENDED JUNE 30, 2010

### NOTE 2 - SUMMARY OF SIGNIFICANT ACCOUNTING POLICIES - (Continued)

The following organizations are described due to their relationship to the District:

### JOINTLY GOVERNED ORGANIZATIONS

### Heartland Council of Governments/North Central Ohio Computer Cooperative (the "COG")

The COG is a jointly governed organization among 16 school districts, 1 educational service center and a career center. The COG is an association of public school districts within the boundaries of Ashland, Crawford, Huron, Marion, Morrow, Richland, Seneca, and Wyandot counties. The COG was formed for the purpose of applying modern technology with the aid of computers and other electronic equipment to administrative and instructional functions among member school districts. Each member school district supports the COG based on a per pupil charge dependent upon the software package utilized. The COG is governed by a Cooperative Assembly consisting of superintendents of the member school districts. The degree of control exercised by any school district is limited to its representation on the Cooperative Assembly. During fiscal year 2010, the District paid \$70,349 to the COG for various services. Financial information can be obtained from the treasurer for the Pioneer Career and Technology Center, who serves as fiscal agent, at 27 Ryan Road, Shelby, Ohio 44875-0309.

### Pioneer Career and Technology Center (PCTC)

The PCTC is a distinct political subdivision of the State of Ohio operated under the direction of a Board consisting of one representative from each of the participating school districts' elected boards, which possesses its own budgeting and taxing authority. To obtain financial information write to the Treasurer of the Pioneer Career and Technology Center at 27 Ryan Road, Shelby, OH 44875-0309.

### INSURANCE PURCHASING POOL

### Ohio Association of School Business Officials Workers' Compensation Group Rating Plan

The District participates in a group rating plan for workers' compensation as established under Section 4123.29 of the Ohio Revised Code. The Ohio Association of School Business Officials Workers' Compensation Group Rating Plan (GRP) was established through the Ohio Association of School Business Officials (OASBO) as a group purchasing pool.

The Executive Director of the OASBO, or his designee, serves as coordinator of the Plan. Each year, the participating school districts pay an enrolment fee to the Plan to cover the costs of administering the program.

### **B.** Fund Accounting

The District uses funds to maintain its financial records during the year. A fund is defined as a fiscal and accounting entity with a self balancing set of accounts. There are three categories of funds: governmental, proprietary and fiduciary.

### GOVERNMENTAL FUNDS

Governmental funds are those through which most governmental functions typically are financed. Governmental fund reporting focuses on the sources, uses and balances of current financial resources. Expendable assets are assigned to the various governmental funds according to the purposes for which they may or must be used. Current liabilities are assigned to the fund from which they will be paid. The difference between governmental fund assets and liabilities is reported as fund balance.

### NOTES TO THE BASIC FINANCIAL STATEMENTS FOR THE FISCAL YEAR ENDED JUNE 30, 2010

### NOTE 2 - SUMMARY OF SIGNIFICANT ACCOUNTING POLICIES - (Continued)

The following are the District's major governmental funds:

<u>General fund</u> - The general fund is used to account for all financial resources except those required to be accounted for in another fund. The general fund balance is available for any purpose provided it is expended or transferred according to the general laws of Ohio.

<u>Debt service fund</u> - The debt service fund is used to account for the accumulation of resources and payment of general obligation bond and principal and interest and certain long-term obligations from governmental resources when the government is obligated in some manner for payment. It is also used to account for the accumulation of resources and payment of general obligation bonds and loans payable.

Other governmental funds of the District are used to account for (a) financial resources to be used for the acquisition, construction, or improvement of capital facilities other than those financed by trust funds; (b) grants and other resources whose use is restricted to a particular purpose; and (c) food service operations.

### PROPRIETARY FUND

Proprietary funds are used to account for the District's ongoing activities which are similar to those often found in the private sector. The District has no proprietary funds.

### FIDUCIARY FUNDS

Fiduciary fund reporting focuses on net assets and changes in net assets. The fiduciary fund category is split into four classifications: pension trust funds, investment trust funds, private-purpose trust funds and agency funds. Trust funds are used to account for assets held by the District under a trust agreement for individuals, private organizations, or other governments and are therefore not available to support the District's own programs. The District's only trust fund is a private-purpose trust which accounts for scholarship programs for students. Agency funds are custodial in nature (assets equal liabilities) and do not involve measurement of results of operations. The District's agency fund accounts for student activities.

### C. Basis of Presentation and Measurement Focus

<u>Government-wide Financial Statements</u> - The statement of net assets and the statement of activities display information about the District as a whole. These statements include the financial activities of the primary government, except for fiduciary funds.

### NOTES TO THE BASIC FINANCIAL STATEMENTS FOR THE FISCAL YEAR ENDED JUNE 30, 2010

### NOTE 2 - SUMMARY OF SIGNIFICANT ACCOUNTING POLICIES - (Continued)

The government-wide statement of activities presents a comparison between direct expenses and program revenues for each function or program of the governmental activities of the District. Direct expenses are those that are specifically associated with a service, program or department and therefore clearly identifiable to a particular function. Program revenues include amounts paid by the recipient of goods or services offered by the program and grants and contributions that are restricted to meeting the operational or capital requirements of a particular program. Revenues not classified as program revenues are presented as general revenues of the District.

The government-wide financial statements are prepared using the economic resources measurement focus. All assets and all liabilities associated with the operation of the District are included on the statement of net assets.

<u>Fund Financial Statements</u> - Fund financial statements report detailed information about the District. The focus of governmental fund financial statements is on major funds rather than reporting funds by type. Each major fund is presented in a separate column, and all nonmajor funds are aggregated into one column. Fiduciary funds are reported by fund type.

All governmental funds are accounted for using a flow of current financial resources measurement focus. With this measurement focus, only current assets and current liabilities generally are included on the balance sheet. The statement of revenues, expenditures and changes in fund balances reports on the sources (i.e., revenues and other financing sources) and uses (i.e., expenditures and other financing uses) of current financial resources. This approach differs from the manner in which the governmental activities of the government-wide financial statements are prepared. Governmental fund financial statements therefore include a reconciliation with brief explanations to better identify the relationship between the government-wide statements and the statements for governmental funds.

The private-purpose trust fund is reported using the economic resources measurement focus. The agency fund does not report a measurement focus as it does not report operations.

### D. Basis of Accounting

Basis of accounting determines when transactions are recorded in the financial records and reported on the financial statements. Government-wide financial statements are prepared using the accrual basis of accounting. Governmental funds use the modified accrual basis of accounting. Fiduciary funds also use the accrual basis of accounting.

<u>Revenues - Exchange and Nonexchange Transactions</u> - Revenue resulting from exchange transactions, in which each party gives and receives essentially equal value, is recorded on the accrual basis when the exchange takes place. On a modified accrual basis, revenue is recorded in the fiscal year in which the resources are measurable and become available. Available means that the resources will be collected within the current fiscal year or are expected to be collected soon enough thereafter to be used to pay liabilities of the current fiscal year. For the District, available means expected to be received within sixty days of fiscal year end.

Nonexchange transactions, in which the District receives value without directly giving equal value in return, include property taxes, grants, entitlements and donations. On an accrual basis, revenue from property taxes is recognized in the fiscal year for which the taxes are levied (See Note 5).

### NOTES TO THE BASIC FINANCIAL STATEMENTS FOR THE FISCAL YEAR ENDED JUNE 30, 2010

### NOTE 2 - SUMMARY OF SIGNIFICANT ACCOUNTING POLICIES - (Continued)

Revenue from grants, entitlements and donations is recognized in the fiscal year in which all eligibility requirements have been satisfied. Eligibility requirements include timing requirements, which specify the year when the resources are required to be used or the fiscal year when use is first permitted, matching requirements, in which the District must provide local resources to be used for a specified purpose and expenditure requirements, in which the resources are provided to the District on a reimbursement basis. On a modified accrual basis, revenue from nonexchange transactions must also be available before it can be recognized.

Under the modified accrual basis, the following revenue sources are considered to be both measurable and available at fiscal year end: property taxes available as an advance, interest, tuition, grants, student fees and rentals.

<u>Unearned Revenue and Deferred Revenue</u> - Unearned revenue and deferred revenue arise when assets are recognized before revenue recognition criteria have been satisfied.

Property taxes for which there is an enforceable legal claim as of June 30, 2010, but which were levied to finance fiscal year 2011 operations, and other revenues received in advance of the fiscal year for which they are intended to finance, have been recorded as unearned revenue. Grants and entitlements received before the eligibility requirements are met and delinquent property taxes due at June 30, 2010 are recorded as deferred revenue in the governmental funds.

On governmental fund financial statements, receivables that will not be collected within the available period have been reported as deferred revenue.

<u>Expenses/Expenditures</u> - On the accrual basis of accounting, expenses are recognized at the time they are incurred. The entitlement value of donated commodities used during the year is reported in the statement of revenues, expenditures and changes in fund balances as an expenditure with a like amount reported as intergovernmental revenue.

The measurement focus of governmental fund accounting is on decreases in net financial resources (expenditures) rather than expenses. Expenditures are generally recognized in the accounting period in which the related fund liability is incurred, if measurable. Allocations of cost, such as depreciation and amortization, are not recognized in governmental funds.

### E. Budgets

The District is required by State statute to adopt an annual appropriated cash basis budget for all funds (except agency funds). The specific timetable for fiscal year 2010 is as follows:

- 1. Prior to January 15, the Superintendent and Treasurer submit to the Board of Education a proposed operating budget for the fiscal year commencing the following July 1. The budget includes proposed expenditures and the means of financing for all funds. Public hearings are publicized and conducted to obtain taxpayers' comments. The purpose of this budget document is to reflect the need for existing (or increased) tax rates.
- 2. By no later than January 20, the Board-adopted budget is filed with the Richland County Budget Commission for tax rate determination.

### NOTES TO THE BASIC FINANCIAL STATEMENTS FOR THE FISCAL YEAR ENDED JUNE 30, 2010

### NOTE 2 - SUMMARY OF SIGNIFICANT ACCOUNTING POLICIES - (Continued)

- 3. Prior to April 1, the Board of Education accepts, by formal resolution, the tax rates as determined by the Budget Commission and receives the Commission's certificate of estimated resources which states the projected revenue of each fund. On or before June 30, the District must revise its budget so that total contemplated expenditures from any fund during the ensuing year will not exceed the amount stated in the certificate of estimated resources. The revised budget then serves as a basis for the appropriation measure. On or about July 1, the certificate is amended to include any unencumbered balances from the preceding year as reported by the District Treasurer. The certificate may be further amended during the year if projected increases or decreases in revenue are identified by the District Treasurer. The amounts reported in the budgetary statement reflect the amounts set forth in the original and final certificate of estimated resources issued for fiscal year 2010.
- 4. By July 1, the annual appropriation resolution is legally enacted by the Board of Education at the fund level of expenditures, which is the legal level of budgetary control. State statute permits a temporary appropriation to be effective until no later than October 1 of each year. Although the legal level of budgetary control was established at the fund level of expenditures, the District has elected to present budgetary statement comparisons at the fund and function level of expenditures. Resolution appropriations by fund, must be within the estimated resources as certified by the County Budget Commission and the total of expenditures may not exceed the appropriation totals.
- Any revisions that alter the total of any fund appropriation must be approved by the Board of Education.
- 6. Formal budgetary integration is employed as a management control device during the year for all funds consistent with the general obligation bond indenture and other statutory provisions. All funds completed the year within the amount of their legally authorized cash basis appropriation.
- 7. Appropriations amounts are as originally adopted, or as amended by the Board of Education through the year by supplemental appropriations, which either reallocated or increased the original appropriated amounts. All supplemental appropriations were legally enacted by the Board during fiscal year 2010.
- 8. Unencumbered appropriations lapse at year end. Encumbered appropriations are carried forward to the succeeding fiscal year and need not be reappropriated. Expenditures may not legally exceed budgeted appropriations at the fund level.

### F. Cash and Investments

To improve cash management, cash received by the District is pooled. Monies for all funds are maintained in this pool. Individual fund integrity is maintained through the District's records. Each fund's interest in the pool is presented as "equity in pooled cash and investments" on the basic financial statements.

During fiscal year 2010, investments were limited to non-negotiable certificates of deposit, federal agency securities, negotiable CD's and investments in the State Treasury Asset Reserve of Ohio (STAR Ohio). Investments are reported at fair value, which is based on quoted market prices, with the following exception: nonparticipating investment contracts such as certificates of deposit are reported at cost.

### NOTES TO THE BASIC FINANCIAL STATEMENTS FOR THE FISCAL YEAR ENDED JUNE 30, 2010

### NOTE 2 - SUMMARY OF SIGNIFICANT ACCOUNTING POLICIES - (Continued)

The District has invested funds in STAR Ohio during fiscal year 2010. STAR Ohio is an investment pool managed by the State Treasurer's Office, which allows governments within the State to pool their funds for investment purposes. STAR Ohio is not registered with the SEC as an investment company, but does operate in a manner consistent with Rule 2a7 of the Investment Company Act of 1940. Investments in STAR Ohio are valued at STAR Ohio's shares price which is the price the investment could be sold for on June 30, 2010.

Under existing Ohio statutes all investment earnings are assigned to the general fund unless statutorily required to be credited to a specific fund. Investment earnings are credited to funds based on Board Policy and State statute. Interest revenue credited to the general fund during fiscal year 2010 amounted to \$138,771, which includes \$24,191 assigned from other funds.

For presentation on the basic financial statements, investments of the cash management pool and investments with original maturities of three months or less at the time they are purchased by the District are considered to be cash equivalents. Investments with an initial maturity of more than three months are reported as investments.

An analysis of the District's investment account at year end is provided in Note 4.

### G. Inventory

On government-wide and fund financial statements, purchased inventories are presented at the lower of cost or market and donated commodities are presented at their entitlement value. Inventories are recorded on a first-in, first-out basis and are expensed when used. Inventories are accounted for using the consumption method.

Inventory consists of expendable supplies held for consumption, donated food and purchased food.

### H. Capital Assets

General capital assets result from expenditures in the governmental funds. These assets are reported in the governmental activities column of the government-wide statement of net assets, but are not reported in the fund financial statements.

All capital assets are capitalized at cost (or estimated historical cost) and updated for additions and retirements during the year. Donated capital assets are recorded at their fair market values as of the date received. The District maintains a capitalization threshold of \$5,000. Improvements are capitalized; the costs of normal maintenance and repairs that do not add to the value of the asset or materially extend an asset's life are not. The District does not possess infrastructure.

### NOTES TO THE BASIC FINANCIAL STATEMENTS FOR THE FISCAL YEAR ENDED JUNE 30, 2010

### NOTE 2 - SUMMARY OF SIGNIFICANT ACCOUNTING POLICIES - (Continued)

All reported capital assets except land are depreciated. Improvements are depreciated over the remaining useful lives of the related capital assets. Depreciation is computed using the straight-line method over the following useful lives:

	Governmental
	Activities
Description	Estimated Lives
Land improvements	5 - 20 years
Buildings and improvements	20 - 50 years
Furniture and equipment	5 - 20 years
Vehicles	6 - 10 years

#### I. Interfund Balances

On fund financial statements, receivables and payables resulting from short-term interfund loans are classified as "interfund receivables/payables." These amounts are eliminated in the governmental activities column on the statement of net assets. The District had no short-term interfund balances at June 30, 2010.

### J. Compensated Absences

Compensated absences of the District consist of vacation leave and sick leave to the extent that payments to the employee for these absences are attributable to services already rendered and are not contingent on a specific event that is outside the control of the District and the employee.

In accordance with the provisions of GASB Statement No. 16, "Accounting for Compensated Absences", a liability for vacation leave is accrued if a) the employees' rights to payment are attributable to services already rendered; and b) it is probable that the employer will compensate the employees for the benefits through paid time off or other means, such as cash payment at termination or retirement. An accrual for earned sick leave is made to the extent that it is probable that the benefits will result in termination (severance) payments. A liability for sick leave is accrued using the vesting method; i.e., the liability is based on the sick leave accumulated at June 30, 2010, by those employees who are currently eligible to receive termination (severance) payments, as well as those employees expected to become eligible in the future. For purposes of establishing a liability for sick leave on employees expected to become eligible to retire in the future, all employees age 50 or greater with at least 10 years of service and all employees with at least 20 years of service regardless of their age, were expected to become eligible to retire in accordance with GASB Statement No. 16.

The total liability for vacation and sick leave payments has been calculated using pay rates in effect at June 30, 2010, and reduced to the maximum payment allowed by labor contract and/or statute, plus any applicable additional salary related payments.

The entire compensated absence liability is reported on the government-wide financial statements.

For governmental fund financial statements, the current portion of unpaid compensated absences is the amount expected to be paid using expendable available resources. These amounts are recorded in the account "compensated absences payable" in the fund from which the employees who have accumulated unpaid leave are paid. The noncurrent portion of the liability is not reported.

#### NOTES TO THE BASIC FINANCIAL STATEMENTS FOR THE FISCAL YEAR ENDED JUNE 30, 2010

#### NOTE 2 - SUMMARY OF SIGNIFICANT ACCOUNTING POLICIES - (Continued)

#### K. Accrued Liabilities and Long-Term Obligations

All payables, accrued liabilities and long-term obligations are reported in the government-wide financial statements.

In general, governmental fund payables and accrued liabilities that, once incurred, are paid in a timely manner and in full from current financial resources, are reported as obligations of the funds. However, claims and judgments and compensated absences that will be paid from governmental funds are reported as a liability in the fund financial statements only to the extent that they are due for payment during the current year. Bonds are recognized as a liability on the fund financial statements when due.

#### L. Fund Balance Reserves and Designations

The District reserves those portions of fund equity which are legally segregated for a specific future use or which do not represent available expendable resources and therefore are not available for appropriation or expenditure. Unreserved fund balance indicates that portion of fund equity which is available for appropriation in future periods. Fund equity reserves have been established for encumbrances, materials and supplies inventory, prepayments, property tax revenue unavailable for appropriation, debt service, BWC refunds, and school bus purchases. The reserve for property taxes unavailable for appropriation represents taxes recognized as revenue under GAAP, but not available for appropriation under State statute.

Designated fund balance represents planned actions for monies set-aside by the District for budget stabilization.

#### M. Net Assets

Net assets represent the difference between assets and liabilities. Net assets invested in capital assets, net of related debt consist of capital assets, net of accumulated depreciation, reduced by the outstanding balances of any borrowings used for the acquisition, construction or improvement of those assets. Net assets are reported as restricted when there are limitations imposed on their use either through the enabling legislation or through external restrictions imposed by creditors, grantors or laws or regulations of other governments. The amount restricted for other purposes include amounts restricted by State statute for school bus purchases, food service, public school support and budget stabilization.

The District applies restricted resources first when an expense is incurred for purposes for which both restricted and unrestricted net assets are available.

#### N. Prepayments

Certain payments to vendors reflect the costs applicable to future accounting periods and are recorded as prepaid items in both government-wide and fund financial statements. These items are reported as assets on the balance sheet using the consumption method. A current asset for the prepaid amounts is recorded at the time of the purchase and the expenditure/expense is reported in the year in which services are consumed.

#### NOTES TO THE BASIC FINANCIAL STATEMENTS FOR THE FISCAL YEAR ENDED JUNE 30, 2010

#### NOTE 2 - SUMMARY OF SIGNIFICANT ACCOUNTING POLICIES - (Continued)

#### O. Estimates

The preparation of the basic financial statements in conformity with GAAP requires management to make estimates and assumptions that affect the amounts reported in the basic financial statements and accompanying notes. Actual results may differ from those estimates.

#### P. Restricted Assets

Restricted assets in the general fund represent cash and cash equivalents that are restricted in use by State statute. Restricted assets also include monies received from the State that are restricted for school bus purchases and certain BWC refunds. Fund balances reserves have also been established (See Note 15).

#### Q. Interfund Activity

Exchange transactions between funds are reported as revenues in the seller funds and as expenditures/expenses in the purchaser funds. Flows of cash or goods from one fund to another without a requirement for repayment are reported as interfund transfers. Interfund transfers are reported as other financing sources/uses in governmental funds. Repayments from funds responsible for particular expenditures/expenses to the funds that initially paid for them are not presented on the basic financial statements.

#### R. Extraordinary and Special Items

Extraordinary items are transactions or events that are both unusual in nature and infrequent in occurrence. Special items are transactions or events that are within the control of the Board of Education and that are either unusual in nature or infrequent in occurrence. Neither type of transaction occurred during fiscal year 2010.

#### NOTE 3 - ACCOUNTABILITY AND COMPLIANCE

#### A. Change in Accounting Principles

For fiscal year 2010, the District has implemented GASB Statement No. 51, "<u>Accounting and Financial Reporting for Intangible Assets</u>", GASB Statement No. 53, "<u>Accounting and Financial Reporting for Derivative Instruments</u>", and GASB Statement No. 58, "<u>Accounting and Financial Reporting for Chapter 9 Bankruptcies</u>".

GASB Statement No. 51 addresses accounting and financial reporting standards for intangible assets, which are assets that lack physical substance, are nonfinancial in nature, and have an initial useful life extending beyond a single reporting period. Examples of intangible assets include easements, water rights, computer software, patents, and trademarks. GASB Statement No. 51 improves the quality of financial reporting by creating consistency in the recognition, initial measurement, and amortization of intangible assets. The implementation of GASB Statement No. 51 did not have an effect on the financial statements of the District.

#### NOTES TO THE BASIC FINANCIAL STATEMENTS FOR THE FISCAL YEAR ENDED JUNE 30, 2010

#### NOTE 3 - ACCOUNTABILITY AND COMPLIANCE - (Continued)

GASB Statement No. 53 addresses the recognition, measurement, and disclosure of information regarding derivative instruments entered into by state and local governments. Derivative instruments are financial arrangements used by governments to manage specific risks or to make investments. Common types of derivative instruments include interest rate and commodity swaps, interest rate locks, options, swaptions, forward contracts, and futures contracts. The implementation of GASB Statement No. 53 did not have an effect on the financial statements of the District.

GASB Statement No. 58 establishes accounting and financial reporting guidance for governments that have petitioned for protection from creditors by filing for bankruptcy under Chapter 9 of the United States Bankruptcy Code. GASB Statement No. 58 requires governments to remeasure liabilities that are adjusted in bankruptcy when the bankruptcy court confirms a new payment plan. The implementation of GASB Statement No. 58 did not have an effect on the financial statements of the District.

#### **B.** Deficit Fund Balances

Fund balances at June 30, 2010 included the following individual fund deficits:

Nonmajor funds	<u>D</u>	<u>eficit</u>
Stimulus Title II D	\$	14
Class size reduction		6,686

The general fund is liable for any deficits in these funds and provides transfers when cash is required, not when accruals occur. The deficit fund balances result from adjustments for accrued liabilities.

#### NOTE 4 - DEPOSITS AND INVESTMENTS

State statutes classify monies held by the District into three categories.

Active deposits are public deposits necessary to meet current demands on the treasury. Such monies must be maintained either as cash in the District treasury, in commercial accounts payable or withdrawable on demand, including negotiable order of withdrawal (NOW) accounts, or in money market deposit accounts.

Inactive deposits are public deposits that the Board of Education has identified as not required for use within the current five year period of designation of depositories. Inactive deposits must either be evidenced by certificates of deposit maturing not later than the end of the current period of designation of depositories, or by savings or deposit accounts including, but not limited to, passbook accounts.

Interim deposits are deposits of interim monies. Interim monies are those monies which are not needed for immediate use, but which will be needed before the end of the current period of designation of depositories. Interim deposits must be evidenced by time certificates of deposit maturing not more than one year from the date of deposit or by savings or deposit accounts including passbook accounts.

#### NOTES TO THE BASIC FINANCIAL STATEMENTS FOR THE FISCAL YEAR ENDED JUNE 30, 2010

#### NOTE 4 - DEPOSITS AND INVESTMENTS - (Continued)

Interim monies may be deposited or invested in the following securities:

- 1. United States Treasury Notes, Bills, Bonds, or any other obligation or security issued by the United States Treasury or any other obligation guaranteed as to principal and interest by the United States;
- 2. Bonds, notes, debentures, or any other obligations or securities issued by any federal government agency or instrumentality, including but not limited to, the Federal National Mortgage Association, Federal Home Loan Bank, Federal Farm Credit Bank, Federal Home Loan Mortgage Corporation, Government National Mortgage Association, and Student Loan Marketing Association. All federal agency securities shall be direct issuances of federal government agencies or instrumentalities;
- 3. Written repurchase agreements in the securities listed above provided that the market value of the securities subject to the repurchase agreement must exceed the principal value of the agreement by at least two percent and be marked to market daily, and that the term of the agreement must not exceed thirty days;
- 4. Bonds and other obligations of the State of Ohio;
- 5. No-load money market mutual funds consisting exclusively of obligations described in items (1) and (2) above and repurchase agreements secured by such obligations, provided that investments in securities described in this division are made only through eligible institutions;
- 6. The State Treasurer's investment pool (STAR Ohio);
- 7. Certain banker's acceptance and commercial paper notes for a period not to exceed one hundred eighty days from the purchase date in an amount not to exceed twenty-five percent of the interim monies available for investment at any one time; and,
- 8. Under limited circumstances, corporate debt interests rated in either of the two highest classifications by at least two nationally recognized rating agencies.

Protection of the District's deposits is provided by the Federal Deposit Insurance Corporation (FDIC), by eligible securities pledged by the financial institution as security for repayment, by surety company bonds deposited with the Treasurer by the financial institution or by a single collateral pool established by the financial institution to secure the repayment of all public monies deposited with the institution.

Investments in stripped principal or interest obligations, reverse repurchase agreements and derivatives are prohibited. The issuance of taxable notes for the purpose of arbitrage, the use of leverage and short selling are also prohibited. An investment must mature within five years from the date of purchase unless matched to a specific obligation or debt of the District and must be purchased with the expectation that it will be held to maturity. Investments may only be made through specified dealers and institutions. Payment for investments may be made only upon delivery of the securities representing the investments to the Treasurer or, if the securities are not represented by a certificate, upon receipt of confirmation of transfer from the custodian.

NOTES TO THE BASIC FINANCIAL STATEMENTS FOR THE FISCAL YEAR ENDED JUNE 30, 2010

#### **NOTE 4 - DEPOSITS AND INVESTMENTS - (Continued)**

#### A. Cash on Hand

At fiscal year end, the District had \$350 in undeposited cash on hand which is included on the financial statements of the District as part of "equity in pooled cash and investments".

#### **B.** Deposits with Financial Institutions

At June 30, 2010, the carrying amount of all District deposits was \$6,625,003. Based on the criteria described in GASB Statement No. 40, "Deposits and Investment Risk Disclosures", as of June 30, 2010, \$271,841 of the District's bank balance of \$6,640,729 was exposed to custodial risk as discussed below, while \$6,368,888 was covered by the FDIC.

Custodial credit risk is the risk that, in the event of bank failure, the District's deposits may not be returned. All deposits are collateralized with eligible securities in amounts equal to at least 105% of the carrying value of the deposits. Such collateral, as permitted by the Ohio Revised Code, is held in single financial institution collateral pools at Federal Reserve Banks, or at member banks of the federal reserve system, in the name of the respective depository bank and pledged as a pool of collateral against all of the public deposits it holds or as specific collateral held at the Federal Reserve Bank in the name of the District. The District has no deposit policy for custodial credit risk beyond the requirements of State statute. Although the securities were held by the pledging institutions' trust department and all statutory requirements for the deposit of money had been followed, noncompliance with federal requirements could potentially subject the District to a successful claim by the FDIC.

#### C. Investments

As of June 30, 2010, the District had the following investments and maturities:

			Investment Maturities									
			6 n	nonths or		7 to 12		13 to 18	19 t	to 24	Gr	eater than
<u>Investment type</u>	Fa	uir Value		less	_	months		months	mo	nths_	<u>2</u>	4 months
STAR Ohio	\$	80,208	\$	80,208	\$	-	\$	-	\$	-	\$	-
FHLMC		500,665		-		-		-		-		500,665
Negotiable CD's		203,388		<u> </u>		100,028		103,360				<u>-</u> .
Total	\$	784,261	\$	80,208	\$	100,028	\$	103,360	\$	-	\$	500,665

The weighted average length to maturity of the District's investments is 1.85 years.

*Interest Rate Risk:* Interest rate risk arises potential purchasers of debt securities will not agree to pay face value for those securities if interest rates subsequently increase. As a means of limiting its exposure to fair value losses arising from rising interest rates and according to State law, the District's investment policy limits investment portfolio maturities to five years or less.

*Credit Risk:* STAR Ohio carries a rating of AAAm by Standard & Poor's. Ohio law requires that STAR Ohio maintain the highest rating provided by at least one nationally recognized standard service rating. The District's investments in federal agency securities and negotiable certificates of deposit were rated AAA and Aaa by Standard & Poor's and Moody's Investor Services, respectively.

#### NOTES TO THE BASIC FINANCIAL STATEMENTS FOR THE FISCAL YEAR ENDED JUNE 30, 2010

#### **NOTE 4 - DEPOSITS AND INVESTMENTS - (Continued)**

Custodial Credit Risk: For an investment, custodial credit risk is the risk that, in the event of the failure of the counterparty, the District will not be able to recover the value of its investments or collateral securities that are in the possession of an outside party. The federal agency securities and negotiable certificates of deposit are exposed to custodial credit risk in that they are uninsured, unregistered and held by the counterparty's trust department or agent but not in the District's name. The District has no investment policy dealing with investment custodial risk beyond the requirement in State statute that prohibits payment for investments prior to the delivery of the securities representing such investments to the Treasurer or qualified trustee.

Concentration of Credit Risk: The District places no limit on the amount that may be invested in any one issuer. The following table includes the percentage of each investment type held by the District at June 30, 2010:

<u>Investment type</u>	_Fa	air Value	% of Total			
STAR Ohio	\$	80,208	10.23			
FHLMC		500,665	63.84			
Negotiable CD's	_	203,388	25.93			
Total	\$	784,261	100.00			

#### D. Reconciliation of Cash and Investments to the Statement of Net Assets

The following is a reconciliation of cash and investments as reported in the note above to cash and investments as reported on the statement of net assets as of June 30, 2010:

Cash and investments per note	
Carrying amount of deposits	\$ 6,625,003
Investments	784,261
Cash on hand	 350
Total	\$ 7,409,614
Cash and investments per statement of net assets	
Governmental activities	\$ 7,375,609
Private-purpose trust funds	1,080
Agency fund	 32,925
Total	\$ 7,409,614

#### NOTES TO THE BASIC FINANCIAL STATEMENTS FOR THE FISCAL YEAR ENDED JUNE 30, 2010

#### **NOTE 5 - PROPERTY TAXES**

Property taxes are levied and assessed on a calendar year basis while the District fiscal year runs from July through June. First half tax collections are received by the District in the second half of the fiscal year. Second half tax distributions occur in the first half of the following fiscal year.

Property taxes include amounts levied against all real property, public utility property, and certain tangible personal (used in business) property located in the District. Real property tax revenues received in calendar year 2010 represent the collection of calendar year 2009 taxes. Real property taxes received in calendar year 2010 were levied after April 1, 2009, on the assessed values as of January 1, 2009, the lien date. Assessed values for real property taxes are established by State statute at 35 percent of appraised market value. Real property taxes are payable annually or semiannually. If paid annually, payment is due December 31; if paid semiannually, the first payment is due December 31, with the remainder payable by June 20. Under certain circumstances, State statute permits alternate payment dates to be established. Public utility property tax revenues received in calendar year 2010 represent the collection of calendar year 2009 taxes. Public utility real and tangible personal property taxes received in calendar year 2010 became a lien on December 31, 2008, were levied after April 1, 2009, and are collected with real property taxes. Public utility real property is assessed at 35 percent of true value; public utility tangible personal property is currently assessed at varying percentages of true value.

Tangible personal property tax revenues received in calendar year 2010 (other than public utility property) represent the collection of calendar year 2010 taxes levied against local and inter-exchange telephone companies. Tangible personal property taxes received from telephone companies in calendar year 2010 were levied after October 1, 2009, on the value as of December 31, 2009. Amounts paid by multi-county taxpayers are due September 20. Single county taxpayers may pay annually or semiannually. If paid annually, payment is due April 30; if paid semiannually, the first payment is due April 30, with the remainder payable by September 20. Tangible personal property taxes paid by April 30 are usually received by the District prior to June 30.

The District receives property taxes from Ashland and Richland Counties. The County Auditor periodically advances to the District its portion of the taxes collected. Second-half real property tax payments collected by the County by June 30, 2010, are available to finance fiscal year 2010 operations. The amount available as an advance at June 30, 2010 was \$363,549 in the general fund, \$67,220 in the debt service fund, \$7,038 in the classroom facilities maintenance fund (a nonmajor governmental fund) and \$42,232 in the permanent improvement fund (a nonmajor governmental fund). This amount is recorded as revenue. The amount available for advance at June 30, 2009 was \$483,852 in the general fund, \$86,480 in the debt service fund, \$8,319 in the classroom facilities maintenance fund (a nonmajor governmental fund) and \$52,764 in the permanent improvement fund (a nonmajor governmental fund). The amount of second-half real property taxes available for advance at fiscal year-end can vary based on the date the tax bills are sent.

Accrued property taxes receivable includes real property, public utility property and tangible personal property taxes which are measurable as of June 30, 2010 and for which there is an enforceable legal claim. Although total property tax collections for the next fiscal year are measurable, only the amount of real property taxes available as an advance at June 30 was levied to finance current fiscal year operations and is reported as revenue at fiscal year end. The portion of the receivable not levied to finance current fiscal year operations is offset by a credit to unearned revenue.

On the accrual basis of accounting, collectible delinquent property taxes have been recorded as a receivable and revenue, while on a modified accrual basis of accounting the revenue has been deferred.

#### NOTES TO THE BASIC FINANCIAL STATEMENTS FOR THE FISCAL YEAR ENDED JUNE 30, 2010

#### **NOTE 5 - PROPERTY TAXES - (Continued)**

The assessed values upon which the fiscal year 2010 taxes were collected are:

	2009 Seco	ond	2010 First				
	Half Collec	tions	Half Collections				
	Amount	Percent	Amount Percent				
Agricultural/residential							
and other real estate	\$ 107,951,110	92.08	\$ 108,328,390 92.84				
Public utility personal	8,565,050	7.31	8,351,450 7.16				
Tangible personal property	719,944	0.61					
Total	\$ 117,236,104	100.00	\$ 116,679,840 100.00				
Tax rate per \$1,000 of assessed valuation:							
Operations	\$42.40		\$42.40				
Debt service	4.00		3.70				
Permanent improvements	3.00		3.00				

#### NOTE 6 - INTERFUND TRANSACTIONS

Interfund transfers for the fiscal year ended June 30, 2010, consisted of the following, as reported on the fund financial statements:

	_A	mount_
<u>Transfers to nonmajor governmental fund from:</u>		
General fund	\$	2,000
Total transfers	\$	2,000

Transfers are used to (1) move revenues from the fund that statute or budget requires to collect them to the fund that statute or budget requires to expend them, (2) use unrestricted revenues collected in the general fund to finance various programs accounted for in other funds in accordance with budgetary authorizations and (3) move debt proceeds to the fund which is required to expend them.

Interfund transfers between governmental funds are eliminated on the government-wide financial statements.

#### NOTES TO THE BASIC FINANCIAL STATEMENTS FOR THE FISCAL YEAR ENDED JUNE 30, 2010

#### **NOTE 7 - RECEIVABLES**

Receivables at June 30, 2010 consisted of taxes, accounts (billings for user charged services and student fees), intergovernmental grants and entitlements and accrued interest. All receivables are considered collectible in full due to the ability to foreclose for the nonpayment of taxes, the stable condition of State programs and the current year guarantee of federal funds.

A summary of the principal items of receivables reported on the statement of net assets follows:

#### **Governmental activities:**

Taxes	\$ 2,907,442
Accounts	55,977
Intergovernmental	86,702
Accrued interest	16,091
Total	\$ 3,066,212

Receivables have been disaggregated on the face of the basic financial statements. All receivables are expected to be collected within the subsequent year.

#### **NOTE 8 - CAPITAL ASSETS**

Capital asset activity for the fiscal year ended June 30, 2010, was as follows:

	Balance			Balance
	06/30/09	Additions	Deductions	06/30/10
Governmental activities:				
Capital assets, not being depreciated:				
Land	\$ 194,705	\$ -	\$ -	\$ 194,705
Total capital assets, not being depreciated	194,705			194,705
Capital assets, being depreciated:				
Land improvements	296,970	-	-	296,970
Buildings and improvements	30,089,946	-	=	30,089,946
Furniture and equipment	817,738	38,073	(45,486)	810,325
Vehicles	1,659,675			1,659,675
Total capital assets, being depreciated	32,864,329	38,073	(45,486)	32,856,916
Less: accumulated depreciation:				
Land improvements	(120,672)	(21,904)	-	(142,576)
Buildings and improvements	(6,736,356)	(594,873)	-	(7,331,229)
Furniture and equipment	(472,390)	(65,702)	36,929	(501,163)
Vehicles	(1,008,375)	(147,828)		(1,156,203)
Total accumulated depreciation	(8,337,793)	(830,307)	36,929	(9,131,171)
Governmental activities capital assets, net	\$ 24,721,241	\$ (792,234)	\$ (8,557)	\$ 23,920,450

## NOTES TO THE BASIC FINANCIAL STATEMENTS FOR THE FISCAL YEAR ENDED JUNE 30, 2010

#### **NOTE 8 - CAPITAL ASSETS - (Continued)**

Depreciation expense was charged to governmental functions as follows:

<u>Instruction</u> :	
Regular	\$ 438,822
Special	28,447
Vocational	10,662
Support services:	
Pupil	2,313
Instructional staff	35,770
Board of education	1,589
Administration	26,462
Fiscal	2,394
Operations and maintenance	43,710
Pupil transportation	147,981
Extracurricular activities	40,391
Food service operations	51,766
Total depreciation expense	\$ 830,307

#### **NOTE 9 - LONG-TERM OBLIGATIONS**

**A.** During the fiscal year 2010, the following changes occurred in governmental activities long-term obligations:

General obligation bonds	_	Balance 06/30/09	<u>A</u>	<u>additions</u>	<u>R</u>	eductions	 Balance 06/30/10	amounts Due in ne Year
Current interest bonds	\$	3,585,000	\$	-	\$	(310,000)	\$ 3,275,000	\$ 325,000
Capital appreciation bonds		94,618		-		-	94,618	-
Accreted interest on capital appreciation bonds		294,374		81,124			 375,498	 
Total bonds payable		3,973,992		81,124		(310,000)	 3,745,116	325,000
Other long-term obligations								
Compensated absences payable		456,964		30,029		(24,212)	 462,781	71,403
Total other long-term obligations		456,964		30,029	_	(24,212)	 462,781	71,403
Total	\$	4,430,956	\$	111,153	\$	(334,212)	\$ 4,207,897	\$ 396,403

Compensated absences will be paid from the general fund, food service fund (a nonmajor governmental fund) and Title I fund (a nonmajor governmental fund).

#### NOTES TO THE BASIC FINANCIAL STATEMENTS FOR THE FISCAL YEAR ENDED JUNE 30, 2010

#### **NOTE 9 - LONG-TERM OBLIGATIONS - (Continued)**

**B.** On December 15, 2001, the District issued general obligation bonds to provide funds for the construction and improvements to the elementary and high school and for the advance refunding of the 1992 general obligation bonds. A portion of the proceeds of the bonds were used to advance refund the 1992 general obligation bonds by purchasing U.S. Government Securities that were placed in an irrevocable trust for the purpose of generating resources for all future debt service payments of the refunded debt. The refunded bonds are not included in the District's outstanding debt since the District has satisfied its obligations through the advance refunding.

These bonds are general obligations of the District for which the full faith and credit of the District is pledged for repayment. Payments of principal and interest relating to this bond are recorded as an expenditure in the debt service fund.

This issue is comprised of both current interest bonds, par value \$5,195,000, and capital appreciation bonds, par value \$94,618. The interest rates on the current interest bonds range from 4.011% to 5.20%. The capital appreciation bonds mature on December 1, 2011 (approximate initial offering yield at maturity 5.00%) and December 1, 2012 (approximate initial offering yield at maturity 5.05%) at a redemption price equal to 100% of the principal, plus accrued interest to the redemption date. The accreted value at maturity for the capital appreciation bonds is \$685,000. A total of \$375,498 in accreted interest on the capital appreciation bonds has been included in the long term liabilities on the statement of net assets at June 30, 2010.

Interest payments on the current interest bonds are due on June 1 and December 1 of each year. The final maturity stated in the issue is December 1, 2030.

The following is a summary of the future annual requirements to maturity for general obligation bonds:

Fiscal		Current Interest Bonds						Capital	ı Bo	onds			
Year Ending,	Prin	cipal	Interest		Interest			Total		Principal	Interest		Total
2011	\$ 32	25,000	\$	155,394	\$	480,394	\$	-	\$ -	\$	-		
2012		-		147,162		147,162		50,756	284,244		335,000		
2013		-		147,162		147,162		43,862	306,138		350,000		
2014	34	45,000		139,055		484,055		-	-		-		
2015	3	60,000		122,488		482,488		-	-		-		
2016 - 2020	5'	75,000		502,115		1,077,115		_	-		-		
2021 - 2025	7	35,000		340,429		1,075,429		_	-		-		
2026 - 2030	9:	35,000		125,190		1,060,190	_	<u> </u>			_		
Total	\$ 3,2	75,000	\$	1,678,995	\$	4,953,995	\$	94,618	\$ 590,382	\$	685,000		

NOTES TO THE BASIC FINANCIAL STATEMENTS FOR THE FISCAL YEAR ENDED JUNE 30, 2010

#### **NOTE 9 - LONG-TERM OBLIGATIONS - (Continued)**

#### C. Legal Debt Margin

The Ohio Revised Code provides that voted net general obligation debt of the District shall never exceed 9% of the total assessed valuation of the District. The code further provides that unvoted indebtedness shall not exceed 1/10 of 1% of the property valuation of the District. The code additionally states that unvoted indebtedness related to energy conservation debt shall not exceed 9/10 of 1% of the property valuation of the District. The assessed valuation used in determining the District's legal debt margin has been modified by House Bill 530 which became effective March 30, 2006. In accordance with House Bill 530, the assessed valuation used in the District's legal debt margin calculation excluded tangible personal property used in business, telephone or telegraph property, interexchange telecommunications company property, and personal property owned or leased by a railroad company and used in railroad operations. The effects of these debt limitations at June 30, 2010, are a voted debt margin of \$7,894,821 (including available funds of \$763,253) and an unvoted debt margin of \$116,680.

#### **NOTE 10 - RISK MANAGEMENT**

#### A. Comprehensive

The District is exposed to various risks of loss related to torts; theft of, damage to and destruction of assets; errors and omissions; injuries to employees and natural disasters. During fiscal year 2010, the District contracted with Ohio School Plan (Hylant) for property insurance, fleet insurance and inland marine coverage. Coverages provided by Ohio School Plan (Hylant) are as follows:

Property Insurance - replacement cost (\$1,000 deductible)	\$ 43,893,544
Boiler & Machinery - (repair and replacement)	
School Board Errors and Omissions (\$2,500 deductible)	4,000,000
Employee Dishonesty Blanket (\$1,000 deductible)	25,000
Fleet Insurance	3,000,000
Comprehensive (\$1,000 deductible)	actual value
Collision (\$1,000 deductible)	actual value

General liability is protected by the Ohio School Plan (Hylant), with a \$4,000,000 annual aggregate/\$2,000,000 single occurrence limit and no deductible. The bus fleet is also covered by \$3,000,000 liability plus \$1,000,000 excess liability.

Settled claims have not exceeded this commercial coverage in any of the past three years. There has not been a significant reduction in amounts of insurance coverage from fiscal year 2009.

#### B. Workers' Compensation

The District participates in the Ohio Association of School Business Officials Workers' Compensation Group Rating Plan (GRP), an insurance purchasing pool (Note 2.A.). The intent of the GRP is to achieve the benefit of a reduced premium for the District by virtue of its grouping and representation with other participants in the GRP. Participants in the GRP are placed on tiers according to their loss history. Participants with low loss histories are rewarded with greater savings than participants with higher loss histories. Each participant pays its workers' compensation premium to the State based on the rate for its GRP tier rather than its individual rate. Participation in the GRP is limited to school districts that can meet the GRP's selection criteria. The firm of CompManagement, Inc. provides administrative, cost control and actuarial services to the GRP.

#### NOTES TO THE BASIC FINANCIAL STATEMENTS FOR THE FISCAL YEAR ENDED JUNE 30, 2010

#### **NOTE 10 - RISK MANAGEMENT - (Continued)**

#### C. Medical, Dental, and Life Insurance

The District offers a fully insured program for medical, dental and life insurance to most employees through EBS of Ohio, Lincoln DentalConnect and Lincoln Financial Services, respectively.

Premiums vary for employees depending on the terms of the union contracts.

#### **NOTE 11 - PENSION PLANS**

#### A. School Employees Retirement System

Plan Description - The District contributes to the School Employees Retirement System (SERS), a cost-sharing, multiple-employer defined benefit pension plan. SERS provides retirement, disability, survivor benefits, annual cost-of-living adjustments, and death benefits to plan members and beneficiaries. Authority to establish and amend benefits is provided by Chapter 3309 of the Ohio Revised Code. SERS issues a publicly available, stand-alone financial report that includes financial statements and required supplementary information. That report may be obtained by writing to the School Employees Retirement System, 300 East Broad Street, Suite 100, Columbus, Ohio 43215-3746. It is also posted on the SERS' Ohio website, <a href="https://www.ohsers.org">www.ohsers.org</a>, under <a href="https://www.ohsers.org">Employees/Audit Resources</a>.

Funding Policy - Plan members are required to contribute 10 percent of their annual covered salary and the District is required to contribute at an actuarially determined rate. The current District rate is 14 percent of annual covered payroll. A portion of the District's contribution is used to fund pension obligations with the remainder being used to fund health care benefits. For fiscal year 2010, 12.78 percent of annual covered salary was the portion used to fund pension obligations. The contribution requirements of plan members and employers are established and may be amended by the SERS' Retirement Board up to a statutory maximum amount of 10 percent for plan members and 14 percent for employers. Chapter 3309 of the Ohio Revised Code provides statutory authority for member and employer contributions. The District's required contributions for pension obligations to SERS for the fiscal years ended June 30, 2010, 2009 and 2008 were \$172,480, \$116,280 and \$112,979, respectively; 53.99 percent has been contributed for fiscal year 2010 and 100 percent for fiscal years 2009 and 2008.

#### B. State Teachers Retirement System of Ohio

Plan Description - The District participates in the State Teachers Retirement System of Ohio (STRS Ohio), a cost-sharing, multiple-employer public employee retirement plan. STRS Ohio provides retirement and disability benefits to members and death and survivor benefits to beneficiaries. STRS Ohio issues a stand-alone financial report that may be obtained by writing to STRS Ohio, 275 E. Broad St., Columbus, OH 43215-3771, by calling (888) 227-7877, or by visiting the STRS Ohio Web site at <a href="https://www.strsoh.org">www.strsoh.org</a>.

#### NOTES TO THE BASIC FINANCIAL STATEMENTS FOR THE FISCAL YEAR ENDED JUNE 30, 2010

#### NOTE 11 - PENSION PLANS - (Continued)

New members have a choice of three retirement plans, a Defined Benefit (DB) Plan, a Defined Contribution (DC) Plan and a Combined Plan. The DB plan offers an annual retirement allowance based on final average salary times a percentage that varies based on years of service, or an allowance based on a member's lifetime contributions and earned interest matched by STRS Ohio funds divided by an actuarially determined annuity factor. The DC Plan allows members to place all their member contributions and employer contributions equal to 10.5 percent of earned compensation into an investment account. Investment decisions are made by the member. A member is eligible to receive a retirement benefit at age 50 and termination of employment. The member may elect to receive a lifetime monthly annuity or a lump sum withdrawal. The Combined Plan offers features of both the DC Plan and the DB Plan. In the Combined Plan, member contributions are invested by the member, and employer contributions are used to fund the defined benefit payment at a reduced level from the regular DB Plan. The DB portion of the Combined Plan payment is payable to a member on or after age 60; the DC portion of the account may be taken as a lump sum or converted to a lifetime monthly annuity at age 50. Benefits are established by Chapter 3307 of the Ohio Revised Code.

A DB or Combined Plan member with five or more years credited service who becomes disabled may qualify for a disability benefit. Eligible spouses and dependents of these active members who die before retirement may qualify for survivor benefits. Members in the DC Plan who become disabled are entitled only to their account balance. If a member of the DC Plan dies before retirement benefits begin, the member's designated beneficiary is entitled to receive the member's account balance.

Funding Policy - For fiscal year 2010, plan members were required to contribute 10 percent of their annual covered salaries. The District was required to contribute 14 percent; 13 percent was the portion used to fund pension obligations. Contribution rates are established by the State Teachers Retirement Board, upon recommendations of its consulting actuary, not to exceed statutory maximum rates of 10 percent for members and 14 percent for employers. Chapter 3307 of the Ohio Revised Code provides statutory authority for member and employer contributions.

The District's required contributions for pension obligations to STRS Ohio for the fiscal years ended June 30, 2010, 2009 and 2008 were \$641,932, \$614,186 and \$573,322, respectively; 82.93 percent has been contributed for fiscal year 2010 and 100 percent for fiscal years 2009 and 2008. Contributions to the DC and Combined Plans for fiscal year 2010 were \$12,774 made by the District and \$9,125 made by the plan members.

#### C. Social Security System

Effective July 1, 1991, all employees not otherwise covered by the SERS/STRS Ohio have an option to choose Social Security or the SERS/STRS Ohio. As of June 30, 2010, certain members of the Board of Education have elected Social Security. The District's liability is 6.2 percent of wages paid.

NOTES TO THE BASIC FINANCIAL STATEMENTS FOR THE FISCAL YEAR ENDED JUNE 30, 2010

#### **NOTE 12 - POSTEMPLOYMENT BENEFITS**

#### A. School Employees Retirement System

Plan Description - The District participates in two cost-sharing, multiple employer postemployment benefit plans administered by the School Employees Retirement System (SERS) for non-certificated retirees and their beneficiaries, a Health Care Plan and a Medicare Part B Plan. The Health Care Plan includes hospitalization and physicians' fees through several types of plans including HMO's, PPO's, Medicare Advantage, and traditional indemnity plans. A prescription drug program is also available to those who elect health coverage. SERS employs two third-party administrators and a pharmacy benefit manager to manage the self-insurance and prescription drug plans, respectively. The Medicare Part B Plan reimburses Medicare Part B premiums paid by eligible retirees and beneficiaries as set forth in Chapter 3309.69 of the Ohio Revised Code. Qualified benefit recipients who pay Medicare Part B premiums may apply for and receive a monthly reimbursement from SERS. The reimbursement amount is limited by statute to the lesser of the January 1, 1999 Medicare Part B premium or the current premium. The Medicare Part B premium for calendar year 2009 was \$96.40 and SERS' reimbursement to retirees was \$45.50. Benefit provisions and the obligations to contribute are established by the System based on authority granted by State statute. The financial reports of both Plans are included in the SERS Comprehensive Annual Financial Report which is available by contacting SERS at 300 East Broad St., Suite 100, Columbus, Ohio 43215-3746. It is also posted on the SERS' Ohio website, www.ohsers.org, under Employers/Audit Resources.

Funding Policy - State statute permits SERS to fund the health care benefits through employer contributions. Each year, after the allocation for statutorily required benefits, the Retirement Board allocates the remainder of the employer contribution of 14 percent of covered payroll to the Health Care Fund. The Health Care Fund was established and is administered in accordance with Internal Revenue Code Section 105(e). For 2010, 0.46 percent of covered payroll was allocated to health care. An additional health care surcharge on employers is collected for employees earning less than an actuarially determined minimum compensation amount, pro-rated according to service credit earned. Statues provide that no employer shall pay a health care surcharge greater than 2.0 percent of that employer's SERS-covered payroll; nor may SERS collect in aggregate more than 1.5 percent of the statewide SERS-covered payroll for the health care surcharge. For fiscal year 2010, the actuarially determined amount was \$35,800.

Active members do not contribute to the postemployment benefit plans. The Retirement Board establishes the rules for the premiums paid by the retirees for health care coverage for themselves and their dependents or for their surviving beneficiaries. Premiums vary depending on the plan selected, qualified years of service, Medicare eligibility and retirement status.

The District's contributions for health care (including surcharge) for the fiscal years ended June 30, 2010, 2009, and 2008 were \$32,345, \$78,253 and \$76,165, respectively; 53.99 percent has been contributed for fiscal year 2010 and 100 percent for fiscal years 2009 and 2008.

The Retirement Board, acting with advice of the actuary, allocates a portion of the employer contribution to the Medicare B Fund. For fiscal year 2010, this actuarially required allocation was 0.76 percent of covered payroll. The District's contributions for Medicare Part B for the fiscal years ended June 30, 2010, 2009, and 2008 were \$10,257, \$9,594 and \$8,140, respectively; 53.99 percent has been contributed for fiscal year 2010 and 100 percent for fiscal years 2009 and 2008.

## NOTES TO THE BASIC FINANCIAL STATEMENTS FOR THE FISCAL YEAR ENDED JUNE 30, 2010

#### **NOTE 12 - POSTEMPLOYMENT BENEFITS - (Continued)**

#### B. State Teachers Retirement System of Ohio

Plan Description - The District contributes to the cost sharing, multiple employer defined benefit Health Plan (the "Plan") administered by the State Teachers Retirement System of Ohio (STRS Ohio) for eligible retirees who participated in the defined benefit or combined pension plans offered by STRS Ohio. Benefits include hospitalization, physicians' fees, prescription drugs and reimbursement of monthly Medicare Part B premiums. The Plan is included in the report of STRS Ohio which may be obtained by visiting <a href="https://www.strsoh.org">www.strsoh.org</a> or by calling (888) 227-7877.

Funding Policy - Ohio law authorizes STRS Ohio to offer the Plan and gives the Retirement Board authority over how much, if any, of the health care costs will be absorbed by STRS Ohio. Active employee members do not contribute to the Plan. All benefit recipients pay a monthly premium. Under Ohio law, funding for post-employment health care may be deducted from employer contributions. For 2010, STRS Ohio allocated employer contributions equal to 1 percent of covered payroll to the Health Care Stabilization Fund. The District's contributions for health care for the fiscal years ended June 30, 2010, 2009, and 2008 were \$49,379, \$47,245 and \$44,102, respectively; 82.93 percent has been contributed for fiscal year 2010 and 100 percent for fiscal years 2009 and 2008.

#### **NOTE 13 - BUDGETARY BASIS OF ACCOUNTING**

While reporting financial position, results of operations, and changes in fund balance on the basis of generally accepted accounting principles (GAAP), the budgetary basis as provided by law is based upon accounting for certain transactions on a basis of cash receipts and disbursements.

The statement of revenues, expenditures and changes in fund balance - budget and actual (non-GAAP budgetary basis) presented for the general fund is presented on the budgetary basis to provide a meaningful comparison of actual results with the budget. The major differences between the budget basis and the GAAP basis are that:

- (a) Revenues and other financing sources are recorded when received in cash (budget basis) as opposed to when susceptible to accrual (GAAP basis);
- (b) Expenditures and other financing uses are recorded when paid in cash (budget basis) as opposed to when the liability is incurred (GAAP basis);
- (c) In order to determine compliance with Ohio law, and to reserve that portion of the applicable appropriation, total outstanding encumbrances (budget basis) are recorded as the equivalent of an expenditure, as opposed to a reservation of fund balance for that portion of outstanding encumbrances not already recognized as an account payable (GAAP basis); and,
- (d) Investments are reported at fair value (GAAP basis) rather than cost (budget basis).

#### NOTES TO THE BASIC FINANCIAL STATEMENTS FOR THE FISCAL YEAR ENDED JUNE 30, 2010

#### **NOTE 13 - BUDGETARY BASIS OF ACCOUNTING - (Continued)**

The adjustments necessary to convert the results of operations for the year on the budget basis to the GAAP basis for the general fund is as follows:

#### **Net Change in Fund Balance**

g	General fund	
Budget basis	\$	606,239
Net adjustment for revenue accruals		(95,181)
Net adjustment for expenditure accruals		(47,036)
Net adjustment for other sources/uses		(35,356)
Adjustment for encumbrances		99,936
GAAP basis	\$	528,602

#### **NOTE 14 - CONTINGENCIES**

#### A. Grants

The District receives significant financial assistance from numerous federal, State and local agencies in the form of grants. The disbursement of funds received under these programs generally requires compliance with terms and conditions specified in the grant agreements and are subject to audit by the grantor agencies. Any disallowed claims resulting from such audits could become a liability of the District. However, in the opinion of management, any such disallowed claims will not have a material effect on the financial position of the District.

#### B. Litigation

The District is involved in no material litigation as either plaintiff or defendant.

#### **NOTE 15 - STATUTORY RESERVES**

The District is required by State law to set-aside certain general fund revenue amounts, as defined by statute, into various reserves. These reserves are calculated and presented on a cash basis. During the fiscal year ended June 30, 2010, the reserve activity was as follows:

	Textbooks/ Instructional <u>Materials</u>	Capital <u>Acquisition</u>	BWC Refunds
Set-aside balance as of June 30, 2009	\$ (272,197)	\$ -	\$ 32,798
Current year set-aside requirement	215,205	215,205	-
Current year offsets	-	(364,948)	_
Qualifying disbursements	(175,674)	(49,783)	
Total	\$ (232,666)	\$ (199,526)	\$ 32,798
Balance carried forward to fiscal year 2011	\$ (232,666)	\$ -	\$ 32,798

#### NOTES TO THE BASIC FINANCIAL STATEMENTS FOR THE FISCAL YEAR ENDED JUNE 30, 2010

#### **NOTE 15 - STATUTORY RESERVES - (Continued)**

Monies representing BWC refunds that were received prior to April 10, 2001, have been shown as a restricted asset and reserved fund balance in the general fund since allowable expenditures are restricted by State statute. Monies set-aside by the School Board for budget stabilization is reported as a designation of fund balance in the general fund. The balance in the budget stabilization designation at June 30, 2010, was \$621,033.

Although the District had offsets and qualifying disbursements during the year that reduced the set-aside amount below zero for the capital acquisition reserve, this extra amount may not be used to reduce the set-aside requirement for future years. The negative amount is therefore not presented as being carried forward to the next fiscal year.

The District had qualifying disbursements and offsets in textbooks/instructional materials which resulted in a negative balance. This amount is shown as a carry forward to fiscal year 2011 as it may be used to reduce set-aside requirements in future years.

In addition to the above statutory reserves, the District also received monies restricted for school bus purchases.

A schedule of the restricted assets at June 30, 2010 follows:

Amounts restricted for BWC refunds	\$ 32,798
Amounts restricted for school bus purchases	1,198
Total restricted assets	\$ 33,996

#### CRESTVIEW LOCAL SCHOOL DISTRICT

Schedule of Federal Awards Expenditures For the Year Ended June 30, 2010

Federal Grantor/Program Title	Pass Through Entity Number	CFDA Number	Receipts Recognized	Program Expenditures
U.S. Department of Agriculture Passed Through the Ohio Department of Education Nutrition Cluster:				
Cash Assistance: Breakfast Program National School Lunch Program	049429-05PU-2009 049429-LLP4-2009	10.553 10.555	\$ 34,665 183,447	\$ 34,665 183,447
Direct Program Non-Cash Assistance:				
National School Lunch Program (Food Distribution)	n/a	10.555	26,750	26,750
Total Nutrition Cluster			244,862	244,862
Total U.S. Department of Agriculture			244,862	244,862
U.S. Department of Education  Pass through Ohio Department of Education  Title I - Financial Assistance to Meet Special  Education Needs of Disadvantaged Children	n/o	04 200	110 002	117.006
Title I - ARRA Title I - FY 09	n/a 049249-CISI-2009	84.389 84.010	118,892 45,546	117,096 51,572
Title I - FY 10	049249-CISI-2010	84.010	350,128	350,128
Total Title I			514,566	518,796
Title VI - B, Special Education - Assistance to States for Education of Handicapped Children				
Title VI - B ARRA Title VI - B - FY 09	n/a 049249-6BSF-2009	84.391 84.027	115,801	114,520 6,602
Title VI - B - FY 10	049249-6BSF-2010	84.027	- 241,193	238,701
			356,994	359,823
ARRA State Fiscal Stabilization Fund (SFSF) Educ. State Grants, Recovery Act (Educ. Stabilization Act)	n/a	84.394	453,584	428,130
Drug - Free School Grant Drug - Free School Grant - FY10	049249-DRSI-2010	84.186	5,500	5,500
Title II-D Technology Title II-D FY10	049429-TJSI-2010	84.318	3,386	3,386
Title II-A Title II-A FY 09 Title II-A FY 10	049429-TRSI-2009 049429-TRSI-2010	84.367 84.367	6,742 81,115	6,949 80,943
Total Title II-A			87,857	87,892
Total U.S. Department of Education			1,421,887	1,403,527
Total Federal Expenditures			\$ 1,666,749	\$ 1,648,389

See accompanying Notes to the Schedule of Federal Awards Expenditures

#### CRESTVIEW LOCAL SCHOOL DISTRICT

#### Richland County Notes to the Schedule of Federal Awards Expenditures For the Year Ended June 30, 2010

#### 1. Significant Accounting Policies

The accompanying schedule of federal awards expenditures is a summary of the activity of the District's federal award programs. The schedule has been prepared on the cash basis of accounting. Consequently, certain revenues are recognized when received rather than when earned, and certain expenditures are recognized when paid rather than when the obligation is incurred.

#### 2. <u>Food Distribution</u>

Nonmonetary assistance is reported in the schedule at fair market value of the commodities received and disbursed. Monies are commingled with State grants. It is assumed federal monies are expended first. At June 30, 2010, the District had immaterial food commodities in inventory recorded in the Food Service Fund.

#### 3. Matching Requirements

Certain federal programs require that the District contribute non-federal funds (matching funds) to support the federally-funded programs. The expenditure of non-federal funds is not included on this schedule.

Rockefeller Building 614 West Superior Avenue #1242 Cleveland, OH 44113-1306

Office Phone - (216) 575-1630

Fax - (216) 436-2411

### Charles E. Harris & Associates, Inc.

Certified Public Accountants

## INDEPENDENT ACCOUNTANTS' REPORT ON INTERNAL CONTROL OVER FINANCIAL REPORTING AND ON COMPLIANCE AND OTHER MATTERS REQUIRED BY GOVERNMENT AUDITING STANDARDS

Crestview Local School District Richland County 1575 St. Rt. 96 Ashland, Ohio 44805

To the Board of Education:

We have audited the financial statements of the governmental activities, each major fund, and the aggregate remaining fund information of the Crestview Local School District, Richland County, (the District) as of and for the year ended June 30, 2010, which collectively comprise the District's basic financial statements and have issued our report thereon dated November 19, 2010. We conducted our audit in accordance with auditing standards generally accepted in the United States of America and the standards applicable to financial audits contained in the Comptroller General of the United States' *Government Auditing Standards*.

#### **Internal Control Over Financial Reporting**

In planning and performing our audit, we considered the District's internal control over financial reporting as a basis for designing our audit procedures for the purpose of expressing our opinions on the financial statements, but not for the purpose of opining on the effectiveness of the District's internal control over financial reporting. Accordingly, we have not opined on the effectiveness of the District's internal control over financial reporting.

A *deficiency in internal control* exists when the design or operation of a control does not allow management or employees, when performing their assigned functions, to prevent, or detect and timely correct misstatements. A *material weakness* is a deficiency, or combination of internal control deficiencies resulting in more than a reasonable possibility that a material misstatement of the District's financial statements will not be prevented, or detected and timely corrected.

Our consideration of internal control over financial reporting was for the limited purpose described in the first paragraph of this section and was not designed to identify all deficiencies in internal control over financial reporting that might be deficiencies, significant deficiencies or material weaknesses. We did not identify any deficiencies in internal control over financial reporting that we consider material weaknesses, as defined above.

#### **Compliance and Other Matters**

As part of reasonably assuring whether the District's financial statements are free of material misstatement, we tested its compliance with certain provisions of laws, regulations, contracts, and grant agreements, noncompliance with which could directly and materially affect the determination of financial statement amounts. However, providing an opinion on compliance with those provisions was not an objective of our audit and accordingly, we do not express an opinion. The results of our tests disclosed no instances of noncompliance or other matters we must report under *Government Auditing Standards*.

We intend this report solely for the information and use of management, the audit committee, the Board of Education, federal awarding agencies and pass-through entities, and others within the District. We intend it for no one other than these specified parties.

Charles E. Harris & Associates, Inc. November 19, 2010

### Charles E. Harris & Associates, Inc.

Certified Public Accountants

## INDEPENDENT ACCOUNTANTS' REPORT ON COMPLIANCE WITH REQUIREMENTS APPLICABLE TO EACH MAJOR FEDERAL PROGRAM AND ON INTERNAL CONTROL OVER COMPLIANCE REQUIRED BY OMB CIRCULAR A-133

Crestview Local School District Richland County 1575 St. Rt. 96 Ashland, Ohio 44805

To the Board of Education:

#### **Compliance**

We have audited the compliance of the Crestview Local School District (the District) with the types of compliance requirements described in the U.S. Office of Management and Budget (OMB) *Circular A-133, Compliance Supplement* that apply to each of its major federal programs for the year ended June 30, 2010. The summary of auditor's results section of the accompanying schedule of findings identifies the District's major federal programs. The District's management is responsible for complying with the requirements of laws, regulations, contracts, and grants applicable to each major federal program. Our responsibility is to express an opinion on the District's compliance based on our audit.

We conducted our audit of compliance in accordance with auditing standards generally accepted in the United States of America; the standards applicable to financial audits included in the Comptroller General of the United States' *Government Auditing Standards*; and OMB Circular A-133, *Audits of States, Local Governments, and Non-Profit Organizations*. Those standards and OMB Circular A-133 require that we plan and perform the audit to reasonably assure whether noncompliance occurred with the compliance requirements referred to above that could directly and materially affect a major federal program. An audit includes examining, on a test basis, evidence about the District's compliance with those requirements and performing other procedures we considered necessary in the circumstances. We believe our audit provides a reasonable basis for our opinion. Our audit does not provide a legal determination on the District's compliance with those requirements.

In our opinion, the Crestview Local School District complied, in all material respects, with the requirements referred to above that apply to each of its major federal programs for the year ended June 30, 2010.

#### **Internal Control Over Compliance**

The District's management is responsible for establishing and maintaining effective internal control over compliance with the requirements of laws, regulations, contracts, and grants applicable to federal programs. In planning and performing our audit, we considered the District's internal control over compliance with requirements that could directly and materially affect a major federal program in order to determine our auditing procedures for the purpose of opining on compliance in accordance with OMB Circular A-133, but not for the purpose of opining on the effectiveness of internal control over compliance. Accordingly, we have not opined on the effectiveness of the District's internal control over compliance.

A *deficiency in internal control over compliance* exists when the design or operation of a control over compliance does not allow management or employees, when performing their assigned functions, to prevent, or to timely detect and correct, noncompliance with a federal program compliance requirement. A *material weakness in internal control over compliance* is a deficiency, or combination of deficiencies, in internal control over compliance, such that there is a reasonable possibility that material noncompliance with a federal program compliance requirement will not be prevented, or timely detected and corrected.

Our consideration of internal control over compliance was for the limited purpose described in the first paragraph of this section and would not necessarily identify all deficiencies in internal control over compliance that might be deficiencies, significant deficiencies or material weaknesses. We did not identify any deficiencies in internal control over compliance that we consider to be material weaknesses, as defined above.

We intend this report solely for the information and use of the audit committee, management, the Board of Education, federal awarding agencies and pass-through entities. It is not intended for anyone other than these specified parties.

#### CHARLES E. HARRIS & ASSOCIATES, INC.

November 19, 2010

## SCHEDULE OF FINDINGS OMB CIRCULAR A-133 SECTION .505

#### CRESTVIEW LOCAL SCHOOL DISTRICT RICHLAND COUNTY June 30, 2010

#### 1. SUMMARY OF AUDITOR'S RESULTS

(d)(1)(i)	Type of Financial Statement Opinion	Unqualified
(d)(1)(ii)	Were there any material control weaknesses reported at the financial statement level (GAGAS)?	No
(d)(1)(ii)	Were there any other significant deficiencies reported at the financial statement level (GAGAS)?	No
(d)(1)(iii)	Was there any reported material non-compliance at the financial statement level (GAGAS)?	No
(d)(1)(iv)	Were there any material internal control weaknesses reported for major federal programs?	No
(d)(1)(iv)	Were there any other significant deficiencies reported for major federal programs?	No
(d)(1)(v)	Type of Major Programs' Compliance Opinion	Unqualified
(d)(1)(vi)	Are there any reportable findings under Section .510	No
(d)(1)(vii)	Major Programs:	Special Education: IDEA-B 84.027 Special Education - ARRA 84.391 Title I 84.010, Title I ARRA 84.389 SFSF 84.394
(d)(1)(viii)	Programs	Type A: > \$300,000 Type B: all others
(d)(1)(ix)	Low Risk Auditee?	Yes

## SCHEDULE OF FINDINGS - (continued) OMB CIRCULAR A-133 SECTION .505

#### CRESTVIEW LOCAL SCHOOL DISTRICT RICHLAND COUNTY June 30, 2010

## 2. FINDINGS RELATED TO THE FINANCIAL STATEMENTS REQUIRED TO BE REPORTED IN ACCORDANCE WITH GAGAS

None.		
	3. FINDINGS FOR FEDERAL AWARDS	
None.		

#### CRESTVIEW LOCAL SCHOOL DISTRICT RICHLAND COUNTY For the Year Ended June 30, 2010

#### **SCHEDULE OF PRIOR AUDIT FINDINGS**

The audit report, for the year ending June 30, 2009 reported no material citations or recommendations.





# Mary Taylor, CPA Auditor of State

#### **CRESTVIEW LOCAL SCHOOL DISTRICT**

#### **RICHLAND COUNTY**

#### **CLERK'S CERTIFICATION**

This is a true and correct copy of the report which is required to be filed in the Office of the Auditor of State pursuant to Section 117.26, Revised Code, and which is filed in Columbus, Ohio.

**CLERK OF THE BUREAU** 

Susan Babbitt

CERTIFIED JANUARY 4, 2011