HURON-ERIE SCHOOL EMPLOYEE INSURANCE ASSOCIATION

FINANCIAL STATEMENTS

YEAR ENDED JUNE 30, 2010



Board of Trustees Huron-Erie School Employee Insurance Association 2900 Columbus Avenue Sandusky, Ohio 44870

We have reviewed the *Independent Auditors' Report* of the Huron-Erie School Employee Insurance Association, Erie County, prepared by Weber O'Brien Ltd., for the audit period July 1, 2009 through June 30, 2010. Based upon this review, we have accepted these reports in lieu of the audit required by Section 117.11, Revised Code. The Auditor of State did not audit the accompanying financial statements and, accordingly, we are unable to express, and do not express an opinion on them.

Our review was made in reference to the applicable sections of legislative criteria, as reflected by the Ohio Constitution, and the Revised Code, policies, procedures and guidelines of the Auditor of State, regulations and grant requirements. The Huron-Erie School Employee Insurance Association is responsible for compliance with these laws and regulations.

Dave Yost Auditor of State

March 29, 2011



HURON-ERIE SCHOOL EMPLOYEE INSURANCE ASSOCIATION

TABLE OF CONTENTS

Independent Auditors' Report	1 – 2
Management's Discussion and Analysis	3 - 6
Statement of Net Assets	7
Statement of Revenues, Expenses, and Changes in Net Assets	8
Statement of Cash Flows	9
Notes to the Basic Financial Statements	10 - 16
Independent Auditors' Report on Internal Control Over Financial Reporting and on Compliance and Other Matters Based on an Audit of Financial Statements Performed in Accordance with Government Auditing Standards	17 - 18
Auditing Standards	1/ - 10



INDEPENDENT AUDITORS' REPORT

Board of Trustees Huron-Erie School Employee Insurance Association 2900 Columbus Avenue Sandusky, Ohio 44870

We have audited the accompanying financial statements of Huron-Erie School Employee Insurance Association (the "Association") as of and for the year ended June 30, 2010, which collectively comprise the Association's basic financial statements as listed in the table of contents. These financial statements are the responsibility of the Association's management. Our responsibility is to express an opinion on these financial statements based on our audit.

We conducted our audit in accordance with auditing standards generally accepted in the United States and the standards applicable to financial audits contained in *Government Auditing Standards*, issued by the Comptroller General of the United States. Those standards require that we plan and perform the audit to obtain reasonable assurance about whether the financial statements are free of material misstatement. An audit includes consideration of internal control over financial reporting as a basis for designing audit procedures that are appropriate in the circumstances, but not for the purpose of expressing an opinion on the effectiveness of the Association's internal control over financial reporting. Accordingly, we express no such opinion. An audit also includes examining, on a test basis, evidence supporting the amounts and disclosures in the financial statements, assessing the accounting principles used and the significant estimates made by management, as well as evaluating the overall financial statement presentation. We believe that our audit provides a reasonable basis for our opinion.

In our opinion, the financial statements referred to above present fairly, in all material respects, the financial position of Huron-Erie School Employee Insurance Association as of June 30, 2010, and the changes in its financial position and cash flows for the year then ended in conformity with accounting principles generally accepted in the United States.

The Association has not presented the required supplementary information on revenue and claims development that accounting principles generally accepted in the United States has determined is necessary to supplement, although not required to be part of, the basic financial statements.

In accordance with *Government Auditing Standards*, we have also issued our report dated February 17, 2011, on our consideration of Huron-Erie School Employee Insurance Association's internal control over financial reporting and on our tests of its compliance with certain provisions of laws, regulations, contracts, and grant agreements and other matters. The purpose of that report is to describe the scope of our testing of internal

Board of Trustees Huron-Erie School Employee Insurance Association Page 2

Weber OBrine Utd

control over financial reporting and compliance and the results of that testing, and not to provide an opinion on the internal control over financial reporting or on compliance. That report is an integral part of an audit performed in accordance with *Government Auditing Standards* and should be considered in assessing the results of our audit.

The management's discussion and analysis on pages 3 through 6 is not a required part of the basic financial statements but is supplementary information required by accounting principles generally accepted in the United States. We have applied certain limited procedures, which consisted principally of inquiries of management regarding the methods of measurement and presentation of the required supplementary information. However, we did not audit the information and express no opinion on it.

February 17, 2011

MANAGEMENT'S DISCUSSION AND ANALYSIS FOR THE FISCAL YEAR ENDED JUNE 30, 2010

The management's discussion and analysis of the Huron-Erie School Employee Insurance Association's (the "Association") financial performance provides an overall review of the Association's financial activities for the fiscal year ended June 30, 2010. The intent of this discussion and analysis is to look at the Association's financial performance as a whole; readers should also review the basic financial statements and the notes to the basic financial statements to enhance their understanding of the Association's financial performance.

Financial Highlights

Key financial highlights for 2010 are as follows:

- In total, net assets were \$14,873,499 at June 30, 2010. This represents an increase of \$1,921,245 or 14.83% over fiscal year 2009.
- The Association had operating revenues of \$22,699,038 and operating expenses of \$20,920,798 for fiscal year 2010. The Association had \$143,005 in interest revenue. This figure includes interest earned plus any changes in the fair market value of investments held by the Association. Operating income and the change in net assets for the fiscal year was \$1,778,240 and \$1,921,245, respectively.

Using the Basic Financial Statements

This annual report consists of a series of financial statements and notes to those statements. These statements are organized so the reader can understand the Association's financial activities. The statement of net assets and statement of revenues, expenses, and changes in net assets provide information about the activities of the Association, including all short-term and long-term financial resources and obligations.

Reporting the Association's Financial Activities

Statement of Net Assets, Statement of Revenues, Expenses, and Changes in Net Assets and the Statement of Cash Flows

These documents look at all financial transactions and ask the question, "How did we do financially during fiscal 2010?" The statement of net assets and the statement of revenues, expenses, and changes in net assets answer this question. These statements include all assets, liabilities, revenues and expenses using the accrual basis of accounting similar to the accounting used by most private-sector companies. This basis of accounting will take into account all of the current year's revenues and expenses regardless of when cash is received or paid.

The statement of net assets and the statement of revenues, expenses and changes in net assets report the Association's net assets and changes in those assets. This change in net assets is important because it tells the reader that, for the Association as a whole, the financial position of the Association has improved or diminished. The causes of this change may be the result of many factors, some financial, some not. The Association's statement of net assets and statement of revenues, expenses, and changes in net assets can be found on pages 7-8 of this report. The statement of cash flows provides information about how the Association finances and meets the cash flow needs of its operations. The statement of cash flows can be found on page 9 of this report.

MANAGEMENT'S DISCUSSION AND ANALYSIS FOR THE FISCAL YEAR ENDED JUNE 30, 2010

Notes to the Basic Financial Statements

The notes provide additional information that is essential to a full understanding of the data provided in the financial statements. These notes to the basic financial statements can be found on pages 10-16 of this report.

The table below provides a summary of the Association's net assets for 2010 and 2009.

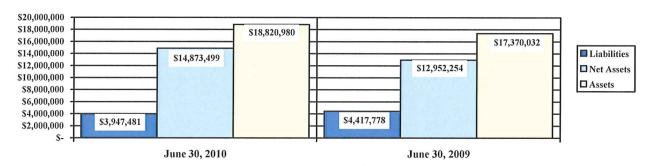
Net Assets

	2010	2009
Current Assets:		
Cash	\$ 3,508,737	\$ 931,428
Investments	15,230,730	16,366,452
Receivables:		
Accounts	57,224	23,289
Accrued interest	21,212	42,616
Prepayments	3,077	6,247
T-4-1	10.020.000	17 270 022
Total current assets	18,820,980	17,370,032
Current Liabilities:		
Accounts payable	5,000	2,179
Unearned revenue	691,481	,
		693,699
Benefit obligations	3,251,000	3,721,900
Total current liabilities	3,947,481	4,417,778
Net Assets:		
Unrestricted	\$ 14,873,499	\$ 12,952,254

Net assets increased by \$1,921,245 primarily due to participant contribution revenue exceeding claims expenses of the current year by approximately \$2.83 million. The benefit obligations liability decreased \$470,900 based upon the report of the Associations independent actuary.

The chart below shows a breakdown of the Association's assets, liabilities and net assets for 2010 versus 2009:

Net Assets



The table below shows the changes in net assets for fiscal year 2010 and 2009.

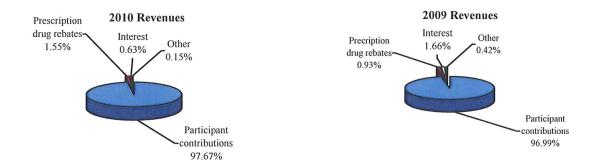
MANAGEMENT'S DISCUSSION AND ANALYSIS FOR THE FISCAL YEAR ENDED JUNE 30, 2010

Change in Net Assets


	2010	2009
Revenues:		
Participant contributions	\$ 22,309,077	\$ 22,524,544
Prescription drug rebates	355,819	216,994
Investment income	143,005	386,110
Other	34,142	97,022
Total revenue	22,842,043	23,224,670
Expenses:		
Claims	19,483,005	18,271,253
Third party administration fees	790,092	1,093,992
Insurance premiums	513,308	378,916
Professional fees	119,979	45,678
Miscellaneous	14,414	12,504
Total expenses	20,920,798	19,802,343
Change in net assets	1,921,245	3,422,327
Net assets at beginning of year	12,952,254	9,529,927
Net assets at end of year	\$ 14,873,499	\$ 12,952,254

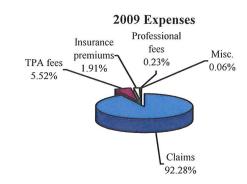
During 2010, the Association saw an increase in claims expenses paid. Other revenue consists primarily of subrogation revenue received by the Association during fiscal year 2010. Third party administration fees decreased 28% in 2010 due primarily to the Association switching consultants during the year and therefore did not have a full year of services provided and administration fees were reduced based on a contract renewal with a third party administrator. Insurance premiums increased 36% due to an increase in rates for specific stop loss coverage and the Association receiving a refund in 2009 from a third party administrator for incorrect billings.

The charts below reflect the percentage of the revenues and expenses in 2010 versus 2009:



MANAGEMENT'S DISCUSSION AND ANALYSIS FOR THE FISCAL YEAR ENDED JUNE 30, 2010





Debt Administration

The Association had no debt obligations outstanding at June 30, 2010.

Current Financial Related Activities

The Association developed and approved three "ideal" plans that all districts were encouraged to negotiate to. Under these plans, member districts will receive uniform benefits and health plan arrangements. Language was also developed for Working Spouse restrictions that require spouses of covered employees to elect at least "single" coverage from their place of employment in order to be eligible to be covered as secondary under the Association's plan. As an incentive, districts that have the Association's Working Spouse Language will be given a 10% reduction in premiums for their health/prescription coverage. The Association expects to see cost savings as a result of these changes and expects to be able to market their services better to insurance carriers.

Contacting the Associations's Financial Management

This financial report is designed to provide our citizens, taxpayers, investors and creditors with a general overview of the Association's finances and to show the Association's accountability for the money it receives. If you have questions about this report or need additional financial information contact Ms. Betty Schwiefert, Treasurer, North Point ESC, 2900 Columbus Avenue, Sandusky, Ohio 44870 or by calling (419) 625-6274.

STATEMENT OF NET ASSETS JUNE 30, 2010

Current Assets:		
Cash	\$	3,508,737
Investments		15,230,730
Receivables:		
Accounts		57,224
Accrued interest		21,212
Prepayments		3,077
,		
Total current assets		18,820,980
	-	-
Current Liabilities:		
Accounts payable		5,000
Unearned revenue		691,481
Benefit obligations		3,251,000
Total current liabilities		3,947,481
Net Assets:		
Unrestricted		14,873,499
Total net assets	\$	14,873,499

THE NOTES TO THE BASIC FINANCIAL STATEMENTS ARE AN INTEGRAL PART OF THIS STATEMENT

STATEMENT OF REVENUES, EXPENSES, AND CHANGES IN NET ASSETS FOR THE FISCAL YEAR ENDED JUNE 30, 2010

Operating revenues:		
Participant contributions	\$	22,309,077
Prescription drug rebates		355,819
Other	-	34,142
Total operating revenues		22,699,038
Operating expenses:		
Claims		19,483,005
Third party administration fees		790,092
Insurance premiums		513,308
Professional fees		119,979
Miscellaneous		14,414
Total operating expenses		20,920,798
Operating income		1,778,240
Nonoperating revenues:		
Investment income		143,005
Total nonoperating revenues	-	143,005
Change in net assets		1,921,245
Net assets, July 1		12,952,254
Net assets, June 30	\$	14,873,499

THE NOTES TO THE BASIC FINANCIAL STATEMENTS ARE AN INTEGRAL PART OF THIS STATEMENT

STATEMENT OF CASH FLOWS FOR THE FISCAL YEAR ENDED JUNE 30, 2010

Cash flows from operating activities:		
Cash received from participants	\$	22,288,714
Cash received from prescription drug rebates		352,441
Cash received from other operations		21,730
Cash payments for claims		(19,953,905)
Cash payments for third party administration fees		(787,271)
Cash payments for insurance premiums		(513,308)
Cash payments for professional fees		(116,809)
Cash payments for miscellaneous		(14,414)
Net cash provided by operating activities		1,277,178
Cash flows from investing activities:		
Investments purchased		(15,230,730)
Investments sold		16,331,265
Interest and dividends received	1	199,596
Net cash provided by investing activities		1,300,131
Net increase in cash		2,577,309
Cash, July 1		931,428
Cash, June 30	\$	3,508,737
Reconciliation of operating income to		
net cash provided by operating activities:		
Operating income	\$	1,778,240
Changes in assets and liabilities:		
(Increase) in accounts receivable		(33,935)
Decrease in prepayments		3,170
Increase in accounts payable		2,821
Decrease in unearned revenue		(2,218)
Decrease in benefit obligations		(470,900)
Net cash provided by operating activities	\$	1,277,178

THE NOTES TO THE BASIC FINANCIAL STATEMENTS ARE AN INTEGRAL PART OF THIS STATEMENT

NOTES TO THE BASIC FINANCIAL STATEMENTS FOR THE FISCAL YEAR ENDED JUNE 30, 2010

NOTE 1 - DESCRIPTION OF THE ENTITY

The Huron-Erie School Employee Insurance Association (the "Association") is a shared public entity risk pool created on January 30, 1982 for the purpose of providing medical, dental and prescription drug insurance benefits for employees, and their dependents or designated beneficiaries, of the participating member districts in Erie and Huron Counties. The participating employers make contributions to the Association sufficient to cover substantially all costs of the Association. The Association is an approved tax-exempt organization under Section 501(c)(3) of the Internal Revenue Code. Management is not aware of any course of action or series of events that have occurred that might adversely affect the Association's tax-exempt status.

Each of the thirteen participating member districts is represented on the Board of Trustees of the Association (the "Board") by their respective superintendent or a designate of their superintendent. The Board is authorized to pay reasonable compensation and necessary expenses incurred in the performance of services as consistent with the purpose of the Association, including for the payments of benefits, stop loss insurance premiums and other administrative expenses.

The Association may be terminated at any time by a two-thirds vote of the majority of the member districts of the Association pursuant to relevant laws and regulations. Any assets of the Association remaining after payment of all obligations shall be distributed to the member districts in a manner consistent with the purpose for which the Association was established, according to their proportionate share of contributions paid during the previous plan year.

The Association incurs premiums for specific and aggregate stop loss insurance. The specific stop loss limit of \$300,000 represents the maximum amount of claims to be paid annually by the Association per participant. The aggregate attachment point is based on a contract rate times the number of covered employees and their dependents. Effective July 1, 2010, the Association discontinued the aggregate stop loss coverage.

The Association has contracted with a third-party administrator to act as its agent for the payment of plan benefits, selection of reinsurance coverage, and provision of certain administrative services, and is compensated for these services.

The North Point Educational Service Center (the "ESC") serves as fiscal agent for the Association. The Fiscal Agent is responsible for administering the financial transactions of the Association. The Fiscal Agent carries out other responsibilities as approved by the Board and agreed to by the Fiscal Agent. The Treasurer of the Fiscal Agent is the Treasurer of the Association. The Fiscal Agent is reimbursed for such costs incurred by it in carrying out its responsibilities as may be approved by the Board. The Fiscal Agent maintains the Association's funds as a custodial fund and separate from all other funds of the Fiscal Agent.

NOTE 2 - SUMMARY OF SIGNIFICANT ACCOUNTING POLICIES

The basic financial statements of the Association have been prepared in conformity with accounting principles generally accepted in the United States of America (GAAP) as applied to governmental units. The Governmental Accounting Standards Board (GASB) is the accepted standard-setting body for establishing governmental accounting and financial reporting principles. The Association also applies Financial Accounting Standards Board (FASB) guidance issued on or before November 30, 1989, provided they do not conflict with or contradict GASB pronouncements. The Association also has the option to apply FASB Statements and Interpretations issued after November 30, 1989, subject to this same limitation. The Association has elected not to apply this FASB guidance.

NOTES TO THE BASIC FINANCIAL STATEMENTS, CONTINUED FOR THE FISCAL YEAR ENDED JUNE 30, 2010

NOTE 2 - SUMMARY OF SIGNIFICANT ACCOUNTING POLICIES - (Continued)

The Association's significant accounting policies are described below.

A. Reporting Entity

The reporting entity has been defined in accordance with GASB Statement No. 14, "The Financial Reporting Entity" as amended by GASB Statement No. 39 "Determining Whether Certain Organizations Are Component Units". The reporting entity is composed of the primary government, component units and other organizations that are included to ensure that the basic financial statements of the Association are not misleading. On this basis, no governmental organizations other than the Association itself are included in the financial reporting entity. The primary government consists of all funds, departments and agencies that are not legally separate from the Association. For the Association, this consists of a single enterprise fund.

Component units are legally separate organizations for which the Association is financially accountable. The Association is financially accountable for an organization if the Association appoints a voting majority of the organization's governing board and (1) the Association is able to significantly influence the programs or services performed or provided by the organization; or (2) the Association is legally entitled to or can otherwise access the organization's resources; or (3) the Association is legally obligated or has otherwise assumed the responsibility to finance the deficits of, or provide financial support to, the organization; or (4) the Association is obligated for the debt of the organization. Component units may also include organizations that are fiscally dependent on the Association in that the Association approves the budget, the issuance of debt or the levying of taxes. Certain organizations are also included as component units if the nature and significance of the relationship between the primary government and the organization is such that exclusion by the primary government would render the primary governments financial statements incomplete or misleading. Based upon the application of these criteria, the Association has no component units. The basic financial statements of the reporting entity include only those of the Association (the primary government).

B. Fund Accounting

The Association maintains its accounting records in accordance with the principles of fund accounting. Fund accounting is a concept developed to meet the needs of government entities in which legal or other restraints require the recording of specific receipts and disbursements. The Association uses an enterprise fund to account for operations (a) that are financed and operated in a manner similar to private business enterprises, where the intent of the governing body is that the costs of providing goods or services to the general public on a continuing basis be financed or recovered primarily through user charges; or (b) where the governing body has decided that periodic determination of revenues earned, expenses incurred, and/or net income is appropriate for public policy, management control, accountability or other purposes.

C. Basis of Accounting/Measurement Focus

Basis of accounting refers to when revenues and expenses are recognized in the accounts and reported in the financial statements. Basis of accounting relates to the timing of the measurements made, regardless of the measurement focus applied.

NOTES TO THE BASIC FINANCIAL STATEMENTS, CONTINUED FOR THE FISCAL YEAR ENDED JUNE 30, 2010

NOTE 2 - SUMMARY OF SIGNIFICANT ACCOUNTING POLICIES - (Continued)

For financial statement presentation purposes, the Association utilizes the accrual basis of accounting. Under this method of accounting, revenues are recognized when they are earned and expenses are recognized when the liability is incurred.

The Association's activities are accounted for on a flow of economic resources measurement focus. With this measurement focus, all assets and all liabilities associated with the Association's operations are included on the statement of net assets. The statement of revenues, expenses, and changes in net assets presents increases (i.e., revenues) and decreases (i.e., expenses) in net total assets.

The Association distinguishes operating revenues and expenses from nonoperating items. Operating revenues and expenses generally result from participants' contributions for insurance coverage. Operating expenses for the Association include the payment of claims, carrier stop loss premiums and administrative and other fees. All revenues and expenses not meeting this definition are reported as nonoperating revenues and expenses.

D. Cash and Investments

The ESC, as the Association's current Fiscal Agent, maintains the Association's financial activity on the Educational Service Center's books under a specific fund designated for Association activity.

The Treasurer of the Association, who also serves as Treasurer of the Fiscal Agent, purchases specific investments and maintains a separate checking account for the Association.

During 2010, investments of the Association were limited to nonnegotiable certificates of deposit, federal agency securities, and investments in the State Treasury Asset Reserve of Ohio (STAR Ohio). Except for nonparticipating investment contracts, investments are reported at fair value, which is based on quoted market prices. Nonparticipating investment contracts, such as nonnegotiable certificates of deposit, are reported at cost.

STAR Ohio is an investment pool managed by the State Treasurer's Office, which allows governments within the state to pool their funds for investment purposes. STAR Ohio is not registered with the SEC as an investment company, but does operate in a manner consistent with Rule 2a7 of the Investment Company Act of 1940. Investments in STAR Ohio are valued at STAR Ohio's shares price which is the price the investment could be sold for on June 30, 2010.

For purposes of the statement of net assets and the statement of cash flows, investments of the Association with original maturities of three months or less at the time they are purchased are considered to be cash equivalents. Investments with an initial maturity of more than three months are reported as investments. In addition, the Associations policy is to treat all of its short-term, highly liquid investments (such as STAR Ohio) as investments and not as cash equivalents.

An analysis of the Association's cash and investments at fiscal year end is provided in Note 3.

E. Budgetary Process

The member school districts of the Association are required by Ohio law to adopt an annual budget. The Association itself is not required to follow the budgetary process and, therefore, no budgetary information is provided in these basic financial statements.

NOTES TO THE BASIC FINANCIAL STATEMENTS, CONTINUED FOR THE FISCAL YEAR ENDED JUNE 30, 2010

NOTE 2 - SUMMARY OF SIGNIFICANT ACCOUNTING POLICIES - (Continued)

F. Prepayments

Payments made to vendors for services that will benefit periods beyond June 30, 2010, are recorded as prepaid items using the consumption method. A current asset for the prepaid amounts is recorded at the time of the payment by the Association and the expense is recorded when used. The Association has prepaid items of \$3,077 at June 30, 2010.

G. Deferred Revenues

Deferred revenues represent premiums paid in advance by Association members at June 30, 2010. The premiums will be recognized as revenue in the month to which they pertain.

H. Net Assets

Net assets represent the difference between assets and liabilities. Net assets are reported as restricted when there are limitations imposed on their use, either through enabling legislation or through external restrictions imposed by creditors, grantors or laws or regulations of other governments. The Association had no restricted net assets at June 30, 2010.

I. Estimates

The preparation of the basic financial statements in conformity with GAAP requires management to make estimates and assumptions that affect the amounts reported in the basic financial statements and accompanying notes. Actual results may differ from those estimates.

J. Extraordinary and Special Items

Extraordinary items are transactions or events that are both unusual in nature and infrequent in occurrence. Special items are transactions or events that are within the control of the Board of Trustees and that are either unusual in nature or infrequent in occurrence. Neither type of transaction occurred during fiscal year 2010.

NOTE 3 - CASH AND INVESTMENTS

In accordance with the Constitution of the Association, the investment of the Association funds shall be subject to the laws of the State of Ohio concerning the investment and management of public funds, particularly Chapter 135 of the Ohio Revised Code, and are the responsibility of the Fiscal Agent. The following disclosures relate to the deposits and investments of the Association.

A. Deposits with Financial Institutions

At June 30, 2010, the carrying amount of all Association deposits was \$15,067,221. Based on the criteria described in GASB Statement No. 40, "<u>Deposits and Investment Risk Disclosures</u>", as of June 30, 2010, \$4,296,645 of the Association's bank balance of \$14,843,877 was exposed to custodial risk as discussed below, while \$10,547,232 was covered by the Federal Deposit Insurance Corporation (FDIC).

NOTES TO THE BASIC FINANCIAL STATEMENTS, CONTINUED FOR THE FISCAL YEAR ENDED JUNE 30, 2010

NOTE 3 - CASH AND INVESTMENTS - (Continued)

Custodial credit risk is the risk that, in the event of bank failure, the Association's deposits may not be returned. All deposits are collateralized with eligible securities in amounts equal to at least 105% of the carrying value of the deposits. Such collateral, as permitted by the Ohio Revised Code, is held in single financial institution collateral pools at Federal Reserve Banks, or at member banks of the federal reserve system, in the name of the respective depository bank and pledged as a pool of collateral against all of the public deposits it holds or as specific collateral held at the Federal Reserve Bank in the name of the Association. The Association has no deposit policy for custodial credit risk beyond the requirements of State statute. Although the securities were held by the pledging institutions' trust department and all statutory requirements for the deposit of money had been followed, noncompliance with federal requirements could potentially subject the District to a successful claim by the FDIC.

B. Investments

As of June 30, 2010, the Association had the following investments and maturities:

		Investment Maturitiies		
Investment type	Fair Value	6 months or less	7 to 12 Months	13 to 18 Months
FHLB Bonds STAR Ohio	\$ 500,760 3,171,486	\$ - 3,171,486	\$ - 	\$ 500,760
	\$ 3,672,246	\$ 3,171,486	\$ -	\$ 500,760

The weighted average maturity of investments is .20 years.

Interest Rate Risk: As a means of limiting its exposure to fair value losses arising from rising interest rates and according to State law, the Association's investment policy limits investment portfolio maturities to five years or less.

Credit Risk: The Association's investments in federal agency securities were rated AAA and Aaa by Standard & Poor's and Moody's Investor Services, respectively. Standard & Poor's has assigned STAR Ohio an AAAm money market rating. STAR Ohio must maintain the highest letter or numerical rating provided by at least one nationally recognized rating service. The Association's investment policy does not specifically address credit risk beyond requiring the Association to only invest in securities authorized by State statute.

Custodial Credit Risk: For an investment, custodial credit risk is the risk that, in the event of the failure of the counterparty, the Association will not be able to recover the value of its investments or collateral securities that are in the possession of an outside party. The federal agency securities are exposed to custodial credit risk in that they are uninsured, unregistered and held by the counterparty's trust department or agent but not in the Association's name. The Association has no investment policy dealing with investment custodial risk beyond the requirement in State statute that prohibits payment for investments prior to the delivery of the securities representing such investments to the Treasurer or qualified trustee.

NOTES TO THE BASIC FINANCIAL STATEMENTS, CONTINUED FOR THE FISCAL YEAR ENDED JUNE 30, 2010

NOTE 3 - CASH AND INVESTMENTS - (Continued)

Concentration of Credit Risk: The Association places no limit on the amount that may be invested in any one issuer. The following table includes the percentage of each investment type held by the Association at June 30, 2010:

Investment type	_1	Fair Value	
FHLB Bonds STAR Ohio	\$	500,760 3,171,486	13.64 86.36
	\$	3,672,246	100.00

Investment income consisted of the following for the year ended June 30, 2010:

Net unrealized and realized	
gain on investments	\$ 723
Interest and dividends	 142,282
Total	\$ 143,005

NOTE 4 - BENEFIT OBLIGATIONS

GASB Statement No. 10, "Accounting and Financial Reporting for Risk Financing and Related Insurance Issues", and GASB Statement No. 30, "Risk Financing Omnibus - an amendment of GASB Statement No. 10", establish accounting and financial reporting standards for insurance related activities of State and local governmental entities, and requires that actuarial techniques be utilized to estimate any claims' liabilities, including those for claims incurred but not reported. The Association has recorded benefit obligations as of June 30, 2010 totaling \$3,251,000, which includes reported claims not yet paid, claims incurred but not reported and an allowance for claim settlement expenses on these estimated unpaid claims. The claims liability is based on the estimated ultimate cost of settling the claims, including the effects of inflation and other societal and economical factors. This amount is actuarially determined using historical trends in lag between the date a claim is incurred and paid.

Changes in claims activity by plan for the past two fiscal years are as follows:

	Beginning	Claims	Claims	Ending
Fiscal Year	Balance	Incurred	Payments	Balance
2010 2009	\$ 3,721,900 3,885,900	\$ 19,483,005 18,261,428	\$ (19,953,905) (18,425,428)	\$ 3,251,000 3,721,900

NOTE 5 - TAX STATUS

The trust established under the Association to hold plan assets is qualified pursuant to the appropriate section of the Internal Revenue Code as a tax exempt organization. The Association has obtained a favorable determination from the Internal Revenue Service and the Association believes that the plan continues to qualify and operate as designated.

NOTES TO THE BASIC FINANCIAL STATEMENTS, CONTINUED FOR THE FISCAL YEAR ENDED JUNE 30, 2010

NOTE 6 - LITIGATION

The Association is not party to any litigation.

NOTE 7 - RECEIVABLES

Receivables at June 30, 2010 consisted of accounts and accrued interest of investments of the Association. These receivables are considered collectible in full and are expected to be collected in the subsequent year. The amount of accounts and accrued interest receivable at June 30, 2010 were \$57,224 and \$21,212, respectively. There were no receivables due from reinsurers for reinsurance claims at June 30, 2010.

NOTE 8 - ACCOUNTABILITY AND COMPLIANCE

Change in Accounting Principles

For fiscal year 2010, the Association has implemented GASB Statement No. 53, "<u>Accounting and Financial Reporting for Derivative Instruments</u>" and GASB Statement No. 58, "<u>Accounting and Financial Reporting for Chapter 9 Bankruptcies</u>".

GASB Statement No. 53 addresses the recognition, measurement, and disclosure of information regarding derivative instruments entered into by state and local governments. Derivative instruments are financial arrangements used by governments to manage specific risks or to make investments. Common types of derivative instruments include interest rate and commodity swaps, interest rate locks, options, swaptions, forward contracts, and futures contracts. The implementation of GASB Statement No. 53 did not have an effect on the financial statements of the Association.

GASB Statement No. 58 establishes accounting and financial reporting guidance for governments that have petitioned for protection from creditors by filing for bankruptcy under Chapter 9 of the United States Bankruptcy Code. GASB Statement No. 58 requires governments to remeasure liabilities that are adjusted in bankruptcy when the bankruptcy court confirms a new payment plan. The implementation of GASB Statement No. 58 did not have an effect on the financial statements of the Association.

NOTE 9 - RELATED PARTY TRANSACTION

The Fiscal Agent of the Association is a member district of the Association. The Fiscal Agent is responsible for administering the financial transactions of the Association and is compensated for these services. The total amount paid to the Fiscal Agent for the services provided for the year ended June 30, 2010 was \$30,799.



INDEPENDENT AUDITORS' REPORT ON INTERNAL CONTROL OVER FINANCIAL REPORTING AND ON COMPLIANCE AND OTHER MATTERS BASED ON AN AUDIT OF FINANCIAL STATEMENTS PERFORMED IN ACCORDANCE WITH GOVERNMENT AUDITING STANDARDS

Board of Trustees Huron-Erie School Employee Insurance Association 2900 Columbus Avenue Sandusky, Ohio 44870

We have audited the financial statements of Huron-Erie School Employee Insurance Association (the "Association") as of and for the year ended June 30, 2010, and have issued our report thereon dated February 17, 2011. We conducted our audit in accordance with auditing standards generally accepted in the United States and the standards applicable to financial audits contained in *Government Auditing Standards*, issued by the Comptroller General of the United States.

Internal Control Over Financial Reporting

In planning and performing our audit, we considered the Association's internal control over financial reporting as a basis for designing our auditing procedures for the purpose of expressing our opinion on the financial statements, but not for the purpose of expressing an opinion on the effectiveness of the Association's internal control over financial reporting. Accordingly, we do not express an opinion on the effectiveness of the Association's internal control over financial reporting.

A deficiency in internal control exists when the design or operation of a control does not allow management or employees, in the normal course of performing their assigned functions, to prevent, or detect and correct misstatements on a timely basis. A material weakness is a deficiency, or a combination of deficiencies, in internal control such that there is a reasonable possibility that a material misstatement of the entity's financial statements will not be prevented, or detected and corrected on a timely basis.

Our consideration of internal control over financial reporting was for the limited purpose described in the first paragraph of this section and was not designed to identify all deficiencies in internal control over financial reporting that might be deficiencies, significant deficiencies, or material weaknesses. We did not identify any deficiencies in internal control over financial reporting that we consider to be material weaknesses, as defined above.

Board of Trustees Huron-Erie School Employee Insurance Association Page 2

Compliance and Other Matters

As part of obtaining reasonable assurance about whether the Association's financial statements are free of material misstatement, we performed tests of its compliance with certain provisions of laws, regulations, contracts, and grant agreements, noncompliance with which could have a direct and material effect on the determination of financial statement amounts. However, providing an opinion on compliance with those provisions was not an objective of our audit, and accordingly, we do not express such an opinion. The results of our tests disclosed no instances of noncompliance or other matters that are required to be reported under *Government Auditing Standards*.

This report is intended solely for the information and use of the Association's Board of Trustees, management, and others within the Association and is not intended to be and should not be used by anyone other than these specified parties.

February 17, 2011

Who Brian Ltd





CLERK'S CERTIFICATION

This is a true and correct copy of the report which is required to be filed in the Office of the Auditor of State pursuant to Section 117.26, Revised Code, and which is filed in Columbus, Ohio.

CLERK OF THE BUREAU

Susan Babbitt

CERTIFIED APRIL 12, 2011