Paint Valley Local School District Ross County, Ohio

Single Audit

July 1, 2009 through June 30, 2010 Fiscal Year Audited Under GAGAS: 2010



Balestra, Harr & Scherer, CPAs, Inc. 528 South West St, P.O. Box 687, Piketon, Ohio 45661 Phone: 740.289.4131 Fax: 740.289.3639



Dave Yost • Auditor of State

Board of Education Paint Valley Local School District 7454 US Route 50 Bainbridge, Ohio 45612

We have reviewed the *Independent Auditor's Report* of the Paint Valley Local School District, Ross County, prepared by Balestra, Harr & Scherer, CPAs, Inc., for the audit period July 1, 2009 through June 30, 2010. Based upon this review, we have accepted these reports in lieu of the audit required by Section 117.11, Revised Code. The Auditor of State did not audit the accompanying financial statements and, accordingly, we are unable to express, and do not express an opinion on them.

Our review was made in reference to the applicable sections of legislative criteria, as reflected by the Ohio Constitution, and the Revised Code, policies, procedures and guidelines of the Auditor of State, regulations and grant requirements. The Paint Valley Local School District is responsible for compliance with these laws and regulations.

thre (

Dave Yost Auditor of State

May 10, 2011


This Page is Intentionally Left Blank.

Paint Valley Local School District Ross County, Ohio

Table of Contents

| Independent Audito | r's Report | 1 |
|------------------------------------|---|----|
| Management's Disc | ussion and Analysis | 3 |
| Basic Financial Stat Government | ements: t-Wide Financial Statements: | |
| | Statement of Net Assets | 10 |
| | Statement of Activities | 11 |
| Fund Financ | cial Statements: | |
| | Balance Sheet – Governmental Funds | 12 |
| | Reconciliation of Total Governmental Fund Balances to Net Assets of Governmental Activities | 13 |
| | Statement of Revenues, Expenditures and Changes in Fund Balances – Governmental Funds | 14 |
| | Reconciliation of the Statement of Revenues, Expenditures and Changes in Fund Balances of Governmental Funds to the Statement of Activities | 15 |
| | Statement of Revenues, Expenditures and Changes in Fund Balance – Budget and Actual (Budget Basis) – General Fund | 16 |
| | Statement of Net Assets – Governmental Activities – Internal Service Fund | 17 |
| | Statement of Revenues, Expenses and Changes in Fund Net Assets – Governmental Activities – Internal Service Fund | 18 |
| | Statement of Cash Flows – Governmental Activities – Internal Service Fund | 19 |
| | Statement of Fiduciary Net Assets – Fiduciary Funds | 20 |
| | Statement of Changes in Fiduciary Net Assets – Fiduciary Fund | 21 |
| Notes to the | Basic Financial Statements | 22 |
| Schedule of Federa | Il Awards Receipts and Expenditures | 48 |
| Notes to the Sched | ule of Federal Awards Receipts and Expenditures | 49 |
| | Control Over Financial Reporting and on Compliance and Other by <i>Government Auditing Standards</i> | 50 |
| | nce With Requirements Applicable to Each Major Federal Program and on Over Compliance Required by OMB Circular A-133 | 52 |
| Schedule of Findin | gs – OMB Circular A-133 §.505 | 54 |

This Page is Intentionally Left Blank.



Members American Institute of Certified Public Accountants

Members Ohio Society of Certified Public Accountants

Independent Auditor's Report

Members of the Board Paint Valley Local School District 7454 U.S. Route 50 Bainbridge, OH 45612

We have audited the accompanying financial statements of the governmental activities, each major fund, and the aggregate remaining fund information of Paint Valley Local School District, Ross County, Ohio, (the School District), as of and for the year ended June 30, 2010, which collectively comprise the School District's basic financial statements as listed in the table of contents. These financial statements are the responsibility of the School District's management. Our responsibility is to express opinions on these financial statements based on our audit.

We conducted our audit in accordance with auditing standards generally accepted in the United States of America and the standards applicable to financial audits contained in the Comptroller General of the United States' *Government Auditing Standards*. Those standards require that we plan and perform the audit to reasonably assure whether the financial statements are free of material misstatement. An audit includes examining, on a test basis, evidence supporting the amounts and disclosures in the financial statements. An audit also includes assessing the accounting principles used and significant estimates made by management, as well as evaluating the overall financial statement presentation. We believe our audit provides a reasonable basis for our opinions.

In our opinion, the financial statements referred to above present fairly, in all material respects, the respective financial position of the governmental activities, each major fund, and the aggregate remaining fund information of the Paint Valley Local School District, Ross County, Ohio, as of June 30, 2010, and the respective changes in financial position and where applicable, cash flows thereof and the budgetary comparison for the General Fund, for the year then ended in conformity with accounting principles generally accepted in the United States of America.

In accordance with *Government Auditing Standards*, we have also issued our report dated December 28, 2010 on our consideration of the School District's internal control over financial reporting and our tests of its compliance with certain provisions of laws, regulations, contracts and grant agreements and other matters. While we did not opine on the internal control over financial reporting or on compliance, that report describes the scope of our testing of internal control over financial reporting and compliance and the results of that testing. That report is an integral part of an audit performed in accordance with *Government Auditing Standards*. You should read it in conjunction with this report in assessing the results of our audit.

Management's Discussion and Analysis is not a required part of the basic financial statements but is supplementary information accounting principles generally accepted in the United States of America requires. We have applied certain limited procedures, consisting principally of inquiries of management regarding the methods of measuring and presenting the required supplementary information. However, we did not audit the information and express no opinion on it.

Members of the Board Paint Valley Local School District Independent Auditor's Report Page 2

We conducted our audit to opine on the financial statements that collectively comprise the School District's basic financial statements. The accompanying Schedule of Federal Awards Receipts and Expenditures is presented for purposes of additional analysis as required by the U.S. Office of Management and Budget Circular A-133, *Audits of States, Local Governments, and Non-Profit Organizations*, and is not a required part of the basic financial statements. We subjected the Schedule of Federal Awards Receipts and Expenditures to the auditing procedures applied in the audit of the basic financial statements. In our opinion, this information is fairly stated in all material respects in relation to the basic financial statements taken as a whole.

As described in Note 20 to the financial statements, the School District has implemented Governmental Accounting Standards Board (GASB) Statement No. 51, Accounting and Financial Reporting for Intangible Assets, GASB Statement No. 53, Accounting and Financial Reporting for Derivative Instruments, GASB Statement No. 57, OPEB Measurements by Agent Employers and Agent Multiple-Employer Plans, and GASB Statement No. 58, Accounting and Financial Reporting for Chapter 9 Bankruptcies.

Balistra, Harr & Scherur

Balestra, Harr & Scherer, CPAs, Inc.

December 28, 2010

MANAGEMENT'S DISCUSSION AND ANALYSIS

The Paint Valley Local School District (the "School District") discussion and analysis of the annual financial report provides a review of the financial performance for the fiscal year ended June 30, 2010. The intent of this discussion and analysis is to look at the School District's financial performance as a whole; readers should also review the notes to the basic financial statements and financial statements to enhance their understanding of the School District's financial performance.

FINANCIAL HIGHLIGHTS

- The School District's assets exceeded its liabilities at June 30, 2010 by \$20,885,894.
- The School District's net assets of governmental activities decreased \$334,763.
- General revenues accounted for \$8,705,419 in revenue or 76 percent of all revenues. Program specific revenues in the form of charges for services and sales, grants and contributions accounted for \$2,786,804 or 24 percent of total revenues of \$11,492,223.
- The School District had \$11,826,986 in expenses related to governmental activities; \$2,786,804 of these expenses was offset by program specific charges for services and sales, grants and contributions.

USING THIS ANNUAL FINANCIAL REPORT

This annual report consists of a series of financial statements. These statements are presented so that the reader can understand the Paint Valley Local School District's financial situation as a whole and also give a detailed view of the School District's financial activities.

The Statement of Net Assets and Statement of Activities provide information about the activities of the School District as a whole and present a longer-term view of the School District's finances. Fund financial statements provide the next level of detail. For governmental funds, these statements tell how services were financed in the short-term as well as the amount of funds available for future spending. The fund financial statements also look at the School District's most significant funds with all other non-major funds presented in total in one column.

REPORTING THE SCHOOL DISTRICT AS A WHOLE

The analysis of the School District as a whole begins with the Statement of Net Assets and the Statement of Activities. These statements provide information that will help the reader to determine whether the School District is financially improving or declining as a result of the year's financial activities. These statements include all assets and liabilities using the accrual basis of accounting similar to the accounting used by private sector companies. All current year revenues and expenses are taken into account regardless of when cash is received or paid.

Paint Valley Local School District Management's Discussion and Analysis For the Fiscal Year Ended June 30, 2010 (Unaudited)

These two statements report the School District's net assets and changes to those assets. This change informs the reader whether the School District's financial position, as a whole, has improved or diminished. In evaluating the overall financial health, the user of these financial statements needs to take into account non-financial factors that also impact the School District's financial well-being. Some of these factors include the condition of capital assets, and required educational support services to be provided.

In the Statement of Net Assets and the Statement of Activities, the School District has only one kind of activity.

Governmental Activities. Most of the School District's programs and services are reported here
including instruction and support services.

REPORTING THE SCHOOL DISTRICT'S MOST SIGNIFICANT FUNDS

Fund Financial Statements

The analysis of the School District's funds begins on page 7. Fund financial statements provide detailed information about the School District's major funds – not the School District as a whole. Some funds are required by State law and bond covenants. Other funds may be established by the Treasurer with approval from the Board to help control, manage and report money received for a particular purpose or to show that the School District is meeting legal responsibilities for use of grants. The School District's major funds are the General Fund and the Classroom Facilities Fund.

Governmental Funds. Most of the School District's activities are reported in governmental funds, which focus on how money flows into and out of those funds and the balances left at year-end available for spending in future periods. These funds are reported using the modified accrual basis of accounting, which measures cash and all other financial assets that can be readily converted to cash. The governmental fund statements provide a detailed short-term view of the School District's general government operations and the basic services it provides. Governmental fund information helps to determine whether there are more or fewer financial resources that can be spent in the near future to finance educational support services. The relationship (or difference) between governmental activities (reported in the Statement of Net Assets and the Statement of Activities) and governmental funds is reconciled in the financial statements.

Proprietary Funds. The School District's only proprietary fund is an internal service fund. Since the internal service fund operates on a break-even, cost-reimbursement basis, the School District reports it as a proprietary fund using the full accrual basis of accounting. Since the internal service fund exclusively benefits governmental functions, it has been included with governmental activities in the government-wide financial statements. The School District's only internal service fund accounts for the self-insurance program for employee vision, health care, and dental insurance.

Fiduciary Funds. Fiduciary fund reporting focuses on net assets and changes in net assets. The fiduciary fund category is split into four classifications: pension trust funds, investment trust funds, private purpose trust funds, and agency funds. Trust funds are used to account for assets held by the School District under a trust agreement for individuals, private organizations, or other governments and are therefore not available to support the School District's own programs. Agency funds are custodial in nature (assets equal liabilities) and do not involve measurement of results of operations. In accordance with GASB 34, fiduciary funds are not included in the government-wide statements.

The School District's fiduciary funds are an agency fund, which is used to maintain financial activity of the School District's student managed activities, and a private purpose trust fund, which is used to maintain the financial activity of the School District's scholarship funds.

Management's Discussion and Analysis For the Fiscal Year Ended June 30, 2010 (Unaudited)

THE SCHOOL DISTRICT AS A WHOLE

As stated previously, the Statement of Net Assets provides the perspective of the School District as a whole. Table 1 provides a summary of the School District's net assets for 2010 compared to 2009.

| Table 1 Net Assets | | | | | |
|---|-------------------------|---------------|--|--|--|
| | Governmental Activities | | | | |
| | 2010 | 2009 | | | |
| Assets | | | | | |
| Current and Other Assets | \$ 7,299,223 | \$ 8,394,921 | | | |
| Capital Assets, Net | 17,969,187 | 17,370,446 | | | |
| Total Assets | 25,268,410 | 25,765,367 | | | |
| Liabilities | | | | | |
| Current and Other Liabilities | 2,601,466 | 2,802,873 | | | |
| Long-Term Liabilites | 1,781,050 | 1,741,837 | | | |
| Total Liabilities | 4,382,516 | 4,544,710 | | | |
| Net Assets | | | | | |
| Invested in Capital Assets, Net of Related Debt | 16,646,981 | 16,025,597 | | | |
| Restricted | 1,569,930 | 2,499,118 | | | |
| Unrestricted | 2,668,983 | 2,695,942 | | | |
| Total Net Assets | \$ 20,885,894 | \$ 21,220,657 | | | |

Total net assets of the School District as a whole decreased \$334,763. Total assets decreased \$496,957. This decrease is comprised of a decrease in current and other assets of \$1,095,698 and an increase of capital assets, net of \$598,741. Cash and cash equivalents decreased due to an increase in capital outlay expenditures which increased capital assets. Capital assets increased as a result of additions in excess of depreciation. Total liabilities decreased \$162,194. This decrease is comprised of a decrease in current and other liabilities of \$201,407 and an increase in long-term liabilities of \$39,213. Current and other liabilities decreased primarily due to decreases in claims payable, which resulted from the restructuring of the Ross County Insurance Consortium.

Management's Discussion and Analysis For the Fiscal Year Ended June 30, 2010

(Unaudited)

Table 2 shows the changes in net assets for the fiscal years ended June 30, 2010 and 2009.

Table 2 Change in Net Assets

| Change in Net Assets | C | . 1 | |
|--|-------------------------|-------------------------------|--|
| | Governmental Activities | | |
| D | 2010 | 2009* | |
| Revenues | | | |
| Program Revenues: | \$ 839,367 | \$ 779,194 | |
| Charges for Services and Sales Operating Grants & Contributions | | , | |
| Total Program Revenues | 1,947,437 | <u>1,983,608</u> 2,762,802 | |
| Total Plogram Revenues | 2,780,804 | 2,702,802 | |
| General Revenues: | | | |
| Property Taxes | 1,827,948 | 1,726,900 | |
| Grants and Entitlements, Not Restricted to Specific Programs | 6,808,338 | 6,765,149 | |
| Gifts and Donations, Not Restricted to Specific Programs | 33,000 | 4,353 | |
| Investment Earnings | 9,553 | 73,766 | |
| Miscellaneous | 26,580 | 18,718 | |
| Total General Revenues | 8,705,419 | 8,588,886 | |
| Total Revenues | 11,492,223 | 11,351,688 | |
| Program Expenses | | | |
| Instruction | | | |
| Regular | 5,281,047 | 4,853,880 | |
| Special | 1,588,261 | 1,444,313 | |
| Vocational | 2,950 | 1,469 | |
| Other | 835,821 | 772,527 | |
| Support Services | | | |
| Pupils | 359,378 | 330,896 | |
| Instructional Staff | 265,238 | 256,216 | |
| Board of Education | 96,575 | 180,083 | |
| Administration | 671,972 | 618,924 | |
| Fiscal | 292,210 | 282,796 | |
| Operation and Maintenance of Plant | 1,090,691 | 1,040,005 | |
| Pupil Transportation | 622,839 | 579,628 | |
| Operation of Non-Instructional Services | 312,325 | 325,866 | |
| Extracurricular Activities | 332,435 | 275,094 | |
| Interest and Fiscal Charges | 75,244 | 91,695 | |
| Total Expenses | 11,826,986 | 11,053,392 | |
| Increase (Decrease) in Net Assets | (334,763) | 298,296 | |
| Net Assets at Beginning of Year | 21,220,657 | 20,922,361 | |
| Net Assets at End of Year | \$ 20,885,894 | \$ 21,220,657 | |

* Certain Reclassifications were made in the prior year amounts to be consistent with current year reporting. These reclassifications had no effect on net assets.

Paint Valley Local School District Management's Discussion and Analysis For the Fiscal Year Ended June 30, 2010 (Unaudited)

Charges for services and sales increased due to an increase in open enrollment revenues. Investment earnings decreased due to a decrease in interest rates. Regular and other instruction expenses increased due mainly to an increase in salaries and benefits.

Governmental Activities

Charges for services and sales comprised 7 percent of revenue for governmental activities, while operating grants and contributions comprised 17 percent of revenue for governmental activities of the School District for fiscal year 2010. Property taxes and grants and entitlements, not restricted to specific programs also represent significant portions of revenues, comprising 16 percent and 59 percent, respectively.

As indicated by governmental program expenses, instruction is emphasized. Regular instruction comprised 45 percent of governmental program expenses with special instruction comprising 13 percent of governmental expenses. Operation and maintenance of plant support services also represents a significant portion of expenses, comprising 9 percent of total expenses.

The Statement of Activities shows the cost of program services and the charges for services and sales, grants and contributions offsetting those services. Table 3 shows, for governmental activities, the total cost of services and the net cost of services. That is, it identifies the cost of these services supported by unrestricted State entitlements and other general revenues.

| Table 3 Total and Net Cost of Program Services Governmental Activities | | | | | | | | | |
|--|---------------------------|------------|----|-------------------|--------------|------------|-------------|-----------|----------|
| | | 20 | 10 | | | 20 |)9* | | |
| | Total Cost of Net Cost of | | | Т | otal Cost of | N | Net Cost of | | |
| | Services Services | | | Services Services | | | Services | | Services |
| Instruction | \$ | 7,708,079 | \$ | 6,435,789 | \$ | 7,072,189 | \$ | 5,685,005 | |
| Support Services | | 3,398,903 | | 2,600,086 | | 3,288,548 | | 2,517,883 | |
| Operation of Non-Instructional Services | | 312,325 | | (103,340) | | 325,866 | | (24,557) | |
| Extracurricular Activities | | 332,435 | | 33,573 | | 275,094 | | 21,653 | |
| Interest and Fiscal Charges | | 75,244 | | 74,074 | | 91,695 | | 90,606 | |
| Total Expenses | \$ | 11,826,986 | \$ | 9,040,182 | \$ | 11,053,392 | \$ | 8,290,590 | |

* Certain reclassifications were made to prior year to be consistent with current year reporting.

THE SCHOOL DISTRICT'S FUNDS

Governmental funds are accounted for using the modified accrual basis of accounting. All governmental funds had total revenues and other financing sources of \$12,412,002 and expenditures and other financing uses of \$12,586,713. Of the School District's major funds, the net change in fund balance for the year was most significant in the General Fund.

The fund balance of the General Fund increased by \$1,110,353. This increase was due primarily to the restructuring of the Ross County Insurance Consortium and the inception of a capital lease. Expenditures were reasonably consistent. The fund balance of the Classroom Facilities Fund decreased \$883,555 due primarily to the increase of capital outlay expenditures.

General Fund Budgeting Highlights

The School District's budget is prepared according to Ohio law and is based on accounting for certain transactions on a basis of cash receipts, disbursements, and encumbrances. The most significant budgeted fund is the General Fund.

During 2010 there were several revisions to the General Fund budget. In part, these revisions decreased estimated revenues and appropriations by \$60,665. Actual appropriations plus encumbrances were below final budgeted numbers due to the School District overbudgeting contingencies expenditures and due to lower than expected expenditures for salaries and benefits. The Treasurer has been given the authority by the Board of Education to make line item adjustments within the budget. The General Fund's ending unobligated cash balance was \$2,404,306.

CAPITAL ASSETS AND DEBT ADMINISTRATION

Capital Assets

At the end of fiscal year 2010 the School District had \$17,969,187 invested in its capital assets. Table 4 shows the fiscal year 2010 balances compared to 2009.

| | Governmental Activities | | | | |
|-------------------------------------|-------------------------|--------------|--|--|--|
| | 2010 2009 | | | | |
| Land | \$ 35,188 | \$ 35,188 | | | |
| Construction in Progress | - | 60,293 | | | |
| Land Improvements | 616,782 | 660,752 | | | |
| Buildings and Building Improvements | 16,139,769 | 15,619,308 | | | |
| Furniture and Equipment | 851,076 | 685,574 | | | |
| Vehicles | 261,951 | 236,921 | | | |
| Infrastructure | 64,421 | 72,410 | | | |
| | | | | | |
| Totals | \$17,969,187 | \$17,370,446 | | | |

Table 4 Capital Assets (Net of Accumulated Depreciation)

Changes in capital assets from the prior year resulted from additions, deletions and depreciation expense. See Note 8 to the basic financial statements for more detailed information related to capital assets.

Debt

At June 30, 2010 the School District had three outstanding capital leases and one outstanding bond. The capital leases were for fitness equipment and copiers. The bond was for the School District receiving a loan through the Ohio School Facilities Commission. The outstanding lease and bond amounts totaled \$107,206 and \$1,215,000, respectively. See Note 14 to the basic financial statements for more detailed information regarding debt.

Paint Valley Local School District Management's Discussion and Analysis For the Fiscal Year Ended June 30, 2010 (Unaudited)

CONTACTING THE SCHOOL DISTRICT'S FINANCIAL MANAGEMENT

This financial report is designed to provide our citizens, taxpayers, creditors, and investors with a general overview of the School District's financial condition and to show the School District's accountability for the money it receives. If you have any questions about this report or need additional financial information, contact Bob Ward, Treasurer, Paint Valley Local School District, 7454 State Route 50, Bainbridge, Ohio 45612.

Statement of Net Assets June 30, 2010

| | Governmental Activities | |
|---|----------------------------|--|
| ASSETS: | | |
| Current Assets: | | |
| Equity in Pooled Cash and Cash Equivalents | \$ 4,731,701 | |
| Intergovernmental Receivable | 604,233 | |
| Taxes Receivable | 1,737,662 | |
| Noncurrent Assets: | | |
| Restricted Assets: | | |
| Equity in Pooled Cash and Cash Equivalents | 225,627 | |
| Non-Depreciable Capital Assets | 35,188 | |
| Depreciable Capital Assets, net | 17,933,999 | |
| Total Assets | 25,268,410 | |
| LIABILITIES: | | |
| Current Liabilities: | | |
| Accounts Payable | 46,010 | |
| Accrued Wages and Benefits | 850,590 | |
| Contracts Payable | 18,804 | |
| Retainage Payable | 14,185 | |
| Intergovernmental Payable | 248,391 | |
| Matured Compensated Absences Payable | 11,917 | |
| Early Retirement Incentive | 26,939 | |
| Deferred Revenue | 1,384,630 | |
| Noncurrent Liabilities: | | |
| Long-Term Liabilities: | | |
| Due Within One Year | 130,998 | |
| Due in More Than One Year | 1,650,052 | |
| Total Liabilities | 4,382,516 | |
| NET ASSETS: | | |
| Invested in Capital Assets, Net of Related Debt | 16,646,981 | |
| Restricted for Debt Service | 186,557 | |
| Restricted for Capital Outlay | 504,839 | |
| Restricted for Other Purposes | 875,385 | |
| Restricted - Permanent Fund | | |
| Expendable | 149 | |
| Nonexpendable | 3,000 | |
| Unrestricted | 2,668,983 | |
| Total Net Assets | \$ 20,885,894 | |

Paint Valley Local School District Statement of Activities For the Fiscal Year Ended June 30, 2010

| | | Program | Revenues | |
|---|-------------------------|--------------------------------------|--|--|
| | Expenses | Charges for Services and Sales | Operating Grants and Contributions | Net (Expense) Revenue and Changes in Net Assets |
| Governmental Activities: | | | | |
| Instruction: | | * • • • • • • • | | * (1 = 1 1 0 = 0) |
| Regular | \$ 5,281,047 | \$ 290,483 | \$ 275,735 | \$ (4,714,829) |
| Special | 1,588,261 | 71,592 | 565,528 | (951,141) |
| Vocational | 2,950 | 190 | - | (2,760) |
| Other | 835,821 | 58,508 | 10,254 | (767,059) |
| Support Services: | | | | |
| Pupils | 359,378 | 21,195 | 45,490 | (292,693) |
| Instructional Staff | 265,238 | 11,940 | 93,013 | (160,285) |
| Board of Education | 96,575 | 5,163 | 19,028 | (72,384) |
| Administration | 671,972 | 44,193 | - | (627,779) |
| Fiscal | 292,210 | 19,552 | 695 | (271,963) |
| Operation and Maintenance of Plant | 1,090,691 | 43,001 | 370,519 | (677,171) |
| Pupil Transportation | 622,839 | 39,094 | 85,934 | (497,811) |
| Operation of Non-Instructional Services | 312,325 | 82,112 | 333,553 | 103,340 |
| Extracurricular Activities | 332,435 | 151,174 | 147,688 | (33,573) |
| Interest and Fiscal Charges | 75,244 | 1,170 | | (74,074) |
| Total Governmental Activities | \$ 11,826,986 | \$ 839,367 | \$ 1,947,437 | (9,040,182) |
| | General Revenues: | | | |
| | Property Taxes Levied | | | |
| | General Purpos | | | 1,567,106 |
| | Permanent Imp | | | 104,878 |
| | | ilities Maintenance | | 28,343 |
| | Debt Service | | | 127,621 |
| | Grants and Entitlemen | | | 6,808,338 |
| | Gifts and Donations ne | ot Restricted to Spec | cific Programs | 33,000 |
| | Investment Earnings | | | 9,553 |
| | Miscellaneous | | | 26,580 |
| | Total General Revenues | 3 | | 8,705,419 |
| | Change in Net Assets | | | (334,763) |
| | Net Assets Beginning of | Year | | 21,220,657 |
| | Net Assets End of Year | | | \$ 20,885,894 |

Balance Sheet

Governmental Funds June 30, 2010

| | General | Classroom Facilities | All Other Governmental Funds | Total Governmental Funds |
|---|--|--|--|--|
| ASSETS: Equity in Pooled Cash and Cash Equivalents Interfund Receivable Intergovernmental Receivable Taxes Receivable Restricted Assets: | \$ 3,517,87 2,31 4,83 1,489,66 | 7 - 5 - 0 - | \$ 1,007,052 599,398 248,002 | \$ 4,625,827 2,317 604,233 1,737,662 |
| Equity in Pooled Cash and Cash Equivalents | <u> </u> | | \$ 1,854,452 | 225,627 \$ 7,195,666 |
| Total Assets | \$ 3,220,12 | 5 115,080 | \$ 1,834,432 | \$ 7,193,000 |
| LIABILITIES: Accounts Payable Accrued Wages and Benefits Contracts Payable Retainage Payable Interfund Payable Intergovernmental Payable Matured Compensated Absences Payable Early Retirement Incentive Deferred Revenue | \$ 38,79 748,61 231,27 11,91 26,93 1,255,29 2,312,83 | 5 - 18,804 - 14,185 - 5 - 7 - 9 - 2 - | \$ 7,212 101,975 - 2,317 17,116 - 774,408 903,028 | \$ 46,010 850,590 18,804 14,185 2,317 248,391 11,917 26,939 2,029,700 3,248,853 |
| FUND BALANCES: Reserved: Reserved for Encumbrances Reserved for Contributions Reserved for Property Taxes Reserved for Textbooks and Instructional Materials Unreserved, Undesignated, Reported in: General Fund Special Revenue Funds Debt Service Funds Capital Projects Funds Permanent Funds | 128,00 234,36 211,44 2,339,48 | | 18,921 3,000 39,232 - 325,891 161,408 402,823 149 | 244,602 3,000 273,600 211,442 2,339,480 325,891 161,408 387,241 149 |
| Total Fund Balances | 2,913,29 | 2 82,097 | 951,424 | 3,946,813 |
| Total Liabilities and Fund Balances | \$ 5,226,12 | 8 \$ 115,086 | \$ 1,854,452 | \$ 7,195,666 |

Reconciliation of Total Governmental Fund Balances to Net Assets of Governmental Activities June 30, 2010

| Total Governmental Fund Balances | | \$ 3,946,813 |
|---|------|------------------|
| Amounts reported for governmental activities in the statement of net assets are different because: | | |
| Capital assets used in governmental activities are not financial | | |
| resources and therefore are not reported in the funds. | | 17,969,187 |
| Other long-term assets are not available to pay for current period expenditures and therefore are deferred in the funds. | 422 | |
| Taxes79,4Intergovernmental565,4 | | |
| Total | 0.58 | 645,070 |
| An internal service fund is used by management to charge the cost of insurance to individuals. The assets and liabilities of the internal service | | |
| fund are included in governmental activities in the statement of net assets. | | 105,874 |
| Long-term liabilities, including bonds, capital lease obligations, and the long-term portion of compensated absences are not due and payable in the current period and therefore are not reported in the funds. | | |
| Compensated Absences (458, | 844) | |
| Capital Lease Obligations (107, | / | |
| General Obligation Bonds (1,215, | 000) | |
| Total | _ | (1,781,050) |
| Net Assets of Governmental Activities | = | \$ 20,885,894 |

Paint Valley Local School District Statement of Revenues, Expenditures and Changes in Fund Balances Governmental Funds

For the Fiscal Year Ended June 30, 2010

| | General | Classroom Facilities | All Other Governmental Funds | Total Governmental Funds |
|--|--------------|-------------------------|------------------------------------|--------------------------------|
| | | | | |
| REVENUES: Property Taxes | \$ 1,568,703 | \$- | \$ 261,072 | \$ 1,829,775 |
| Intergovernmental | 6,770,693 | ъ = - | 1,501,117 | 8,271,810 |
| Interest | 8,802 | 603 | 148 | 9,553 |
| Tuition and Fees | 615,947 | - | - | 615,947 |
| Rent | 100 | - | - | 100 |
| Extracurricular Activities | - | - | 141,257 | 141,257 |
| Gifts and Donations | 33,000 | - | 9,000 | 42,000 |
| Customer Sales and Services | - | - | 82,063 | 82,063 |
| Miscellaneous | 20,317 | - | 403 | 20,720 |
| Total Revenues | 9,017,562 | 603 | 1,995,060 | 11,013,225 |
| EXPENDITURES: | | | | |
| Current: | | | | |
| Instruction: | | | | |
| Regular | 4,046,141 | - | 246,867 | 4,293,008 |
| Special | 1,004,501 | - | 510,585 | 1,515,086 |
| Vocational | 2,666 | - | - | 2,666 |
| Other | 821,572 | - | 9,631 | 831,203 |
| Support Services: | | | | |
| Pupils | 295,885 | - | 42,726 | 338,611 |
| Instructional Staff | 164,686 | - | 87,361 | 252,047 |
| Board of Education | 72,495 | - | 17,872 | 90,367 |
| Administration | 616,930 | - | - | 616,930 |
| Fiscal | 270,460 | - | 5,886 | 276,346 |
| Operation and Maintenance of Plant | 600,199 | - | 348,003 | 948,202 |
| Pupil Transportation | 547,822 | - | 70,877 | 618,699 |
| Operation of Non-Instructional Services | 687 | - | 317,854 | 318,541 |
| Extracurricular Activities | 139,260 | - | 138,713 | 277,973 |
| Capital Outlay | 86,360 | 1,365,314 | 18,241 | 1,469,915 |
| Debt Service: | 24.002 | | 75.000 | 100.000 |
| Principal | 34,002 | - | 75,000 | 109,002 |
| Interest and Fiscal Charges | 10,601 | | 64,643 | 75,244 |
| Total Expenditures | 8,714,267 | 1,365,314 | 1,954,259 | 12,033,840 |
| Excess of Revenues Over (Under) Expenditures | 303,295 | (1,364,711) | 40,801 | (1,020,615) |
| OTHER FINANCING SOURCES AND USES: | | | | |
| Transfers In | 756,745 | 481,156 | 71,717 | 1,309,618 |
| Proceeds from Sale of Capital Assets | 2,800 | - | - | 2,800 |
| Inception of Capital Leases | 86,359 | - | - | 86,359 |
| Transfers Out | (38,846) | | (514,027) | (552,873) |
| Total Other Financing Sources and Uses | 807,058 | 481,156 | (442,310) | 845,904 |
| Net Change in Fund Balances | 1,110,353 | (883,555) | (401,509) | (174,711) |
| Fund Balances at Beginning of Year | 1,802,939 | 965,652 | 1,352,933 | 4,121,524 |
| Fund Balances at End of Year | \$ 2,913,292 | \$ 82,097 | \$ 951,424 | \$ 3,946,813 |

Paint Valley Local School District Reconciliation of the Statement of Revenues, Expenditures and Changes in Fund Balances of Governmental Funds to the Statement of Activities For the Fiscal Year Ended June 30, 2010

| Net Change in Fund Balances - Total Governmental Funds | \$ (174,711) |
|--|-----------------|
| Amounts reported for governmental activities in the statement of activities are different because: | |
| Governmental funds report capital outlays as expenditures. However in the statement of activities, the cost of those assets is allocated over their estimated useful lives as depreciation expense. This is the amount by which depreciation exceeded capital asset additions in the current period. | 640,037 |
| Governmental funds only report the disposal of assets to the extent proceeds are received from the sale. In the statement of activities a gain or loss is reported for each disposal. This is the amount of the gain on the disposal and the proceeds from the sale of capital assets.(2,800)Proceeds from Sale of Capital Assets(2,800)Loss on Disposal of Capital Assets(48,015)Total(48,015) | (50,815) |
| Revenues in the statement of activities that do not provide current financial resources are not reported as revenues in the funds. Taxes (1,827) Intergovernmental 474,966 Total 474,966 | 473,139 |
| New capital lease obligations in the statement of revenues, expenditures, and changes in fund balances that are reported as other financing sources are not reported as revenues in the statement of activities. | (86,359) |
| Repayments of bond principal are expenditures in the governmental funds, but the repayment reduces liabilities in the statement of net assets and does not result in an expense in the statement of activities. | 75,000 |
| Repayments of capital leases obligations are expenditures in the governmental funds, but the repayment reduces liabilities in the statement of net assets and does not result in an expense in the statement of activities. | 34,002 |
| The internal service fund used by management to charge the costs of insurance to individual funds is not reported in the government-wide statement of activities. Governmental fund expenditures and the related internal service fund revenues are eliminated. The net revenue of the internal service fund is allocated among the governmental activities. | (1,183,200) |
| Some expenses reported in the statement of activities do not require the use of current financial resources and therefore are not reported as expenditures in governmental funds. | |
| Increase in Compensated Absences (61,856) Total | (61,856) |
| Net Change in Net Assets of Governmental Activities | \$ (334,763) |

Paint Valley Local School District Statement of Revenues, Expenditures and Changes In Fund Balance - Budget and Actual (Budgetary Basis) General Fund For the Fiscal Year Ended June 30, 2010

| | Original Budget | Final Budget | Actual | Variance with Final Budget |
|---|----------------------------|----------------------------|---------------------------|-------------------------------|
| Total Revenues and Other Financing Sources Total Expenditures and Other Financing Uses | \$ 9,016,592 11,595,438 | \$ 8,955,927 11,534,773 | \$ 8,955,937 9,130,477 | \$ 10 2,404,296 |
| Net Change in Fund Balance | (2,578,846) | (2,578,846) | (174,540) | 2,404,306 |
| Fund Balance at Beginning of Year | 2,351,948 | 2,351,948 | 2,351,948 | - |
| Prior Year Encumbrances Appropriated | 226,898 | 226,898 | 226,898 | |
| Fund Balance at End of Year | \$ - | <u>\$</u> - | \$ 2,404,306 | \$ 2,404,306 |

Statement of Net Assets Governmental Activities Internal Service Fund June 30, 2010

| | Internal Service Fund | |
|---|--------------------------|---------|
| ASSETS: | | |
| Current Assets: Equity in Pooled Cash and Cash Equivalents | \$ | 105,874 |
| Total Assets | | 105,874 |
| NET ASSETS: Unrestricted | | 105,874 |
| Total Net Assets | \$ | 105,874 |

Statement of Revenues, Expenses and Changes in Fund Net Assets Governmental Activities Internal Service Fund For the Fiscal Year Ended June 30, 2010

| | Internal Service Fund |
|---|--------------------------|
| OPERATING REVENUES: Charges for Services | \$ 84,977 |
| Total Operating Revenues | 84,977 |
| OPERATING EXPENSES: Purchased Services Claims | 92,351 419,081 |
| Total Operating Expenses | 511,432 |
| Operating Loss | (426,455) |
| Transfers Out | (756,745) |
| Change in Net Assets | (1,183,200) |
| Net Assets at Beginning of Year | 1,289,074 |
| Net Assets at End of Year | \$ 105,874 |

Statement of Cash Flows Governmental Activities Internal Service Fund For the Fiscal Year Ended June 30, 2010

| Decrease in Cash and Cash EquivalentsCash Flows from Operating Activities:Cash Received from CustomersCash Payments for ClaimsCash Payments for Purchased Services(614,082)Cash Payments for Purchased Services(621,456)Net Cash Used for Operating ActivitiesCash Flows from Noncapital Financing Activities:Transfers Out(756,745)Net Cash Used for Noncapital Financing Activities(756,745)Decrease in Cash and Cash Equivalents(1,378,201)Cash and Cash Equivalents at Beginning of Year(1,378,201)Cash and Cash Equivalents at End of Year <i>§</i> 105,874 <i>Reconciliation of Operating Loss to Net Cash</i> <i>Provided by Operating Activities</i> | | Internal |
|---|---|---|
| Cash Flows from Operating Activities: Cash Received from Customers\$ 84,977 (614,082) (92,351)Cash Payments for Claims Cash Payments for Purchased Services(92,351)Net Cash Used for Operating Activities(621,456)Cash Flows from Noncapital Financing Activities: Transfers Out(756,745)Net Cash Used for Noncapital Financing Activities(756,745)Decrease in Cash and Cash Equivalents(1,378,201)Cash and Cash Equivalents at Beginning of Year1,484,075Cash and Cash Equivalents at End of Year\$ 105,874Reconciliation of Operating Loss to Net Cash1 | Decrease in Cash and Cash Fauivalents | Service Fund |
| Cash Received from Customers\$ 84,977Cash Payments for Claims(614,082)Cash Payments for Purchased Services(92,351)Net Cash Used for Operating Activities(621,456)Cash Flows from Noncapital Financing Activities: Transfers Out(756,745)Net Cash Used for Noncapital Financing Activities(756,745)Decrease in Cash and Cash Equivalents(1,378,201)Cash and Cash Equivalents at Beginning of Year1,484,075Cash and Cash Equivalents at End of Year\$ 105,874Reconciliation of Operating Loss to Net Cash1 | * | |
| Cash Payments for Claims(614,082)Cash Payments for Purchased Services(92,351)Net Cash Used for Operating Activities(621,456)Cash Flows from Noncapital Financing Activities: Transfers Out(756,745)Net Cash Used for Noncapital Financing Activities(756,745)Decrease in Cash and Cash Equivalents(1,378,201)Cash and Cash Equivalents at Beginning of Year1,484,075Cash and Cash Equivalents at End of Year\$ 105,874Reconciliation of Operating Loss to Net Cash1 | <i>v</i> 1 0 | \$ 84,977 |
| Cash Payments for Purchased Services(92,351)Net Cash Used for Operating Activities(621,456)Cash Flows from Noncapital Financing Activities: Transfers Out(756,745)Net Cash Used for Noncapital Financing Activities(756,745)Decrease in Cash and Cash Equivalents(1,378,201)Cash and Cash Equivalents at Beginning of Year1,484,075Cash and Cash Equivalents at End of Year\$ 105,874Reconciliation of Operating Loss to Net Cash1 | | . , |
| Net Cash Used for Operating Activities(621,456)Cash Flows from Noncapital Financing Activities: Transfers Out(756,745)Net Cash Used for Noncapital Financing Activities(756,745)Decrease in Cash and Cash Equivalents(1,378,201)Cash and Cash Equivalents at Beginning of Year1,484,075Cash and Cash Equivalents at End of Year\$ 105,874Reconciliation of Operating Loss to Net Cash105,874 | | · · · · |
| Cash Flows from Noncapital Financing Activities: Transfers Out(756,745)Net Cash Used for Noncapital Financing Activities(756,745)Decrease in Cash and Cash Equivalents(1,378,201)Cash and Cash Equivalents at Beginning of Year1,484,075Cash and Cash Equivalents at End of Year\$ 105,874Reconciliation of Operating Loss to Net Cash105,874 | , | |
| Transfers Out(756,745)Net Cash Used for Noncapital Financing Activities(756,745)Decrease in Cash and Cash Equivalents(1,378,201)Cash and Cash Equivalents at Beginning of Year1,484,075Cash and Cash Equivalents at End of Year\$ 105,874Reconciliation of Operating Loss to Net Cash1 | Net Cash Used for Operating Activities | (621,456) |
| Transfers Out(756,745)Net Cash Used for Noncapital Financing Activities(756,745)Decrease in Cash and Cash Equivalents(1,378,201)Cash and Cash Equivalents at Beginning of Year1,484,075Cash and Cash Equivalents at End of Year\$ 105,874Reconciliation of Operating Loss to Net Cash1 | Cash Flows from Noncapital Financing Activities: | |
| Net Cash Used for Noncapital Financing Activities(756,745)Decrease in Cash and Cash Equivalents(1,378,201)Cash and Cash Equivalents at Beginning of Year1,484,075Cash and Cash Equivalents at End of Year\$ 105,874Reconciliation of Operating Loss to Net Cash | · · | (756,745) |
| Decrease in Cash and Cash Equivalents(1,378,201)Cash and Cash Equivalents at Beginning of Year1,484,075Cash and Cash Equivalents at End of Year\$ 105,874Reconciliation of Operating Loss to Net Cash | | |
| Cash and Cash Equivalents at Beginning of Year1,484,075Cash and Cash Equivalents at End of Year\$ 105,874Reconciliation of Operating Loss to Net Cash | Net Cash Used for Noncapital Financing Activities | (756,745) |
| Cash and Cash Equivalents at Beginning of Year1,484,075Cash and Cash Equivalents at End of Year\$ 105,874Reconciliation of Operating Loss to Net Cash | | |
| Cash and Cash Equivalents at End of Year \$ 105,874 Reconciliation of Operating Loss to Net Cash | Decrease in Cash and Cash Equivalents | (1,378,201) |
| Cash and Cash Equivalents at End of Year \$ 105,874 Reconciliation of Operating Loss to Net Cash | Cash and Cash Equivalents at Beginning of Year | 1.484.075 |
| Reconciliation of Operating Loss to Net Cash | 1 0 0 | , |
| | Cash and Cash Equivalents at End of Year | \$ 105,874 |
| | | |
| Provided by Operating Activities | | |
| | Provided by Operating Activities | |
| Operating Loss \$ (426,455) | Operating Loss | \$ (426 455) |
| | operating 2000 | \$ (120,100) |
| Changes in Liabilities: | Changes in Liabilities: | |
| Decrease in Claims Payable (195,001) | <u> </u> | (195,001) |
| | - | <u>, </u> |
| Net Cash Used for Operating Activities \$ (621,456) | Net Cash Used for Operating Activities | \$ (621,456) |

Statement of Fiduciary Net Assets Fiduciary Funds June 30, 2010

| | Purpo | ivate ose Trust und | Age | ncy Fund |
|---|-------|---------------------------|-----|----------|
| ASSETS: Equity in Pooled Cash and Cash Equivalents | \$ | 7,581 | \$ | 28,444 |
| LIABILITIES: Undistributed Monies | | | \$ | 28,444 |
| NET ASSETS: Held in Trust for Scholarships | \$ | 7,581 | | |

Statement of Changes in Fiduciary Net Assets Fiduciary Fund For the Fiscal Year Ended June 30, 2010

| | Private Purpose Trust Fund | |
|---|----------------------------------|----------------|
| ADDITIONS: Gifts and Contributions Miscellaneous | \$ | 3,834 7,328 |
| Total Additions | | 11,162 |
| DEDUCTIONS: Payments in Accordance with Trust Agreements | | 11,187 |
| Total Deductions | | 11,187 |
| Change in Net Assets | | (25) |
| Net Assets Beginning of Year | | 7,606 |
| Net Assets End of Year | \$ | 7,581 |

NOTE 1 - DESCRIPTION OF THE SCHOOL DISTRICT AND REPORTING ENTITY

Paint Valley Local School District (the "School District") is organized under Article VI, Sections 2 and 3 of the Constitution of the State of Ohio. The School District operates under a locally-elected Board form of government consisting of five members elected at-large for staggered four year terms. The School District provides educational services as authorized by State statute and/or federal guidelines.

The School District was established in 1956 through the consolidation of existing land areas and school districts. The School District serves an area of approximately 121 square miles. It is located in Ross County, and includes all of the Villages of Bainbridge and Bourneville and portions of Paxton, Paint and Twin Townships. It is staffed by 34 non-certificated employees and 81 certificated full-time teaching personnel who provide services to 1,037 students and other community members. The School District currently operates 3 instructional buildings and 1 bus garage.

Reporting Entity:

A reporting entity is comprised of the primary government, component units, and other organizations that are included to ensure that the financial statements are not misleading. The primary government of the School District consists of all funds, departments, boards, and agencies that are not legally separate from the School District. For Paint Valley Local School District, this includes general operations, food service and student related activities of the School District.

Component units are legally separate organizations for which the School District is financially accountable. The School District is financially accountable for an organization if the School District appoints a voting majority of the organization's governing board and (1) the School District is able to significantly influence the programs or services performed or provided by the organization; or (2) the School District is legally entitled to or can otherwise access the organization's resources; the School District is legally obligated or has otherwise assumed the responsibility to finance the deficits of, or provide financial support to, the organization; or the School District is obligated for the debt of the organization. Component units may also include organizations that are fiscally dependent on the School District in that the School District approves the budget, the issuance of debt, or the levying of taxes. The School District has no component units.

The following entities which perform activities within the School District's boundaries for the benefit of its residents are excluded from the accompanying financial statements because the School District is not financially accountable for these entities nor are they fiscally dependent on the School District.

- Parent Teacher Organization
- Athletic Boosters and Band Boosters
- Ross-Pike Educational Service District

The School District is associated with three jointly governed organizations: South Central Ohio Computer Association, Pickaway-Ross County Career and Technical Center, and Great Seal Education Network of Tomorrow. The School District is also associated with a public entity shared risk servicing pool and an insurance purchasing pool: the Ross County School Employees Insurance Consortium and the Ohio School Boards Association Workers' Compensation Group Rating Plan. These organizations are presented in Notes 15 and 16 to the basic financial statements.

NOTE 2 - SUMMARY OF SIGNIFICANT ACCOUNTING POLICIES

The financial statements of the Paint Valley Local School District have been prepared in conformity with accounting principles generally accepted in the United States of America (GAAP) as applied to governmental units. The Governmental Accounting Standards Board (GASB) is the accepted standard-setting body for establishing governmental accounting and financial reporting principles. The more significant of the School District's accounting policies are described below.

A. Basis Of Presentation - Fund Accounting

The School District's basic financial statements consist of government-wide statements, including a statement of net assets and a statement of activities, and fund financial statements which provide a more detailed level of financial information.

Government-wide Financial Statements The statement of net assets and the statement of activities display information about the School District as a whole. These statements include the financial activities of the primary government, except for the fiduciary funds.

The statement of net assets presents the financial condition of the governmental activities of the School District at fiscal year end. The statement of activities presents a comparison between direct expenses and program revenues for each program or function of the School District's governmental activities. Direct expenses are those that are specifically associated with a service, program, or department, and therefore clearly identifiable to a particular function. Program revenues include charges paid by the recipient of the goods or services offered by the program; and grants and contributions that are restricted to meeting the operational or capital requirements of a particular program. Revenues which are not classified as program revenues are presented as general revenues of the School District. The comparison of direct expenses with program revenues identifies the extent to which each governmental function is self-financing or draws from the general revenues of the School District.

Fund Financial Statements During the fiscal year, the School District segregates transactions related to certain School District functions or activities in separate funds in order to aid financial management and to demonstrate legal compliance. Fund financial statements are designed to present financial information of the School District at this more detailed level. The focus of governmental fund financial statements is on major funds. Each major fund is presented in a separate column. Nonmajor funds are aggregated and presented in a single column. Fiduciary funds are reported by type.

The School District uses funds to maintain its financial records during the year. A fund is defined as a fiscal and accounting entity with a self balancing set of accounts. The funds used by the School District can be classified using three categories: governmental, proprietary and fiduciary.

Governmental funds:

Governmental funds are those through which most governmental functions of the School District are financed. Governmental fund reporting focuses on the sources, uses and balances of current financial resources. Expendable assets are assigned to the various governmental funds according to the purposes for which they may or must be used. Current liabilities are assigned to the fund from which they will be paid. The difference between governmental fund assets and liabilities is reported as fund balance. The following are the School District's major governmental funds:

<u>General Fund</u> – The General Fund is the operating fund of the School District and is used to account for all financial resources except those required to be accounted for in another fund.

A. Basis of Presentation - Fund Accounting (continued)

<u>Classroom Facilities Fund</u> – The Classroom Facilities Fund is a fund provided to account for monies received and expended in connection with contracts entered into by the School District and the Ohio School Facilities Commission for the building and equipping of classroom facilities.

Proprietary Fund Type:

Proprietary funds are used to account for the School District's ongoing activities which are similar to those found in the private sector. The following is the School District's proprietary fund type:

Internal Service Fund - The internal service fund accounts for the financing of services provided by one department or agency to other departments or agencies of the School District on a cost reimbursement basis. The School District's only internal service fund accounts for the self-insurance program for employee vision, health care, and dental insurance. Internal service fund operating activity is eliminated to avoid overstatement of revenues and expenses.

Fiduciary Fund Type:

Fiduciary fund reporting focuses on net assets and changes in net assets. The fiduciary fund category is split into four classifications: pension trust funds, investment trust funds, private purpose trust funds, and agency funds. The School District's fiduciary funds are an agency fund and a private purpose trust fund. Trust funds are used to account for assets held by the School District under a trust agreement for individuals, private organizations, or other governments and are therefore not available to support the School District's own programs. Agency funds are custodial in nature (assets equal liabilities) and do not involve measurement of results of operations. In accordance with GASB 34, fiduciary funds are not included in the government-wide statements.

The School District's agency fund is used to maintain financial activity of the School District's student managed activities, and its private purpose trust fund is used to maintain the financial activity of the School District's scholarship funds.

B. Measurement Focus and Basis of Accounting

Government-wide Financial Statements The government-wide financial statements are prepared using the economic resources measurement focus. All assets and all liabilities associated with the operation of the School District are included on the statement of net assets. The statement of activities accounts for increases (i.e., revenues) and decreases (i.e., expenses) in total net assets.

Fund Financial Statements All governmental funds are accounted for using a flow of current financial resources measurement focus. With this measurement focus, only current assets and current liabilities are generally included on the balance sheet. The statement of revenues, expenditures and changes in fund balances reports on the sources (i.e., revenues and other financing sources) and uses (i.e., expenditures and other financing uses) of current financial resources. This approach differs from the manner in which the governmental activities of the government-wide financial statements are prepared. Governmental fund financial statements therefore include a reconciliation with brief explanations to better identify the relationship between the government-wide statements and the statements for governmental funds.

B. Measurement Focus and Basis of Accounting (continued)

Like the government-wide statements, the proprietary fund is accounted for on a flow of economic resources measurement focus. All assets and liabilities associated with the operation of this fund are included on the statement of net assets. The statement of changes in fund net assets presents increases (i.e., revenues) and decreased (i.e., expenses) in total net assets. The statement of cash flows provides information about how the School District finances and meets the cash flow needs of its proprietary activity.

Basis of accounting refers to when revenues and expenditures or expenses are recognized in the accounts and reported in the financial statements. Basis of accounting relates to the timing of the measurements made. Government-wide financial statements and fund financial statements of the proprietary and fiduciary funds are prepared using the accrual basis of accounting. Governmental funds use the modified accrual basis of accounting. Differences in the accrual and the modified accrual bases of accounting arise in the recognition of revenue, the recording of deferred revenue, and in the presentation of expenses versus expenditures.

Revenues-Exchange and Non-exchange Transactions

Revenue resulting from exchange transactions, in which each party gives and receives essentially equal value, is recorded on the accrual basis when the exchange takes place. On a modified accrual basis, revenue is recorded in the fiscal year in which the resources are measurable and become available. Available means that the resources will be collected within the current fiscal year or are expected to be collected soon enough thereafter to be used to pay liabilities of the current fiscal year. For the School District, available means expected to be received within sixty days of fiscal year end.

Non-exchange transactions, in which the School District receives value without directly giving equal value in return, include property taxes, grants, entitlements and donations. Revenue from property taxes is recognized in the fiscal year for which taxes are levied. (See Note 6) Revenue from grants is recognized in the fiscal year in which all eligibility requirements have been satisfied. Eligibility requirements include timing requirements, which specify the year when the resources are required to be used or the fiscal year when use is first permitted, matching requirements, in which the School District must provide local resources to be used for a specified purpose, and expenditure requirements, in which the resources are provided to the School District on a reimbursement basis. On a modified accrual basis, revenue from non-exchange transactions must also be available before it can be recognized.

Under the modified accrual basis, the following revenue sources are considered to be both measurable and available at fiscal year end: property taxes available as an advance and grants.

Deferred Revenue

Deferred revenue arises when assets are recognized before revenue recognition criteria have been satisfied.

Property taxes for which there is an enforceable legal claim as of June 30, 2010, but which were levied to finance fiscal year 2011 operations, have been recorded as deferred revenue. Under the modified accrual basis of accounting, receivables that will not be collected within the available period have also been reported as deferred revenue.

B. Measurement Focus and Basis of Accounting (continued)

Expenses/Expenditures

On the accrual basis of accounting, expenses are recognized at the time they are incurred. The measurement focus of governmental fund accounting is on decreases in net financial resources (expenditures) rather than expenses. Expenditures are generally recognized in the accounting period in which the related fund liability is incurred, if measurable, except for (1) principal and interest on general long-term debt, which is recorded when due, and (2) the costs of accumulated unpaid vacation, personal leave and sick leave are reported as fund liabilities upon the occurrence of employee resignations and retirements. Allocations of cost, such as depreciation and amortization, are not recognized in governmental funds.

C. Budgetary Process

All funds, other than the agency fund, are legally required to be budgeted and appropriated. The major documents prepared are the tax budget, the appropriation resolution, and the certificate of estimated resources, which are prepared on the budgetary basis of accounting. The tax budget demonstrates a need for existing or increased tax rates. The certificate of estimated resources establishes a limit on the amounts that the Board of Education may appropriate. The appropriation resolution is the Board's authorization to spend resources and set annual limits on expenditures plus encumbrances at a level of control selected by the Board. The legal level of control has been established by the Board of Education at the fund level. The Treasurer maintains budgetary information at the fund and object level and has the authority to allocate appropriations at the function and object level without resolution by the Board.

The certificate of estimated resources may be amended during the fiscal year if projected increases or decreases in revenue are identified by the School District Treasurer. The amounts reported as the original budgeted amounts in the budgetary statement reflect the amounts in the amended certificate in effect when the permanent appropriations for the fiscal year were passed. The amounts reported as the final budgeted amounts in the budgetary statement reflect the amounts reported as the final budgeted amounts in the budgetary statement reflect the amounts in the final budgeted amounts in the budgetary statement reflect the amounts in the final budgeted amounts for the fiscal year were passed.

The appropriation resolution is subject to amendment by the Board throughout the fiscal year with the restriction that appropriations may not exceed estimated revenues. The amounts reported as the original budgeted amounts reflect the first appropriation for that fund that covered the entire fiscal year, including amounts automatically carried over from prior fiscal years. The amounts reported as the final budgeted amounts represent the final appropriation amounts passed by the Board during the fiscal year.

At the close of each fiscal year, the unencumbered balance of each appropriation reverts to the respective fund from which it was appropriated and becomes subject to future appropriation. Encumbered appropriations are carried forward to the succeeding fiscal year and are not reappropriated.

D. Cash and Cash Equivalents

To improve cash management, all cash received by the School District is pooled. Monies for all funds, including proprietary funds, are maintained in this pool. Individual fund integrity is maintained through the School District's records. Each fund's interest in the pool is presented as "Equity in Pooled Cash and Cash Equivalents" on the financial statements.

During fiscal year 2010, investments were limited to STAROhio and certificates of deposit. Except for nonparticipating investment contracts, investments are reported at fair value which is based on quoted market prices. Nonparticipating investment contracts such as nonnegotiable certificates of deposit are reported at cost.

D. Cash and Cash Equivalents (continued)

The School District has invested funds in the State Treasury Asset Reserve of Ohio (STAROhio) during fiscal year 2010. STAROhio is an investment pool managed by the State Treasurer's Office which allows governments within the State to pool their funds for investment purposes. STAROhio is not registered with the SEC as an investment company, but does operate in a manner consistent with Rule 2a7 of the Investment Company Act of 1940. Investments in STAROhio are valued at STAROhio's share price which is the price the investment could be sold for on June 30, 2010.

Following Ohio statutes, the Board of Education has, by resolution, specified the funds to receive an allocation of interest earnings. Interest revenue credited to the General Fund during fiscal year 2010 amounted to \$8,802. The Classroom Facilities Major Capital Projects Fund and All Other Governmental Funds received \$603 and \$148, respectively.

For purposes of the statement of cash flows and for presentation on the balance sheet and the statement of net assets, investments of the cash management pool and investments with an original maturity of three months or less at the time they are purchased by the School District are considered to be cash equivalents.

E. Capital Assets

The School District's only capital assets are general capital assets. General capital assets are those assets specifically related to governmental activities. These assets generally result from expenditures in the governmental funds. These assets are reported in the governmental activities column of the government-wide statement of net assets but are not reported in the fund financial statements.

All capital assets are capitalized at cost (or estimated historical cost) and updated for additions and retirements during the fiscal year. Donated capital assets are recorded at their fair market values as of the date received. The School District maintains a capitalization threshold of five thousand dollars. The School District does not possess any infrastructure. Improvements are capitalized; the costs of normal maintenance and repairs that do not add to the value of the asset or materially extend an asset's life are not.

All reported capital assets, except land and construction in progress, are depreciated. Improvements are depreciated over the remaining useful lives of the related capital assets. Depreciation is computed using the straight-line method over the following useful lives:

| Description | Estimated Lives |
|--|---------------------------|
| Land Improvements | 5 years |
| Buildings and Building Improvements Furniture and Equipment | 20-50 years 8-20 years |
| Vehicles | 10 years |
| Infrastructure | 50 years |
| Textbooks | 5-15 years |

F. Compensated Absences

Vacation benefits are accrued as a liability as the benefits are earned if the employees' rights to receive compensation are attributable to services already rendered and it is probable that the School District will compensate the employees for the benefits through paid time off or some other means. The School District records a liability for accumulated unused vacation time when earned for all employees with more than one year of service.

Sick leave benefits are accrued as a liability using the vesting method. The liability includes the employees who are currently eligible to receive termination benefits and those the School District has identified as probable of receiving payment in the future. The amount is based on accumulated sick leave and employees' wage rates at fiscal year end, taking into consideration any limits specified in the School District's termination policy. The School District records a liability for accumulated unused sick leave for all employees after 10 years of current service with the School District.

The entire compensated absences liability is reported on the government-wide financial statements.

On the governmental fund financial statements, compensated absences are recognized as liabilities and expenditures as payments come due to each period upon the occurrence of employee resignations and retirements. These amounts are recorded in the account "matured compensated absences payable" in the fund from which the employee will be paid.

G. Accrued Liabilities and Long-Term Liabilities

In general, governmental fund payables and accrued liabilities are reported as obligations of the funds regardless of whether they will be liquidated with current resources. However, compensated absences and special termination benefits that will be paid from governmental funds are reported as a liability in the fund statements to the extent that they will not be paid with current available expendable financial resources. The entire bonds and capital leases liabilities are reported as a liability in the government-wide financial statements.

H. Interfund Transactions

Exchange transactions between funds are reported as revenues in the seller funds and as expenditures in the purchaser funds. Flows of cash or goods from one fund to another without a requirement for repayment are reported as interfund transfers. Interfund transfers are reported as other financing sources/uses in governmental funds. Repayments from funds responsible for particular expenditures/expenses to the funds that initially paid for them are not presented on the financial statements. Interfund transfers between governmental funds are eliminated in the governmental statement of activities.

I. Restricted Assets

Restricted assets in the General Fund represent cash and cash equivalents whose use is limited by legal requirements. Restricted assets represent unexpended amounts required by statute to be set-aside by the School District for the purchase of textbooks and instructional materials. See Note 17 for additional information regarding set-asides.

J. Fund Balance Reserves

The School District reserves those portions of fund balance which are legally segregated for a specific future use or which do not represent available expendable resources and therefore are not available for appropriation or expenditure. Unreserved fund balance indicates that portion of fund balance which is available for appropriation in future periods. Fund balance reserves are established for contributions, encumbrances, property taxes, and textbooks and instructional materials. The reserve for property taxes represents taxes recognized as revenue under accounting principles generally accepted in the United States of America but not available for appropriations under State statute.

K. Estimates

The preparation of financial statements in conformity with accounting principles generally accepted in the United States of America requires management to make estimates and assumptions that affect the amounts reported in the financial statements and accompanying notes. Actual results may differ from those estimates.

L. Interfund Balances

On the fund financial statements, receivables and payables resulting from short-term interfund loans are classified as "Interfund Receivables" and "Interfund Payables." These amounts are eliminated in the governmental activities column of the statement of net assets.

M. Net Assets

Net assets represent the difference between assets and liabilities. Net assets invested in capital assets, net of related debt consists of capital assets, net of accumulated depreciation, reduced by the outstanding balances of any borrowings used for the acquisition, construction or improvement of those assets. Net assets are reported as restricted when there are limitations imposed on their use either through the enabling legislation adopted by the School District or through external restrictions imposed by creditors, grantors, or laws or regulations of other governments. Net assets restricted for other purposes include activities for food service operations and federal and state grants restricted to expenditures for specified purposes.

The School District applies restricted resources when an expense is incurred for purposes for which both restricted and unrestricted net assets are available.

Of the School District's \$1,569,930 in restricted net assets, none is restricted by enabling legislation.

N. Operating Revenues and Expenses

Operating revenues are those revenues that are generated directly from the primary activity of the proprietary fund. For the School District, these revenues are charges for services for self-insurance programs. Operating expenses are necessary costs incurred to provide the service that is the primary activity of the fund.

NOTE 3 – ACCOUNTABILITY

Accountability

At June 30, 2010, the Pay to Participate, Early Childhood Education, Title VI-B, Title I, Class Size Reduction and Miscellaneous Federal Grants Special Revenue Funds had deficit fund balances of \$43, \$17,962, \$26,343, \$39,577, \$10,817 and \$2,457, respectively, which were created by the application of accounting principles generally accepted in the United States of America. The General Fund provides transfers to cover deficit balances; however, this is done when cash is needed rather than when accruals occur.

NOTE 4 - BUDGETARY BASIS OF ACCOUNTING

While the School District is reporting financial position, results of operations, and changes in fund balances on the basis of accounting principles generally accepted in the United States of America (GAAP), the budgetary basis as provided by law is based upon accounting for certain transactions on a basis of cash receipts, disbursements, and encumbrances. The Statement of Revenues, Expenditures and Changes in Fund Balance - Budget and Actual (Budgetary Basis) – General Fund is presented on the budgetary basis to provide a meaningful comparison of actual results with the budget.

The major differences between the budget basis and GAAP basis are that:

- 1. Revenues are recorded when received in cash (Budget Basis) as opposed to when susceptible to accrual (GAAP basis).
- 2. Expenditures are recorded when paid in cash (Budget Basis) as opposed to when the liability is incurred (GAAP basis).
- 3. Encumbrances are treated as expenditures (Budget Basis) rather than as a reservation of fund balance (GAAP basis).

The following table summarizes the adjustments necessary to reconcile the GAAP and budgetary basis statements.

Net Change in Fund Balance

| | General Fund |
|----------------------|--------------|
| GAAP Basis | \$ 1,110,353 |
| Revenue Accruals | (907,529) |
| Expenditure Accruals | (210,564) |
| Encumbrances | (166,800) |
| Budget Basis | \$ (174,540) |

NOTE 5 - DEPOSITS AND INVESTMENTS

State statutes classify monies held by the School District into three categories.

Active deposits are public deposits necessary to meet current demands on the treasury. Such monies must be maintained either as cash in the School District treasury, in commercial accounts payable or withdrawable on demand, including negotiable order of withdrawal (NOW) accounts, or in money market deposit accounts.

Inactive deposits are public deposits that the Board of Education has identified as not required for use within the current five year period of designation of depositories. Inactive deposits must either be evidenced by certificates of deposit maturing not later than the end of the current period of designation of depositories, or by savings or deposit accounts including, but not limited to, passbook accounts.

Interim monies are those monies which are not needed for immediate use but which will be needed before the end of the current period of designation of depositories.

NOTE 5 - DEPOSITS AND INVESTMENTS (continued)

Interim monies may be deposited or invested in the following securities:

- 1. United States treasury notes, bills, bonds, or other obligations of or securities issued by the United States treasury or any other obligation guaranteed as to the payment of principal and interest by the United States;
- 2. Bonds, notes, debentures, or other obligations of or securities issued by any federal government agency or instrumentality, including, but not limited to, the federal national mortgage association, federal home loan bank, federal farm credit bank, federal home loan mortgage corporation, government national mortgage association, and student loan marketing association. All federal agency securities shall be direct issuances of federal government agencies or instrumentalities;
- 3. Written repurchase agreements in the securities listed above, provided that the market value of the securities subject to the repurchase agreement must exceed the principal value of the agreement by at least two percent and be marked to market daily, and that the term of the agreement must not exceed thirty days;
- 4. Bonds and other obligations of the State of Ohio;
- 5. Interim deposits in the eligible institutions applying for interim money as provided in section 135.08 of the Revised Code;
- No-load money market mutual funds consisting exclusively of obligations described in division (1) or
 (2) and repurchase agreements secured by such obligations, provided that investments in securities described in this division are made only through eligible institutions;
- 7. The State Treasurer's investment pool (STAR Ohio);
- 8. Certain bankers' acceptances for a period not to exceed one hundred eighty days and commercial paper notes for a period not to exceed one hundred eighty days in an amount not to exceed twenty-five percent of the interim moneys available for investment at any one time;
- 9. Linked deposits as authorized by ordinance adopted pursuant to section 135.80 of the Revised Code;
- 10. Commercial paper notes issued by any entity that is defined in division (D) of section 1705.01 of the Revised Code and has assets exceeding five hundred million dollars, and to which notes are rated at the time of purchase in the highest classification established by at least two standard rating services; the aggregate value of the notes does not exceed ten percent of the aggregate value of the outstanding commercial paper of the issuing corporation; the notes mature no later than one hundred eighty days after purchase; and
- 11. Bankers' acceptances of banks that are members of the federal deposit insurance corporation to which both the obligations are eligible for purchase by the federal reserve system and the obligations mature no later than one hundred eighty days after purchase.

Protection of the School District's deposits is provided by the Federal Deposit Insurance Corporation (FDIC), by eligible securities pledged by the financial institution as security for repayment, by surety company bonds deposited with the treasurer by the financial institution or by a single collateral pool established by the financial institution to secure the repayment of all public money deposited with the institution.

NOTE 5 - DEPOSITS AND INVESTMENTS (continued)

Investments in stripped principal or interest obligations reverse repurchase agreements and derivatives are prohibited. The issuance of taxable notes for the purpose of arbitrage, the use of leverage and short selling are also prohibited. An investment must mature within five years from the date of purchase unless matched to a specific obligation or debt of the School District, and must be purchased with the expectation that it will be held to maturity.

Investments may only be made through specified dealers and institutions. Payment for investments may be made only upon delivery of the securities representing the investments to the Treasurer or qualified trustee or, if the securities are not represented by a certificate, upon receipt of confirmation of transfer from the custodian.

Cash on Hand At year end, the School District had \$50 in undeposited cash on hand which is included on the financial statements of the School District as part of Equity in Pooled Cash and Cash Equivalents.

Deposits Custodial credit risk is the risk that in the event of a bank failure, the School District's deposits may not be returned to it. According to state law, public depositories must give security for all public funds on deposit in excess of those funds that are insured by the Federal Deposit Insurance Corporation (FDIC) or by any other agency of instrumentality of the federal government. These institutions may either specifically collateralize individual accounts in lieu of amounts insured by the FDIC, or may pledge a pool of government securities valued at least 105% of the total value of public monies on deposit at the institution. The School District's policy is to deposit money with financial institutions that are able to abide by the laws governing insurance and collateral of public funds.

As of June 30, 2010, the School District's bank balance of \$501,167 was either covered by FDIC or collateralized by the financial institutions' public entity deposit pools in the manner described above.

Investments As of June 30, 2010, the School District had the following investments and maturities:

| | | | Weighted |
|------------------|----|--------------|----------|
| | | | Average |
| | С | arrying/Fair | Maturity |
| | | Value | (Years) |
| STAR Ohio | \$ | 4,632,757 | < 1 year |
| Total Investment | \$ | 4,632,757 | |

Interest rate risk – Interest rate risk is the risk that changes in interest rates will adversely affect the fair value of an investment. The School District manages it exposure to declines in fair values by limiting the weighted average maturity of its investment portfolio. The School District has no investment policy.

Credit risk – Credit risk is the risk that an issuer or other counterparty to an investment will not fulfill its obligations. The School District limits their investments to STAROhio and certificates of deposit. Investments in STAROhio were rated AAAm by Standard & Poor's. The School District has no investment policy.

Concentration of credit risk – Concentration of credit risk is the risk of loss attributed to the magnitude of a government's investment in a single issuer. The School District invests only in investments that are allowable per the Ohio Revised Code. The School District has invested 100 percent in STAROhio. The School District has no investment policy.

Custodial credit risk – Custodial credit risk is the risk that in the event of the failure of the counterparty, the School District will not be able to recover the value of its investments or collateral securities that are in the possession of an outside party. All of the School District's securities are either insured and registered in the name of the School District or at least registered in the name of the School District. The School District has no investment policy.

NOTE 6 - PROPERTY TAXES

Property taxes are levied and assessed on a calendar year basis while the School District fiscal year runs from July through June. First half tax collections are received by the School District in the second half of the fiscal year. Second half distributions occur in the first half of the following fiscal year.

Property taxes include amounts levied against all real, public utility and tangible personal property (used in business) located in the School District. Real property tax revenue received in calendar year 2010 represents collections of calendar year 2009 taxes. Real property taxes received in calendar year 2010 were levied after April 1, 2009, on the assessed value listed as of January 1, 2009, the lien date. Assessed values for real property taxes are established by State law at thirty-five percent of appraised market value. Real property taxes are payable annually or semi-annually. If paid annually, payment is due December 31; if paid semi-annually, the first payment is due December 31 with the remainder payable by June 20. Under certain circumstances, State statute permits alternate payment dates to be established.

Public utility property tax revenue received in calendar year 2010 represents collections of calendar year 2009 taxes. Public utility real and tangible personal property taxes received in calendar year 2010 became a lien on December 31, 2008, were levied after April 1, 2009, and are collected in 2010 with real property taxes. Public utility real property is assessed at thirty-five percent of true value; public utility tangible personal property currently is assessed at varying percentages of true value.

Tangible personal property tax revenue received during calendar year 2010 (other than public utility property tax) represents the collection of 2010 taxes levied against local and inter-exchange telephone companies. Tangible personal property tax on business inventory, manufacturing machinery and equipment, and furniture and fixtures is no longer levied and collected. The October 2008 tangible personal property tax settlement was the last property tax settlement for general personal property taxes. Tangible personal property taxes received from telephone companies in calendar year 2010 were levied after April 1, 2009, on the value as of December 31, 2009. Payments by multi-county taxpayers are due September 20. Single county taxpayers may pay annually or semi-annually. If paid annually, payment is due April 30; if paid semi-annually, the first payment is due April 30, with the remainder payable by September 20. Tangible personal property taxes paid by April 30 are usually received by the School District prior to June 30.

The assessed values upon which fiscal year 2010 taxes were collected are:

| | 2009 Seco Half Collec | | 2010 First- Half Collections | | |
|--|--------------------------|---------|---------------------------------|---------|--|
| | Amount | Percent | Amount | Percent | |
| Agricultural/Residential and Other Real Estate | \$ 75,738,590 | 94.19% | \$ 76,113,430 | 94.58% | |
| Public Utility | 3,655,840 | 4.55% | 3,820,350 | 4.75% | |
| Tangible Personal Property | 1,011,980 | 1.26% | 538,880 | 0.67% | |
| Total Assessed Value | \$ 80,406,410 | 100.00% | \$ 80,472,660 | 100.00% | |
| Tax rate per \$1,000 of assessed valuation | \$ 34.70 | | \$ 34.70 | | |

NOTE 6 - PROPERTY TAXES (continued)

The School District receives property taxes from Ross County. The County Auditor periodically advances to the School District its portion of the taxes collected. Second-half real property tax payments collected by the County by June 30, 2010, are available to finance fiscal year 2010 operations. The amount available to be advanced can vary based on the date the tax bills are sent.

Accrued property taxes receivable represents delinquent taxes outstanding and real property, tangible personal property, and public utility taxes which became measurable as of June 30, 2010. Although total property tax collections for the next fiscal year are measurable, only the amount available as an advance at June 30 is intended to finance current fiscal year operations. The receivable is therefore offset by a credit to deferred revenue for that portion not intended to finance current year operations. The amount available as an advance at June 30, 2010, was \$234,368 in the General Fund, \$4,272 in the Non-major Classroom Facilities Maintenance Special Revenue Fund, \$19,654 in the Non-major Debt Service Fund, and \$15,306 in the Non-major Permanent Improvement Capital Projects Fund.

NOTE 7 - RECEIVABLES

Receivables at June 30, 2010 consisted of property taxes, interfund activity, and intergovernmental grants. All receivables are considered collectible in full due to the ability to foreclose for the nonpayment of taxes, the stable condition of State programs, and the current fiscal year guarantee of federal funds.

A summary of the principal items of intergovernmental receivables is as follows:

| | Total | | |
|------------------------------------|-------|---------|--|
| General Fund | \$ | 4,835 | |
| Non-Major Funds | | | |
| School Lunchroom | | 31,444 | |
| High Schools that Work | | 836 | |
| Title II-D | | 2,316 | |
| Early Childhood Education | | 20,655 | |
| Special Education, Title VI-B | | 297,470 | |
| Title I | | 232,739 | |
| Title II-A | | 13,938 | |
| Total Intergovernmental Receivable | \$ | 604,233 | |

NOTE 8 - CAPITAL ASSETS

A summary of the changes in capital assets during fiscal year 2010 follows:

| Governmental Activities | Balance at 6/30/2009 | Additions | Deletions | Balance at 6/30/2010 | |
|---|----------------------|------------|-------------|----------------------|--|
| Capital Assets, Not Being Depreciated Land | \$ 35,188 | \$ - | \$ - | \$ 35,188 | |
| Construction in Progress | 60,293 | | (60,293) | _ | |
| Total Capital Assets, Not Being Depreciated | 95,481 | - | (60,293) | 35,188 | |
| Capital Assets, Being Depreciated | | | | | |
| Land Improvements | 1,121,027 | - | - | 1,121,027 | |
| Buildings and Building Improvements | 22,654,760 | 1,219,840 | - | 23,874,600 | |
| Furniture and Equipment | 1,403,542 | 338,482 | (79,705) | 1,662,319 | |
| Vehicles | 1,262,468 | 77,450 | - | 1,339,918 | |
| Infrastructure | 102,496 | - | - | 102,496 | |
| Textbooks | 357,341 | - | - | 357,341 | |
| Total Capital Assets, Being Depreciated | 26,901,634 | 1,635,772 | (79,705) | 28,457,701 | |
| Accumulated Depreciation | | | | | |
| Land Improvements | (460,275) | (43,970) | - | (504,245) | |
| Buildings and Building Improvements | (7,035,452) | (699,379) | - | (7,734,831) | |
| Furniture and Equipment | (717,968) | (122,165) | 28,890 | (811,243) | |
| Vehicles | (1,025,547) | (52,420) | _ | (1,077,967) | |
| Infrastructure | (30,086) | (7,989) | - | (38,075) | |
| Textbooks | (357,341) | _ | _ | (357,341) | |
| Total Accumulated Depreciation | (9,626,669) | (925,923) | 28,890 | (10,523,702) | |
| Total Capital Assets Being Depreciated, Net | 17,274,965 | 709,849 | (50,815) | 17,933,999 | |
| Governmental Activities Capital Assets, Net | \$ 17,370,446 | \$ 709,849 | \$(111,108) | \$ 17,969,187 | |

Depreciation expense was charged to governmental functions as follows:

| Instruction: | |
|---|-----------|
| Regular | \$673,917 |
| Vocational | 284 |
| Support Services: | |
| Administration | 17,516 |
| Operation and Maintenance of Plant | 114,259 |
| Pupil Transportation | 57,867 |
| Operation of Non-Instructional Services | 8,052 |
| Extracurricular Activities | 54,028 |
| Total | \$925,923 |

NOTE 9 - RISK MANAGEMENT

The School District is exposed to various risks of loss related to torts; theft of, damage to, and destruction of assets; errors and omissions; injuries to employees; and natural disasters. During fiscal year 2010, the School District contracted with the Ohio School Plan for property, fleet, and liability insurance coverage.

Coverages provided by the Ohio School Plan are as follows:

| Building and Contents - replacement cost (\$1,000 deductible) | \$33,314,558 |
|---|--------------|
| Automobile Liability (comprehensive and collision – | |
| \$1,000 deductible - buses, \$500 deductible - all other automobiles) | 3,000,000 |
| General Liability | |
| Per occurrence | 3,000,000 |
| Total per year | 5,000,000 |

Settled claims have not exceeded this commercial coverage in any of the past three years. For fiscal year 2010, the School District reviewed its insurance policies and adjusted certain coverages as it deemed appropriate.

For fiscal year 2010, the School District participated in the Ohio School Boards Association Workers Compensation Group Rating Plan (GRP), an insurance purchasing pool (Note 16). The intent of the GRP is to achieve the benefit of a reduced premium for the School District by virtue of its grouping and representation with other participants in the GRP. The workers compensation experience of the participating school districts is calculated as one experience and a common premium rate is applied to all school districts in the GRP. Each participant pays its workers compensation premium to the State based on the rate for the GRP rather than its individual rate. Total savings are then calculated and each participant's individual performance is compared to the overall savings percentage of the GRP. A participant will then either receive money from or be required to contribute to the Equity Pooling Fund. This equity pooling arrangement ensures that each participant shares equally in the overall performance of the GRP. Participation in the GRP is limited to school districts that can meet the GRP's selection criteria. The firm of CompManagement provides administrative, cost control and actuarial services to the GRP.

Beginning July 1, 2009, the School District became a member the restructured Ross County School Employees Insurance Consortium, an insurance purchasing pool (Note 16), consisting of seven school districts within Ross County. The intent of the Consortium is to achieve the benefit of a reduced health insurance premium for the School District by virtue of its grouping and representation with other participants in the Consortium.

Changes in claims activity for the past two fiscal years are as follows:

| | В | alance at | | | | | Bala | nce at End of |
|------|-------|--------------|--------|---------------|-------|-------------|------|---------------|
| | Begin | ning of Year | Curren | t Year Claims | Clair | ms Payments | | Year |
| 2009 | \$ | 288,733 | \$ | 968,320 | \$ | 1,062,052 | \$ | 195,001 |
| 2010 | | 195,001 | | 419,081 | | 614,082 | | - |

NOTE 10- DEFINED BENEFIT PENSION PLANS

A. School Employees Retirement System

The School District contributes to the School Employees Retirement System of Ohio (SERS), a cost-sharing multiple employer defined benefit pension plan. SERS provides retirement, disability, and survivor benefits; annual cost-of-living adjustments; and death benefits to plan members and beneficiaries. Authority to establish and amend benefits is provided by state statute per Chapter 3309 of the Ohio Revised Code. SERS issues a publicly available, stand-alone financial report that includes financial statements and required supplementary information. That report may be obtained by contacting SERS, 300 East Broad Street, Suite 100, Columbus, Ohio 43215-3746 or by calling toll free (800) 878-5853. It is also posted on SERS' website at www.ohsers.org, under *Employers/Audit Resources*.

Plan members are required to contribute 10 percent of their annual covered salary and the School District is required to contribute at an actuarially determined rate. The current School District rate is 14 percent of annual covered payroll. The Retirement Board acting with the advice of the actuary, allocates the employer contribution rate among four of the funds (Pension Trust Fund, Death Benefit Fund, Medicare B Fund, and Health Care Fund) of the System. For fiscal year 2010, the allocation to pension and death benefits is 12.78 percent. The remaining 1.22 percent of the 14 percent employer contribution rate is allocated to the Health Care and Medicare B Fund. The School District's contributions to SERS for the fiscal years ended June 30, 2010, 2009 and 2008 were \$205,940, \$109,049, and \$126,233, respectively; 54% has been contributed for fiscal year 2010 and 100% for the fiscal years 2009 and 2008. \$94,525 represents the unpaid contribution for fiscal year 2010.

B. State Teachers Retirement System

State Teachers Retirement System of Ohio (STRS Ohio) is a cost-sharing, multiple-employer public employee retirement system.

STRS Ohio is a statewide retirement plan for licensed teachers and other faculty members employed in the public schools of Ohio or any school, community school, college, university, institution or other agency controlled, managed and supported, in whole or in part, by the state or any political subdivision thereof.

Plan Options – New members have a choice of three retirement plan options. In addition to the Defined Benefit (DB) Plan, new members are offered a Defined Contribution (DC) Plan and a Combined Plan. The DC Plan allows members to allocate all their member contributions and employer contributions equal to 10.5 percent of earned compensation among various investment choices. The Combined Plan offers features of the DC Plan and the DB Plan. In the Combined Plan, member contributions are allocated to investment choices by the member, and employer contributions are used to fund a defined benefit payment at a reduced level from the regular DB Plan. Contributions into the DC Plan and the Combined Plan are credited to member accounts as employers submit their payroll information to STRS Ohio, generally on a biweekly basis. DC and Combined Plan members will transfer to the DB Plan during their fifth year of membership unless they permanently select the DC or Combined Plan.

NOTE 10- DEFINED BENEFIT PENSION PLANS (continued)

DB Plan Benefits – Plan benefits are established under Chapter 3307 of the Revised Code. Any member may retire who has (i) five years of service credit and attained age 60; (ii) 25 years of service credit and attained age 55; or (iii) 30 years of service credit regardless of age. The annual retirement allowance, payable for life, is the greater of the "formula benefit" or the "money-purchase benefit" calculation. Under the "formula benefit," the retirement allowance is based on years of credited service and final average salary, which is the average of the member's three highest salary years. The annual allowance is calculated by using a base percentage of 2.2% multiplied by the total number of years of service credit is calculated at 2.5%. An additional one-tenth of a percent is added to the calculation of every year of earned Ohio service over 31 years (2.6% for 32 years, 2.7% for 33 years and so on) until 100% of final average salary is reached. For members with 35 or more years of Ohio contributing service, the first 30 years will be calculated at 2.5% instead of 2.2%. Under the "money-purchase benefit" calculation, a member's lifetime contributions plus interest at specified rates are matched by an equal amount from other STRS Ohio funds. This total is then divided by an actuarially determined annuity factor to determine the maximum annual retirement allowance.

DC Plan Benefits – Benefits are established under Sections 3307.80 to 3307.89 of the Revised Code. For members who select the DC Plan, all member contributions and employer contributions at a rate of 10.5% are placed in an investment account. The member determines how to allocate the member and employer money among various investment choices. A member is eligible to receive a retirement benefit at age 50 and termination of employment. The member may elect to receive a lifetime monthly annuity or a lump-sum withdrawal. Employer contributions into members' accounts are vested after the first anniversary of the first day of paid service. Members in the DC Plan who become disabled are entitled only to their account balance. If a member dies before retirement benefits begin, the member's designated beneficiary is entitled to receive the member's account balance.

Combined Plan Benefits – Member contributions are allocated by the member, and employer contributions are used to fund a defined benefit payment. A member's defined benefit is determined by multiplying 1% of the member's final average salary by the member's years of service credit. The defined benefit portion of the Combined Plan payment is payable to a member on or after age 60. The defined contribution portion of the account may be taken as a lump sum or converted to a lifetime monthly annuity at age 50.

A retiree of STRS Ohio or another Ohio public retirement system is eligible for reemployment as a teacher following the elapse of two months from the date of retirement. Contributions are made by the reemployed member and employer during the reemployment. Upon termination of reemployment or age 65, whichever comes later, the retiree is eligible for an annuity benefit or equivalent lump-sum payment in addition to the original retirement allowance. A reemployed retiree may alternatively receive a refund of only member contributions with interest before age 65, once employment is terminated.

Benefits are increased annually by 3% of the original base amount for DB Plan participants.

The DB and Combined Plans offer access to health care coverage to eligible retirees who participated in the plans and their eligible dependents. Coverage under the current program includes hospitalization, physicians' fees, prescription drugs and partial reimbursement of monthly Medicare Part B premiums. By Ohio law, health care benefits are not guaranteed.

A DB or Combined Plan member with five or more years' credited service who becomes disabled may qualify for a disability benefit. Eligible spouses and dependents of members who die before retirement may qualify for survivor benefits. A death benefit of \$1,000 is payable to the beneficiary of each deceased retired member who participated in the DB Plan. Death benefit coverage up to \$2,000 can be purchased by participants in the DB, DC or Combined Plans. Various other benefits are available to members' beneficiaries.

NOTE 10- DEFINED BENEFIT PENSION PLANS (continued)

Chapter 3307 of the Revised Code provides statutory authority for member and employer contributions. Contribution rates are established by the State Teachers Retirement Board, upon recommendations of its consulting actuary, not to exceed statutory maximum rates of 10% for members and 14% for employers.

For the fiscal years ended June 30, 2010, 2009, and 2008, plan members were required to contribute 10 percent of their annual covered salaries. For these fiscal years, the School District was required to contribute 14 percent; 13 percent was the portion used to fund pension obligations. Contribution rates are established by STRS Ohio, upon recommendations of its consulting actuary, not to exceed statutory maximum rates of 10% for members and 14% for employers. The School District's required contributions for pension obligations to STRS Ohio for the fiscal years ended June 30, 2010, 2009, and 2008 were \$559,773, \$583,655, and \$606,699, respectively; 83% has been contributed for the fiscal year 2010 and 100% for the fiscal years 2009 and 2008. \$92,608 represents the unpaid contribution for fiscal year 2010 and is recorded as a liability within the respective funds.

STRS Ohio issues a stand-alone financial report. Copies of STRS Ohio's Comprehensive Annual Financial Report can be requested by writing to STRS Ohio, 275 E. Broad St., Columbus, OH 43215-3771, by calling (888) 227-7877, or by visiting the STRS Ohio website at www.strsoh.org.

C. Social Security System

Effective July 1, 1991, all employees not otherwise covered by the School Employees Retirement System or the State Teachers Retirement System have an option to choose Social Security or the School Employees Retirement System/State Teachers Retirement System. As of June 30, 2010, no members of the Board of Education has elected Social Security. The Board's liability is 6.2 percent of wages paid.

NOTE 11 - POSTEMPLOYMENT BENEFITS

A. State Teachers Retirement System

STRS Ohio administers a pension plan that is comprised of: a defined benefit plan; a self-directed defined contribution plan and a combined plan which is a hybrid of the defined benefit and defined contribution plan.

Ohio law authorizes STRS Ohio to offer a cost-sharing, multiple-employer health care plan. STRS Ohio provides access to health care coverage to eligible retirees who participated in the defined benefit or combined plans. Coverage under the current program includes hospitalization, physicians' fees, prescription drugs and reimbursement of monthly Medicare Part B premiums.

Pursuant to 3307 of the Revised Code, the Retirement Board has discretionary authority over how much, if any, of the associated health care costs will be absorbed by STRS Ohio. All benefit recipients, for the most recent year, pay a portion of the health care costs in the form of a monthly premium.

STRS Ohio issues a stand-alone financial report. Interested parties can view the most recent Comprehensive Annual Financial Report by visiting <u>www.strsoh.org</u> or by requesting a copy by calling toll-free 1-888-227-7877.

Under Ohio law, funding for post-employment health care may be deducted from employer contributions. Of the 14 percent employer contribution rate, 1 percent of covered payroll was allocated to post-employment health care for the years ended June 30, 2010, 2009 and 2008. The 14 percent employer contribution rate is the maximum rate established under Ohio law. For the School District, these amounts equaled \$43,218, \$45,498, and \$46,353, for fiscal years 2010, 2009, and 2008, respectively, which equaled the required contributions for those years.

NOTE 11 - POSTEMPLOYMENT BENEFITS (continued)

B. School Employees Retirement System

In addition to a cost-sharing multiple-employer defined benefit pension plan, the School Employees Retirement System of Ohio (SERS) administers two postemployment benefit plans.

Medicare Part B Plan

The Medicare B plan reimburses Medicare Part B premiums paid by eligible retirees and beneficiaries as set forth in Ohio Revised Code 3309.69. Qualified benefit recipients who pay Medicare Part B premiums may apply for and receive a monthly reimbursement from SERS. The reimbursement amount is limited by statute to the lesser of the January 1, 1999 Medicare Part B premium or the current premium. The Medicare Part B premium for calendar year 2010 was \$96.40 for most participants, but could be as high as \$353.60 per month depending on their income. SERS' reimbursement to retirees was \$45.50.

The Retirement Board, acting with the advices of the actuary, allocates a portion of the current employer contribution rate to the Medicare B Fund. For fiscal years 2010, 2009, and 2008 the actuarially required allocations were 0.76 percent, 0.75 percent, and 0.66 percent. The School District's contributions for the fiscal years ended June 30, 2010, 2009, and 2008, were \$9,513, \$9,676, and \$9,574, respectively, which were equal to the required allocations for each year.

Health Care Plan

Ohio Revised Code 3309.375 and 3309.69 permit SERS to offer health care benefits to eligible retirees and beneficiaries. SERS' Retirement Board reserves the right to change or discontinue any health plan or program. SERS offers several types of health plans from various vendors, including HMOs, PPOs, Medicare Advantage and traditional indemnity plans. A prescription drug program is also available to those who elect health coverage. SERS employs two third-party administrators and a pharmacy benefit manager to manage the self-insurance and prescription drug plans, respectively.

The Ohio Revised Code provides the statutory authority to fund SERS' postemployment benefits through employer contributions. Active members do not make contributions to the postemployment benefit plans.

The Health Care Fund was established under, and is administered in accordance with, Internal Revenue Code 105(e). Each year after the allocation for statutorily required benefits, the Retirement Board allocates the remainder of the employer 14 percent contribution to the Health Care Fund. An additional health care surcharge on employers is collected for employees earning less than an actuarially determined minimum compensation amount, pro-rated according to service credit earned. Statutes provide that no employer shall pay a health care surcharge greater than 2 percent of that employer's SERS-covered payroll; nor may SERS collect in aggregate more than 1.5 percent of the total statewide SERS-covered payroll for the health care surcharge. For fiscal year 2010, the minimum compensation level was established at \$35,800. The surcharge added to the unallocated portion of the 14 percent employer contribution rate is the total amount assigned to the Health Care Fund. For the School District, the contributions assigned to health care, including the surcharge, during the 2010, 2009, and 2008 fiscal years equaled \$29,362, \$71,068, and \$70,238, respectively, which were the required allocations for each year.

The SERS Retirement Board establishes the rules for the premiums paid by the retirees for health care coverage for themselves and their dependents or for their surviving beneficiaries. Premiums vary depending upon the plan selected, qualified years of service, Medicare eligibility, and retirement status.

NOTE 11 - POSTEMPLOYMENT BENEFITS (continued)

The financial reports of SERS' Health Care and Medicare B plans are included in its *Comprehensive Annual Financial Report*. The report can be obtained by contacting SERS, 300 East Broad Street, Suite 100, Columbus, Ohio 43215-3746 or by calling toll free (800) 878-5853. It is also posted on SERS website at <u>www.ohsers.org</u> under *Employers/Audit Resources*.

NOTE 12 - EMPLOYEE BENEFITS

A. Compensated Absences

The criteria for determining vacation and sick leave components are derived from negotiated agreements and State laws. Classified employees earn ten to twenty days of vacation per fiscal year, depending upon length of service. Accumulated, unused vacation time is paid to classified employees and administrators upon termination of employment. Teachers do not earn vacation time. Teachers, administrators, and classified employees earn sick leave at the rate of one and one-fourth days per month. Sick leave may be accumulated up to a maximum of 225 days for all personnel. Upon retirement, payment is made for thirty percent of accrued, but unused sick leave credit to a maximum of 60 days.

B. Life and Accident Insurance

The School District provides life insurance and accidental death and dismemberment insurance to most employees through The Hartford Insurance Company. The School District has elected to provide employee medical/surgical benefits, vision and prescription drug benefits through the Ross County School Employees Insurance Consortium. The employees share the cost of the monthly premium with the Board. The premium varies per employee depending on the terms of the union contract.

C. Retirement Incentive

The School District has a retirement incentive program. Participation is open to classified employees and administrators who have at least ten years of consecutive service with the School District immediately preceding retirement and 1) have at least thirty years of service credit, or 2) have completed twenty years of service credit and are eligible for retirement under one of the State Retirement Systems. Participation is also open to certified employees who have at least ten years of service credit, or 2) have completed twenty preceding retirement and 1) have at least ten years of consecutive service with the School District immediately preceding retirement and 1) have at least ten years of service credit, or 2) have completed twenty-five years of service credit and are eligible for retirement under one of the State Retirement Systems. The employee must submit a written notice of retirement by June 1 for classified employees and administrators and June 15 for certified employees, with the effective date prior to the beginning of the following school year.

The incentive payment is a percentage of the employee's final salary (excluding supplemental contracts) based on total service credit as follows:

| Years of Service | | |
|------------------|------------------|--------------|
| (Classified/ | Years of Service | Percent of |
| Administrators) | (Certified) | Final Salary |
| 20/30 | 30 | 35% |
| 21/31 | 31 | 25% |
| 22/32 | 32 | 15% |
| 23/33 | 33 | 10% |
| 24/34 | 34 | 5% |

NOTE 12 - EMPLOYEE BENEFITS (continued)

Upon proof of retirement, an employee may choose to receive payment within 120 days. Retirement incentive payments are classified as liabilities in the fund financial statements only to the extent they are due for payment during the current year. Payments are classified as "Early Retirement Incentive" in the balance sheet and statement of net assets.

NOTE 13 - CAPITAL LEASES - LESSEE DISCLOSURE

During 2010 the School District entered into a capital lease for copiers. In previous fiscal years, the School District entered into capital leases for equipment and furniture and fixtures. Capital lease payments have been reclassified and are reflected as debt service expenditures in the financial statements for the governmental funds.

The following is a schedule of the future long-term minimum lease payments required under the capital leases and the present value of the minimum lease payments as of June 30, 2010.

| Fiscal Year Ending June 30, | Amount |
|---|------------|
| 2011 | \$ 47,758 |
| 2012 | 36,910 |
| 2013 | 19,556 |
| 2014 | 19,556 |
| 2015 | 1,623 |
| Total | 125,403 |
| Less Amount Representing Interest | (18,197) |
| Present Value of Net Minimum Lease Payments | \$ 107,206 |

NOTE 14 - LONG-TERM OBLIGATIONS

The changes in the School District's long-term obligations during fiscal year 2010 were as follows:

| | 0 | Principal outstanding 06/30/09 | A | dditions | De | eductions | С | Principal Outstanding 06/30/10 | D | ue in One Year |
|--|----|--------------------------------------|----|----------|----|-----------|----|--------------------------------------|----|-------------------|
| School Improvement General Obligation Bonds 5.25% | \$ | 1,290,000 | \$ | | \$ | 75.000 | \$ | 1,215,000 | \$ | 85,000 |
| C | Φ | , , | φ | | φ | , | φ | , , | Φ | , |
| Capital Leases | | 54,849 | | 86,359 | | 34,002 | : | 107,206 | | 34,140 |
| Compensated Absences | | 396,988 | | 631,661 | | 569,805 | | 458,844 | | 11,858 |
| Total Long-Term Obligations | \$ | 1,741,837 | \$ | 718,020 | \$ | 678,807 | \$ | 1,781,050 | \$ | 130,998 |

On July 10, 1998, the School District issued long-term general obligation bonds in the amount of \$1,945,800, as a result of the School District being approved for a \$15,430,564 school facilities loan through the State Department of Education for the construction of an education complex. The 5.25% bonds will be retired in December 2021 and are being paid from the debt service fund. As a requirement of the loans, the School District was required to pass a 3.7 mill levy. The 3.7 mill levy, of which .25 mill was to be used for the retirement of the loan and .25 mill was to be used for the retirement of the long-term bonds issued, will be in effect for twenty-three years.

NOTE 14 - LONG-TERM OBLIGATIONS (continued)

The Paint Valley Local School District has been notified by the Ohio School Facilities Commission that they will not be responsible for repaying the \$15,430,564 classroom facilities loan to the State because the School District's adjusted valuation per pupil was less than the state-wide median adjusted valuation per pupil. In lieu of the repayment, the School District must set aside the funds that would have been used for repayment for facilities maintenance. As part of this process, the School District must submit a maintenance plan to the Ohio School Facilities Commission every five years until the twenty-three year period expires. If the School District's adjusted valuation per pupil increases above the state-wide median adjusted valuation during the twenty-three year period, the School District may become responsible for repayment of a portion of the State's contribution.

Capital leases will be paid from the General Fund. The compensated absences will be paid from the funds from which the employees' salaries are paid, with the General Fund being the most significant fund.

The School District's overall legal debt margin was \$6,188,947 with an unvoted debt margin of \$80,473.

Principal and interest requirements to retire general obligation debt outstanding at June 30, 2010, are as follows:

| Year | Principal | Interest | Total |
|-----------|-------------|-----------|-------------|
| 2011 | \$85,000 | \$60,443 | \$145,443 |
| 2012 | 90,000 | 55,849 | 145,849 |
| 2013 | 95,000 | 51,171 | 146,171 |
| 2014 | 95,000 | 46,527 | 141,527 |
| 2015 | 105,000 | 41,470 | 146,470 |
| 2016-2020 | 605,000 | 118,170 | 723,170 |
| 2021-2022 | 140,000 | 3,640 | 143,640 |
| Totals | \$1,215,000 | \$377,270 | \$1,592,270 |

NOTE 15 - JOINTLY GOVERNED ORGANIZATIONS

South Central Ohio Computer Association - The School District is a participant in the South Central Ohio Computer Association (SCOCA) which is a computer consortium. SCOCA is an association of public school districts within the boundaries of Highland, Adams, Pickaway, Gallia, Pike, Scioto, Brown, Ross, Jackson, Vinton and Lawrence Counties. The organization was formed for the purpose of applying modern technology with the aid of computers and other electronic equipment to administrative and instructional functions among member school districts. The governing board of SCOCA consists of two representatives from each of the participating member counties, two school treasurers, plus one representative from the fiscal agent. The School District paid SCOCA \$81,884 for services provided during the year. Financial information can be obtained from their fiscal agent, the Pike County CTC District Treasurer, at P.O. Box 577, 23365 St. Rt. 124, Piketon, Ohio 45661.

Pickaway-Ross County Career and Technical Center (CTC) - The Pickaway-Ross County CTC is a distinct political subdivision of the State of Ohio operated under the direction of a Board consisting of eleven representatives from the various City and County Boards within Pickaway and Ross Counties, each of which possesses its own budgeting and taxing authority. To obtain financial information write to the Pickaway-Ross County CTC, Ben Vanhorn, who serves as Treasurer, at 895 Crouse Chapel Road, Chillicothe, Ohio 45601.

NOTE 15 - JOINTLY GOVERNED ORGANIZATIONS (continued)

Great Seal Education Network of Tomorrow - The Great Seal Education Network of Tomorrow is a regional council of governments (the Council) consisting of twelve city, local, and joint vocational school districts, two educational service centers and the Ohio University-Chillicothe Campus for the purpose of promoting the use of advanced telecommunications and technology to provide enhanced educational opportunities to the communities of Ross and Pickaway Counties. The Council is operated under the direction of a Board of Directors consisting of one representative (the superintendent or another person appointed by the board of education) of each of the members, each of which possess its own budgeting and taxing authority. The School District did not pay for any services provided during the year. To obtain financial information, write to the Ohio University-Chillicothe Campus, who acts as fiscal agent, at 571 West Fifth Street, Chillicothe, Ohio 45601.

NOTE 16 - INSURANCE PURCHASING POOLS

Ross County School Employees Insurance Consortium - The Ross County School Employees Insurance Consortium (the "Consortium"), a shared risk pool, currently operates to provide medical and dental insurance coverage to enrolled employees of the consortium members and to eligible dependents of those enrolled employees. Seven school districts within Ross County and its surrounding area have entered into an agreement with the Ross-Pike Educational Service District to form the Ross County School Employees Insurance Consortium. The overall objectives of the Consortium are to formulate and administer a program of medical and dental insurance for the benefit of the Consortium members' employees and their dependents, to obtain lower costs for insurance coverage, and to secure cost control by implementing a program of comprehensive loss control. The Consortium's business and affairs are managed by a Council consisting of one representative for each participating school. The participating school districts pay an administrative fee to the fiscal agent to cover the costs of administering the Consortium.

Accordingly, the Ross County School Employees Insurance Consortium is not part of the School District and its operations are not included as part of the reporting entity. To obtain financial information, write to the Ross-Pike Educational Service District, Erin Kirby who serves as Treasurer, at 475 Western Avenue, Chillicothe, Ohio 45601.

Ohio School Boards Association Workers' Compensation Group Rating Plan - The School District participates in the Ohio School Boards Association Workers' Compensation Group Rating Plan (GRP), an insurance purchasing pool. The GRP's business and affairs are conducted by a three member Board of Directors consisting of the President, the President-Elect and the Immediate Past President of the OSBA. The Executive Director of the OSBA, or his designee, serves as coordinator of the program. Each year, the participating school districts pay an enrollment fee to the GRP to cover the costs of administering the program.

NOTE 17 - SET-ASIDE CALCULATIONS AND FUND RESERVES

The School District is required by State statute to annually set aside in the General Fund an amount based on a statutory formula for the purchase of textbooks and other instructional materials and an equal amount for the acquisition or construction of capital improvements. Amounts not spent by year-end or offset by similarly restricted resources received during the year must be held in restricted cash at year-end and carried forward to be used for the same purposes in future years.

NOTE 17 - SET-ASIDE CALCULATIONS AND FUND RESERVES (continued)

The following cash basis information describes the change in the year-end set-aside amounts for textbooks and capital acquisition. Disclosure of this information is required by State statute.

| | Textbooks | Capital Acquisition |
|--|------------|---------------------|
| Set-aside Reserve Cash Balance as of June 30, 2009 | \$ 169,972 | \$ - |
| Current Year Set-aside Requirement | 143,032 | 143,032 |
| Current Year Offsets | - | (143,032) |
| Current Year Disbursements | (101,562) | |
| Total | 211,442 | |
| Set-aside Reserve Cash Balance as of June 30, 2010 | \$ 211,442 | \$ - |

The amount presented for Current Year Offset from Bond Proceeds is limited to an amount needed to reduce the reserve for capital improvements to zero. The School District is responsible for tracking the amount of the bond proceeds that may be used as an offset in future periods, which was \$0 at June 30, 2010.

NOTE 18 - INTERFUND ACTIVITY

Interfund Payables/Receivables

As of June 30, 2010, receivables and payables that resulted from various interfund transactions were as follows:

| | Interfund Receivable | | Interfund Payable | | |
|--------------------------------------|-------------------------|-------|----------------------|-------|--|
| Major Fund: | | | | | |
| General Fund | \$ | 2,317 | \$ | - | |
| Special Revenue Funds, Non-Major: | | | | | |
| Miscellaneous Federal Grants | | - | | 2,317 | |
| Total Non-Major Special Revenue Fund | | - | | 2,317 | |
| Totals | \$ | 2,317 | \$ | 2,317 | |

During the year, the School District's General Fund made advances to other funds in anticipation of intergovernmental grant revenue.

NOTE 18 - INTERFUND ACTIVITY (continued)

Interfund Transfers

During the fiscal year ended June 30, 2010, transfers that resulted from various interfund transactions were as follows:

| Interfund Loans | Transfers In | Transfers Out |
|----------------------------------|--------------|---------------|
| Major Funds: | | |
| General Fund | \$ 756,745 | \$ 38,846 |
| Clasroom Facilities | 481,156 | - |
| Total Major Funds | 1,237,901 | 38,846 |
| Nonmajor Funds: | | |
| Permanent Improvement Fund | - | 481,156 |
| Emergency School Building Repair | - | 32,871 |
| Professional Development | 14,813 | - |
| Building Maintenance Fund | 32,871 | - |
| Athletic Fund | 24,033 | - |
| Total Nonmajor Funds | 71,717 | 514,027 |
| Internal Service Fund | | 756,745 |
| Total | \$ 1,309,618 | \$ 1,309,618 |

During the year, the School District's General Fund made transfers to the Pay to Participate and Athletic Department Funds to cover expenditures incurred by these funds not covered by fees. Transfers were made from the Permanent Improvement Fund to the Classroom Facilities Fund for the District's local share of the construction project. The transfer from the Internal Service Fund to the General Fund is the remaining amount within the Internal Service Fund prior to the restructuring of the Ross County Insurance Consortium.

NOTE 19 - CONTINGENCIES

Grants

The School District received financial assistance from federal and state agencies in the form of grants. The expenditure of funds received under these programs generally requires compliance with terms and conditions specified in the grant agreements and is subject to audit by the grantor agencies. Any disallowed claims resulting from such audits could become a liability of the General Fund or other applicable funds. However, in the opinion of management, any such disallowed claims will not have a material adverse effect on the overall financial position of the School District at June 30, 2010.

Litigation

The School District is not party to legal proceedings.

NOTE 20 – CHANGES IN ACCOUNTING PRINCIPLES

For 2010, the School District has implemented Governmental Accounting Standards Board (GASB) Statement No. 51, "Accounting and Financial Reporting for Intangible Assets," Statement No. 53, "Accounting and Financial Reporting for Derivative Instruments," Statement No. 57, "OPEB Measurements by Agent Employers and Agent Multiple-Employer Plans," and Statement No. 58, "Accounting and Financial Reporting for Chapter 9 Bankruptcies."

GASB Statement No. 51 establishes accounting and financial reporting requirements for intangible assets to reduce inconsistencies thereby enhancing the comparability of accounting and financial reporting of such assets among state and local governments. The implementation of this statement did not result in any material change to the School District's basic financial statements.

GASB Statement No. 53 addresses the recognition, measurement, and disclosure of information regarding derivative instruments entered into by state and local governments. It requires governments to measure derivative instruments, with the exception of synthetic guaranteed investment contracts that are fully benefit-responsive, at fair value in their economic resources measurement focus financial statements. The implementation of this statement did not result in any change in the School District's basic financial statements.

GASB Statement No. 57 addresses issues related to the use of the alternative measurement method and the frequency and timing of measurements by employers that participate in agent multiple-employer other postemployment benefit (OPEB) plans (that is, agent employers). The requirements in this Statement will allow more agent employers to use the alternative measurement method to produce actuarially based information for purposes of financial reporting and clarify that OPEB measures reported by agent multiple-employer OPEB plans and their participating employers should be determined at the same minimum frequency and as of a common date to improve the consistency of reporting with regard to funded status and funding progress information. The implementation of this statement did not result in any change in the School District's basic financial statements.

GASB Statement No. 58 provides accounting and financial reporting guidance for governments that have petitioned for protection from creditors by filing for bankruptcy under Chapter 9 of the United States Bankruptcy Code. The requirements in this statement will provide more consistent recognition, measurement, display and disclosure guidance for governments that file for Chapter 9 bankruptcy. The implementation of this statement did not result in any change in the School District's basic financial statements.

Paint Valley Local School District Ross County Schedule of Federal Awards Receipts and Expenditures For the Fiscal Year Ended June 30, 2010

| Federal Grantor/ Pass Through Grantor/ Program Title | Pass Through Entity Number | Federal CFDA Number | . : | Receipts | on-Cash Receipts | Dis | sbursements | lon-Cash bursements |
|--|----------------------------------|---------------------------|-----|-----------|---------------------|-----|-------------|------------------------|
| United States Department of Agriculture | | | | | | | | |
| Passed through Ohio Department of Education | - | | | | | | | |
| Nutrition Cluster: | | | | | | | | |
| National School Lunch Program | 3L60 | 10.555 | \$ | 159,576 | \$ 18,001 | \$ | 159,576 | \$ 18,001 |
| School Breakfast Program | 3L70 | 10.553 | | 62,043 | - | | 62,043 | - |
| Total Nutrition Cluster | | | | 221,619 | 18,001 | | 221,619 | 18,001 |
| Total United States Department of Agriculture | | | | 221,619 | 18,001 | | 221,619 | 18,001 |
| United States Department of Education | | | | | | | | |
| Passed through Ohio Department of Education | _ | | | | | | | |
| Special Education - Grants to States | 3M20 | 84.027 | | 247,329 | - | | 236,523 | - |
| Title 1 Grants to Local Educational Agencies | 3M00 | 84.010 | | 343,981 | - | | 350,638 | - |
| Safe and Drug-Free Schools and Communities - | | | | | | | | |
| State Grants | 3D10 | 84.186 | | 4,623 | - | | 4,623 | - |
| Education Technology State Grants | 3S20 | 84.318 | | 257 | - | | 2,573 | - |
| Improving Teacher Quality State Grants | 3Y60 | 84.367 | | 66,833 | - | | 66,884 | - |
| State Fiscal Stabilization Fund, ARRA | GRF | 84.394 | | 439,051 | - | | 439,051 | - |
| Total United States Department of Education | | | | 1,102,074 | - | | 1,100,292 | |
| Total Federal Financial Assistance | | | \$ | 1,323,693 | \$ 18,001 | \$ | 1,321,911 | \$ 18,001 |

See accompanying notes to the schedule of federal awards receipts and expenditures.


<u>NOTE A – SIGNIFICANT ACCOUNTING POLICIES</u> The accompanying Schedule of Federal Awards Receipts and Expenditures (the Schedule) summarizes activity of the School District's federal award programs. The schedule has been prepared on the cash basis of accounting.

NOTE B – NATIONAL SCHOOL LUNCH AND BREAKFAST PROGRAMS

Federal funds received from the National School Lunch and Breakfast Programs were commingled with state subsidy and local revenue from the sale of meals. It was assumed that federal dollars were expended first.

NOTE C – FOOD DONATION

Program regulations do not require the District to maintain separate inventory records for purchased food and food received from the U.S. Department of Agriculture. This non-monetary assistance (expenditures) is reported in the Schedule at the fair value of the commodities received as assessed by the U.S. Department of Agriculture.



Members American Institute of Certified Public Accountants

Members Ohio Society of Certified Public Accountants

REPORT ON INTERNAL CONTROL OVER FINANCIAL REPORTING AND ON COMPLIANCE AND OTHER MATTERS REQUIRED BY *GOVERNMENT AUDITING STANDARDS*

Members of the Board Paint Valley Local School District 7454 U.S. Route 50 Bainbridge, Ohio 45612

We have audited the financial statements of the governmental activities, each major fund, and the aggregate remaining fund information of the Paint Valley Local School District, Ross County, Ohio (the School District) as of and for the year ended June 30, 2010, which collectively comprise the School District's basic financial statements and have issued our report thereon dated December 28, 2010, wherein we noted that the School District implemented GASB Statements No. 51, No. 53, No. 57 and No. 58. We conducted our audit in accordance with auditing standards generally accepted in the United States of America and the standards applicable to financial audits contained in the Comptroller General of the United States' *Government Auditing Standards*.

Internal Control Over Financial Reporting

In planning and performing our audit, we considered the School District's internal control over financial reporting as a basis for designing our audit procedures for expressing our opinion on the financial statements, but not to opine on the effectiveness of the School District's internal control over financial reporting. Accordingly, we have not opined on the effectiveness of the School District's internal control over financial reporting.

A deficiency in internal control exists when the design or operation of a control does not allow management or employees, when performing their assigned functions, to prevent, or detect and timely correct misstatements. A material weakness is a deficiency, or combination of internal control deficiencies resulting in more than a reasonable possibility that a material misstatement of the School District's financial statements will not be prevented, or detected and timely corrected.

Our consideration of internal control over financial reporting was for the limited purpose described in the first paragraph of this section and was not designed to identify all deficiencies in internal control over financial reporting that might be deficiencies, significant deficiencies or material weaknesses. We did not identify any deficiencies in internal control over financial reporting that we consider material weaknesses, as defined above.

50

Members of the Board Paint Valley Local School District Report on Internal Control Over Financial Reporting and on Compliance and Other Matters Required by Government Auditing Standards Page 2

Compliance and Other Matters


As part of reasonably assuring whether the School District's financial statements are free of material misstatement, we tested its compliance with certain provisions of laws, regulations, contracts and grant agreements, noncompliance with which could directly and materially affect the determination of financial statement amounts. However, providing an opinion on compliance with those provisions was not an objective of our audit and accordingly, we do not express an opinion. The results of our tests disclosed no instances of noncompliance or other matters we must report under *Government Auditing Standards*.

We intend this report solely for the information and use of the Board of Education, management and federal awarding agencies, pass-through entities, and others within the School District. We intend it for no one other than these specified parties.

Balistra, Harr & Scherur

Balestra, Harr & Scherer, CPAs, Inc.

December 28, 2010



Members American Institute of Certified Public Accountants

Members Ohio Society of Certified Public Accountants

REPORT ON COMPLIANCE WITH REQUIREMENTS APPLICABLE TO EACH MAJOR FEDERAL PROGRAM AND ON INTERNAL CONTROL OVER COMPLIANCE REQUIRED BY OMB CIRCULAR A-133

Members of the Board Paint Valley Local School District 7454 U.S. Route 50 Bainbridge, Ohio 45612

Compliance

We have audited the compliance of Paint Valley Local School District, Ross County, Ohio (the School District) with the types of compliance requirements described in the U.S. Office of Management and Budget (OMB) *Circular A-133 Compliance Supplement* that could directly and materially affect each of Paint Valley Local School District's major federal programs for the year ended June 30, 2010. The summary of auditor's results section of the accompanying schedule of findings identifies the School District's major federal programs. The School District's management is responsible for complying with the requirements of laws, regulations, contracts and grants applicable to each major federal program. Our responsibility is to express an opinion on the School District's compliance based on our audit.

We conducted our audit of compliance in accordance with auditing standards generally accepted in the United States of America; the standards applicable to financial audits contained in *Government Auditing Standards*, issued by the Comptroller General of the United States; and OMB Circular A-133, *Audits of States, Local Governments, and Non-Profit Organizations*. Those standards and OMB Circular A-133 require that we plan and perform the audit to reasonably assure whether noncompliance occurred with the compliance requirements referred to above that could directly and materially affect a major federal program. An audit includes examining, on a test basis, evidence about the School District's compliance with those requirements and performing other procedures we considered necessary in the circumstances. We believe our audit provides a reasonable basis for our opinion. Our audit does not provide a legal determination of the School District's compliance with those requirements.

In our opinion, the School District complied, in all material respects, with the requirements referred to above that could directly and materially affect each of its major federal programs for the year ended June 30, 2010.

Internal Control Over Compliance

The School District's management is responsible for establishing and maintaining effective internal control over compliance with the requirements of laws, regulations, contracts and grants applicable to federal programs. In planning and performing our audit, we considered the School District's internal control over compliance with the requirements that could directly and materially affect a major federal program to determine our auditing procedures for the purpose of opining on compliance and to test and report on internal control over compliance in accordance with OMB Circular A-133, but not for the purpose of opining on the effectiveness of internal control over compliance. Accordingly, we have not opined on the effectiveness of the School District's internal control over compliance.

Members of the Board Paint Valley Local School District Report on Compliance with Requirements Applicable to Each Major Federal Program And on Internal Control Over Compliance Required by OMB Circular A-133 Page 2

A deficiency in internal control over compliance exists when the design or operation of a control over compliance does not allow management or employees, when performing their assigned functions, to prevent, or to timely detect and correct, noncompliance with a federal program compliance requirement. A material weakness in internal control over compliance is a deficiency, or combination of deficiencies, in internal control over compliance, such that there is a reasonable possibility that material noncompliance with a federal program compliance requirement will not be prevented, or timely detected and corrected.

Our consideration of internal control over compliance was for the limited purpose described in the first paragraph of this section and would not necessarily identify all deficiencies in internal control over compliance that might be deficiencies, significant deficiencies or material weaknesses. We did not identify any deficiencies in internal control over compliance that we consider to be material weaknesses, as defined above.

We intend this report solely for the information and use of management, the Board of Education, others within the School District, federal awarding agencies, and pass-through entities. It is not intended for anyone other than these specified parties.

Balistra, Harr & Scherver

Balestra, Harr & Scherer, CPAs, Inc. December 28, 2010

Paint Valley Local School District

Schedule of Findings OMB Circular A-133 Section .505 June 30, 2010

| | Summary of Auditor's Results | | | |
|--------------|--|--|--|--|
| (d)(1)(i) | Type of Financial Statement Opinion | Unqualified | | |
| (d)(1)(ii) | Were there any material control weaknesses reported at the financial statement level (GAGAS)? | No | | |
| (d)(1)(ii) | Were there any significant deficiencies in internal control reported at the financial statement level (GAGAS)? | No | | |
| (d)(1)(iii) | Was there any reported material non-compliance at the financial statement level (GAGAS)? | No | | |
| (d)(1)(iv) | Were there any material control weaknesses reported for major federal programs? | No | | |
| (d)(1)(iv) | Were there any significant deficiencies in internal control reported for major federal programs? | No | | |
| (d)(1)(v) | Type of Major Programs Compliance Opinion | Unqualified | | |
| (d)(1)(vi) | Are there any reportable findings under Section .510? | No | | |
| (d)(1)(vii) | Major Program(s) (list): | Special Education IDEA Part B: CFDA #84.027. | | |
| | | Fiscal Stabilization Fund (ARRA) - CFDA #84.394 | | |
| (d)(1)(viii) | Dollar Threshold: Type A/B Programs | Type A: > \$300,000 | | |
| | | Type B: all others | | |
| (d)(1)(ix) | Low Risk Auditee? | No | | |

2. FINDINGS RELATED TO THE FINANCIAL STATEMENTS REQUIRED TO BE REPORTED IN ACCORDANCE WITH GAGAS

None.

3. FINDINGS AND QUESTIONED COSTS FOR FEDERAL AWARDS

None.



Dave Yost • Auditor of State

PAINT VALLEY LOCAL SCHOOL DISTRICT

ROSS COUNTY

CLERK'S CERTIFICATION This is a true and correct copy of the report which is required to be filed in the Office of the Auditor of State pursuant to Section 117.26, Revised Code, and which is filed in Columbus, Ohio.

Susan Babbett

CLERK OF THE BUREAU

CERTIFIED MAY 24, 2011

> 88 East Broad Street, Fifth Floor, Columbus, Ohio 43215-3506 Phone: 614-466-4514 or 800-282-0370 Fax: 614-466-4490 www.auditor.state.oh.us