



TABLE OF CONTENTS

IIILE	PAGE
Independent Accountants' Report	1
Management's Discussion and Analysis	3
Basic Financial Statements: Government Wide Financial Statements:	
Statement of Net Assets	13
Statement of Activities	14
Fund Financial Statements:	
Balance Sheet –Governmental Funds	15
Reconciliation of Total Governmental Fund Balances to Net Assets of Governmental Activities	16
Statement of Revenues, Expenditures and Changes in Fund Balances-Governmental Funds	17
Reconciliation of the Statement of Revenues, Expenditures and Changes in Fund Balances of Governmental Funds to the Statement of Activities	18
Statement of Revenues, Expenditures, and Changes in Fund Balance- Budget (Non-GAAP Basis) and Actual-General Fund	19
Statement of Revenues, Expenditures, and Changes in Fund Balance- Budget (Non-GAAP Basis) and Actual-Title 1 Fund	20
Statement of Fiduciary Net Assets-Fiduciary Fund	21
Notes to the Basic Financial Statements	23
Federal Awards Expenditures Schedule	51
Notes to the Federal Awards Expenditures Schedule	52
Independent Accountants' Report on Internal Control Over Financial Reporting and on Compliance and Other Matters Required by Government Auditing Standards	53
Independent Accountants' Report on Compliance with Requirements Applicable to Each Major Federal Program and on Internal Control Over Compliance in Accordance with OMB Circular A-133	55
Schedule of Findings	57
Independent Accountants' Report On Applying Agreed-Upon Procedures	59



INDEPENDENT ACCOUNTANTS' REPORT

Bloomfield-Mespo Local School District Trumbull County 2077 Park Road West North Bloomfield, Ohio 44450

To The Board of Education:

We have audited the accompanying financial statements of the governmental activities, each major fund, and the aggregate remaining fund information of Bloomfield-Mespo Local School District, Trumbull County (the District), as of and for the year ended June 30, 2011, which collectively comprise the District's basic financial statements as listed in the table of contents. These financial statements are the responsibility of the District's management. Our responsibility is to express opinions on these financial statements based on our audit.

We conducted our audit in accordance with auditing standards generally accepted in the United States of America and the standards applicable to financial audits contained in the Comptroller General of the United States' *Government Auditing Standards*. Those standards require that we plan and perform the audit to reasonably assure whether the financial statements are free of material misstatement. An audit includes examining, on a test basis, evidence supporting the amounts and disclosures in the financial statements. An audit also includes assessing the accounting principles used and significant estimates made by management, as well as evaluating the overall financial statement presentation. We believe our audit provides a reasonable basis for our opinions.

As further described in Note 3 to the basic financial statements, the District restated its July 1, 2010 governmental fund balances due to changes in fund structure as a result of implementing Governmental Accounting Standards Board (GASB) Statement 54.

In our opinion, the financial statements referred to above present fairly, in all material respects, the respective financial position of the governmental activities, each major fund, and the aggregate remaining fund information of Bloomfield-Mespo Local School District, Trumbull County, Ohio, as of June 30, 2011, and the respective changes in financial position, thereof, and the respective budgetary comparisons for the General Fund and Title 1 Fund for the year then ended in conformity with accounting principles generally accepted in the United States of America.

In accordance with *Government Auditing Standards*, we have also issued our report dated December 15, 2011, on our consideration of the District's internal control over financial reporting and our tests of its compliance with certain provisions of laws, regulations, contracts and grant agreements and other matters. While we did not opine on the internal control over financial reporting or on compliance, that report describes the scope of our testing of internal control over financial reporting and compliance and the results of that testing. That report is an integral part of an audit performed in accordance with *Government Auditing Standards*. You should read it in conjunction with this report in assessing the results of our audit.

Bloomfield-Mespo Local School District Trumbull County Independent Accountants' Report Page -2-

Accounting principles generally accepted in the United States of America require this presentation to include *Management's discussion and analysis*, as listed in the table of contents, to supplement the basic financial statements. Although this information is not part of the basic financial statements, the Governmental Accounting Standards Board considers it essential for placing the basic financial statements in an appropriate operational, economic, or historical context. We have applied certain limited procedures to the required supplementary information in accordance with auditing standards generally accepted in the United States of America, which consisted of inquiries of management about the methods of preparing the information and comparing the information for consistency with management's responses to our inquiries, the basic financial statements, and other knowledge we obtained during our audit of the basic financial statements. We do not express an opinion or provide any assurance on the information because the limited procedures do not provide us with sufficient evidence to express an opinion or provide any other assurance.

We conducted our audit to opine on the financial statements that collectively comprise the District's basic financial statements taken as a whole. The federal awards expenditure schedule provides additional information required by the U.S. Office of Management and Budget Circular A-133, *Audits of States, Local Governments, and Non-Profit Organizations,* and is not a required part of the basic financial statements. The federal awards expenditure schedule is management's responsibility, and was derived from and relates directly to the underlying accounting and other records used to prepare the basic financial statements. This schedule was subject to the auditing procedures we applied to the basic financial statements. We also applied certain additional procedures, including comparing and reconciling this information directly to the underlying accounting and other records used to prepare the basic financial statements or to the basic financial statements themselves, in accordance with auditing standards generally accepted in the United States of America. In our opinion, this information is fairly stated in all material respects in relation to the basic financial statements taken as a whole.

Dave Yost Auditor of State

December 15, 2011

MANAGEMENT'S DISCUSSION AND ANALYSIS FOR THE FISCAL YEAR ENDED JUNE 30, 2011 (UNAUDITED)

The discussion and analysis of the Bloomfield-Mespo Local School District's (the "District") financial performance provides an overall review of the District's financial activities for the fiscal year ended June 30, 2011. The intent of this discussion and analysis is to look at the District's financial performance as a whole; readers should also review the basic financial statements and the notes to the basic financial statements to enhance their understanding of the District's financial performance.

Financial Highlights

Key financial highlights for fiscal year 2011 are as follows:

- In total, net assets of governmental activities decreased \$20,513 which represents a 1.44% decrease from 2010.
- General revenues accounted for \$2,785,118 in revenue or 64.87% of all revenues. Program specific revenues in the form of charges for services and sales, grants and contributions accounted for \$1,508,246 or 35.13% of total revenues of \$4,293,364.
- The District had \$4,313,877 in expenses related to governmental activities; \$1,508,246 of these expenses was offset by program specific charges for services, grants or contributions. General revenues supporting governmental activities (primarily taxes and unrestricted grants and entitlements) of \$2,785,118 were not adequate to provide for these programs.
- The District's major governmental funds are the general fund, the permanent improvement fund and the Title I fund. The general fund had \$2,916,676 in revenues and \$3,072,837 in expenditures. During fiscal year 2011, the general fund's fund balance decreased \$122,768 from a restated balance of \$350,079 to \$227,311.
- The Title I fund had \$641,262 in revenues and \$665,753 in expenditures. During fiscal 2011, the Title I fund's fund balance decreased \$24,491 from \$27,523 to \$3,032.
- The Permanent Improvement fund had \$121,627 in revenues and \$247,638 in expenditures. During fiscal year 2011, the Permanent Improvement fund's fund balance decreased \$126,011 from \$276,341 to \$150,330.

Using the Basic Financial Statements (BFS)

This annual report consists of a series of financial statements and notes to those statements. These statements are organized so the reader can understand the District as a financial whole, an entire operating entity. The statements then proceed to provide an increasingly detailed look at specific financial activities.

The *statement of net assets* and *statement of activities* provide information about the activities of the whole District, presenting both an aggregate view of the District's finances and a longer-term view of those finances. Fund financial statements provide the next level of detail. For governmental funds, these statements tell how services were financed in the short-term as well as what remains for future spending. The fund financial statements also look at the District's most significant funds with all other nonmajor funds presented in total in one column. In the case of the District, the general fund, Title I fund and permanent improvement fund are by far the most significant funds, and the only governmental funds reported as major funds.

MANAGEMENT'S DISCUSSION AND ANALYSIS FOR THE FISCAL YEAR ENDED JUNE 30, 2011 (UNAUDITED)

Reporting the District as a Whole

Statement of Net Assets and the Statement of Activities

While this document contains the large number of funds used by the District to provide programs and activities, the view of the District as a whole looks at all financial transactions and asks the question, "How did we do financially during 2011?" The statement of net assets and the statement of activities answer this question. These statements include *all assets, liabilities, revenues and expenses* using the *accrual basis of accounting* similar to the accounting used by most private-sector companies. This basis of accounting will take into account all of the current year's revenues and expenses regardless of when cash is received or paid.

These two statements report the District's *net assets* and changes in those assets. This change in net assets is important because it tells the reader that, for the District as a whole, the *financial position* of the District has improved or diminished. The causes of this change may be the result of many factors, some financial, some not. Non-financial factors include the District's property tax base, current property tax laws in Ohio restricting revenue growth, facility conditions, required educational programs and other factors.

In the statement of net assets and the statement of activities, the governmental activities include the District's programs and services, including instruction, support services, operation and maintenance of plant, pupil transportation, central, extracurricular activities, and food service operations.

The District's statement of net assets and statement of activities can be found on pages 13-14 of this report.

Reporting the District's Most Significant Funds

Fund Financial Statements

The analysis of the District's major governmental fund begins on page 9. Fund financial reports provide detailed information about the District's major funds. The District uses many funds to account for a multitude of financial transactions. However, these fund financial statements focus on the District's most significant funds. The District's major governmental funds are the general fund, Title I fund, and the permanent improvement fund.

Governmental Funds

Most of the District's activities are reported in governmental funds, which focus on how money flows into and out of those funds and the balances left at year-end available for spending in future periods. These funds are reported using an accounting method called *modified accrual* accounting, which measures cash and all other *financial assets* than can readily be converted to cash. The governmental fund financial statements provide a detailed *short-term* view of the District's general government operations and the basic services it provides. Governmental fund information helps you determine whether there are more or fewer financial resources that can be spent in the near future to finance educational programs. The relationship (or differences) between governmental *activities* (reported in the statement of net assets and the statement of activities) and governmental *funds* is reconciled in the basic financial statements. The basic governmental fund financial statements can be found on pages 15-20 of this report.

Reporting the District's Fiduciary Responsibilities

The District acts in a trustee capacity as an agent for individuals or other entities. These activities are reported in agency funds. The District's fiduciary activities are reported in a separate statement of fiduciary net assets on page 21. These activities are excluded from the District's other financial statements because the assets cannot be utilized by the District to finance its operations.

MANAGEMENT'S DISCUSSION AND ANALYSIS FOR THE FISCAL YEAR ENDED JUNE 30, 2011 (UNAUDITED)

Notes to the Basic Financial Statements

The notes provide additional information that is essential to a full understanding of the data provided in the government-wide and fund financial statements. These notes to the basic financial statements can be found on pages 22-49 of this report.

The District as a Whole

Recall that the statement of net assets provides the perspective of the District as a whole.

The table below provides a summary of the District's net assets at June 30, 2011 and June 30, 2010.

Net Assets

	Governmental Activities	Governmental Activities 2010
<u>Assets</u>		
Current and other assets	\$ 2,594,092	\$ 2,799,770
Capital assets, net	1,005,045	899,879
Total assets	3,599,137	3,699,649
<u>Liabilities</u>		
Current liabilities	1,719,763	1,716,700
Long-term liabilities	471,351	554,413
Total liabilities	2,191,114	2,271,113
Net Assets		
Invested in capital		
assets, net of related debt	730,023	583,092
Restricted	408,249	511,282
Unrestricted	269,751	334,162
Total net assets	\$ 1,408,023	\$ 1,428,536

Over time, net assets can serve as a useful indicator of a government's financial position. At June 30, 2011, the District's assets exceeded liabilities by \$1,408,023. Of this total, \$269,751 is unrestricted in use.

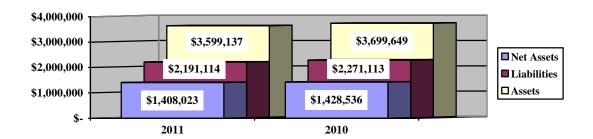
At year-end, capital assets represented 27.92% of total assets. Capital assets include land, land improvements, buildings and improvements, furniture and equipment and vehicles. Capital assets, net of related debt at June 30, 2011, were \$730,023. These capital assets are used to provide services to the students and are not available for future spending.

MANAGEMENT'S DISCUSSION AND ANALYSIS FOR THE FISCAL YEAR ENDED JUNE 30, 2011 (UNAUDITED)

A portion of the District's net assets, \$408,249, represents resources that are subject to external restriction on how they may be used. The remaining balance of unrestricted net assets of \$269,751 may be used to meet the District's ongoing obligations to the students and creditors.

The graph below shows the District's assets, liabilities and net assets at June 30, 2011 and 2010:

Governmental Activities



The table below shows the change in net assets for fiscal years 2011 and 2010.

Change in Net Assets

	Governmental Activities 2011	Governmental Activities 2010		
Revenues	·			
Program revenues:				
Charges for services and sales	\$ 273,306	\$ 297,244		
Operating grants and contributions	1,234,940	1,119,696		
General revenues:				
Property taxes	1,283,648	1,300,253		
Grants and entitlements	1,495,677	1,584,225		
Investment earnings	1,240	1,658		
Other	4,553	39,745		
Total revenues	4,293,364	4,342,821		

MANAGEMENT'S DISCUSSION AND ANALYSIS FOR THE FISCAL YEAR ENDED JUNE 30, 2011 (UNAUDITED)

Change in Net Assets

	Governmental Activities2011	Governmental Activities 2010		
<u>Expenses</u>				
Program expenses:				
Instruction:				
Regular	\$ 1,559,587	\$ 1,591,884		
Special	714,186	605,813		
Vocational	69,878	71,656		
Support services:				
Pupil	131,712	132,280		
Instructional staff	240,003	258,977		
Board of education	14,135	12,950		
Administration	465,958	450,023		
Fiscal	218,787	251,773		
Operations and maintenance	386,200	356,563		
Pupil transportation	267,154	231,027		
Central	4,550	4,573		
Operation of non-instructional services:				
Food service operations	138,995	138,536		
Other non-instructional services	-	3,426		
Extracurricular activities	95,086	99,103		
Interest and fiscal charges	7,646	5,895		
Total expenses	4,313,877	4,214,479		
Change in net assets	(20,513)	128,342		
Net assets at beginning of year	1,428,536	1,300,194		
Net assets at end of year	\$ 1,408,023	\$ 1,428,536		

Governmental Activities

Net assets of the District's governmental activities decreased \$20,513 during fiscal year 2011. Total governmental expenses of \$4,313,877 were offset by program revenues of \$1,508,246 and general revenues of \$2,785,118. Program revenues supported 34.96% of the total governmental expenses.

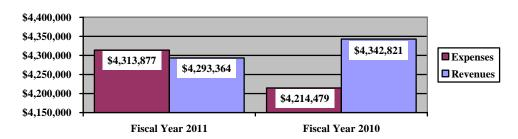
The primary sources of revenue for governmental activities are derived from property taxes, and grants and entitlements. These revenue sources represent 64.74% of total governmental revenue.

The largest expense of the District is for instructional programs. Instruction expenses totaled \$2,343,651 or 54.33% of total governmental expenses for fiscal year 2011.

MANAGEMENT'S DISCUSSION AND ANALYSIS FOR THE FISCAL YEAR ENDED JUNE 30, 2011 (UNAUDITED)

The graph below presents the District's governmental activities revenue and expenses for fiscal year 2011 and 2010.

Governmental Activities - Revenues and Expenses



The statement of activities shows the cost of program services and the charges for services and grants offsetting those services. The following table shows, for governmental activities, the total cost of services and the net cost of services. That is, it identifies the cost of these services supported by tax revenue and unrestricted State grants and entitlements.

Governmental Activities

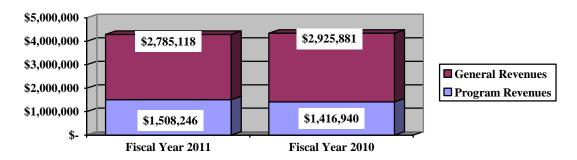
	Т	otal Cost of Services 2011	N	Net Cost of Services 2011	Т	otal Cost of Services 2010	N	Net Cost of Services 2010
Program expenses								
Instruction:								
Regular	\$	1,559,587	\$	1,119,505	\$	1,591,884	\$	1,256,576
Special		714,186		89,837		605,813		37,858
Vocational		69,878		69,398		71,656		71,656
Support services:								
Pupil		131,712		80,190		132,280		75,564
Instructional staff		240,003		58,034		258,977		29,458
Board of education		14,135		14,135		12,950		12,950
Administration		465,958		446,110		450,023		427,743
Fiscal		218,787		218,787		251,773		251,398
Operations and maintenance		386,200		374,839		356,563		345,148
Pupil transportation		267,154		262,831		231,027		226,355
Central		4,550		-		4,573		-
Operations of non-instructional services:								
Food service operations		138,995		5,379		138,536		(4,645)
Other non-instructional services		-		-		3,426		3,426
Extracurricular activities		95,086		58,940		99,103		58,157
Interest and fiscal charges		7,646		7,646		5,895	_	5,895
Total expenses	\$	4,313,877	\$	2,805,631	\$	4,214,479	\$	2,797,539

The dependence upon tax and other general revenues for governmental activities is apparent, 54.56% and 60.20% of instruction activities are supported through taxes and other general revenues for fiscal years 2011 and 2010, respectively. For all governmental activities, general revenue support is 65.04% for fiscal year 2011. The District's taxpayers and unrestricted grants and entitlements are by far the primary support for District's students.

MANAGEMENT'S DISCUSSION AND ANALYSIS FOR THE FISCAL YEAR ENDED JUNE 30, 2011 (UNAUDITED)

The graph below presents the District's governmental activities revenues for fiscal years 2011 and 2010.

Governmental Activities - General and Program Revenues



The District's Funds

The District's governmental funds (as presented on the balance sheet on page 15) reported a combined fund balance of \$411,019, which is lower than last year's total of \$673,145. The schedule below indicates the fund balance and the total change in fund balance as of June 30, 2011. The District's restated fund balance is described in Note 3.B.

	Fund Balance	Fund Balance	Increase/	Percentage
	June 30, 2011	June 30, 2010	(Decrease)	Change
General	\$ 227,311	\$ 350,079	\$ (122,768)	(35.07) %
Title I	3,032	27,523	(24,491)	(88.98) %
Permanent Improvement	150,330	276,341	(126,011)	(45.60) %
Other Governmental	30,346	19,202	11,144	58.04 %
Total	\$ 411,019	\$ 673,145	\$ (262,126)	(38.94) %

General Fund

The District's general fund balance decreased \$122,768.

MANAGEMENT'S DISCUSSION AND ANALYSIS FOR THE FISCAL YEAR ENDED JUNE 30, 2011 (UNAUDITED)

The table that follows assists in illustrating the financial activities and fund balance of the general fund.

		Restated		
	2011	2010	Increase/	Percentage
	Amount	Amount	(Decrease)	Change
Revenues				
Taxes	\$ 1,109,280	\$ 1,107,236	\$ 2,044	0.18 %
Tuition	190,867	208,758	(17,891)	(8.57) %
Earnings on investments	1,240	1,658	(418)	(25.21) %
Classroom materials and fees	3,607	5,113	(1,506)	(29.45) %
Intergovernmental	1,594,180	1,587,020	7,160	0.45 %
Other revenues	17,502	52,521	(35,019)	(66.68) %
Total	\$ 2,916,676	\$ 2,962,306	<u>\$ (45,630)</u>	(1.54) %
Expenditures				
Instruction	\$ 1,649,894	\$ 1,624,153	\$ 25,741	1.58 %
Support services	1,349,229	1,279,611	69,618	5.44 %
Non-instructional services	-	3,426	(3,426)	100.00 %
Extracurricular activities	57,505	58,915	(1,410)	(2.39) %
Debt service	16,209	16,209		- %
Total	\$ 3,072,837	\$ 2,982,314	\$ 90,523	3.04 %

Tuition revenues decreased \$17,891 or 8.57% due to a decrease in open enrollment. The decline in earnings on investments is due to a decrease in interest rates on the District's investments. The decrease in instruction expenditures is partially caused by cost savings measures implemented by the District.

Title I Fund

The District's Title I fund's fund balance decreased by \$24,491. The revenues increased from \$592,483 to \$641,262. This was largely due to federal stimulus grants received during the fiscal year 2011. The expenditures increased from \$607,552 to \$665,753, due to an increase in payments for teacher salaries and benefits.

Permanent Improvement Fund

The District's Permanent Improvement fund's fund balance decreased by \$126,011. The revenues decreased from \$137,199 to \$121,627. The expenditures increased from \$70,597 to \$247,638, due to more permanent improvements completed by the District in fiscal year 2011.

General Fund Budgeting Highlights

The District's budget is prepared according to Ohio law and is based on accounting for certain transactions on a basis of cash receipts, disbursements and encumbrances. The most significant budgeted fund is the general fund.

During the course of fiscal year 2011, the District amended its general fund budget several times. For the general fund, original budgeted revenues and other financing sources were \$2,833,150 and final budgeted revenues and other financing sources were \$2,793,661. Actual revenues and other financing sources for fiscal year 2011 were \$2,793,721, which was \$60 more than the final budget.

MANAGEMENT'S DISCUSSION AND ANALYSIS FOR THE FISCAL YEAR ENDED JUNE 30, 2011 (UNAUDITED)

General fund original appropriations were \$3,350,750 and final appropriations were 3,200,750. The actual budget basis expenditures for fiscal year 2011 totaled \$2,912,982, which was \$287,768 less than the final budget.

Capital Assets and Debt Administration

Capital Assets

At the end of fiscal 2011, the District had \$1,005,045 invested in land, land improvements, buildings and improvements, furniture and equipment and vehicles. This entire amount is reported in governmental activities.

The following table shows June 30, 2011 balances compared to June 30, 2010:

Capital Assets at June 30 (Net of Depreciation)

	Governmental Activities					
	2011	2010				
Land	\$ 15,000	\$ 15,000				
Land improvements	86,427	51,669				
Building and improvements	644,624	682,111				
Furniture and equipment	126,174	68,242				
Vehicles	132,820	82,857				
Total	\$ 1,005,045	\$ 899,879				

The overall increase in capital assets of \$105,166 is due to capital outlays of \$211,456 exceeding disposals of \$7,559 and depreciation expense of \$98,731.

See Note 7 to the basic financial statements for additional information on the District's capital assets.

Debt Administration

At June 30, 2011, the District had notes payable and a capital lease obligation outstanding. The following table summarizes these obligations outstanding.

Outstanding Debt. at Year End

	Gov	vernmental	Go	vernmental
	Α	ctivities	A	Activities
		2011	_	2010
Notes payable	\$	264,533	\$	291,574
Capital lease obligation		10,489	_	25,213
Total	\$	275,022	\$	316,787

At June 30, 2011, the District's overall legal debt margin was \$4,699,985, with an unvoted debt margin of \$52,069.

See Note 9 to the basic financial statements for additional information on the District's debt administration.

MANAGEMENT'S DISCUSSION AND ANALYSIS FOR THE FISCAL YEAR ENDED JUNE 30, 2011 (UNAUDITED)

Current Financial Related Activities

The District continues to move forward with various programs and improvements that enable the District to continue to maintain excellent academic ratings. However, the District has been tightening the belt in order to maintain core academic programs. The District implemented the following spending plan that will take place in fiscal year 2012:

Laid off one elementary teacher Laid off four educational paraprofessionals Reduced bus drivers one hour per day

Reduced a cooks hours in the Bloomfield building one hour per day

Moved one general fund teacher to Title I

Eliminated elementary art, music and physical education (1.5 FTE)

The administrative team and teachers will not receive a raise for fiscal year 2012

Two Middle/High School teachers retired and were re-employed for two years

One Middle/High School teacher was not replaced

The superintendent and his administrative assistant's days were reduced

Field trips were eliminated

All of these cuts and adjustments will help the District retain its financial strength.

The District has been following the plan and did purchase a new bus last year. Over the summer the District extended the canopy at the elementary school and had a dropped ceiling put in the front of the Middle/High School. All of these were accomplished with the permanent improvement levy funds. This fall the District will be enlarging the parking lot at the Middle/High School.

Contacting the District's Financial Management

This financial report is designed to provide our citizens, taxpayers, and investors and creditors with a general overview of the District's finances and to show the District's accountability for the money it receives. If you have questions about this report or need additional financial information contact Mr. Bill Daugherty, Treasurer, 2077 Park Road W, North Bloomfield, Ohio 44450-9730.

STATEMENT OF NET ASSETS JUNE 30, 2011

	overnmental Activities
Assets:	
Equity in pooled cash and cash equivalents	\$ 766,282
Receivables:	
Taxes	1,617,185
Intergovernmental	200,067
Prepayments	5,135
Materials and supplies inventory	580
Unamortized note issuance costs	4,843
Capital assets:	
Land	15,000
Depreciable capital assets, net	990,045
Capital assets, net	 1,005,045
Total assets	3,599,137
Liabilities:	
Accounts payable	12,612
Accrued wages and benefits	293,842
Pension obligation payable	95,859
Intergovernmental payable	29,646
Unearned revenue	1,285,621
Accrued interest payable	2,183
Long-term liabilities:	
Due within one year	77,764
Due in more than one year	 393,587
Total liabilities	 2,191,114
Net Assets:	
Invested in capital assets, net	
of related debt	730,023
Restricted for:	
Capital projects	185,405
Debt service	11,561
State funded programs	1,896
Federally funded programs	134,312
Student activities	18,732
Other purposes	56,343
Unrestricted	 269,751
Total net assets	\$ 1,408,023

STATEMENT OF ACTIVITIES FOR THE FISCAL YEAR ENDED JUNE 30, 2011

				Program	Reveni	ıes	R	et (Expense) evenue and Changes in Net Assets
	Expenses		\$	narges for Services nd Sales	G	perating rants and ntributions	Ge	overnmental Activities
Governmental activities:		_		_	,	_		_
Instruction: Regular	\$	1,559,587 714,186 69,878	\$	194,474 - -	\$	245,608 624,349 480	\$	(1,119,505) (89,837) (69,398)
Support services: Pupil		131,712 240,003 14,135		- - -		51,522 181,969		(80,190) (58,034) (14,135)
Administration		465,958 218,787 386,200 267,154		10,423		19,848 - 938 4,323		(446,110) (218,787) (374,839) (262,831)
Central		4,550 138,995		32,263		4,550 101,353		(5,379)
Extracurricular activities		95,086 7,646		36,146				(58,940) (7,646)
Total governmental activities	\$	4,313,877	\$	273,306	\$	1,234,940		(2,805,631)
	Prop G D C Gran	eral Revenues: erty taxes levice eneral purposes ebt service apital outlay ts and entitleme specific progra	nts not r	estricted	 			1,146,180 31,492 105,976 1,495,677 1,240
		ellaneous						4,553
	Tota	l general revenu	es					2,785,118
		ige in net assets						(20,513)
		assets at beginn						1,428,536
	Net a	assets at end of	year	• • • • • • •	•		\$	1,408,023

BALANCE SHEET GOVERNMENTAL FUNDS JUNE 30, 2011

	 General	Title I	ermanent provement	Gov	Other vernmental Funds	Go	Total vernmental Funds
Assets:							
Equity in pooled cash							
and cash equivalents	\$ 522,251	\$ 23,462	\$ 150,295	\$	54,325	\$	750,333
Taxes	1,445,938	-	171,247		-		1,617,185
Intergovernmental	-	115,117	-		84,950		200,067
Prepayments	5,131	-	-		4 580		5,135 580
Restricted assets:							
Equity in pooled cash							
and cash equivalents	15,949	-	-		-		15,949
Total assets	\$ 1,989,269	\$ 138,579	\$ 321,542	\$	139,859	\$	2,589,249
Liabilities:							
Accounts payable	\$ 11,514	\$ -	\$ -	\$	1,098	\$	12,612
Accrued wages and benefits	215,796	56,183	-		21,863		293,842
Pension obligation payable	67,118	16,719	-		12,022		95,859
Intergovernmental payable	21,888	5,645	-		2,113		29,646
Deferred revenue	296,158	57,000	35,075		72,417		460,650
Unearned revenue	 1,149,484	 	 136,137				1,285,621
Total liabilities	 1,761,958	 135,547	 171,212		109,513		2,178,230
Fund Balances:							
Nonspendable:							
Prepayments	5,131	-	-		4		5,135
Materials and supplies inventory Restricted:	-	-	-		580		580
Debt service	_	_	_		13,744		13,744
Capital improvements	-	-	150,330		, <u>-</u>		150,330
Special education	-	_	_		1,044		1,044
Targeted academic assistance	-	3,032	-		1,565		4,597
Vocational education	-	-	-		18,732		18,732
BWC refund	13,233	-	-		-		13,233
School bus purchases	2,716	-	-		-		2,716
Other purposes	-	-	-		1,896		1,896
Public school support	363	-	-		-		363
Unassigned (deficit)	205,868	 	 <u>-</u>		(7,219)		198,649
Total fund balances	 227,311	 3,032	 150,330		30,346		411,019
Total liabilities and fund balances	\$ 1,989,269	\$ 138,579	\$ 321,542	\$	139,859	\$	2,589,249

RECONCILIATION OF TOTAL GOVERNMENTAL FUND BALANCES TO NET ASSETS OF GOVERNMENTAL ACTIVITIES JUNE 30, 2011

Total governmental fund balances			\$ 411,019
Amounts reported for governmental activities on the statement of net assets are different because:			
Capital assets used in governmental activities are not financial resources and therefore are not reported in the funds.			1,005,045
Other long-term assets are not available to pay for current- period expenditures and therefore are deferred in the funds.	φ.	221 222	
Taxes Intergovernmental revenue	\$	331,233 129,417	
Total			460,650
Unamortized note issuance costs are not recognized in the funds governmental activities on the statement of net assets.			4,843
Accrued interest payable is not due and payable in the current period and is therefore not reported in the funds.			(2,183)
Long-term liabilities are not due and payable in the current period and therefore are not reported in the funds.			
Compensated absences payable		196,329	
Capital lease obligation payable		10,489	
Notes payable		264,533	
Total			 (471,351)
Net assets of governmental activities			\$ 1,408,023

STATEMENT OF REVENUES, EXPENDITURES AND CHANGES IN FUND BALANCES GOVERNMENTAL FUNDS FOR THE FISCAL YEAR ENDED JUNE 30, 2011

	General	Title I	Permanent Improvement	Other Governmental Funds	Total Governmental Funds	
Revenues:						
From local sources:						
Taxes	\$ 1,109,280	\$ -	\$ 101,671	\$ 31,492	\$ 1,242,443	
Tuition	190,867	-	-	-	190,867	
Earnings on investments	1,240	-	-	6	1,246	
Charges for services	-	-	-	32,556	32,556	
Extracurricular	2,825	-	-	31,038	33,863	
Classroom materials and fees	3,607	-	-	-	3,607	
Rental income	10,124	-	-	-	10,124	
Contributions and donations	2,700	-	-	-	2,700	
Contract services	93	-	-	-	93	
Other local revenues	1,760	-	-	2,283	4,043	
Intergovernmental - state	1,594,180	-	19,956	12,072	1,626,208	
Intergovernmental - federal	_	641,262	-	445,644	1,086,906	
Total revenues	2,916,676	641,262	121,627	555,091	4,234,656	
Expenditures: Current:						
Instruction:						
	1,400,356		7.540	192 720	1 501 629	
Regular	, ,	492.540	7,542	183,730	1,591,628	
Special	180,023	482,540	-	78,974	741,537	
Vocational	69,515	-	-	-	69,515	
Support services:	05.005			45.025	101 710	
Pupil	85,885	-	-	45,827	131,712	
Instructional staff	54,256	158,354	-	26,094	238,704	
Board of education	14,135	-	-	-	14,135	
Administration	431,071	20,522	-	-	451,593	
Fiscal	216,835	-	3,030	-	219,865	
Operations and maintenance	312,361	-	156,191	1,254	469,806	
Pupil transportation	234,686	4,337	77,245	-	316,268	
Central	-	-	-	4,550	4,550	
Operation of non-instructional services:						
Food service operations	-	-	-	137,938	137,938	
Extracurricular activities	57,505	-	3,630	33,951	95,086	
Debt service:						
Principal retirement	14,724	-	-	27,041	41,765	
Interest and fiscal charges	1,485	-	_	4,588	6,073	
Total expenditures	3,072,837	665,753	247,638	543,947	4,530,175	
Other financing sources:						
Sale of assets	33,393	_	_	_	33,393	
Total other financing sources	33,393				33,393	
Net change in fund balances	(122,768)	(24,491)	(126,011)	11,144	(262,126)	
Fund balances at beginning of year (restated).	350,079	27,523	276,341	19,202	673,145	
Fund balances at end of year	\$ 227,311	\$ 3,032	\$ 150,330	\$ 30,346	\$ 411,019	
runu parances at enu of year	φ 421,311	э 5,052	φ 130,330	φ 30,346	φ 411,019	

RECONCILIATION OF THE STATEMENT OF REVENUES, EXPENDITURES AND CHANGES IN FUND BALANCES OF GOVERNMENTAL FUNDS TO THE STATEMENT OF ACTIVITIES FOR THE FISCAL YEAR ENDED JUNE 30, 2011

Net change in fund balances - total governmental funds	:	\$ (262,126)
Amounts reported for governmental activities in the statement of activities are different because:		
Governmental funds report capital outlays as expenditures. However, in the statement of activities, the costs of those assets are allocated over their estimated useful lives as depreciation expense. This is the amount by which capital outlay exceeds depreciation expense in the current period. Capital asset additions Current year depreciation	\$ 211,456 (104,495)	
Total	 (104,493)	106,961
The net effect of various miscellaneous transactions involving capital assets (i.e., sales, disposals, trade-ins, and donations) is to decrease net assets.		(1,795)
Revenues in the statement of activities that do not provide current financial resources are not reported as revenues in the funds. Taxes Intergovernmental Total	 41,205 17,503	58,708
Repayment of long-term obligations is an expenditure in the governmental funds, but the repayment reduces long-term liabilities on the statement of net assets.		41,765
Governmental funds report expenditures for interest when it is due. In the statement of activities, interest expense is recognized as the interest accrues, regardless of when it is due. The following resulted in additional interest being reported on the statement of activities: Increase in accrued interest payable Amortization of note issuance costs	 (980) (593)	
Total		(1,573)
Some expenses reported in the statement of activities, such as compensated absences, do not require the use of current financial resources and therefore are not reported as expenditures in governmental funds.		37,547
Change in net assets of governmental activities	-	\$ (20,513)
	=	(20,010)

STATEMENT OF REVENUES, EXPENDITURES AND CHANGES IN FUND BALANCE - BUDGET AND ACTUAL (NON-GAAP BUDGETARY BASIS) GENERAL FUND

FOR THE FISCAL YEAR ENDED JUNE 30, 2011

	Budgete	d Amounts		Variance with Final Budget Positive	
	Original	Final	Actual	(Negative)	
Revenues:				(· · · · · · · · /	
From local sources:					
Taxes	\$ 1,012,375	\$ 986,111	\$ 986,133	\$ 22	
Tuition	195,946	190,863	190,867	4	
Earnings on investments	1,273	1,240	1,240	0	
Classroom materials and fees	3,703	3,608	3,607	(1)	
Rental income	10,393	10,124	10,124	0	
Contributions and donations	2,772	2,700	2,700	0	
Contract services	95	93	93	0	
Other local revenues	1,502	1,462	1,463	1	
Intergovernmental - state	1,592,799	1,551,478	1,551,512	34	
Total revenues	2,820,858	2,747,679	2,747,739	60	
Expenditures:					
Current:					
Instruction:					
Regular	1,393,277	1,329,174	1,236,333	92,841	
Special	197,970	188,733	178,152	10,581	
Vocational	74,354	70,774	69,053	1,721	
Support services:					
Pupil	98,233	93,833	84,860	8,973	
Instructional staff	82,455	79,585	55,362	24,223	
Board of education	19,415	18,682	14,146	4,536	
Administration	484,090	461,816	429,586	32,230	
Fiscal	241,736	230,571	215,338	15,233	
Operations and maintenance	389,336	372,218	330,160	42,058	
Pupil transportation	286,692	274,944	226,587	48,357	
Extracurricular activities	63,236	60,465	53,449	7,016	
Total expenditures	3,330,794	3,180,794	2,893,026	287,768	
Excess of expenditures over					
revenues	(509,936)	(433,115)	(145,287)	287,828	
Other financing sources (uses):					
Refund of prior year's expenditures	12,292	12,292	12,292	_	
Refund of prior year's receipts	(19,956)	(19,956)	(19,956)	_	
Sale of capital assets	-	33,690	33,690	_	
Total other financing sources (uses)	(7,664)	26,026	26,026		
	(.,50.)				
Net change in fund balance	(517,600)	(407,089)	(119,261)	287,828	
Fund balance at beginning of year (restated).	654,287	654,287	654,287	-	
Prior year encumbrances appropriated	750	750	750	_	
Fund balance at end of year	\$ 137,437	\$ 247,948	\$ 535,776	\$ 287,828	
	: 				

STATEMENT OF REVENUES, EXPENDITURES AND CHANGES IN FUND BALANCE - BUDGET AND ACTUAL (NON-GAAP BUDGETARY BASIS) ${\rm TITLE~I~FUND}$ FOR THE FISCAL YEAR ENDED JUNE 30, 2011

		Budgeted	Amou	nts			Fina	iance with al Budget Positive
	Original Final		Actual			egative)		
Revenues:		_		_		_		
Intergovernmental - Federal	\$	568,788	\$	679,786	\$	657,442		(22,344)
Total revenue		568,788		679,786		657,442		(22,344)
Expenditures:								
Current:								
Instruction:								
Special		487,703		487,703		481,472		6,231
Support Services:								
Instructional staff		166,214		166,214		161,834		4,380
Administration		20,869		20,869		20,585		284
Pupil transportation		5,000		5,000		4,336		664
Total expenditures		679,786		679,786		668,227		11,559
Net change in fund balance		(110,998)		-		(10,785)		(10,785)
Fund balance at beginning of year		34,247		34,247		34,247		
Fund balance (deficit) at end of year	\$	(76,751)	\$	34,247	\$	23,462	\$	(10,785)

STATEMENT OF FIDUCIARY NET ASSETS FIDUCIARY FUND JUNE 30, 2011

	A	gency
Assets:		
Current assets:		
Equity in pooled cash		
and cash equivalents	\$	6,723
Total assets	\$	6,723
Liabilities:		
Due to students	\$	6,723
Total liabilities	\$	6,723

THIS PAGE INTENTIONALLY LEFT BLANK.

NOTES TO THE BASIC FINANCIAL STATEMENTS FOR THE FISCAL YEAR ENDED JUNE 30, 2011

NOTE 1 - DESCRIPTION OF THE SCHOOL DISTRICT

The Bloomfield - Mespo Local School District (the "District") is organized under Section 2 and 3, Article VI of the Constitution of the State of Ohio to provide educational services to students and other community members of the District. Under such laws there is no authority for a school district to have a charter or adopt local laws. The legislative power of the District is vested in the Board of Education, consisting of five members elected at large for staggered four year terms by the citizens of the District.

The District serves an area of approximately 50 square miles in Trumbull County, including the townships of Bloomfield and Mesopotamia.

The District is the 688th largest by enrollment among the 918 public and community school districts in the State. It currently operates one elementary school and one comprehensive middle/high school. The District is staffed by 27 non-certified and 33 certified personnel to provide services to approximately 297 students and other community members.

NOTE 2 - SUMMARY OF SIGNIFICANT ACCOUNTING POLICIES

The basic financial statements of the District have been prepared in conformity with accounting principles generally accepted in the United States of America (GAAP) as applied to governmental units. The Governmental Accounting Standards Board (GASB) is the accepted standard-setting body for establishing governmental accounting and financial reporting principles. The District also applies Financial Accounting Standards Board (FASB) guidance issued on or before November 30, 1989, to its governmental activities provided it does not conflict with or contradict GASB pronouncements. The District's significant accounting policies are described below.

A. Reporting Entity

The reporting entity has been defined in accordance with GASB Statement No. 14, "<u>The Financial Reporting Entity</u>" as amended by GASB Statement No. 39, "<u>Determining Whether Certain Organizations Are Component Units</u>". The reporting entity is composed of the primary government and component units. The primary government consists of all funds, departments, boards and agencies that are not legally separate from the District. For the District, this includes general operations, food service and student related activities of the District.

Component units are legally separate organizations for which the District is financially accountable. The District is financially accountable for an organization if the District appoints a voting majority of the organization's Governing Board and (1) the District is able to significantly influence the programs or services performed or provided by the organization; or (2) the District is legally entitled to or can otherwise access the organization's resources; or (3) the District is legally obligated or has otherwise assumed the responsibility to finance the deficits of, or provide financial support to, the organization; or (4) the District is obligated for the debt of the organization. Component units may also include organizations that are fiscally dependent on the District in that the District approves the budget, the issuance of debt or the levying of taxes. Certain organizations are also included as component units if the nature and significance of the relationship between the primary government and the organization is such that exclusion by the primary government would render the primary governments financial statements incomplete or misleading. Based upon the application of these criteria, the District has no component units. The basic financial statements of the reporting entity include only those of the District (the primary government).

NOTES TO THE BASIC FINANCIAL STATEMENTS FOR THE FISCAL YEAR ENDED JUNE 30, 2011 (CONTINUED)

NOTE 2 - SUMMARY OF SIGNIFICANT ACCOUNTING POLICIES - (Continued)

The following organizations are described due to their relationship to the District:

JOINTLY GOVERNED ORGANIZATIONS

Northeast Ohio Management Information Network (NEOMIN)

NEOMIN is a jointly governed organization among thirty school districts in Trumbull and Ashtabula Counties. The jointly governed organization was formed for the purpose of applying modern technology with the aid of computers and other electronic equipment to the administrative and instructional functions among member districts. Each of the districts supports NEOMIN based upon a per pupil charge.

Superintendents of the participating school districts are eligible to be voting members of the Governing Board which consists of ten members: the Trumbull and Ashtabula County superintendents (permanent members), three superintendents from Ashtabula County school districts, three superintendents from Trumbull County school districts, and a treasurer from each county who must be employed by a participating school district, the fiscal agent or NEOMIN. The degree of control exercised by any participating school district is limited to its representation on the Governing Board. To obtain a copy of NEOMIN's financial statements, write to the Trumbull County Educational Service Center, 6000 Youngstown Warren Road, Niles, Ohio 44446.

Trumbull Career and Technical Center

The Trumbull Career and Technical Center is a distinct political subdivision of the State of Ohio operated under the direction of a Board consisting of one representative from each of the 15 participating school district's elected boards, which possesses its own budgeting and taxing authority. Financial information may be obtained by contacting the Treasurer of the Trumbull Career and Technical Center, 528 Educational Highway, Warren, Ohio 44483.

PUBLIC ENTITY RISK POOL

Workers' Compensation Group Rating Program

The District participates in the Ohio Association of School Business Officials (OASBO) Workers' Compensation Group Rating Program (GRP). The GRP is sponsored by OASBO and administered by CompManagement, Inc. The intent of the GRP is to achieve the benefit of a reduced premium for the District by virtue of its grouping and representation with other participants in the GRP. The District pays a fee to the GRP to cover the costs of administering the program.

<u>Trumbull County School's Employee Benefit Insurance Consortium (Consortium)</u>

The Consortium is a Council of Governments established pursuant to Ohio Revised Code Chapter 167. The Council of Government (the Consortium) is a body corporate and politic established to exercise the rights and privileges conveyed to it by the constitution and laws of the State of Ohio as defined by Chapter 167 of the Ohio Revised Code.

The Consortium is a shared risk pool as defined by Government Accounting Standards Board Statement No. 10 and amended by GASB Statement No. 30. It was formed to carry out a cooperative program for the provisions and administration of health care benefits for member employees in accordance with the Council bylaws.

NOTES TO THE BASIC FINANCIAL STATEMENTS FOR THE FISCAL YEAR ENDED JUNE 30, 2011 (CONTINUED)

NOTE 2 - SUMMARY OF SIGNIFICANT ACCOUNTING POLICIES - (Continued)

The governing body of the Consortium is an Assembly composed of the Superintendents of the members and any other representative of members who have been appointed by the respective governing bodies of the members. All representatives serve without compensation. As of June 30, 2011, there were 15 participating members of the Consortium. The Insurance Committee (Executive Board) functions as the advisory body to the Assembly. It consists of five representatives of the members, four of whom are appointed by the President of the Trumbull County Superintendent's Association, and the fifth of whom by the Superintendent of the Fiscal Agent. The Trumbull County Educational Service Center serves as the Consortium's fiscal agent and the Treasurer of the Consortium is the Treasurer of the Fiscal Agent. The Consortium administers medical, prescription, dental, and vision benefit plans for employees of the participating school systems and their eligible dependents.

B. Fund Accounting

The District uses funds to maintain its financial records during the year. A fund is defined as a fiscal and accounting entity with a self balancing set of accounts. There are three categories of funds: governmental, proprietary and fiduciary.

GOVERNMENTAL FUNDS

Governmental funds are those through which most governmental functions typically are financed. Governmental fund reporting focuses on the sources, uses and balances of current financial resources. Expendable assets are assigned to the various governmental funds according to the purposes for which they may or must be used. Current liabilities are assigned to the fund from which they will be paid. The difference between governmental fund assets and liabilities is reported as fund balance. The following are the District's major governmental funds:

<u>General fund</u> -The general fund is used to account for and report all financial resources not accounted for and reported in another fund. The general fund balance is available for any purpose provided it is expended or transferred according to the general laws of Ohio.

<u>Title I fund</u> - The purpose of the Title I fund is to account for financial assistance provided by State and local educational agencies to meet the special needs of educationally deprived children.

<u>Permanent improvement fund</u> - The purpose of the permanent improvement fund is to account for all transactions related to the acquiring, constructing or improving of such permanent improvements authorized by the Ohio Revised Code.

Other governmental funds of the District are used to account for (a) specific revenue sources that are restricted or committed to an expenditure for specified purposes other than debt service or capital projects and (b) financial resources that are restricted, committed, or assigned to expenditure for principal and interest.

NOTES TO THE BASIC FINANCIAL STATEMENTS FOR THE FISCAL YEAR ENDED JUNE 30, 2011 (CONTINUED)

NOTE 2 - SUMMARY OF SIGNIFICANT ACCOUNTING POLICIES - (Continued)

PROPRIETARY FUNDS

Proprietary funds are used to account for the District's ongoing activities which are similar to those often found in the private sector. The District has no proprietary funds.

FIDUCIARY FUNDS

Fiduciary fund reporting focuses on net assets and changes in net assets. The fiduciary fund category is split into four classifications: pension trust funds, investment trust funds, private-purpose trust funds and agency funds. Trust funds are used to account for assets held by the District under a trust agreement for individuals, private organizations, or other governments and are therefore not available to support the District's own programs. The District has no trust funds. Agency funds are custodial in nature (assets equal liabilities) and do not involve measurement of results of operations. The District's agency fund accounts for student activities.

C. Basis of Presentation and Measurement Focus

<u>Government-wide Financial Statements</u> - The statement of net assets and the statement of activities display information about the District as a whole. These statements include the financial activities of the primary government, except for fiduciary funds.

The government-wide statement of activities presents a comparison between direct expenses and program revenues for each function or program of the governmental activities of the District. Direct expenses are those that are specifically associated with a service, program or department and therefore clearly identifiable to a particular function. Program revenues include amounts paid by the recipient of goods or services offered by the program and grants and contributions that are restricted to meeting the operational or capital requirements of a particular program. Revenues not classified as program revenues are presented as general revenues of the District.

The government-wide financial statements are prepared using the economic resources measurement focus. All assets and all liabilities associated with the operation of the District are included on the statement of net assets.

<u>Fund Financial Statements</u> - Fund financial statements report detailed information about the District. The focus of governmental fund financial statements is on major funds rather than reporting funds by type. Each major fund is presented in a separate column, and all nonmajor funds are aggregated into one column. Fiduciary funds are reported by fund type.

All governmental funds are accounted for using a flow of current financial resources measurement focus. With this measurement focus, only current assets and current liabilities generally are included on the balance sheet. The statement of revenues, expenditures and changes in fund balances reports on the sources (i.e., revenues and other financing sources) and uses (i.e., expenditures and other financing uses) of current financial resources. This approach differs from the manner in which the governmental activities of the government-wide financial statements are prepared. Governmental fund financial statements therefore include a reconciliation with brief explanations to better identify the relationship between the government-wide statements and the statements for governmental funds.

Agency funds do not report a measurement focus as they do not report operations.

NOTES TO THE BASIC FINANCIAL STATEMENTS FOR THE FISCAL YEAR ENDED JUNE 30, 2011 (CONTINUED)

NOTE 2 - SUMMARY OF SIGNIFICANT ACCOUNTING POLICIES - (Continued)

D. Basis of Accounting

Basis of accounting determines when transactions are recorded in the financial records and reported on the financial statements. Government-wide financial statements are prepared using the accrual basis of accounting. Governmental funds use the modified accrual basis of accounting. Fiduciary funds also use the accrual basis of accounting.

<u>Revenues - Exchange and Nonexchange Transactions</u> - Revenue resulting from exchange transactions, in which each party gives and receives essentially equal value are recorded on the accrual basis when the exchange takes place. On a modified accrual basis, revenue is recorded in the fiscal year in which the resources are measurable and become available. Available means that the resources will be collected within the current fiscal year or are expected to be collected soon enough thereafter to be used to pay liabilities of the current fiscal year. For the District, available means expected to be received within sixty days of fiscal year end.

Nonexchange transactions, in which the District receives value without directly giving equal value in return, include property taxes, grants, entitlements and donations. On an accrual basis, revenue from property taxes is recognized in the fiscal year for which the taxes are levied (See Note 5).

Revenue from grants, entitlements and donations is recognized in the fiscal year in which all eligibility requirements have been satisfied. Eligibility requirements include timing requirements, which specify the year when the resources are required to be used or the fiscal year when use is first permitted, matching requirements, in which the District must provide local resources to be used for a specified purpose, and expenditure requirements, in which the resources are provided to the District on a reimbursement basis. On a modified accrual basis, revenue from nonexchange transactions must also be available before it can be recognized.

Under the modified accrual basis, the following revenue sources are considered to be both measurable and available at fiscal year end: property taxes available as an advance, interest, tuition, grants, student fees and rentals.

<u>Unearned Revenue and Deferred Revenue</u> - Unearned revenue and deferred revenue arise when assets are recognized before revenue recognition criteria have been satisfied.

Property taxes for which there is an enforceable legal claim as of June 30, 2011, but which were levied to finance fiscal year 2012 operations, and other revenues received in advance of the fiscal year for which they are intended to finance, have been recorded as unearned revenue. Grants and entitlements received before the eligibility requirements are met and delinquent property taxes due at June 30, 2011 are recorded as deferred revenue on the governmental fund financial statements.

On governmental fund financial statements, receivables that will not be collected within the available period have been reported as deferred revenue.

<u>Expenses/Expenditures</u> - On the accrual basis of accounting, expenses are recognized at the time they are incurred. The entitlement value of donated commodities used during the year is reported in the statement of revenues, expenditures and changes in fund balances as an expenditure with a like amount reported as intergovernmental revenue.

NOTES TO THE BASIC FINANCIAL STATEMENTS FOR THE FISCAL YEAR ENDED JUNE 30, 2011 (CONTINUED)

NOTE 2 - SUMMARY OF SIGNIFICANT ACCOUNTING POLICIES - (Continued)

The measurement focus of governmental fund accounting is on decreases in net financial resources (expenditures) rather than expenses. Expenditures are generally recognized in the accounting period in which the related fund liability is incurred, if measurable. Allocations of cost, such as depreciation and amortization, are not recognized in governmental funds.

E. Budgets

The District is required by State statute to adopt an annual appropriated cash basis budget for all funds. The specific timetable for fiscal year 2011 is as follows:

- 1. Prior to January 15, the Superintendent and Treasurer submit to the Board of Education a proposed operating budget for the fiscal year commencing the following July 1. The budget includes proposed expenditures and the means of financing for all funds. Public hearings are publicized and conducted to obtain taxpayers' comments. The expressed purpose of this budget document is to reflect the need for existing (or increased) tax rates.
- 2. By no later than January 20, the Board-adopted budget is filed with the Trumbull County Budget Commission for tax rate determination.
- 3. Prior to April 1, the Board of Education accepts, by formal resolution, the tax rates as determined by the Budget Commission and receives the Commission's certificate of estimated resources which states the projected revenue of each fund. Prior to July 1, the District must revise its budget so that total contemplated expenditures from any fund during the ensuing year will not exceed the amount stated in the certificate of estimated resources. The revised budget then serves as a basis for the appropriation measure. On or about July 1, the certificate is amended to include any unencumbered balances from the preceding year as reported by the District Treasurer. The certificate may be further amended during the year if projected increases or decreases in revenue are identified by the District Treasurer. The budget figures, as shown in the accompanying budgetary statements, reflect the amounts set forth in the original and final certificate of estimated resources issued for fiscal year 2011.
- 4. By July 1, the annual appropriation resolution is legally enacted by the Board of Education by fund level, which is the legal level of budgetary control. State statute permits a temporary appropriation to be effective until no later than October 1 of each year. Resolution appropriations by fund must be within the estimated resources as certified by the County Budget Commission and the total of expenditures and encumbrances may not exceed the appropriation totals.
- Any revisions that alter the total of any fund appropriation must be approved by the Board of Education.
- 6. Formal budgetary integration is employed as a management control device during the year for all funds consistent with the general obligation bond indenture and other statutory provisions. All funds completed the year within the amount of their legally authorized cash basis appropriation.

NOTES TO THE BASIC FINANCIAL STATEMENTS FOR THE FISCAL YEAR ENDED JUNE 30, 2011 (CONTINUED)

NOTE 2 - SUMMARY OF SIGNIFICANT ACCOUNTING POLICIES - (Continued)

- 7. Appropriations amounts are as originally adopted, or as amended by the Board of Education through the year by supplemental appropriations, which either reallocated or increased the original, appropriated amounts. All supplemental appropriations were legally enacted by the Board prior to June 30, 2011; however, none of these amendments were significant. The budget figures, as shown in the accompanying budgetary statements, reflect the original and final appropriation amounts including all amendments and modifications.
- 8. Unencumbered appropriations lapse at year end. Encumbered appropriations are carried forward to the succeeding fiscal year and need not be reappropriated. Expenditures plus encumbrances may not legally exceed budgeted appropriations at the fund level.

F. Cash and Investments

To improve cash management, cash received by the District is pooled in a central bank account. Monies for all funds are maintained in this pool. Individual fund integrity is maintained through the District's records. Each fund's interest in the pool is presented as "equity in pooled cash and cash equivalents" on the basic financial statements.

During fiscal year 2011, investments were limited to the State Treasury Asset Reserve of Ohio (STAR Ohio).

STAR Ohio is an investment pool managed by the State Treasurer's Office, which allows governments within the state to pool their funds for investment purposes. STAR Ohio is not registered with the SEC as an investment company, but does operate in a manner consistent with Rule 2a7 of the Investment Company Act of 1940. Investments in STAR Ohio are valued at STAR Ohio's shares price which is the price the investment could be sold for on June 30, 2011.

Under existing Ohio statutes all investment earnings are assigned to the general fund unless statutorily required to be credited to a specific fund. By policy of the Board of Education, investment earnings are assigned to the general fund. Interest revenue credited to the general fund during fiscal year 2011 amounted to \$1,240, which includes \$415 assigned from other funds.

For presentation on the basic financial statements, investments of the cash management pool and investments with original maturities of three months or less at the time they are purchased by the District are considered to be cash equivalents. Investments with an initial maturity of more than three months are reported as investments.

An analysis of the District's investment account at year end is provided in Note 4.

G. Inventory

On government-wide and fund financial statements, purchased inventories are presented at the lower of cost or market and donated commodities are presented at their entitlement value. Inventories are recorded on a first-in, first-out basis and are expensed when used. Inventories are accounted for using the consumption method.

Inventory consists of expendable supplies held for consumption and purchased food.

NOTES TO THE BASIC FINANCIAL STATEMENTS FOR THE FISCAL YEAR ENDED JUNE 30, 2011 (CONTINUED)

NOTE 2 - SUMMARY OF SIGNIFICANT ACCOUNTING POLICIES - (Continued)

H. Capital Assets

Governmental capital assets are those assets generally related to governmental activities. These assets generally result from expenditures in the governmental funds. These assets are reported in the governmental activities column of the government-wide statement of net assets, but are not reported in the fund financial statements.

All capital assets are capitalized at cost (or estimated historical cost) and updated for additions and deletions during the year. Donated capital assets are recorded at their fair market values as of the date received. The District maintains a capitalization threshold of \$1,500. Improvements are capitalized; the costs of normal maintenance and repairs that do not add to the value of the asset or materially extend an asset's life are not. The District does not possess infrastructure.

All reported capital assets except land are depreciated. Improvements are depreciated over the remaining useful lives of the related capital assets. Depreciation is computed using the straight-line method over the following useful lives:

Governmental
Activities
Estimated Lives
5 - 20 years
20 - 50 years
5 - 20 years
5 - 10 years

I. Interfund Balances

On fund financial statements, receivables and payables resulting from short-term interfund loans are classified as "interfund receivables/payables". These amounts are eliminated in the governmental activities column on the statement of net assets. The District did not have any interfund loans during fiscal year 2011.

J. Compensated Absences

Compensated absences of the District consist of vacation leave and sick leave to the extent that payments to the employee for these absences are attributable to services already rendered and are not contingent on a specific event that is outside the control of the District and the employee.

NOTES TO THE BASIC FINANCIAL STATEMENTS FOR THE FISCAL YEAR ENDED JUNE 30, 2011 (CONTINUED)

NOTE 2 - SUMMARY OF SIGNIFICANT ACCOUNTING POLICIES - (Continued)

In accordance with the provisions of GASB Statement No. 16, "Accounting for Compensated Absences", a liability for vacation leave is accrued if a) the employees' rights to payment are attributable to services already rendered; and b) it is probable that the employer will compensate the employees for the benefits through paid time off or other means, such as cash payment at termination or retirement. An accrual for earned sick leave is made to the extent that it is probable that the benefits will result in termination (severance) payments. A liability for sick leave is accrued using the vesting method; i.e., the liability is based on the sick leave accumulated at June 30, 2011, by those employees who are currently eligible to receive termination (severance) payments, as well as those employees expected to become eligible to retire in the future, all employees age fifty or greater with at least ten years of service and all employees with at least twenty years of service at any age were considered expected to become eligible to retire in accordance with GASB Statement No. 16.

The total liability for vacation and sick leave payments has been calculated using pay rates in effect at June 30, 2011, and reduced to the maximum payment allowed by labor contract and/or statute, plus any applicable additional salary related payments.

The entire compensated absence liability is reported on the government-wide financial statements.

For governmental fund financial statements, the current portion of unpaid compensated absences is the amount expected to be paid using expendable available resources. These amounts are recorded in the account "compensated absences payable" in the fund from which the employees who have accumulated unpaid leave are paid. The noncurrent portion of the liability is not reported. The District did not record any compensated absences payable at June 30, 2011.

K. Accrued Liabilities and Long-Term Obligations

All payables, accrued liabilities and long-term obligations are reported in the government-wide financial statements.

In general, governmental fund payables and accrued liabilities that, once incurred, are paid in a timely manner and in full from current financial resources are reported as obligations of the funds. However, claims and judgments and compensated absences that will be paid from governmental funds are reported as a liability in the fund financial statements only to the extent that they are due for payment during the current year. Long-term notes and capital lease obligations are recognized as a liability on the fund financial statements when due.

L. Unamortized Issuance Costs

On government-wide financial statements, issuance costs are defined and amortized over the term of the notes using the straight-line method, which approximates the effective interest method. Unamortized issuance costs are recorded as a separate line item on the statement of net assets. On the governmental fund financial statements, issuance costs are recognized in the current period.

NOTES TO THE BASIC FINANCIAL STATEMENTS FOR THE FISCAL YEAR ENDED JUNE 30, 2011 (CONTINUED)

NOTE 2 - SUMMARY OF SIGNIFICANT ACCOUNTING POLICIES - (Continued)

M. Fund Balance

Fund balance is divided into five classifications based primarily on the extent to which the District is bound to observe constraints imposed upon the use of the resources in the governmental funds. The classifications are as follows:

<u>Nonspendable</u> - The nonspendable fund balance classification includes amounts that cannot be spent because they are not in spendable form or legally required to be maintained intact. The "not in spendable form" criterion includes items that are not expected to be converted to cash.

<u>Restricted</u> - Fund balance is reported as restricted when constraints are placed on the use of resources that are either externally imposed by creditors (such as through debt covenants), grantors, contributors, or laws or regulations of other governments, or imposed by law through constitutional provisions or enabling legislation.

<u>Committed</u> - The committed fund balance classification includes amounts that can be used only for the specific purposes imposed by a formal action (resolution) of the District Board of Education (the highest level of decision making authority). Those committed amounts cannot be used for any other purpose unless the District Board of Education removes or changes the specified use by taking the same type of action (resolution) it employed to previously commit those amounts. Committed fund balance also incorporates contractual obligations to the extent that existing resources in the fund have been specifically committed for use in satisfying those contractual requirements.

<u>Assigned</u> - Amounts in the assigned fund balance classification are intended to be used by the District for specific purposes but do not meet the criteria to be classified as restricted nor committed. In governmental funds other than the general fund, assigned fund balance represents the remaining amount that is not restricted or committed. In the general fund, assigned amounts represent intended uses established by policies of the District Board of Education, which includes giving the Treasurer the authority to constrain monies for intended purposes.

<u>Unassigned</u> - Unassigned fund balance is the residual classification for the general fund and includes all spendable amounts not contained in the other classifications. In other governmental funds, the unassigned classification is only used to report a deficit fund balance resulting from overspending for specific purposes for which amounts had been restricted, committed, or assigned.

The District applies restricted resources first when expenditures are incurred for purposes for which restricted and unrestricted (committed, assigned, and unassigned) fund balance is available. Similarly, within unrestricted fund balance, committed amounts are reduced first followed by assigned, and then unassigned amounts when expenditures are incurred for purposes for which amounts in any of the unrestricted fund balance classifications could be used.

NOTES TO THE BASIC FINANCIAL STATEMENTS FOR THE FISCAL YEAR ENDED JUNE 30, 2011 (CONTINUED)

NOTE 2 - SUMMARY OF SIGNIFICANT ACCOUNTING POLICIES - (Continued)

N. Net Assets

Net assets represent the difference between assets and liabilities. Net assets invested in capital assets, net of related debt, consist of capital assets, net of accumulated depreciation, reduced by the outstanding balances of any borrowings used for the acquisition, construction, or improvement of those assets. Net assets are reported as restricted when there are limitations imposed on their use either through the enabling legislation or through external restrictions imposed by creditors, grantors or laws or regulations of other governments. The amount restricted for other purposes represent amounts restricted by State statute for BWC refunds and school bus purchases.

The District applies restricted resources first when an expense is incurred for purposes for which both restricted and unrestricted net assets are available.

O. Prepayments

Certain payments to vendors reflect the costs applicable to future accounting periods and are recorded as prepaid items in both government-wide and fund financial statements. These items are reported as assets on the balance sheet using the consumption method. A current asset for the prepaid amounts is recorded at the time of the purchase and the expenditure/expense is reported in the year in which services are consumed.

P. Estimates

The preparation of the basic financial statements in conformity with GAAP requires management to make estimates and assumptions that affect the amounts reported in the basic financial statements and accompanying notes. Actual results may differ from those estimates.

Q. Restricted Assets

Restricted assets in the general fund represent cash and cash equivalents set-aside to establish BWC refunds and school bus purchases. These restrictions are required by State statute. A schedule of restricted assets is presented in Note 15.

R. Interfund Activity

Exchange transactions between funds are reported as revenues in the seller funds and as expenditures/expenses in the purchaser funds. Flows of cash or goods from one fund to another without a requirement for repayment are reported as interfund transfers. Interfund transfers are reported as other financing sources/uses in governmental funds. Repayments from funds responsible for particular expenditures/expenses to the funds that initially paid for them are not presented on the basic financial statements. The District did not have any interfund activity to report at June 30, 2011.

S. Extraordinary and Special Items

Extraordinary items are transactions or events that are both unusual in nature and infrequent in occurrence. Special items are transactions or events that are within the control of the Board of Education and that are either unusual in nature or infrequent in occurrence. Neither type of transaction occurred during fiscal year 2011.

NOTES TO THE BASIC FINANCIAL STATEMENTS FOR THE FISCAL YEAR ENDED JUNE 30, 2011 (CONTINUED)

NOTE 3 - ACCOUNTABILITLY AND COMPLIANCE

A. Change in Accounting Principles

For fiscal year 2011, the District has implemented GASB Statement No. 54, "<u>Fund Balance Reporting and Governmental Fund Type Definitions</u>", and GASB Statement No. 59, "<u>Financial Instruments</u> Omnibus".

GASB Statement No. 54 establishes fund balance classifications that comprise a hierarchy based primarily on the extent to which a government is bound to observe constraints imposed upon the use of the resources reported in governmental funds. GASB Statement No. 54 also clarifies the definitions of governmental fund types.

GASB Statement No. 59 updates and improves guidance for financial reporting and disclosure requirements of certain financial instruments and external investment pools. The implementation of GASB Statement No. 59 did not have an effect on the financial statements of the District.

B. Fund Reclassifications

Fund reclassifications are required in order to report funds in accordance with GASB Statement No 54. These fund reclassifications had the following effect on the District's governmental fund balances as previously reported:

			P	ermanent	N	onmajor		Total
	 General	 Title I	Im	provement	Gov	rernmental	Gov	vernmental
Fund balance as previously reported	\$ 348,472	\$ 27,523	\$	276,341	\$	20,809	\$	673,145
Fund reclassifications:								
Emergency levy fund	1,497	-		-		(1,497)		-
Public school fund	110	 <u> </u>		_		(110)		_
Total fund reclassifications	 1,607	 				(1,607)		
Restated fund balance at July 1, 2010	\$ 350,079	\$ 27,523	\$	276,341	\$	19,202	\$	673,145

The fund reclassifications did not have an effect on net assets as previously reported.

NOTES TO THE BASIC FINANCIAL STATEMENTS FOR THE FISCAL YEAR ENDED JUNE 30, 2011 (CONTINUED)

NOTE 3 - ACCOUNTABILITLY AND COMPLIANCE - (Continued)

C. Budgetary Prior Period Adjustment

In prior years certain funds that are legally budgeted in separate special revenue funds were considered part of the general fund on a budgetary basis. Pursuant to GASB Statement No. 54, only the legally budgeted general fund should be reported in the budgetary statement; therefore, a restatement to the beginning budgetary balance is required. The restatement of the general fund's budgetary-basis fund balance at June 30, 2010 is as follows:

Budgetary Basis

	Ge	neral Fund
Balance at June 30, 2010 Funds budgeted elsewhere	\$	657,553 (3,266)
Restated balance at July 1, 2010	\$	654,287

D. Deficit Fund Balances

Fund balances at June 30, 2011 included the following individual fund deficits:

Nonmajor funds	<u>D</u>	<u>Deficit</u>		
Food service	\$	6,635		

The general fund is liable for any deficits in these funds and provides transfers when cash is required, not when accruals occur. The deficit fund balances resulted from adjustments for accrued liabilities.

NOTE 4 - DEPOSITS AND INVESTMENTS

State statutes classify monies held by the District into three categories.

Active deposits are public deposits necessary to meet current demands on the treasury. Such monies must be maintained either as cash in the District treasury, in commercial accounts payable or withdrawable on demand, including negotiable order of withdrawal (NOW) accounts, or in money market deposit accounts.

Inactive deposits are public deposits that the Board of Education has identified as not required for use within the current five year period of designation of depositories. Inactive deposits must either be evidenced by certificates of deposit maturing not later than the end of the current period of designation of depositories, or by savings or deposit accounts including, but not limited to, passbook accounts.

Interim deposits are deposits of interim monies. Interim monies are those monies which are not needed for immediate use, but which will be needed before the end of the current period of designation of depositories. Interim deposits must be evidenced by time certificates of deposit maturing not more than one year from the date of deposit or by savings or deposit accounts including passbook accounts.

NOTES TO THE BASIC FINANCIAL STATEMENTS FOR THE FISCAL YEAR ENDED JUNE 30, 2011 (CONTINUED)

NOTE 4 - DEPOSITS AND INVESTMENTS - (Continued)

Interim monies to be deposited or invested in the following securities:

- 1. United States Treasury Notes, Bills, Bonds, or any other obligation or security issued by the United States Treasury or any other obligation guaranteed as to principal and interest by the United States;
- 2. Bonds, notes, debentures, or any other obligations or securities issued by any federal government agency or instrumentality, including, but not limited to, the Federal National Mortgage Association, Federal Home Loan Bank, Federal Farm Credit Bank, Federal Home Loan Mortgage Corporation, Government National Mortgage Association, and Student Loan Marketing Association. All federal agency securities shall be direct issuances of federal government agencies or instrumentalities;
- Written repurchase agreements in the securities listed above provided that the market value of the securities subject to the repurchase agreement must exceed the principal value of the agreement by at least two percent and be marked to market daily, and that the term of the agreement must not exceed thirty days;
- 4. Bonds and other obligations of the State of Ohio;
- 5. No-load money market mutual funds consisting exclusively of obligations described in items (1) and (2) above and repurchase agreements secured by such obligations, provided that investments in securities described in this division are made only through eligible institutions;
- 6. The State Treasurer's investment pool (STAR Ohio);
- 7. Certain banker's acceptance and commercial paper notes for a period not to exceed one hundred eighty days from the purchase date in an amount not to exceed twenty-five percent of the interim monies available for investment at any one time; and,
- 8. Under limited circumstances, corporate debt interests rated in either of the two highest classifications by at least two nationally recognized rating agencies.

Protection of the District's deposits is provided by the Federal Deposit Insurance Corporation (FDIC), by eligible securities pledged by the financial institution as security for repayment, by surety company bonds deposited with the Treasurer by the financial institution or by a single collateral pool established by the financial institution to secure the repayment of all public monies deposited with the institution.

Investments in stripped principal or interest obligations, reverse repurchase agreements and derivatives are prohibited. The issuance of taxable notes for the purpose of arbitrage, the use of leverage and short selling are also prohibited. An investment must mature within five years from the date of purchase unless matched to a specific obligation or debt of the District, and must be purchased with the expectation that it will be held to maturity. Investments may only be made through specified dealers and institutions. Payment for investments may be made only upon delivery of the securities representing the investments to the Treasurer or, if the securities are not represented by a certificate, upon receipt of confirmation of transfer from the custodian.

NOTES TO THE BASIC FINANCIAL STATEMENTS FOR THE FISCAL YEAR ENDED JUNE 30, 2011 (CONTINUED)

NOTE 4 - DEPOSITS AND INVESTMENTS - (Continued)

A. Deposits with Financial Institutions

At June 30, 2011, the carrying amount of all District deposits was \$137,754. Based on the criteria described in GASB Statement No. 40, "<u>Deposits and Investment Risk Disclosures</u>", as of June 30, 2011, the District's entire bank balance of \$149,791 was covered by the FDIC

B. Investments

As of June 30, 2011, the District had the following investment and maturity:

	Investment Matur				
		6 months or			
Investment type	Fair Value	less			
STAR Ohio	\$ 635,251	\$ 635,251			

Interest Rate Risk: As a means of limiting its exposure to fair value losses arising from rising interest rates and according to State law, the District's investment policy limits investment portfolio maturities to five years or less.

Credit Risk: Standard & Poor's has assigned STAR Ohio an AAAm money market rating. Ohio law requires STAR Ohio maintain the highest rating provided by at least one nationally recognized standard rating service. The District's investment policy does not specifically address credit risk beyond requiring the District to only invest in securities authorized by State statute.

Custodial Credit Risk: For an investment, custodial credit risk is the risk that, in the event of the failure of the counterparty, the District will not be able to recover the value of its investments or collateral securities that are in the possession of an outside party. The District has no investment policy dealing with investment custodial risk beyond the requirement in State statute that prohibits payment for investments prior to the delivery of the securities representing such investments to the Treasurer or qualified trustee.

Concentration of Credit Risk: The District places no limit on the amount that may be invested in any one issuer. The following table includes the percentage of each investment type held by the District at June 30, 2011:

Investment type	Fair Value	% of Total
STAR Ohio	\$ 635,251	100.00

NOTES TO THE BASIC FINANCIAL STATEMENTS FOR THE FISCAL YEAR ENDED JUNE 30, 2011 (CONTINUED)

NOTE 4 - DEPOSITS AND INVESTMENTS - (Continued)

C. Reconciliation of Cash and Investments to the Statement of Net Assets

The following is a reconciliation of cash and investments as reported in the note above to cash and investments as reported on the statement of net assets as of June 30, 2011:

<u>Cash and investments per note</u>	
Carrying amount of deposits	\$ 137,754
Investments	 635,251
Total	\$ 773,005
Cash and investments per statement of net assets	
Governmental activities	\$ 766,282
Agency fund	 6,723
Total	\$ 773,005

NOTE 5 - PROPERTY TAXES

Property taxes are levied and assessed on a calendar year basis while the District fiscal year runs from July through June. First half tax collections are received by the District in the second half of the fiscal year. Second half tax distributions occur in the first half of the following fiscal year.

Property taxes include amounts levied against all real property, public utility property, and certain tangible personal (used in business) property located in the District. Real property tax revenues received in calendar year 2011 represent the collection of calendar year 2010 taxes. Real property taxes received in calendar year 2011 were levied after April 1, 2010, on the assessed values as of January 1, 2010, the lien date. Assessed values for real property taxes are established by State statute at 35 percent of appraised market value. Real property taxes are payable annually or semiannually. If paid annually, payment is due December 31; if paid semiannually, the first payment is due December 31, with the remainder payable by June 20. Under certain circumstances, State statute permits alternate payment dates to be established. Public utility property tax revenues received in calendar year 2011 represent the collection of calendar year 2010 taxes. Public utility real and tangible personal property taxes received in calendar year 2011 became a lien on December 31, 2009, were levied after April 1, 2010, and are collected with real property taxes. Public utility real property is assessed at 35 percent of true value; public utility tangible personal property is currently assessed at varying percentages of true value.

Tangible personal property tax revenues received in the District's fiscal year ended June 30, 2011 (other than public utility property) generally represent the collection of calendar year 2010 taxes levied against local and inter-exchange telephone companies. Tangible personal property taxes received from telephone companies in calendar year 2010 were levied after October 1, 2009 on the value as of December 31, 2009. Amounts paid by multi-county taxpayers were due September 20, 2010. Single county taxpayers could pay annually or semiannually. If paid semiannually, the first payment was due April 30, 2010, with the remainder payable by September 20, 2010.

NOTES TO THE BASIC FINANCIAL STATEMENTS FOR THE FISCAL YEAR ENDED JUNE 30, 2011 (CONTINUED)

NOTE 5 - PROPERTY TAXES - (Continued)

The District receives property taxes from Trumbull County. The County Auditor periodically advances to the District its portion of the taxes collected. Second-half real property tax payments collected by the County by June 30, 2011, are available to finance fiscal year 2011 operations. The amount available as an advance at June 30, 2011 was \$296 in the general fund and \$35 in the permanent improvement fund. This amount is recorded as revenue. The amount available for advance at June 30, 2010 was \$25,819 in the general and \$3,064 in the permanent improvement fund. The amount of second-half real property taxes available for advance at fiscal year-end can vary based on the date the tax bills are sent.

Accrued property taxes receivable includes real property, public utility property and delinquent tangible personal property taxes which are measurable as of June 30, 2011 and for which there is an enforceable legal claim. Although total property tax collections for the next fiscal year are measurable, only the amount of real property taxes available as an advance at June 30 was levied to finance current fiscal year operations and is reported as revenue at fiscal year end. The portion of the receivable not levied to finance current fiscal year operations is offset by a credit to unearned revenue.

On the accrual basis of accounting, collectible delinquent property taxes have been recorded as a receivable and revenue, while on a modified accrual basis of accounting the revenue has been deferred.

The assessed values upon which the fiscal year 2011 taxes were collected are:

	2010 Seco	nd	2011 Fir	st	
	Half Collect	tions	Half Collect	tions	
	Amount	Percent	Amount	Percent	
Agricultural/residential					
and other real estate	\$ 50,518,030	97.17	\$ 50,555,020	97.09	
Public utility personal	1,468,900	2.83	1,514,320	2.91	
Total	\$ 51,986,930	100.00	\$ 52,069,340	100.00	
Tax rate per \$1,000 of assessed valuation for:					
General	\$52.00		\$52.05		
Permanent improvement	3.00		3.00		

NOTES TO THE BASIC FINANCIAL STATEMENTS FOR THE FISCAL YEAR ENDED JUNE 30, 2011 (CONTINUED)

NOTE 6 - RECEIVABLES

Receivables at June 30, 2011 consisted of taxes and intergovernmental grants and entitlements. All receivables are considered collectible in full due to the ability to foreclose for the nonpayment of taxes, the stable condition of State programs and the current year guarantee of federal funds. A summary of the principal items of receivables reported on the statement of net assets follows:

Governmental activities:

Taxes	\$ 1,617,185
Intergovernmental	200,067
Total	\$ 1,817,252

Receivables have been disaggregated on the face of the basic financial statements. All receivables are expected to be collected in the subsequent year.

NOTE 7 - CAPITAL ASSETS

Capital asset activity for the fiscal year ended June 30, 2011, was as follows:

	Balance 06/30/10	Additions	<u>Deductions</u>	Balance 06/30/11
Governmental activities:				
Capital assets, not being depreciated: Land	\$ 15,000	\$ -	\$ -	\$ 15,000
Total capital assets, not being depreciated	15,000			15,000
Capital assets, being depreciated:				
Land improvements	95,323	38,801	-	134,124
Buildings and improvements	2,039,437	9,645	=	2,049,082
Furniture and equipment	336,563	84,565	(7,559)	413,569
Vehicles	249,938	78,445		328,383
Total capital assets, being depreciated	2,721,261	211,456	(7,559)	2,925,158
Less: accumulated depreciation				
Land improvements	(43,654)	(4,043)	=	(47,697)
Buildings and improvements	(1,357,326)	(47,132)	_	(1,404,458)
Furniture and equipment	(268,321)	(24,838)	5,764	(287,395)
Vehicles	(167,081)	(28,482)		(195,563)
Total accumulated depreciation	(1,836,382)	(104,495)	5,764	(1,935,113)
Governmental activities capital assets, net	\$ 899,879	\$ 106,961	\$ (1,795)	\$ 1,005,045

NOTES TO THE BASIC FINANCIAL STATEMENTS FOR THE FISCAL YEAR ENDED JUNE 30, 2011 (CONTINUED)

NOTE 7 - CAPITAL ASSETS - (Continued)

Depreciation expense was charged to governmental functions as follows:

<u>Instruction</u> :		
Regular	\$	35,758
Special		1,599
Support services:		
Instructional staff		190
Administration		13,950
Operations and maintenance		23,315
Pupil transportation		28,482
Food service operations	_	1,201
Total depreciation expense	\$	104,495

NOTE 8 - CAPITAL LEASES - LESSEE DISCLOSURE

In prior years, the District entered into capitalized leases for copiers. These lease agreements meet the criteria of capital lease as defined by FASB Statement No. 13, "<u>Accounting for Leases</u>", which defines a capital lease generally as one which transfers benefits and risks of ownership to the lessee. Capital lease payments have been reclassified and are reflected as debt service expenditures in the financial statements for the governmental funds. These expenditures are reported as function expenditures on the budgetary statements.

Capital assets consisting of equipment have been capitalized in the amount of \$66,813. Accumulated depreciation on these assets was \$60,132, resulting in a carrying value of \$6,681. This amount represents the present value of the minimum lease payments at the time of acquisition. A corresponding liability is recorded in the government-wide financial statements. Principal payments in fiscal year 2011 totaled \$14,724, paid by the general fund.

The following is a schedule of the future long-term minimum lease payments required under the capital lease and the present value of the future minimum lease payments as of June 30, 2011.

Fiscal Year Ending June 30,	<u>Amount</u>	
2012	\$	10,806
Total minimum lease payments		10,806
Less: amount representing interest		(317)
Total	\$	10,489

NOTES TO THE BASIC FINANCIAL STATEMENTS FOR THE FISCAL YEAR ENDED JUNE 30, 2011 (CONTINUED)

NOTE 9 - LONG-TERM OBLIGATIONS

A. During fiscal year 2011, the following activity occurred in the long-term obligations of governmental activities.

	Balance 06/30/10	Additions	Reductions	Balance 06/30/11	Amounts Due in One Year
Governmental activities:					
Notes payable	\$ 291,574	\$ -	\$ (27,041)	264,533	\$ 27,490
Compensated absences	237,626	39,785	(81,082)	196,329	39,785
Capital lease obligation	25,213		(14,724)	10,489	10,489
Total long-term obligations, governmental activities	\$ 554,413	\$ 39,785	\$ (122,847)	<u>\$ 471,351</u>	\$ 77,764

<u>Compensated Absences</u>: Compensated absences will be paid from the fund from which the employees' salaries are paid, which consist of the general fund, food service fund (a nonmajor governmental fund), and Title I fund.

<u>Tax Anticipation Notes, Series 2009</u>: On November, 9, 2009, the District issued tax anticipation notes (qualified school construction bonds) to provide funds for various building improvements. These notes are general obligations of the District for which the full faith and credit of the District is pledged for repayment. Accordingly, such unmatured obligations of the District are accounted for in the statement of net assets. Payments of principal and interest relating to this note will be recorded as an expenditure in the debt service fund (a nonmajor governmental fund).

The notes were issued in the amount of \$291,574 and mature on September 15, 2019. The stated interest rate of the notes is 1.65% and interest payments are due on March 15 and September 15 of each year.

The following is a summary of the future debt service requirements to maturity for the tax anticipation notes:

Fiscal Year		Tax Anticipation Notes				
Ending June 30,	_	Principal	_	Interest		Total
2012	\$	27,490	\$	4,365	\$	31,855
2013		27,948		3,911		31,859
2014		28,413		3,450		31,863
2015		28,885		2,981		31,866
2016 - 2020		151,797		7,596	_	159,393
Total	\$	264,533	\$	22,303	\$	286,836

NOTES TO THE BASIC FINANCIAL STATEMENTS FOR THE FISCAL YEAR ENDED JUNE 30, 2011 (CONTINUED)

NOTE 9 - LONG-TERM OBLIGATIONS - (Continued)

B. Legal Debt Margin

The Ohio Revised Code provides that voted net general obligation debt of the District shall never exceed 9% of the total assessed valuation of the District. The code further provides that unvoted indebtedness shall not exceed 1/10 of 1% of the property valuation of the District. The code additionally states that unvoted indebtedness related to energy conservation debt shall not exceed 9/10 of 1% of the property valuation of the District. The assessed valuation used in determining the District's legal debt margin has been modified by House Bill 530 which became effective March 30, 2006. In accordance with House Bill 530, the assessed valuation used in the District's legal debt margin calculation excluded tangible personal property used in business, telephone or telegraph property, interexchange telecommunications company property and personal property owned or leased by a railroad company and used in railroad operations. The effects of these debt limitations at June 30, 2011, are a voted debt margin of \$4,699,985 (including available funds of \$13,744) and an unvoted debt margin of \$52,069.

NOTE 10 - RISK MANAGEMENT

A. Comprehensive

The District is exposed to various risks of loss related to torts, theft of, damage to, and destruction of assets; errors and omissions; injuries to employees; and natural disasters. The District maintains comprehensive commercial insurance coverage for real property, building contents, vehicles and general liability.

Vehicle policies include liability coverage for bodily injury and property damage. The liability limits are \$1,000,000 for each accident, and uninsured motorist of \$50,000 for each accident.

Real property and contents are fully insured. Real property is 90% co-insured. Limits of insurance on real property and equipment are \$6,855,501 with a deductible of \$1,000.

The District liability policy has a limit of \$1,000,000 for each occurrence and \$3,000,000 aggregate. The District's errors and omissions policy has a \$1,000,000 limit with deductible of \$5,000.

Settled claims resulting from these risks have not exceeded the commercial insurance coverage in any of the past three fiscal years. There has been no significant reduction in amounts of insurance coverage from fiscal year 2010.

B. Health, Vision and Life Insurance

The District has joined together with other school districts in the state to form the Trumbull County School's Employee Benefit Insurance Consortium (Consortium), a public entity risk pool currently operating as a common risk management and insurance program for 16 member school districts in Trumbull County. The District pays a monthly premium to the Consortium for its insurance coverage. It is intended that the Consortium will be self-supporting through member premiums. The monthly premium includes a specific and aggregate stop loss premium paid to General American Insurance. The specific individual stop loss is \$100,000 per year. The aggregate stop loss is 105% of yearly anticipated claims.

NOTES TO THE BASIC FINANCIAL STATEMENTS FOR THE FISCAL YEAR ENDED JUNE 30, 2011 (CONTINUED)

NOTE 10 - RISK MANAGEMENT - (Continued)

The District provides health, vision and life insurance coverage for employees. The health insurance coverage is administered by Medical Mutual of Ohio, a third party administrator. Vision Service Plan administers the vision coverage. Fort Dearborn Life Insurance Company provides the life insurance coverage. The District pays the insurance premiums, as a fringe benefit for the employees. Employees hired prior to July 1, 2011 pay 5% and employees hired after July 1, 2011 pay 10% of their health insurance premium.

Post employment health care is provided to plan participants or their beneficiaries through the respective retirement systems discussed in Note 12. As such, no funding provisions are required by the District.

C. Workers' Compensation

For fiscal year 2011, the District participated in the OASBO Workers' Compensation Group Rating Program (GRP), an insurance purchasing pool. The intent of the GRP is to achieve the benefit of a reduced premium for the District by virtue of its grouping and representation with other participants in the GRP. The workers' compensation experience of the participating school districts is tiered into groups based upon past workers' compensation experience. Within each tiered group, a common premium rate is applied to all school districts within that group. Each participant pays its workers' compensation premium to the state based on the rate for the GRP rather than its individual rate. Total savings are then calculated and each participant's individual performance is compared to the overall savings percentage of their tiered group. Participation in the GRP is limited to school districts that can meet the GRP's selection criteria. The firm of CompManagement, Inc. provides administrative, cost control and actuarial services to the GRP.

NOTE 11 - PENSION PLANS

A. School Employees Retirement System

Plan Description - The District contributes to the School Employees Retirement System (SERS), a cost-sharing, multiple-employer defined benefit pension plan. SERS provides retirement, disability, survivor benefits, annual cost-of-living adjustments, and death benefits to plan members and beneficiaries. Authority to establish and amend benefits is provided by Chapter 3309 of the Ohio Revised Code. SERS issues a publicly available, stand-alone financial report that includes financial statements and required supplementary information. That report may be obtained by writing to the School Employees Retirement System, 300 East Broad Street, Suite 100, Columbus, Ohio 43215-3746. It is also posted on the SERS' Ohio website, www.ohsers.org, under "Media/Financial Reports".

NOTES TO THE BASIC FINANCIAL STATEMENTS FOR THE FISCAL YEAR ENDED JUNE 30, 2011 (CONTINUED)

NOTE 11 - PENSION PLANS - (Continued)

Funding Policy - Plan members are required to contribute 10 percent of their annual covered salary and the District is required to contribute at an actuarially determined rate. The current District rate is 14 percent of annual covered payroll. A portion of the District's contribution is used to fund pension obligations with the remainder being used to fund health care benefits. For fiscal year 2011, 11.77 percent and 0.04 percent of annual covered salary was the portion used to fund pension obligations and death benefits, respectively. The contribution requirements of plan members and employers are established and may be amended by the SERS' Retirement Board up to a statutory maximum amount of 10 percent for plan members and 14 percent for employers. Chapter 3309 of the Ohio Revised Code provides statutory authority for member and employer contributions. The District's required contributions for pension obligations and death benefits to SERS for the fiscal years ended June 30, 2011, 2010 and 2009 were \$66,572, \$76,344 and \$52,374, respectively; 45.06 percent has been contributed for fiscal year 2011 and 100 percent for fiscal years 2010 and 2009.

B. State Teachers Retirement System of Ohio

Plan Description - The District participates in the State Teachers Retirement System of Ohio (STRS Ohio), a cost-sharing, multiple-employer public employee retirement plan. STRS Ohio provides retirement and disability benefits to members and death and survivor benefits to beneficiaries. STRS Ohio issues a stand-alone financial report that may be obtained by writing to STRS Ohio, 275 E. Broad St., Columbus, OH 43215-3771, by calling (888) 227-7877, or by visiting the STRS Ohio Web site at www.strsoh.org under "Publications".

New members have a choice of three retirement plans, a Defined Benefit (DB) Plan, a Defined Contribution (DC) Plan and a Combined Plan. The DB plan offers an annual retirement allowance based on final average salary times a percentage that varies based on years of service, or an allowance based on a member's lifetime contributions and earned interest matched by STRS Ohio funds divided by an actuarially determined annuity factor. The DC Plan allows members to place all their member contributions and employer contributions equal to 10.5 percent of earned compensation into an investment account. Investment decisions are made by the member. A member is eligible to receive a retirement benefit at age 50 and termination of employment. The member may elect to receive a lifetime monthly annuity or a lump sum withdrawal. The Combined Plan offers features of both the DC Plan and the DB Plan. In the Combined Plan, member contributions are invested by the member, and employer contributions are used to fund the defined benefit payment at a reduced level from the regular DB Plan. The DB portion of the Combined Plan payment is payable to a member on or after age 60; the DC portion of the account may be taken as a lump sum or converted to a lifetime monthly annuity at age 50. Benefits are established by Chapter 3307 of the Ohio Revised Code.

A DB or Combined Plan member with five or more years credited service who becomes disabled may qualify for a disability benefit. Eligible spouses and dependents of these active members who die before retirement may qualify for survivor benefits. Members in the DC Plan who become disabled are entitled only to their account balance. If a member of the DC Plan dies before retirement benefits begin, the member's designated beneficiary is entitled to receive the member's account balance.

NOTES TO THE BASIC FINANCIAL STATEMENTS FOR THE FISCAL YEAR ENDED JUNE 30, 2011 (CONTINUED)

NOTE 11 - PENSION PLANS - (Continued)

Funding Policy - For fiscal year 2011, plan members were required to contribute 10 percent of their annual covered salaries. The District was required to contribute 14 percent; 13 percent was the portion used to fund pension obligations. Contribution rates are established by the State Teachers Retirement Board, upon recommendations of its consulting actuary, not to exceed statutory maximum rates of 10 percent for members and 14 percent for employers. Chapter 3307 of the Ohio Revised Code provides statutory authority for member and employer contributions.

The District's required contributions for pension obligations to STRS Ohio for the fiscal years ended June 30, 2011, 2010 and 2009 were \$177,281, \$202,351 and \$198,997, respectively; 81.62 percent has been contributed for fiscal year 2011 and 100 percent for fiscal years 2010 and 2009. Contributions to the DC and Combined Plans for fiscal year 2011 were \$12,910 made by the District and \$9,221 made by the plan members.

C. Social Security System

Effective July 1, 1991, all employees not otherwise covered by the SERS/STRS Ohio have an option to choose Social Security or the SERS/STRS Ohio. As of June 30, 2011, certain members of the Board of Education have elected Social Security. The District's liability is 6.2 percent of wages paid.

NOTE 12 - POSTEMPLOYMENT BENEFITS

A. School Employees Retirement System

Plan Description - The District participates in two cost-sharing, multiple employer postemployment benefit plans administered by the School Employees Retirement System (SERS) for non-certificated retirees and their beneficiaries, a Health Care Plan and a Medicare Part B Plan. The Health Care Plan includes hospitalization and physicians' fees through several types of plans including HMO's, PPO's, Medicare Advantage, and traditional indemnity plans. A prescription drug program is also available to those who elect health coverage. SERS employs two third-party administrators and a pharmacy benefit manager to manage the self-insurance and prescription drug plans, respectively. The Medicare Part B Plan reimburses Medicare Part B premiums paid by eligible retirees and beneficiaries as set forth in Section 3309.69 of the Ohio Revised Code. Qualified benefit recipients who pay Medicare Part B premiums may apply for and receive a monthly reimbursement from SERS. The reimbursement amount is limited by statute to the lesser of the January 1, 1999 Medicare Part B premium or the current premium. The Medicare Part B premium for calendar year 2011 was \$96.40 and SERS' reimbursement to retirees was \$45.50. Benefit provisions and the obligations to contribute are established by the System based on authority granted by State statute. The financial reports of both Plans are included in the SERS Comprehensive Annual Financial Report which is available by contacting SERS at 300 East Broad St., Suite 100, Columbus, Ohio 43215-3746. It is also posted on the SERS' Ohio website, www.ohsers.org, under "Media/Financial Reports".

NOTES TO THE BASIC FINANCIAL STATEMENTS FOR THE FISCAL YEAR ENDED JUNE 30, 2011 (CONTINUED)

NOTE 12 - POSTEMPLOYMENT BENEFITS - (Continued)

Funding Policy - State statute permits SERS to fund the health care benefits through employer contributions. Each year, after the allocation for statutorily required benefits, the Retirement Board allocates the remainder of the employer contribution of 14 percent of covered payroll to the Health Care Fund. The Health Care Fund was established and is administered in accordance with Internal Revenue Code Section 105(e). For 2011, 1.43 percent of covered payroll was allocated to health care. An additional health care surcharge on employers is collected for employees earning less than an actuarially determined minimum compensation amount, pro-rated according to service credit earned. Statutes provide that no employer shall pay a health care surcharge greater than 2.0 percent of that employer's SERS-covered payroll; nor may SERS collect in aggregate more than 1.5 percent of the statewide SERS-covered payroll for the health care surcharge. For fiscal year 2011, the actuarially determined amount was \$35,800.

Active members do not contribute to the postemployment benefit plans. The Retirement Board establishes the rules for the premiums paid by the retirees for health care coverage for themselves and their dependents or for their surviving beneficiaries. Premiums vary depending on the plan selected, qualified years of service, Medicare eligibility and retirement status.

The District's contributions for health care (including surcharge) for the fiscal years ended June 30, 2011, 2010, and 2009 were \$20,119, \$12,085 and \$34,777, respectively; 45.06 percent has been contributed for fiscal year 2011 and 100 percent for fiscal years 2010 and 2009.

The Retirement Board, acting with advice of the actuary, allocates a portion of the employer contribution to the Medicare B Fund. For fiscal year 2011, this actuarially required allocation was 0.76 percent of covered payroll. The District's contributions for Medicare Part B for the fiscal years ended June 30, 2011, 2010, and 2009 were \$4,284, \$4,540 and \$4,321, respectively; 45.06 percent has been contributed for fiscal year 2011 and 100 percent for fiscal years 2010 and 2009.

B. State Teachers Retirement System of Ohio

Plan Description - The District contributes to the cost sharing, multiple employer defined benefit Health Plan (the "Plan") administered by the State Teachers Retirement System of Ohio (STRS Ohio) for eligible retirees who participated in the defined benefit or combined pension plans offered by STRS Ohio. Benefits include hospitalization, physicians' fees, prescription drugs and reimbursement of monthly Medicare Part B premiums. The Plan is included in the report of STRS Ohio which may be obtained by visiting www.strsoh.org under "Publications" or by calling (888) 227-7877.

Funding Policy - Ohio law authorizes STRS Ohio to offer the Plan and gives the Retirement Board authority over how much, if any, of the health care costs will be absorbed by STRS Ohio. Active employee members do not contribute to the Plan. All benefit recipients pay a monthly premium. Under Ohio law, funding for post-employment health care may be deducted from employer contributions. For 2011, STRS Ohio allocated employer contributions equal to 1 percent of covered payroll to the Health Care Stabilization Fund. The District's contributions for health care for the fiscal years ended June 30, 2011, 2010 and 2009 were \$13,637, \$15,565 and \$15,307, respectively; 81.62 percent has been contributed for fiscal year 2011 and 100 percent for fiscal years 2010 and 2009.

NOTES TO THE BASIC FINANCIAL STATEMENTS FOR THE FISCAL YEAR ENDED JUNE 30, 2011 (CONTINUED)

NOTE 13 - BUDGETARY BASIS OF ACCOUNTING

While reporting financial position, results of operations, and changes in fund balance on the basis of generally accepted accounting principles (GAAP), the budgetary basis as provided by law is based upon accounting for certain transactions on a basis of cash receipts and disbursements.

The statement of revenue, expenditures and changes in fund balance - budget and actual (non-GAAP budgetary basis) presented for the general fund and Title I is presented on the budgetary basis to provide a meaningful comparison of actual results with the budget. The major differences between the budget basis and the GAAP basis are that:

- (a) Revenues and other financing sources are recorded when received in cash (budget basis) as opposed to when susceptible to accrual (GAAP basis);
- (b) Expenditures and other financing uses are recorded when paid in cash (budget basis) as opposed to when the liability is incurred (GAAP basis);
- (c) In order to determine compliance with Ohio law, and to reserve that portion of the applicable appropriation, total outstanding encumbrances (budget basis) are recorded as the equivalent of an expenditure, as opposed to assigned or committed fund balance for that portion of outstanding encumbrances not already recognized as an account payable (GAAP basis);
- (d) Some funds are included in the general fund (GAAP basis), but have separate legally adopted budgets (budget basis).

The adjustments necessary to convert the results of operations for the year on the budget basis to the GAAP basis for the general fund is as follows:

Net Change in Fund Balance

	G	eneral fund	<u>Ti</u>	tle I Fund
Budget basis	\$	(119,261)	\$	(10,785)
Net adjustment for revenue accruals		(1,954)		(16,180)
Net adjustment for expenditure accruals		(4,930)		2,474
Net adjustment for other sources/uses		7,367		-
Funds budgeted elsewhere		(3,990)		-
GAAP basis	\$	(122,768)	\$	(24,491)

Certain funds that are legally budgeted in separate special revenue funds are considered part of the general fund on a GAAP basis. This includes the District agency fund, emergency levy fund, and the public school support fund.

NOTES TO THE BASIC FINANCIAL STATEMENTS FOR THE FISCAL YEAR ENDED JUNE 30, 2011 (CONTINUED)

NOTE 14 - CONTINGENCIES

A. Grants

The District receives significant financial assistance from numerous federal, State and local agencies in the form of grants. The disbursement of funds received under these programs generally requires compliance with terms and conditions specified in the grant agreements and are subject to audit by the grantor agencies. Any disallowed claims resulting from such audits could become a liability of the District. However, in the opinion of management, any such disallowed claims will not have a material effect on the financial position of the District.

B. Litigation

The District is involved in no material litigation as either plaintiff or defendant.

NOTE 15 - SET-ASIDES

The District is required by State statute to annually set-aside in the general fund an amount based on a statutory formula for the purchase of textbooks and other instructional materials and an equal amount for the acquisition and construction of capital improvements. Amounts not spent by the end of the fiscal year or offset by similarly restricted resources received during the year must be held in cash at fiscal year-end. These amounts must be carried forward to be used for the same purposes in future years.

The following cash basis information describes the change in the fiscal year-end set-aside amounts for textbooks and capital improvements. Disclosure of this information is required by State statute.

	<u>Te</u>	<u>xtbooks</u>	Capital provements	BWC Refunds
Set-aside balance June 30, 2010	\$	-	\$ -	\$ 13,233
Current year set-aside requirement		46,207	46,207	-
Contributions in excess of the current fiscal year set-aside requirement		-	-	-
Current year qualifying expenditures		(69,980)	(172,746)	-
Excess qualified expenditures from prior years		(56,540)	-	-
Current year offsets		-	(121,627)	-
Waiver granted by ODE		-	-	-
Prior year offset from bond proceeds			 	
Total	\$	(80,313)	\$ (248,166)	\$ 13,233
Balance carried forward to fiscal year 2012	\$		\$ 	\$
Set-aside balance June 30, 2011	\$		\$ 	\$ 13,233

NOTES TO THE BASIC FINANCIAL STATEMENTS FOR THE FISCAL YEAR ENDED JUNE 30, 2011 (CONTINUED)

NOTE 15 - SET-ASIDES - (Continued)

The District had qualifying disbursements and offsets during the fiscal year that reduced the textbook set-aside amount to below zero. Effective July 1, 2011, the textbook set-aside is no longer required and has been removed from existing law. This negative balance is therefore not being presented as being carried forward to the future fiscal year. Although the District had qualifying disbursements and offsets during the fiscal year that reduced the set-aside amount to below zero for the capital improvements set-aside, this amount may not be used to reduce the set-aside requirement for future fiscal years. The negative balance is therefore not presented as being carried forward to future fiscal years.

In addition to the above statutory set-asides, the District also has \$13,233 in restricted Bureau of Workers' Compensation (BWC) refunds and \$2,716 in monies restricted for school bus purchases. Monies representing BWC refunds that were received prior to April 10, 2001, have been shown as a restricted asset and restricted fund balance in the general fund since allowable expenditures are restricted by State statute.

A schedule of the restricted assets at June 30, 2011 follows:

Amount restricted for BWC refunds	\$ 13,233
Amount restricted for school bus purchases	 2,716
Total restricted cash	\$ 15,949

FEDERAL AWARDS EXPENDITURES SCHEDULE FOR THE YEAR ENDED JUNE 30, 2011

Federal Grantor/ Pass Through Grantor	Grant	Federal CFDA		
Program Title	Year	Number	Receipts	Expenditures
U.S. DEPARTMENT OF AGRICULTURE Passed Through Ohio Department of Education:				
Child Nutrition Cluster: Non-Cash Assistance (Food Distribution)				
National School Lunch Program	2011	10.555	\$10,503	\$10,503
Cash Assiatance				
National School Breakfast Program	2011	10.553	24,584	24,584
National School Lunch Program	2011	10.555	64,680	64,680
Total Child Nutrition Cluster			99,767	99,767
Total U. S. Department of Agriculture			99,767	99,767
U.S. DEPARTMENT OF EDUCATION Passed Through Ohio Department of Education:				
Title 1, Part A Cluster:				
Title I Grants to Local Educational Agencies	2011	84.010	500,354	491,227
ARRA Title I Grants to Local Educational Agencies	2011	84.389	157,088	174,001
Total Title 1,Part A Cluster			657,442	665,228
Special Education Cluster:				
Special Education Grants to States (IDEA, Part B)	2011	84.027	101,493	97,196
ARRA Special Education Grants to States (IDEA, Part B)	2011	84.391	40,852	41,692
Total Special Education Cluster			142,345	138,888
Education Technology State Grants - Title II, Part D	2008	84.318	1,680	1,680
Improving Teacher Quality State Grants - Title II, Part A	2011	84.367	60,862	64,370
ARRA State Fiscal Stabilization Fund	2011	84.394	116,806	116,806
Total U. S. Department of Education			979,135	986,972
Totals			\$1,078,902	\$1,086,739

The accompanying notes to this schedule are an integral part of this schedule.

NOTES TO THE FEDERAL AWARDS EXPENDITURES SCHEDULE FISCAL YEAR ENDED JUNE 30, 2011

NOTE A - SIGNIFICANT ACCOUNTING POLICIES

The accompanying Federal Awards Expenditures Schedule (the Schedule) summarizes activity of the District's federal award programs. The schedule has been prepared on the cash basis of accounting.

NOTE B - FOOD DONATION PROGRAM

Program regulations do not require the District to maintain separate inventory records for purchased food and food received from the U.S. Department of Agriculture. This non-monetary assistance (expenditures) is reported in the Schedule at the fair value of the commodities received.

NOTE C - MATCHING REQUIREMENTS

Certain Federal programs require that the District contribute non-Federal funds (matching funds) to support the Federally-funded programs. The District has complied with the matching requirements. The expenditure of non-Federal matching funds is not included on the Schedule.

INDEPENDENT ACCOUNTANTS' REPORT ON INTERNAL CONTROL OVER FINANCIAL REPORTING AND ON COMPLIANCE AND OTHER MATTERS REQUIRED BY GOVERNMENT AUDITING STANDARDS

Bloomfield-Mespo Local School District Trumbull County 2077 Park Road West North Bloomfield, Ohio 44450

To The Board of Education:

We have audited the financial statements of the governmental activities, each major fund and the aggregate remaining fund information of Bloomfield-Mespo Local School District, Trumbull County, (the District) as of and for the year ended June 30, 2011, which collectively comprise the District's basic financial statements and have issued our report thereon dated December 15, 2011 wherein we noted the District implemented Governmental Accounting Standards Board (GASB) Statement 54, "Fund Balance Reporting and Governmental Fund Type Definitions". We conducted our audit in accordance with auditing standards generally accepted in the United States of America and the standards applicable to financial audits contained in Government Auditing Standards, issued by the Comptroller General of the United States.

Internal Control Over Financial Reporting

In planning and performing our audit, we considered the District's internal control over financial reporting as a basis for designing our audit procedures for the purpose of expressing our opinion on the financial statements, but not for the purpose of opining on the effectiveness of the District's internal control over financial reporting. Accordingly, we have not opined on the effectiveness of the District's internal control over financial reporting.

A deficiency in internal control exists when the design or operation of a control does not allow management or employees, when performing their assigned functions, to prevent, or detect and timely correct misstatements. A material weakness is a deficiency, or combination of internal control deficiencies resulting in more than a reasonable possibility that a material misstatement of the District's financial statements will not be prevented or detected and timely corrected.

Our consideration of internal control over financial reporting was for the limited purpose described in the first paragraph of this section and was not designed to identify all deficiencies in internal control over financial reporting that might be deficiencies, significant deficiencies or material weaknesses. We did not identify any deficiencies in internal control over financial reporting that we consider material weaknesses, as defined above.

Bloomfield-Mespo Local School District
Trumbull County
Independent Accountants' Report on Internal Control Over
Financial Reporting and on Compliance and Other Matters
Required By Government Auditing Standards
Page 2

Compliance and Other Matters

As part of reasonably assuring whether the District's financial statements are free of material misstatement, we tested its compliance with certain provisions of laws, regulations, contracts, and grant agreements, noncompliance with which could directly and materially affect the determination of financial statement amounts. However, providing an opinion on compliance with those provisions was not an objective of our audit and accordingly, we do not express an opinion. The results of our tests disclosed no instances of noncompliance or other matters we must report under *Government Auditing Standards*.

We intend this report solely for the information and use of the audit committee, management, Board of Education, federal awarding agencies and pass-through entities and others within the District. We intend it for no one other than these specified parties.

Dave Yost Auditor of State

December 15, 2011

INDEPENDENT ACCOUNTANTS' REPORT ON COMPLIANCE WITH REQUIREMENTS APPLICABLE TO EACH MAJOR FEDERAL PROGRAM AND ON INTERNAL CONTROL OVER COMPLIANCE IN ACCORDANCE WITH OMB CIRCULAR A-133

Bloomfield-Mespo Local School District Trumbull County 2077 Park Road West North Bloomfield, Ohio 44450

To The Board of Education:

Compliance

We have audited the compliance of Bloomfield-Mespo Local School District (the District) with the types of compliance requirements described in the U.S. Office of Management and Budget (OMB) *Circular A-133, Compliance Supplement* that could directly and materially affect the Bloomfield-Mespo Local School District's major federal programs for the year ended June 30, 2011. The *summary of auditor's results* section of the accompanying schedule of findings identifies the District's major federal programs. The District's management is responsible for complying with the requirements of laws, regulations, contracts, and grants applicable to each major federal program. Our responsibility is to express an opinion on the District's compliance based on our audit.

Our compliance audit followed auditing standards generally accepted in the United States of America; the standards applicable to financial audits included in *Government Auditing Standards* issued by the Comptroller General of the United States; and OMB Circular A-133, *Audits of States, Local Governments, and Non-Profit Organizations*. Those standards and OMB Circular A-133 require that we plan and perform the audit to reasonably assure whether noncompliance occurred with the compliance requirements referred to above that could directly and materially affect a major federal program. An audit includes examining, on a test basis, evidence about the District's compliance with those requirements and performing other procedures we considered necessary in the circumstances. We believe our audit provides a reasonable basis for our opinion. Our audit does not provide a legal determination on the District's compliance with those requirements.

In our opinion, the Bloomfield-Mespo Local School District complied, in all material respects, with the requirements referred to above that could directly and materially affect its major federal programs for the vear ended June 30, 2011.

Bloomfield-Mespo Local School District
Trumbull County
Independent Accountants' Report on Compliance with Requirements
Applicable to Each Major Federal Program and on Internal Control
Over Compliance in Accordance with OMB Circular A-133
Page 2

Internal Control Over Compliance

The District's management is responsible for establishing and maintaining effective internal control over compliance with the requirements of laws, regulations, contracts, and grants applicable to federal programs. In planning and performing our audit, we considered the District's internal control over compliance with requirements that could directly and materially affect a major federal program in order to determine our auditing procedures for the purpose of opining on compliance and to test and report on internal control over compliance in accordance with OMB Circular A-133, but not for the purpose of opining on the effectiveness of internal control over compliance. Accordingly, we have not opined on the effectiveness of the District's internal control over compliance.

A deficiency in internal control over compliance exists when the design or operation of a control over compliance does not allow management or employees, when performing their assigned functions, to prevent, or to timely detect and correct, noncompliance with a federal program compliance requirement. A material weakness in internal control over compliance is a deficiency, or combination of deficiencies, in internal control over compliance, such that there is a reasonable possibility that material noncompliance with a federal program compliance requirement will not be prevented, or timely detected and corrected.

Our consideration of internal control over compliance was for the limited purpose described in the first paragraph of this section and would not necessarily identify all deficiencies in internal control over compliance that might be deficiencies, significant deficiencies or material weaknesses. We did not identify any deficiencies in internal control over compliance that we consider to be material weaknesses, as defined above.

We intend this report solely for the information and use of the audit committee, management, the Board of Education, federal awarding agencies, and pass-through entities and others within the District. It is not intended for anyone other than these specified parties.

Dave Yost Auditor of State

December 15, 2011

SCHEDULE OF FINDINGS OMB CIRCULAR A -133 § .505 JUNE 30, 2011

1. SUMMARY OF AUDITOR'S RESULTS

(d)(1)(i)	Type of Financial Statement Opinion	Unqualified
(d)(1)(ii)	Were there any material control weaknesses reported at the financial statement level (GAGAS)?	No
(d)(1)(ii)	Were there any significant deficiencies in internal control reported at the financial statement level (GAGAS)?	No
(d)(1)(iii)	Was there any reported material noncompliance at the financial statement level (GAGAS)?	No
(d)(1)(iv)	Were there any material internal control weaknesses reported for major federal programs?	No
(d)(1)(iv)	Were there any significant deficiencies in internal control reported for major federal programs?	No
(d)(1)(v)	Type of Major Programs' Compliance Opinion	Unqualified
(d)(1)(vi)	Are there any reportable findings under § .510(a)?	No
(d)(1)(vii)	Major Programs (list):	Title 1, Part A Cluster: CFDA Numbers 84.010 and 84.389
		State Fiscal Stabilization Fund: CFDA Number 84.394
(d)(1)(viii)	Dollar Threshold: Type A\B Programs	Type A: > \$ 300,000 Type B: all others
(d)(1)(ix)	Low Risk Auditee?	Yes

2. FINDINGS RELATED TO THE FINANCIAL STATEMENTS REQUIRED TO BE REPORTED IN ACCORDANCE WITH GAGAS

None

3. FINDINGS AND QUESTIONED COSTS FOR FEDERAL AWARDS

None

THIS PAGE INTENTIONALLY LEFT BLANK.

INDEPENDENT ACCOUNTANTS' REPORT ON APPLYING AGREED-UPON PROCEDURES

Bloomfield-Mespo Local School District Trumbull County 2077 Park Rd West North Bloomfield, Ohio 44450-0730

To the Board of Education:

Ohio Rev. Code Section 117.53 states "the auditor of state shall identify whether the school district or community school has adopted an anti-harassment policy in accordance with Section 3313.666 of the Revised Code. This determination shall be recorded in the audit report. The auditor of state shall not prescribe the content or operation of any anti-harassment policy adopted by a school district or community school."

Accordingly, we have performed the procedure enumerated below, which was agreed to by the Board, solely to assist the Board in evaluating whether Bloomfield-Mespo Local School District (the District) has updated its anti-harassment policy in accordance with Ohio Rev. Code Section 3313.666. Management is responsible for complying with this requirement. This agreed-upon procedure engagement was conducted in accordance with attestation standards established by the American Institute of Certified Public Accountants. The sufficiency of this procedure is solely the responsibility of the Board. Consequently; we make no representation regarding the sufficiency of the procedure described below either for the purpose for which this report has been requested or for any other purpose.

 We noted the Board amended its anti-harassment policy at its meeting on October 17, 2010 to include violence within a dating relationship within its definition of harassment, intimidation or bullying.

We were not engaged to and did not conduct an examination, the objective of which would be the expression of an opinion on compliance with the anti-harassment policy. Accordingly, we do not express such an opinion. Had we performed additional procedures, other matters might have come to our attention that would have been reported to you.

This report is intended solely for the information and use of the Board and is not intended to be and should not be used by anyone other than these specified parties.

Dave Yost Auditor of State

December 15, 2011





BLOOMFIELD-MESPO LOCAL SCHOOL DISTRICT

TRUMBULL COUNTY

CLERK'S CERTIFICATION

This is a true and correct copy of the report which is required to be filed in the Office of the Auditor of State pursuant to Section 117.26, Revised Code, and which is filed in Columbus, Ohio.

CLERK OF THE BUREAU

Susan Babbitt

CERTIFIED MARCH 8, 2012