




TABLE OF CONTENTS

TITLE P.	<u>AGE</u>
Independent Auditor's Report	1
Management's Discussion and Analysis	3
Basic Financial Statements: Government Wide Financial Statements:	
Statement of Net Position	. 15
Statement of Activities	. 16
Fund Financial Statements:	
Balance Sheet –Governmental Funds	. 17
Reconciliation of Total Governmental Fund Balances to Net Position of Governmental Activities	. 18
Statement of Revenues, Expenditures and Changes in Fund Balances-Governmental Funds	19
Reconciliation of the Statement of Revenues, Expenditures and Changes in Fund Balances of Governmental Funds to the Statement of Activities	20
Statement of Revenues, Expenditures, and Changes in Fund Balance- Budget and Actual (Non-GAAP Budgetary Basis)-General Fund	21
Statement of Fiduciary Net Position-Fiduciary Funds	22
Statement of Changes in Fiduciary Net Position-Fiduciary Funds	23
Notes to the Basic Financial Statements	. 25
Federal Awards Expenditures Schedule	. 57
Notes to the Federal Awards Expenditures Schedule	. 58
Independent Auditor's Report on Internal Control Over Financial Reporting and on Compliance and Other Matters Required by Government Auditing Standards	. 59
Independent Auditor's Report on Compliance with Requirements Applicable to Each Major Federal Program and on Internal Control Over Compliance in Accordance with OMB Circular A-133	61
Schedule of Findings	. 63
Independent Accountant's Report on Applying Agreed-Upon Procedures	65



INDEPENDENT AUDITOR'S REPORT

LaBrae Local School District Trumbull County 1001 North Leavitt Road Leavittsburg, Ohio 44430

To the Board of Education:

Report on the Financial Statements

We have audited the accompanying financial statements of the governmental activities, each major fund, and the aggregate remaining fund information of LaBrae Local School District, Trumbull County, Ohio (the District), as of and for the year ended June 30, 2013, and the related notes to the financial statements, which collectively comprise the District's basic financial statements as listed in the table of contents.

Management's Responsibility for the Financial Statements

Management is responsible for preparing and fairly presenting these financial statements in accordance with accounting principles generally accepted in the United States of America; this includes designing, implementing, and maintaining internal control relevant to preparing and fairly presenting financial statements that are free from material misstatement, whether due to fraud or error.

Auditor's Responsibility

Our responsibility is to opine on these financial statements based on our audit. We audited in accordance with auditing standards generally accepted in the United States of America and the financial audit standards in the Comptroller General of the United States' *Government Auditing Standards*. Those standards require us to plan and perform the audit to reasonably assure the financial statements are free from material misstatement.

An audit requires obtaining evidence about financial statement amounts and disclosures. The procedures selected depend on our judgment, including assessing the risks of material financial statement misstatement, whether due to fraud or error. In assessing those risks, we consider internal control relevant to the District's preparation and fair presentation of the financial statements in order to design audit procedures that are appropriate in the circumstances, but not to the extent needed to opine on the effectiveness of the District's internal control. Accordingly, we express no opinion. An audit also includes evaluating the appropriateness of management's accounting policies and the reasonableness of their significant accounting estimates, as well as our evaluation of the overall financial statement presentation.

We believe the audit evidence we obtained is sufficient and appropriate to support our audit opinions.

LaBrae Local School District Trumbull County Independent Auditor's Report Page 2

Opinion

In our opinion, the financial statements referred to above present fairly, in all material respects, the respective financial position of the governmental activities, each major fund, and the aggregate remaining fund information of LaBrae Local School District, Trumbull County, Ohio, as of June 30, 2013, and the respective changes in financial position thereof and the budgetary comparison for the General Fund thereof for the year then ended in accordance with the accounting principles generally accepted in the United States of America.

Emphasis of Matter

As discussed in Note 3 to the financial statements, during the year ended June 30, 2013, the District adopted the provisions of Governmental Accounting Standard No. 63, *Financial Reporting of Deferred Outflows of Resources, Deferred Inflows of Resources, and Net Position* and No. 65, *Items Previously Reported as Assets and Liabilities.* We did not modify our opinion regarding this matter.

Other Matters

Required Supplementary Information

Accounting principles generally accepted in the United States of America require this presentation to include *Management's discussion and analysis*, listed in the table of contents, to supplement the basic financial statements. Although this information is not part of the basic financial statements, the Governmental Accounting Standards Board considers it essential for placing the basic financial statements in an appropriate operational, economic, or historical context. We applied certain limited procedures to the required supplementary information in accordance with auditing standards generally accepted in the United States of America, consisting of inquiries of management about the methods of preparing the information and comparing the information for consistency with management's responses to our inquiries, to the basic financial statements, and other knowledge we obtained during our audit of the basic financial statements. We do not opine or provide any assurance on the information because the limited procedures do not provide us with sufficient evidence to opine or provide any other assurance.

Supplementary and Other Information

Our audit was conducted to opine on the District's basic financial statements taken as a whole.

The Federal Award Receipts and Expenditures Schedule presents additional analysis as required by the U.S. Office of Management and Budget Circular A-133, Audits of States, Local Governments, and Non-Profit Organizations and is also not a required part of the financial statements.

The schedule is management's responsibility, and derives from and relate directly to the underlying accounting and other records used to prepare the basic financial statements. We subjected this schedule to the auditing procedures we applied to the basic financial statements. We also applied certain additional procedures, including comparing and reconciling the schedule directly to the underlying accounting and other records used to prepare the basic financial statements or to the basic financial statements themselves in accordance with auditing standards generally accepted in the United States of America. In our opinion, this schedule is fairly stated in all material respects in relation to the basic financial statements taken as a whole.

LaBrae Local School District Trumbull County Independent Auditor's Report Page 3

Other Reporting Required by Government Auditing Standards

In accordance with *Government Auditing Standards*, we have also issued our report dated November 4, 2013, on our consideration of the District's internal control over financial reporting and our tests of its compliance with certain provisions of laws, regulations, contracts and grant agreements and other matters. That report describes the scope of our internal control testing over financial reporting and compliance, and the results of that testing, and does not opine on internal control over financial reporting or on compliance. That report is an integral part of an audit performed in accordance with *Government Auditing Standards* in considering the District's internal control over financial reporting and compliance.

Dave Yost Auditor of State

Columbus, Ohio

November 4, 2013

This page intentionally left blank.

MANAGEMENT'S DISCUSSION AND ANALYSIS FOR THE FISCAL YEAR ENDED JUNE 30, 2013 UNAUDITED

The management's discussion and analysis of the LaBrae Local School District's (the "District") financial performance provides an overall review of the District's financial activities for the fiscal year ended June 30, 2013. The intent of this discussion and analysis is to look at the District's financial performance as a whole; readers should also review the basic financial statements and the notes to the basic financial statements to enhance their understanding of the District's financial performance.

Financial Highlights

Key financial highlights for fiscal year 2013 are as follows:

- In total, net position of governmental activities decreased \$1,437,331 which represents a 7.23% decrease under the 2012 restated balance of \$19,887,319.
- General revenues accounted for \$10,394,094 in revenue or 71.97% of all revenues. Program specific revenues in the form of charges for services and sales, grants and contributions accounted for \$4,048,177 or 28.03% of total revenues of \$14,442,271.
- The District had \$15,879,602 in expenses; only \$4,048,177 of these expenses was offset by program specific charges for services and grants or contributions. General revenues supporting governmental activities (primarily taxes and unrestricted grants and entitlements) of \$10,394,094 were not adequate to provide for these programs.
- The District has three major governmental funds. They are the general fund, debt service fund and permanent improvement fund. The general fund had \$11,813,817 in revenues and other financing sources and \$12,512,709 in expenditures. During fiscal year 2013, the general fund's fund balance decreased \$699,723 from a beginning balance of \$1,869,313 to \$1,169,590.
- The debt service fund is a major fund of the District. The debt service fund had \$597,382 in revenues and \$597,407 in expenditures. During fiscal year 2013, the debt service fund's fund balance decreased \$25 from \$859,438 to \$859,413.
- The permanent improvement fund is a major fund of the District. The permanent improvement fund had \$204,959 in revenues and \$296,858 in expenditures. During fiscal year 2013, the permanent improvement fund's fund balance decreased \$91,899 from \$994,094 to \$902,195.

Using the Basic Financial Statements (BFS)

This annual report consists of a series of financial statements and notes to those statements. These statements are organized so the reader can understand the District as a financial whole, an entire operating entity. The statements then proceed to provide an increasingly detailed look at specific financial activities.

The statement of net position and statement of activities provide information about the activities of the whole District, presenting both an aggregate view of the District's finances and a longer-term view of those finances. Fund financial statements provide the next level of detail. For governmental funds, these statements tell how services were financed in the short-term as well as what remains for future spending. The fund financial statements also look at the District's most significant funds with all other non-major funds presented in total in one column. In the case of the District, the general fund, debt service fund and permanent improvement fund are by far the most significant funds, and the only governmental funds reported as major funds.

MANAGEMENT'S DISCUSSION AND ANALYSIS FOR THE FISCAL YEAR ENDED JUNE 30, 2013 UNAUDITED

Reporting the District as a Whole

Statement of Net Position and the Statement of Activities

While this document contains the large number of funds used by the District to provide programs and activities, the view of the District as a whole looks at all financial transactions and asks the question, "How did we do financially during 2013?" The statement of net position and the statement of activities answer this question. These statements include all assets, deferred outflows, liabilities, deferred inflows, revenues and expenses using the accrual basis of accounting similar to the accounting used by most private-sector companies. This basis of accounting will take into account, all of the current year's revenues and expenses regardless of when cash is received or paid.

These two statements report the District's net position and changes in that position. This change in net position is important because it tells the reader that, for the District as a whole, the financial position of the District has improved or diminished. The causes of this change may be the result of many factors, some financial, some not. Non-financial factors include the District's property tax base, current property tax laws in Ohio restricting revenue growth, facility conditions, required educational programs and other factors.

The statement of net position and the statement of activities, include the District's programs and services, including instruction, support services, operation and maintenance of plant, pupil transportation, extracurricular activities, food service operations and uniform school supplies activities.

The District's statement of net position and statement of activities can be found on pages 15-16 of this report.

Reporting the District's Most Significant Funds

Fund Financial Statements

The analysis of the District's major governmental funds begins on page 9. Fund financial reports provide detailed information about the District's major funds. The District uses many funds to account for a multitude of financial transactions. However, these fund financial statements focus on the District's most significant funds. The District's major governmental funds are the general fund, debt service fund and permanent improvement fund. All other governmental funds are considered non-major.

Governmental Funds

Most of the District's activities are reported in governmental funds, which focus on how money flows into and out of those funds and the balances left at year-end available for spending in future periods. These funds are reported using an accounting method called modified accrual accounting, which measures cash and all other financial assets than can readily be converted to cash. The governmental fund financial statements provide a detailed short-term view of the District's general government operations and the basic services it provides. Governmental fund information helps you determine whether there are more or fewer financial resources that can be spent in the near future to finance educational programs. The relationship (or differences) between governmental activities (reported in the statement of net position and the statement of activities) and governmental funds is reconciled in the basic financial statements. The basic governmental fund financial statements can be found on pages 17-21 of this report.

MANAGEMENT'S DISCUSSION AND ANALYSIS FOR THE FISCAL YEAR ENDED JUNE 30, 2013 UNAUDITED

Reporting the District's Fiduciary Responsibilities

The District is the trustee, or fiduciary, for its scholarship programs. This activity is presented as a private-purpose trust fund. The District also acts in a trustee capacity as an agent for individuals. These activities are reported in an agency fund. All of the District's fiduciary activities are reported in separate statements of fiduciary net position and changes in fiduciary net position on pages 22 and 23. These activities are excluded from the District's other financial statements because the assets cannot be utilized by the District to finance its operations.

Notes to the Basic Financial Statements

The notes provide additional information that is essential to a full understanding of the data provided in the government-wide and fund financial statements. These notes to the basic financial statements can be found on pages 25-55 of this report.

The District as a Whole

The table below provides a summary of the District's net position at June 30, 2013 and June 30, 2012.

Net Position

	Governmental Activities 2013	Restated Governmental Activities 2012
Assets		
Current and other assets	\$ 9,991,012	\$ 10,800,960
Capital assets, net	21,224,918	22,219,793
Total assets	31,215,930	33,020,753
Deferred outflows of resources		
Unamortized deferred charges on debt refunding	317,009	344,575
Total Deferred outflows of resources	317,009	344,575
<u>Liabilities</u>		
Current liabilities	1,547,375	1,581,737
Long-term liabilities	8,333,668	8,757,540
Total liabilities	9,881,043	10,339,277
<u>Deferred inflows of resources</u>		
Property taxes levied for the next fiscal year	3,201,908	3,138,732
Total deferred inflows of resources	3,201,908	3,138,732
Net Position		
Net investment in capital assets	14,227,590	14,818,799
Restricted	2,252,972	2,508,973
Unrestricted	1,969,426	2,559,547
Total net position	\$ 18,449,988	\$ 19,887,319

Over time, net position can serve as a useful indicator of a government's financial position. The District's assets and deferred outflows of resources exceeded liabilities and deferred inflows of resources by \$18,449,988.

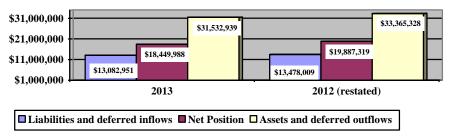
MANAGEMENT'S DISCUSSION AND ANALYSIS FOR THE FISCAL YEAR ENDED JUNE 30, 2013 UNAUDITED

At fiscal year-end, capital assets represented 67.31% of total assets and deferred outflows. Capital assets include land, land improvements, buildings and improvements, furniture and equipment, infrastructure and vehicles. Capital assets, net of related debt to acquire the assets at June 30, 2013, were \$14,227,590. These capital assets are used to provide services to the students and are not available for future spending. Although the District's investment in capital assets is reported net of related debt, it should be noted that the resources to repay the debt must be provided from other sources, since capital assets may not be used to liquidate these liabilities.

A portion of the District's net position, \$2,252,972, represents resources that are subject to external restriction on how they may be used. Of this total, \$1,019,335 is restricted for capital projects and \$649,339 is restricted for debt service.

The graph below illustrates the governmental activities assets, liabilities and net position at June 30, 2013 and 2012:

Governmental Activities



The table below shows the change in net position for fiscal years 2013 and 2012. The beginning balance has been restated to conform to GASB Statement No. 65 (as described in note 3.A).

Change in Net Position

		Restated		
	Governmental	Governmental		
	Activities	Activities		
	2013	2012		
Revenues				
Program revenues:				
Charges for services and sales	\$ 1,721,286	\$ 1,712,171		
Operating grants and contributions	2,326,891	2,206,623		
General revenues:				
Property taxes	3,142,844	4,087,602		
Grants and entitlements	7,152,599	7,666,914		
Investment earnings	7,511	10,734		
Miscellaneous	91,140	68,882		
Total revenues	14,442,271	15,752,926		

During fiscal year 2013 operating grants and contributions increased 5.45% primarily due to an increase in grants related to Title I and data communication. Tax revenues decreased due to a decrease in the collection of real estate and personal property taxes during the year. All other revenues are comparable to the prior year.

MANAGEMENT'S DISCUSSION AND ANALYSIS FOR THE FISCAL YEAR ENDED JUNE 30, 2013 UNAUDITED

Change in Net Position

	Covernmental	Restated Governmental		
	Governmental Activities	Activities		
	2013	2012		
Evnances				
Expenses Program expenses:				
Instruction:				
Regular	\$ 7,070,108	\$ 7,077,555		
Special	1,874,613	1,686,026		
Vocational	74,795	81,401		
Other	362,453	403,520		
Support services:	302,433	405,520		
Pupil	773,442	776,305		
Instructional staff	336,657	316,925		
Board of education	56,989	38,116		
Administration	1,098,258	1,098,110		
Fiscal	341,803	323,466		
Operations and maintenance	1,618,095	1,402,413		
Pupil transportation	587,720	645,821		
Central	93,648	109,760		
Operation of non-instructional services:				
Food service operations	704,046	709,422		
Other non-instructional services	6,021	6,897		
Extracurricular activities	571,821	506,433		
Interest and fiscal charges	309,133	398,760		
Bond issuance costs	-	101,063		
Total expenses	15,879,602	15,681,993		
Special item				
Refund to OSFC		(1,526,186)		
Change in net position	(1,437,331)	(1,455,253)		
Net position at beginning of year (restated)	19,887,319	21,342,572		
Net position at end of year	\$ 18,449,988	\$19,887,319		

Governmental Activities

Net position of the District's governmental activities decreased \$1,437,331 under the 2012 restated balance. This decline is primarily a result of the decline in the collection of property tax revenues and grants received during the fiscal year. Total governmental expenses of \$15,879,602 were offset by program revenues of \$4,048,177 and general revenues of \$10,394,094. Program revenues supported 25.49% of the total governmental expenses.

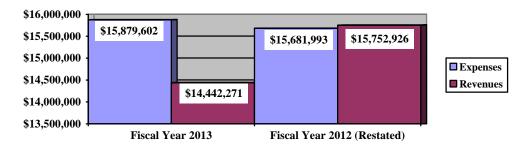
The primary sources of revenue for governmental activities are derived from property taxes and grants and entitlements. These revenue sources represent 71.29% of total governmental revenue.

The largest expense of the District is for instructional programs. Instruction expenses totaled \$9,381,969 or 59.08% of total governmental expenses for fiscal year 2013.

MANAGEMENT'S DISCUSSION AND ANALYSIS FOR THE FISCAL YEAR ENDED JUNE 30, 2013 UNAUDITED

The graph that follows presents the District's governmental activities revenue and expenses for fiscal years 2013 and 2012.

Governmental Activities - Revenues and Expenses



The statement of activities shows the cost of program services and the charges for services and grants offsetting those services. The following table shows, for governmental activities, the total cost of services and the net cost of services. That is, it identifies the cost of these services supported by tax revenue and unrestricted State grants and entitlements.

Governmental Activities

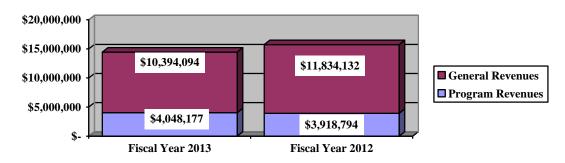
	T	Sorvices 2013	N	Vet Cost of Services	Restated otal Cost of Services 2012		Restated Net Cost of Services 2012
Program expenses							
Instruction:							
Regular	\$	7,070,108	\$	5,570,186	\$ 7,077,555	\$	5,629,649
Special		1,874,613		428,717	1,686,026		365,197
Vocational		74,795		38,205	81,401		44,811
Other		362,453		362,453	403,520		402,485
Support services:							
Pupil		773,442		737,057	776,305		734,234
Instructional staff		336,657		214,545	316,925		231,532
Board of education		56,989		31,627	38,116		28,421
Administration		1,098,258		1,094,517	1,098,110		1,070,927
Fiscal		341,803		341,803	323,466		323,466
Operations and maintenance		1,618,095		1,616,225	1,402,413		1,348,421
Pupil transportation		587,720		543,516	645,821		599,446
Central		93,648		93,648	109,760		109,760
Operation of non-instructional services							
Food service operations		704,046		891	709,422		(25,623)
Other non-instructional services		6,021		1,177	6,897		3,890
Extracurricular activities		571,821		447,725	506,433		396,760
Interest and fiscal charges		309,133		309,133	398,760		398,760
Bond issuance costs	_	<u> </u>	_	<u>-</u>	 101,063	_	101,063
Total expenses	\$	15,879,602	\$	11,831,425	\$ 15,681,993	\$	11,763,199

MANAGEMENT'S DISCUSSION AND ANALYSIS FOR THE FISCAL YEAR ENDED JUNE 30, 2013 UNAUDITED

The dependence upon tax and other general revenues for governmental activities is apparent, 68.21% of instruction activities are supported through taxes and other general revenues. For all governmental activities, general revenue support is 74.51%. The District's taxpayers and unrestricted grants and entitlements from the State are the primary support for District's students.

The graph below presents the District's governmental activities revenue for fiscal years 2013 and 2012.

Governmental Activities - General and Program Revenues



The District's Funds

The District's governmental funds reported a combined fund balance of \$3,501,253, which is a lower balance than last year's total balance of \$4,378,001. The schedule below indicates the fund balance and the total change in fund balance as of June 30, 2013 and 2012.

	Fund Balance June 30, 2013			nd Balance ne 30, 2012	(Decrease)		
General	\$	1,169,590	\$	1,869,313	\$	(699,723)	
Debt service		859,413		859,438		(25)	
Permanent improvement		902,195		994,094		(91,899)	
Other governmental		570,055		655,156		(85,101)	
Total	\$	3,501,253	\$	4,378,001	\$	(876,748)	

MANAGEMENT'S DISCUSSION AND ANALYSIS FOR THE FISCAL YEAR ENDED JUNE 30, 2013 UNAUDITED

General Fund

The District's general fund's fund balance decreased \$699,723 from a balance of \$1,869,313 to a balance of \$1,169,590. The table that follows assists in illustrating the financial activities of the general fund.

	_	2013 Amount	_	2012 Amount	Increase/ Decrease)	Percentage Change
Revenues						
Taxes	\$	2,418,922	\$	2,392,141	\$ 26,781	1.12 %
Tuition		1,334,246		1,256,452	77,794	6.19 %
Earnings on investments		9,428		7,727	1,701	22.01 %
Intergovernmental		7,817,362		8,385,013	(567,651)	(6.77) %
Other revenues		224,859		248,240	 (23,381)	(9.42) %
Total	\$	11,804,817	\$	12,289,573	\$ (484,756)	(3.94) %
Expenditures						
Instruction	\$	8,097,744	\$	8,189,346	\$ (91,602)	(1.12) %
Support services		3,958,999		4,045,716	(86,717)	(2.14) %
Operation of non-instructional services		2,289		4,117	(1,828)	(44.40) %
Extracurricular activities		301,347		280,106	21,241	7.58 %
Facilities acquisition and construction		9,079		14,087	(5,008)	(35.55) %
Debt service		143,251		144,063	 (812)	(0.56) %
Total	\$	12,512,709	\$	12,677,435	\$ (164,726)	(1.30) %

An increase in the carrying amount of the District's deposits resulted in an increase in interest revenue of 22.01%. A decrease in state funding has resulted in a decrease in intergovernmental revenue of 6.77%. Tuition revenue increased 6.19% due to an increase in revenues received from college credit tuition and other districts tuition. Facilities acquisition and construction expenditures decreased by 35.55%, in 2013 due to a decrease in building maintenance and other non-capitalized assets purchased in the general fund. A decrease in personnel expenses has resulted in a decrease in instruction and support services of 1.12% and 2.14%, respectively. Expenses related to operation of non-instructional services decreased 44.40% due to a decrease in expenses spent on community materials and supplies. All other revenues and expenditures are comparable to the prior year.

Debt Service Fund

The debt service fund is a major fund of the District. The debt service fund had \$597,382 in revenues and \$597,407 in expenditures and other financing uses. During fiscal year 2013, the debt service fund's fund balance decreased \$25 from \$859,438 to \$859,413.

Permanent Improvement Fund

The permanent improvement fund is a major fund of the District. The permanent improvement fund had \$204,959 in revenues and \$296,858 in expenditures. During fiscal year 2013, the permanent improvement fund's fund balance decreased \$91,899 from \$994,094 to \$902,195.

MANAGEMENT'S DISCUSSION AND ANALYSIS FOR THE FISCAL YEAR ENDED JUNE 30, 2013 UNAUDITED

General Fund Budgeting Highlights

The District's budget is prepared according to Ohio law and is based on accounting for certain transactions on a basis of cash receipts, disbursements and encumbrances. The most significant budgeted fund is the general fund.

During the course of fiscal year 2013, the District amended its general fund budget numerous times. For the general fund, original budgeted revenues and other financing sources were \$12,202,593 and final budgeted revenues and other financing sources were \$11,826,764. Actual revenues and other financing sources for fiscal year 2013 was \$11,789,882. This represents a \$36,882 decrease from final budgeted revenues.

General fund final appropriations (appropriated expenditures plus other financing uses) were \$12,950,868, which was higher than the original budgeted appropriations estimate of \$12,853,868. The actual budget basis expenditures and other financing uses for fiscal year 2013 totaled \$12,563,665, which was \$387,203 less than the final budget appropriations.

Capital Assets and Debt Administration

Capital Assets

At the end of fiscal year 2013, the District had \$21,224,918 invested in land, land improvements, buildings and improvements, furniture and equipment, infrastructure and vehicles. This entire amount is reported in governmental activities. The following table shows June 30, 2013 balances compared to June 30, 2012.

Capital Assets at June 30 (Net of Depreciation)

	Governmental Activities					
	2013	2012				
Land	\$ 257,591	\$ 257,591				
Land improvements	1,868,998	2,018,518				
Buildings and improvements	18,221,489	18,986,202				
Furniture and equipment	663,893	699,617				
Infrastructure	10,773	10,999				
Vehicles	202,174	246,866				
Total	\$ 21,224,918	\$ 22,219,793				

The overall decrease in capital assets of \$994,875 is due to depreciation expense of \$1,030,805 exceeding capital outlays of \$35,930.

See Note 8 to the basic financial statements for additional information on the District's capital assets.

Debt Administration

At June 30, 2013, the District had \$5,654,402 in general obligation bonds and \$1,707,000 in a lease-purchase agreement outstanding. Of this total, \$527,000 is due within one year and \$6,834,402 is due in greater than one year.

MANAGEMENT'S DISCUSSION AND ANALYSIS FOR THE FISCAL YEAR ENDED JUNE 30, 2013 UNAUDITED

The following table summarizes the bonds and lease purchase agreement outstanding.

Outstanding Debt, at Year End

	Governmental Activities 2013	Governmental Activities 2012
General obligation bonds Lease purchase agreement	\$ 5,654,402 1,707,000	\$ 6,028,418 1,752,000
Total	\$ 7,361,402	\$ 7,780,418

At June 30, 2013, the District's overall legal debt margin was \$5,654,361 and an unvoted debt margin of \$110,933.

See Note 9 to the basic financial statements for additional information on the District's debt administration.

Current Financial Related Activities

The District has carefully managed its general fund budget in order to optimize the dollars available for educating the students it serves, and to minimize levy millage requests from our citizens. As the preceding information shows, the general fund's cash balance (both restricted and unrestricted) was \$2,146,374 at June 30, 2013. Sound fiscal management by the Board of Education and Administration has enabled the District to maintain a healthy cash balance.

Our District heavily depends on its property taxpayers. Our community's support was measured in the fall of 2008 when the community renewed a 3 mill permanent improvement issue.

Continued legislative and judicial actions have occurred that will have a major impact on our District. The Ohio Supreme Court ruled in March 1997 that the State of Ohio was operating an unconstitutional education system, one that was neither "adequate" nor "equitable". The State has not yet developed a school funding plan that has been deemed acceptable by the Court, and ultimate resolution still seems to be some time in the future. There is concern that the State may not have the ability to fully fund the previously approved subsidies for primary and secondary education in the State budget.

Declining enrollment over the past ten years is a trend that has received the attention of the Board of Education and Administration. Reduced student counts lead to staffing reduction and less state funding. Each of these factors negatively impacts the operations of the District.

The District continues its commitment to educational and financial excellence. The budgetary and internal controls utilized by the District are well regarded by the Auditor of State, as exemplified by the unqualified audit opinions that have been received. The District is committed to living within its financial means and working with the community it serves in order to gather adequate resources to support the educational program.

Contacting the District's Financial Management

This financial report is designed to provide our citizens, taxpayers, and investors and creditors with a general overview of the District's finances and to show the District's accountability for the money it receives. If you have questions about this report or need additional financial information contact Ms. Carol Jones, Treasurer, LaBrae Local School District, 1001 North Leavitt Road, Leavittsburg, Ohio 44430.

STATEMENT OF NET POSITION JUNE 30, 2013

	Governmental Activities
Assets: Equity in pooled cash and cash equivalents	\$ 4,914,050
Receivables:	Ψ 4,714,050
Taxes	4,883,735
Accounts.	96
Intergovernmental	135,240
Accrued interest	464
Prepayments	36,120
Materials and supplies inventory	21,307
Capital assets:	
Land	257,591
Depreciable capital assets, net	20,967,327
Total capital assets, net	21,224,918
Total assets	31,215,930
Deferred outflows of resources:	
Unamortized deferred charges on debt refunding	317,009
Total deferred outflows of resources	317,009
Total deterred outflows of resources	
Liabilities:	
Accounts payable	15,628
Accrued wages and benefits payable	1,232,889
Pension obligation payable	220,492
Intergovernmental payable	58,725
Accrued interest payable	19,641
Long-term liabilities:	
Due within one year	573,590
Due in more than one year	7,760,078
Total liabilities	9,881,043
Deferred inflows of resources:	
Property taxes levied for the next fiscal year	3,201,908
T + 1 1 C 1 C C	2 201 000
Total deferred inflows of resources	3,201,908
Net position:	
Net investment in capital assets	14,227,590
Restricted for:	
Capital projects	1,019,335
Debt service	649,339
Classroom facilities maintenance	276,958
Student activities	33,019
Food service operations.	274,321
Unrestricted	1,969,426
Total net position	\$ 18,449,988

STATEMENT OF ACTIVITIES FOR THE FISCAL YEAR ENDED JUNE 30, 2013

Net (Expense)

				Duoguom	Davanu		(Revenue and Changes in
				Program harges for		rating Grants		Net Position overnmental
		Expenses				Contributions	G	Activities
Governmental activities:		Lapenses	Bei vices una bares		- unu	Contributions	-	Tictivities .
Instruction:								
Regular	\$	7,070,108	\$	1,405,017	\$	94,905	\$	(5,570,186)
Special		1,874,613		26,564		1,419,332		(428,717)
Vocational		74,795		-		36,590		(38,205)
Other		362,453		-		-		(362,453)
Support services:								
Pupil		773,442		-		36,385		(737,057)
Instructional staff		336,657		-		122,112		(214,545)
Board of education		56,989		25,362		-		(31,627)
Administration		1,098,258		_		3,741		(1,094,517)
Fiscal		341,803		-		-		(341,803)
Operations and maintenance		1,618,095		1,870		-		(1,616,225)
Pupil transportation		587,720		-		44,204		(543,516)
Central		93,648		-		-		(93,648)
Operation of non-instructional services:								
Food service operations		704,046		161,996		541,159		(891)
Other non-instructional services		6,021		1,577		3,267		(1,177)
Extracurricular activities		571,821		98,900		25,196		(447,725)
Interest and fiscal charges		309,133		-		-		(309,133)
Total governmental activities	\$	15,879,602	\$	1,721,286	\$	2,326,891		(11,831,425)
	Prope Ge	ral revenues: orty taxes levied for						2,415,700
		ebt service						497,048 42,090
		Facilities maintenance						
	Capital outlay							188,006
	Grants and entitlements not restricted to specific programs							7 152 500
								7,152,599 7,511
	Investment earnings							-
	Miscellaneous							91,140
	Total	general revenues						10,394,094
	Chan	ge in net position						(1,437,331)
	Net p	osition at beginn	ing of y	ear (restated)				19,887,319
	Net p	osition at end of	year				\$	18,449,988

BALANCE SHEET GOVERNMENTAL FUNDS JUNE 30, 2013

Receival			General		Debt Service		rmanent rovement	Gove	onmajor ernmental Funds		Total ernmental Funds
Femiliary in pooled cash and eash equivalents \$2,471,247 \$855,266 \$900,618 \$68,619 \$4,914,050 Receivables:	Assets:		<u>general</u>		oci vice		Tovement		unus		Lunus
cash equivalents \$ 2,471,247 \$ 855,266 \$ 900,618 \$ 686,919 \$ 4,914,005 Receivables: Taxes 3,696,729 810,536 308,232 68,238 4,883,735 Accounts 447 1 2 5,957 135,240 Intergovernmental 81,233 0 5,957 135,240 Accrued interest 464 0 0 6,59 36,120 Interfund loms 5,555 0 15,795 21,307 Prepayments 29,461 0 1,5795 21,307 Total assets 5,6338,700 \$ 1,665,802 \$ 1,208,850 \$ 811,617 \$ 10,044,969 Liabilities Accrued wages and benefits payable \$ 1,140,368 0 9,2521 1,232,889 Compensated absences payable 33,968 0 9,2521 1,232,889 Compensated absences payable 133,968 0 9,2521 1,432,997 Interfund loans payable 1,432,957 0 9,212 1,527 5,872											
Receivables:		\$	2,471,247	\$	855,266	\$	900,618	\$	686,919	\$	4,914,050
Accounts	•		, ,		,		,		,		, ,
Intergovernmental 81,283	Taxes		3,696,729		810,536		308,232		68,238		4,883,735
Accuracy interest 464	Accounts		47		-		-		49		96
Interfund loans	Intergovernmental		81,283		-		-		53,957		135,240
Prepayments 29,461 — 6,659 36,120 Materials and supplies inventory 5,512 — 1,579 21,307 Total assets 5 6,338,700 \$ 1,665,802 \$ 1,208,850 \$ 831,617 \$ 10,044,969 Liabilities: Accounts payable \$ 11,191 \$ \$ \$ \$ \$ \$ \$ 4,437 \$ 15,628 Accounts payable \$ 11,191 \$ \$ \$ \$ \$ \$ \$ 4,437 \$ 15,628 Account wages and benefits payable \$ 13,968 \$ 92,521 \$ 1,232,889 Pension obligation payable \$ 193,922 \$ \$ \$ \$ \$ \$ \$ \$ \$ \$ \$ \$ \$ \$ \$ \$ \$ \$ \$	Accrued interest		464		-		-		-		464
Materials and supplies inventory	Interfund loans		53,957		-		-		-		53,957
Total assets	Prepayments		29,461		-		-		6,659		36,120
Cabilities: Cacounts payable S 11,191 S S S 4,437 S 15,628					<u>-</u>						
Accounts payable \$ 11,191 \$ \$ 4,437 \$ 15,628 Accound wages and benefits payable 1,140,368 92,521 1,232,889 Compensated absences payable 33,968 0 10,971 44,939 Pension obligation payable 193,922 0 26,570 220,492 Interfund loans payable 5,357 53,957 53,957 53,957 53,957 53,957 53,957 53,957 70 cal liabilities 1,432,957 0 202,085 44,739 3,201,908 202,085 44,739 3,201,908 202,085 44,739 3,201,908 40,608	Total assets	\$	6,338,700	\$	1,665,802	\$	1,208,850	\$	831,617	\$	10,044,969
Accounts payable \$ 11,191 \$ \$ 4,437 \$ 15,628 Accound wages and benefits payable 1,140,368 92,521 1,232,889 Compensated absences payable 33,968 0 10,971 44,939 Pension obligation payable 193,922 0 26,570 220,492 Interfund loans payable 5,357 53,957 53,957 53,957 53,957 53,957 53,957 53,957 70 cal liabilities 1,432,957 0 202,085 44,739 3,201,908 202,085 44,739 3,201,908 202,085 44,739 3,201,908 40,608	Liabilities:										
Accrued wages and benefits payable		\$	11 191	\$	_	\$	_	\$	4 437	\$	15 628
Compensated absences payable 33,968 - 10,971 44,939 Pension obligation payable 193,922 - 26,570 220,492 Intergovernmental payable 53,508 - 5,217 587,255 Interfund loans payable - - 53,957 53,957 Total liabilities 1,432,957 - - 193,673 1,626,630 Deferred inflows of resources: Property tax revenue not available 2,423,675 531,409 202,085 44,739 3,201,908 Delinquent property tax revenue not available 464 - - - 464 Miscellaneous revenue not available 57,872 - - - - 464 Miscellaneous revenue not available 57,872 - - - 57,872 Total deferred inflows of resources 3,736,153 806,389 306,655 67,889 4,917,086 Ferpaids 2,9461 - - 4,288 9,800 Restricted:		Ψ		Ψ	_	Ψ	_	4		Ψ	
Pension obligation payable			, ,		_		_				
Intergovernmental payable					_		_				
Interfund loans payable					_		_				
Total liabilities			, -		_		_				,
Property taxes levied for the next fiscal year 2,423,675 531,409 202,085 44,739 3,201,908 Delinquent property tax revenue not available 1,254,142 274,980 104,570 23,150 1,656,842 Accrued interest not available 464 - - - 464 Miscellaneous revenue not available 57,872 - - - 57,872 Total deferred inflows of resources 3,736,153 806,389 306,655 67,889 4,917,086 Fund balances: Materials and supplies inventory 5,512 - - 4,288 9,800 Prepaids 29,461 - - 6,659 36,120 Restricted: Bebt service - 859,413 - - 890,413 Clasi improvements - - 902,195 12,570 914,765 Classroom facilities maintenance - - 902,195 12,570 914,765 Extracurricular activities - - 268,767 268,767			1,432,957		_						
Delinquent property tax revenue not available 1,254,142 274,980 104,570 23,150 1,656,842 Accrued interest not available 464 - - - 464 464 465 - - - 57,872 - - - 57,872 57,872 - - - 57,872 57,872 - - - 57,872	Deferred inflows of resources:										
Delinquent property tax revenue not available 1,254,142 274,980 104,570 23,150 1,656,842 Accrued interest not available 464 - - - 464 464 465 - - - 57,872 - - - 57,872 57,872 - - - 57,872 57,872 - - - 57,872	Property taxes levied for the next fiscal year		2,423,675		531,409		202,085		44,739		3,201,908
Miscellaneous revenue not available 57,872 - - 57,872 Total deferred inflows of resources 3,736,153 806,389 306,655 67,889 4,917,086 Fund balances: Nonspendable: 8 8,800 Materials and supplies inventory 5,512 - - 4,288 9,800 Prepaids 29,461 - - 6,659 36,120 Restricted: 2 859,413 - - 859,413 Capital improvements - - 902,195 12,570 914,765 Classroom facilities maintenance - - - 248,415 248,415 Food service operations - - - 268,767 268,767 Extracurricular activities - - - 33,019 33,019 Assigned: - - - - 44,817 Subsequent year's appropriations 800,908 - - - 44,817 Subsequent year's approp			1,254,142		274,980		104,570		23,150		1,656,842
Fund balances: 3,736,153 806,389 306,655 67,889 4,917,086 Fund balances: Nonspendable: Materials and supplies inventory 5,512 - - 4,288 9,800 Prepaids 29,461 - - 6,659 36,120 Restricted: Debt service - 859,413 - - 859,413 Capital improvements - - 902,195 12,570 914,765 Classroom facilities maintenance - - 902,195 12,570 914,765 Classroom facilities maintenance - - 902,195 12,570 914,765 Classroom facilities maintenance - - 248,415 248,415 Food service operations - - 268,767 268,767 Extracurricular activities - - - 33,019 33,019 Assigned: Student and staff support 44,817 - - - 44,817 Subsequent ye	Accrued interest not available		464		-		-		-		464
Nonspendable: Materials and supplies inventory 5,512 - 4,288 9,800 Prepaids 29,461 - 6,659 36,120 Restricted: Debt service - 859,413 - - 859,413 Capital improvements - 902,195 12,570 914,765 Classroom facilities maintenance - - 248,415 248,415 Food service operations - - 268,767 268,767 Extracurricular activities - - 33,019 33,019 Assigned: Student and staff support	Miscellaneous revenue not available		57,872		<u>-</u>						57,872
Nonspendable: Materials and supplies inventory 5,512 - - 4,288 9,800 Prepaids 29,461 - - 6,659 36,120 Restricted: " Septimized of the properties of the propose of the properties of the prop	Total deferred inflows of resources		3,736,153		806,389		306,655		67,889		4,917,086
Materials and supplies inventory 5,512 - 4,288 9,800 Prepaids 29,461 - - 6,659 36,120 Restricted: Debt service - 859,413 - - 859,413 Capital improvements - - 902,195 12,570 914,765 Classroom facilities maintenance - - - 248,415 248,415 Food service operations - - - 268,767 268,767 Extracurricular activities - - - 268,767 268,767 Extracurricular activities - - - 33,019 33,019 Assigned: - - - - 44,817 Student and staff support 44,817 - - - 44,817 Subsequent year's appropriations 800,908 - - - 800,908 Uniform school supplies 1,834 - - - 1,834 O											
Prepaids 29,461 - - 6,659 36,120 Restricted: Debt service - 859,413 - - 859,413 Capital improvements - - 902,195 12,570 914,765 Classroom facilities maintenance - - - 248,415 248,415 Food service operations - - - 268,767 268,767 Extracurricular activities - - - 33,019 33,019 Assigned: Student and staff support 44,817 - - - 44,817 Subsequent year's appropriations 800,908 - - - 800,908 Uniform school supplies 1,834 - - - 1,834 Other purposes 184,666 - - - 184,666 Unassigned (deficit) 102,392 - - (3,663) 98,729 Total fund balances 1,169,590 859,413 902,195 570,055 3,501,253			5 5 1 2						1 200		0.800
Restricted: Debt service - 859,413 - - 859,413 Capital improvements - - 902,195 12,570 914,765 Classroom facilities maintenance - - - 248,415 248,415 Food service operations - - - 268,767 268,767 Extracurricular activities - - - 33,019 33,019 Assigned: Student and staff support 44,817 - - - 44,817 Subsequent year's appropriations 800,908 - - - 800,908 Uniform school supplies 1,834 - - - 1,834 Other purposes 184,666 - - - 184,666 Unassigned (deficit) 102,392 - - (3,663) 98,729 Total fund balances 1,169,590 859,413 902,195 570,055 3,501,253					-		-				,
Debt service - 859,413 - - 859,413 Capital improvements - - 902,195 12,570 914,765 Classroom facilities maintenance - - - 248,415 248,415 Food service operations - - - 268,767 268,767 Extracurricular activities - - - 33,019 33,019 Assigned: - - - - 33,019 33,019 Student and staff support 44,817 - - - 44,817 Subsequent year's appropriations 800,908 - - - 800,908 Uniform school supplies 1,834 - - - 1,834 Other purposes 184,666 - - - 184,666 Unassigned (deficit) 102,392 - - (3,663) 98,729 Total fund balances 1,169,590 859,413 902,195 570,055 3,501,253	1		29,401		-		-		0,039		30,120
Capital improvements - - 902,195 12,570 914,765 Classroom facilities maintenance - - - 248,415 248,415 Food service operations - - - 268,767 268,767 Extracurricular activities - - - 33,019 33,019 Assigned: - - - - 44,817 Subsequent year's appropriations 800,908 - - - 800,908 Uniform school supplies 1,834 - - - 1,834 Other purposes 184,666 - - - 184,666 Unassigned (deficit) 102,392 - - (3,663) 98,729 Total fund balances 1,169,590 859,413 902,195 570,055 3,501,253			_		859 413		_		_		859 413
Classroom facilities maintenance - - 248,415 248,415 Food service operations - - - 268,767 268,767 Extracurricular activities - - - 33,019 33,019 Assigned: Student and staff support 44,817 - - - 44,817 Subsequent year's appropriations 800,908 - - - 800,908 Uniform school supplies 1,834 - - - 1,834 Other purposes 184,666 - - - 184,666 Unassigned (deficit) 102,392 - - (3,663) 98,729 Total fund balances 1,169,590 859,413 902,195 570,055 3,501,253			_		-		902 195		12 570		
Food service operations - - - 268,767 268,767 268,767 Extracurricular activities - - - 33,019 33,019 Assigned: Student and staff support 44,817 - - - 44,817 Subsequent year's appropriations 800,908 - - - 800,908 Uniform school supplies 1,834 - - - 1,834 Other purposes 184,666 - - - 184,666 Unassigned (deficit) 102,392 - - (3,663) 98,729 Total fund balances 1,169,590 859,413 902,195 570,055 3,501,253			_		_		-				
Extracurricular activities - - - 33,019 33,019 Assigned: Student and staff support 44,817 - - - - 44,817 Subsequent year's appropriations 800,908 - - - - 800,908 Uniform school supplies 1,834 - - - - 1,834 Other purposes 184,666 - - - - 184,666 Unassigned (deficit) 102,392 - - (3,663) 98,729 Total fund balances 1,169,590 859,413 902,195 570,055 3,501,253			_		_		_				
Assigned: Student and staff support 44,817 - - - 44,817 Subsequent year's appropriations 800,908 - - - 800,908 Uniform school supplies 1,834 - - - 1,834 Other purposes 184,666 - - - 184,666 Unassigned (deficit) 102,392 - - (3,663) 98,729 Total fund balances 1,169,590 859,413 902,195 570,055 3,501,253			_		_		_				
Student and staff support 44,817 - - - 44,817 Subsequent year's appropriations 800,908 - - - 800,908 Uniform school supplies 1,834 - - - 1,834 Other purposes 184,666 - - - 184,666 Unassigned (deficit) 102,392 - - (3,663) 98,729 Total fund balances 1,169,590 859,413 902,195 570,055 3,501,253									,		,
Subsequent year's appropriations 800,908 - - - 800,908 Uniform school supplies 1,834 - - - - 1,834 Other purposes 184,666 - - - - 184,666 Unassigned (deficit) 102,392 - - (3,663) 98,729 Total fund balances 1,169,590 859,413 902,195 570,055 3,501,253			44,817		-		-		-		44,817
Other purposes 184,666 - - - - 184,666 Unassigned (deficit) 102,392 - - (3,663) 98,729 Total fund balances 1,169,590 859,413 902,195 570,055 3,501,253			800,908		-		-		-		800,908
Unassigned (deficit) 102,392 - - (3,663) 98,729 Total fund balances 1,169,590 859,413 902,195 570,055 3,501,253	Uniform school supplies				-		-		-		1,834
Total fund balances					-		-		-		
	Unassigned (deficit)		102,392		<u>-</u>				(3,663)		98,729
Total liabilities, deferred outflows and fund balances \$ 6,338,700 \$ 1,665,802 \$ 1,208,850 \$ 831,617 \$ 10,044,969	Total fund balances		1,169,590		859,413		902,195		570,055		3,501,253
	Total liabilities, deferred outflows and fund balances	\$	6,338,700	\$	1,665,802	\$	1,208,850	\$	831,617	\$	10,044,969

RECONCILIATION OF TOTAL GOVERNMENTAL FUND BALANCES TO NET POSITION OF GOVERNMENTAL ACTIVITIES JUNE 30, 2013

Total governmental fund balances		\$ 3,501,253
Amounts reported for governmental activities on the statement of net position are different because:		
Capital assets used in governmental activities are not financial resources and therefore are not reported in the funds.		21,224,918
Other long-term assets are not available to pay for current- period expenditures and therefore are deferred inflows in the funds. Taxes receivable Accrued interest receivable Intergovernmental receivable	\$ 1,656,842 464 57,872	
Total	 	1,715,178
Accrued interest payable is not due and payable in the current period and therefore is not reported in the funds.		(19,641)
Unamortized premiums on bond issuance are not recognized in the funds.		(418,348)
Unamortized deferred charges on debt refunding		317,009
Long-term liabilities, including bonds payable, are not due and payable in the current period and therefore are not reported in the funds.		
General obligation bonds	(5,654,402)	
Compensated absences	(508,979)	
Lease-purchase agreement	(1,707,000)	
Total		 (7,870,381)
Net position of governmental activities		\$ 18,449,988

STATEMENT OF REVENUES, EXPENDITURES AND CHANGES IN FUND BALANCES GOVERNMENTAL FUNDS FOR THE FISCAL YEAR ENDED JUNE 30, 2013

				D 1.	_			lonmajor		Total
		G1		Debt		ermanent	Go	vernmental	Go	vernmental
Davianuage		General		Service	Imp	provement		Funds		Funds
Revenues: From local sources:										
	e	2 419 022	¢.	505 400	¢.	177 720	C	40 472	¢.	2 142 621
Taxes	\$	2,418,922 1,334,246	\$	505,499 -	\$	177,738	\$	40,472	\$	3,142,631 1,334,246
Earnings on investments		9,428		-		-		-		9,428
Charges for services		-		-		-		161,996		161,996
Classroom materials and fees		29,070		-		-		-		29,070
Extracurricular		69,249		-		-		99,493		168,742
Rental income		1,870		-		-		-		1,870
Contributions and donations		28,456		-		-		7,166		35,622
Other local revenues		96,214		-		-		18,181		114,395
Intergovernmental - state		7,817,362		91,883		27,221		40,477		7,976,943
Intergovernmental - federal		-		-		-		1,411,160		1,411,160
Total revenues		11,804,817		597,382		204,959		1,778,945		14,386,103
Expenditures:										
Current:										
Instruction:										
Regular		6,463,748		-		-		87,120		6,550,868
Special		1,197,948		-		-		614,814		1,812,762
Vocational		73,595		-		-		-		73,595
Other		362,453		-		-		-		362,453
Support services:										
Pupil		679,873		-		-		37,000		716,873
Instructional staff		140,133		-		_		123,052		263,185
Board of education		56,989		-		_		· -		56,989
Administration		1,041,952		-		_		3,780		1,045,732
Fiscal		290,418		11,285		3,902		863		306,468
Operations and maintenance		1,158,623		-		_		128,444		1,287,067
Pupil transportation		497,363		_		_		44,952		542,315
Central		93,648		_		_		_		93,648
Operation of non-instructional services:		, , , , , ,								,,,,,,
Food service operations		_		_		_		710,468		710,468
Other non-instructional services		2,289		_		_		3,732		6,021
Extracurricular activities		301,347		_		_		121,728		423,075
Facilities acquisition and construction		9,079		_		292,956		121,720		302,035
Debt service:		,,017				2,72,730				302,033
Principal retirement.		45,000		460,000		_		_		505,000
Interest and fiscal charges		98,251		126,122		_		_		224,373
Total expenditures		12,512,709		597,407		296,858		1,875,953		15,282,927
Deficiency of revenues under										
expenditures		(707,892)		(25)		(91,899)		(97,008)		(896,824)
		<u> </u>		<u> </u>		<u> </u>		<u> </u>		<u> </u>
Other financing sources:										
Sale of assets		9,000								9,000
Total other financing sources		9,000								9,000
Net change in fund balances		(698,892)		(25)		(91,899)		(97,008)		(887,824)
Fund balances at beginning of year		1,869,313		859,438		994,094		655,156		4,378,001
Increase (decrease) in reserve for inventory		(831)		-		-		11,907		11,076
Fund balances at end of year	\$	1,169,590	\$	859,413	\$	902,195	\$	570,055	\$	3,501,253
•									<u> </u>	

RECONCILIATION OF THE STATEMENT OF REVENUES, EXPENDITURES AND CHANGES IN FUND BALANCES OF GOVERNMENTAL FUNDS TO THE STATEMENT OF ACTIVITIES FOR THE FISCAL YEAR ENDED JUNE 30, 2013

Net change in fund balances - total governmental funds		\$	(887,824)
Amounts reported for governmental activities in the statement of activities are different because:			
Governmental funds report capital outlays as expenditures. However, in the statement of activities, the cost of those assets is allocated over their estimated useful lives as depreciation expense. This is the amount by which depreciation expense exceeds capital outlays in the current period. Capital outlay Current year depreciation Total	\$ 35,930 (1,030,805		(994,875)
Governmental funds report expenditures for inventory when purchased. However, in the statement of activities, they are reported as an expense when consumed.			11,076
Revenues in the statement of activities that do not provide current financial resources are not reported as revenues in the funds.			
Tax revenue	213		
Interest revenue	(1,917 57,872		
Intergovernmental revenue Total		_	56,168
Repayment of bond and capital lease-purchase principal is an expenditure in the governmental funds, but the repayment reduces long-term liabilities on the statement of net position. Principal payments during the year were: Bonds Lease-purchase Total	460,000 45,000		505,000
In the statement of activities, interest is accrued on outstanding bonds, whereas in governmental funds, an interest expenditure is reported when due. The following items resulted in additional interest being reported in the statement of activities: Increase in accrued interest payable Accreted interest on capital appreciation bonds Amortization of bond premiums Amortization of deferred charges on refundings Total	(7,588 (85,984 36,378 (27,566)	(84,760)
Some expenses reported in the statement of activities,			
such as compensated absences, do not require the use of current			
financial resources and therefore are not reported as expenditures			
in governmental funds.			(42,116)
Change in net position of governmental activities		\$	(1,437,331)

STATEMENT OF REVENUES, EXPENDITURES AND CHANGES IN FUND BALANCE - BUDGET AND ACTUAL (NON-GAAP BUDGETARY BASIS) GENERAL FUND

FOR THE FISCAL YEAR ENDED JUNE 30, 2013

	Budgeted Amounts					Variance with Final Budget Positive		
	(Original		Final		Actual		egative)
Revenues:								<u> </u>
From local sources:								
Taxes	\$	2,502,745	\$	2,425,000	\$	2,417,746	\$	(7,254)
Tuition		1,368,291		1,325,787		1,334,246		8,459
Earnings on investments		10,940		10,600		7,188		(3,412)
Classroom materials and fees		16,719		16,200		16,497		297
Rental income		55,731		54,000		1,870		(52,130)
Contributions and donations		9,289		9,000		25,238		16,238
Other local revenues		92,885		90,000		88,220		(1,780)
Intergovernmental - state		8,041,993		7,792,177		7,817,362		25,185
Total revenues		12,098,593		11,722,764		11,708,367		(14,397)
Expenditures:								
Current:								
Instruction:								
Regular		6,483,472		6,459,472		6,381,610		77,862
Special		1,129,335		1,226,335		1,193,397		32,938
Vocational.		81,897		85,997		73,277		12,720
Adult education		500		500				500
Other		400,400		360,700		359,605		1,095
Support services:		400,400		300,700		337,003		1,075
Pupil		736,616		701,616		679,956		21,660
Instructional staff		149,670		151,670		147,875		3,795
Board of education		39,960		57,760		57,001		759
Administration.		1,057,195		1,073,095		1,059,511		13,584
Fiscal		296,730		296,730		292,804		3,926
Operations and maintenance		1,329,130		1,341,030		1,168,463		172,567
Pupil transportation								9,058
Central		537,325		556,325		547,267		
Operation of non-instructional services:		116,500		116,500		93,648		22,852
1		2 200		2 200		170		2 120
Other non-instructional services		3,300		3,300		170		3,130
Extracurricular activities		277,510		307,510		302,794		4,716
Facilities acquisition and construction		20,000		14,000		9,079		4,921
Debt service:		45,000		45,000		45,000		
Principal retirement		45,000		45,000		45,000		1.077
Interest and fiscal charges		99,328		99,328		98,251		1,077
Total expenditures		12,803,868		12,896,868		12,509,708		387,160
Excess (deficiency) of revenues over (under)								
expenditures		(705,275)		(1,174,104)		(801,341)		372,763
Other financing sources (uses):								
Refund of prior year's expenditures		35,000		35,000		22,515		(12,485)
Advances in		50,000		50,000		50,000		-
Advances (out)		(50,000)		(54,000)		(53,957)		43
Sale of assets		19,000		19,000		9,000		(10,000)
Total other financing sources (uses)		54,000		50,000		27,558		(22,442)
Net change in fund balance		(651,275)		(1,124,104)		(773,783)		350,321
Fund balance at beginning of year		2,918,972		2,918,972		2,918,972		_
Prior year encumbrances appropriated		1,184		1,184		1,184		_
Fund balance at end of year	\$	2,268,881	\$	1,796,052	\$	2,146,373	\$	350,321
- and summer at the or jour	Ψ	2,200,001	Ψ	1,70,032	Ψ	2,110,373	Ψ	550,521

STATEMENT OF FIDUCIARY NET POSITION FIDUCIARY FUNDS JUNE 30, 2013

		te Purpose Frust		
	Sch	olarship	A	Agency
Assets:				
Current assets:				
Equity in pooled cash and cash equivalents	\$	5,498	\$	37,380
Receivables: Accounts				20
Total assets		5,498		37,400
Net position:				
Due to students		-		37,400
Held in trust for scholarships		5,498		
Total net position	\$	5,498	\$	37,400

STATEMENT OF CHANGES IN FIDUCIARY NET POSITION FIDUCIARY FUNDS FOR THE FISCAL YEAR ENDED JUNE 30, 2013

	Private Purpose Trust		
Address	Sch	olarship	
Additions:		5.000	
Gifts and contributions	\$	5,000	
Total additions		5,000	
Deductions: Scholarships awarded		2,300	
Change in net position		2,700	
Net position at beginning of year		2,798	
Net position at end of year	\$	5,498	

This page intentionally left blank.

NOTES TO THE BASIC FINANCIAL STATEMENTS FOR THE FISCAL YEAR ENDED JUNE 30, 2013

NOTE 1 - DESCRIPTION OF THE SCHOOL DISTRICT

The LaBrae Local School District (the "District") is located in Trumbull County, Ohio and encompasses all or part of surrounding townships.

The District is a body politic and corporate established for the purpose of exercising the rights and privileges conveyed to it by the constitution and laws of the State of Ohio. The District is a local school district as defined by Section 3311.03 of the Ohio Revised Code. The District operates under an elected Board of Education (5 members) and is responsible for the provision of public education to its residents of the District.

The District is the 349th largest by enrollment among the 918 school districts and community schools in the State. It currently operates 1 elementary school and 1 complex, that consist of 1 elementary, 1 middle and 1 high school. The District is staffed by 45 non-certified and 92 certified personnel to provide services to approximately 1,436 students and other community members.

NOTE 2 - SUMMARY OF SIGNIFICANT ACCOUNTING POLICIES

The basic financial statements of the District have been prepared in conformity with accounting principles generally accepted in the United States of America (GAAP) as applied to governmental units. The Governmental Accounting Standards Board (GASB) is the accepted standard-setting body for establishing governmental accounting and financial reporting principles. The District's significant accounting policies are described below.

A. Reporting Entity

The reporting entity has been defined in accordance with GASB Statement No. 14, "The Financial Reporting Entity" as amended by GASB Statement No. 39, "Determining Whether Certain Organizations Are Component Units" and GASB Statement No. 61, "The Financial Reporting Entity: Omnibus an amendment of GASB Statements No. 14 and No. 34". The reporting entity is composed of the primary government and component units. The primary government consists of all funds, departments, boards and agencies that are not legally separate from the District. For the District, this includes general operations, food service, and student related activities of the District.

Component units are legally separate organizations for which the District is financially accountable. The District is financially accountable for an organization if the District appoints a voting majority of the organization's Governing Board and (1) the District is able to significantly influence the programs or services performed or provided by the organization; or (2) the District is legally entitled to or can otherwise access the organization's resources; or (3) the District is legally obligated or has otherwise assumed the responsibility to finance the deficits of, or provide financial support to, the organization; or (4) the District is obligated for the debt of the organization. Component units may also include organizations that are fiscally dependent on the District in that the District approves the budget, the issuance of debt or the levying of taxes. Certain organizations are also included as component units if the nature and significance of the relationship between the primary government and the organization is such that exclusion by the primary government would render the primary government's financial statements incomplete or misleading. Based upon the application of these criteria, the District has no component units. The basic financial statements of the reporting entity include only those of the District (the primary government).

NOTES TO THE BASIC FINANCIAL STATEMENTS FOR THE FISCAL YEAR ENDED JUNE 30, 2013

NOTE 2 - SUMMARY OF SIGNIFICANT ACCOUNTING POLICIES - (Continued)

The following organizations are described due to their relationship to the District:

JOINTLY GOVERNED ORGANIZATIONS

North East Ohio Management Information Network (NEOMIN)

NEOMIN is a jointly governed organization among 30 school districts in Trumbull and Ashtabula Counties. The jointly governed organization was formed for the purpose of applying modern technology with the aid of computers and other electronic equipment to administrative and instructional functions among member districts. Each of the districts supports NEOMIN based upon a per pupil charge. The District contributed \$25,940 to NEOMIN for fiscal year 2013.

Superintendents of the participating school districts are eligible to be voting members of the Governing Board which consists of ten members: the Trumbull and Ashtabula County superintendents (permanent members), three superintendents from Ashtabula County school districts, three superintendents from Trumbull County districts, and two treasurers, one from each county. The District was not represented on the Governing Board during fiscal year 2013. The degree of control exercised by any participating school district is limited to its representation on the Governing Board. A complete set of separate financial statements may be obtained from the Trumbull County Educational Service Center, 6000 Youngstown-Warren Rd., Niles, Ohio, 44446.

North East Ohio Instructional Media Center (NEOIMC)

NEOIMC is a jointly governed organization among 45 school districts. The jointly governed organization was formed for the purpose of providing quality films and/or other media to support the educational curricula of the member school districts. Each member pays a monthly premium based on use of the media materials.

NEOIMC is governed by an advisory committee made up of a member from a parochial school, a joint vocational school, the county superintendent from each participating county, one city superintendent, and two local superintendents rotating every two years. The degree of control exercised by any participating school district is limited to its representation on the Board. Financial information can be obtained by contacting the Treasurer at the Trumbull County Educational Service Center, 6000 Youngstown-Warren Rd., Niles, Ohio, 44446.

Trumbull Career and Technical Center

The Trumbull Career and Technical Center is a distinct political subdivision of the State of Ohio providing vocational needs of the students. The center is operated under the direction of a Board consisting of one representative from each of the 15 participating school districts' elected Boards, which possesses its own budgeting and taxing authority. Financial information may be obtained by contacting the Treasurer of the Trumbull Career and Technical Center, 528 Educational Highway, Warren, Ohio 44483.

PUBLIC ENTITY RISK POOLS

Ohio Association of School Business Officials Workers' Compensation Group Rating Plan

The District participates in a group rating plan for workers' compensation as established under Section 4123.29 of the Ohio Revised Code. The Ohio Association of School Business Officials Workers' Compensation Group Rating Plan / Comp Management (GRP) was established through the Ohio Association of School Business Officials (OASBO) as a group purchasing pool.

NOTES TO THE BASIC FINANCIAL STATEMENTS FOR THE FISCAL YEAR ENDED JUNE 30, 2013

NOTE 2 - SUMMARY OF SIGNIFICANT ACCOUNTING POLICIES - (Continued)

The Executive Director of the OASBO, or his designee, serves as coordinator of the GRP. Each year, the participating school district pays an enrollment fee to the GRP to cover the costs of administering the program.

Trumbull County Schools Employee Insurance Benefit Consortium

The Trumbull County Schools Employee Insurance Benefit Consortium (the "Consortium") is a shared risk pool comprised of 16 Trumbull County school districts. The Consortium is governed by an assembly which consists of one representative from each participating school district (usually the superintendent or designee). The assembly exercises controls over the operations of the Consortium. All Consortium revenues are generated from charges for services and remitted to the fiscal agent Trumbull County Educational Service Center. The fiscal agent will then remit the charges for services to Watson Wyatt Worldwide in Cleveland, Ohio, an agent of Medical Mutual, who acts in the capacity of a third-party administrator (TPA) for claims processing.

B. Fund Accounting

The District uses funds to maintain its financial records during the year. A fund is defined as a fiscal and accounting entity with a self balancing set of accounts. There are three categories of funds: governmental, proprietary and fiduciary.

GOVERNMENTAL FUNDS

Governmental funds are those through which most governmental functions typically are financed. Governmental fund reporting focuses on the sources, uses and balances of current financial resources. Expendable assets and deferred outflows of resources are assigned to the various governmental funds according to the purposes for which they may or must be used. Current liabilities and deferred inflows of resources are assigned to the fund from which they will be paid. The difference between governmental fund assets and deferred outflows of resources and liabilities and deferred inflows of resources is reported as fund balance. The following are the District's major governmental funds:

<u>General fund</u> -The general fund is used to account for and report all financial resources not accounted for and reported in another fund. The general fund balance is available for any purpose provided it is expended or transferred according to the general laws of Ohio.

<u>Debt service fund</u> - The debt service fund is used to account for the accumulation of resources and payment of general obligation bond and principal and interest from governmental resources when the government is obligated in some manner for payment.

<u>Permanent improvement fund</u> - The permanent improvement fund is used to account for all transactions related to the acquiring, constructing, or improving of such permanent improvements.

Other governmental funds of the District are used to account for (a) financial resources that are restricted, committed, or assigned to expenditures for capital outlays including the acquisition or construction of capital facilities and other capital assets and (b) specific revenue sources that are restricted or committed to an expenditure for specified purposes other than debt service or capital projects.

NOTES TO THE BASIC FINANCIAL STATEMENTS FOR THE FISCAL YEAR ENDED JUNE 30, 2013

NOTE 2 - SUMMARY OF SIGNIFICANT ACCOUNTING POLICIES - (Continued)

PROPRIETARY FUNDS

Proprietary funds are used to account for the District's ongoing activities which are similar to those often found in the private sector. The District has no proprietary funds.

FIDUCIARY FUNDS

Fiduciary fund reporting focuses on net position and changes in net position. The fiduciary fund category is split into four classifications: pension trust funds, investment trust funds, private-purpose trust funds and agency funds. Trust funds are used to account for assets held by the District under a trust agreement for individuals, private organizations, or other governments and are therefore not available to support the District's own programs. The District's only trust fund is a private-purpose trust which accounts for scholarship programs for students. Agency funds are custodial in nature (assets equal net position) and do not involve measurement of results of operations. The District's agency fund accounts for student activities.

C. Basis of Presentation and Measurement Focus

<u>Government-wide Financial Statements</u> - The statement of net position and the statement of activities display information about the District as a whole. These statements include the financial activities of the primary government, except for fiduciary funds.

The government-wide statement of activities presents a comparison between direct expenses and program revenues for each function or program of the governmental activities of the District. Direct expenses are those that are specifically associated with a service, program or department and therefore clearly identifiable to a particular function. Program revenues include amounts paid by the recipient of goods or services offered by the program and grants and contributions that are restricted to meeting the operational or capital requirements of a particular program. Revenues not classified as program revenues are presented as general revenues of the District.

The government-wide financial statements are prepared using the economic resources measurement focus. All assets and deferred outflows of resources and all liabilities and deferred inflows of resources associated with the operation of the District are included on the statement of net position.

<u>Fund Financial Statements</u> - Fund financial statements report detailed information about the District. The focus of governmental fund financial statements is on major funds rather than reporting funds by type. Each major fund is presented in a separate column, and all nonmajor funds are aggregated into one column. Fiduciary funds are reported by fund type.

All governmental funds are accounted for using a flow of current financial resources measurement focus. With this measurement focus, only current assets and deferred outflows of resources and current liabilities and deferred inflows of resources generally are included on the balance sheet. The statement of revenues, expenditures and changes in fund balances reports on the sources (i.e., revenues and other financing sources) and uses (i.e., expenditures and other financing uses) of current financial resources. This approach differs from the manner in which the governmental activities of the government-wide financial statements are prepared. Governmental fund financial statements therefore include a reconciliation with brief explanations to better identify the relationship between the government-wide statements and the statements for governmental funds.

NOTES TO THE BASIC FINANCIAL STATEMENTS FOR THE FISCAL YEAR ENDED JUNE 30, 2013

NOTE 2 - SUMMARY OF SIGNIFICANT ACCOUNTING POLICIES - (Continued)

The private-purpose trust fund is reported using the economic resources measurement focus. Agency funds do not report a measurement focus as they do not report operations.

D. Basis of Accounting

Basis of accounting determines when transactions are recorded in the financial records and reported on the financial statements. Government-wide financial statements are prepared using the accrual basis of accounting. Governmental funds use the modified accrual basis of accounting. Fiduciary funds also use the accrual basis of accounting.

<u>Revenues - Exchange and Nonexchange Transactions</u> - Revenue resulting from exchange transactions, in which each party gives and receives essentially equal value, is recorded on the accrual basis when the exchange takes place. On a modified accrual basis, revenue is recorded in the fiscal year in which the resources are measurable and become available. Available means that the resources will be collected within the current fiscal year or are expected to be collected soon enough thereafter to be used to pay liabilities of the current fiscal year. For the District, available means expected to be received within sixty days of fiscal year end.

Nonexchange transactions, in which the District receives value without directly giving equal value in return, include property taxes, grants, entitlements and donations. On an accrual basis, revenue from property taxes is recognized in the fiscal year for which the taxes are levied (See Note 6).

Revenue from grants, entitlements and donations is recognized in the fiscal year in which all eligibility requirements have been satisfied. Eligibility requirements include timing requirements, which specify the year when the resources are required to be used or the fiscal year when use is first permitted, matching requirements, in which the District must provide local resources to be used for a specified purpose, and expenditure requirements, in which the resources are provided to the District on a reimbursement basis. On a modified accrual basis, revenue from nonexchange transactions must also be available before it can be recognized.

Under the modified accrual basis, the following revenue sources are considered to be both measurable and available at fiscal year end: property taxes available as an advance, interest, tuition, grants, student fees and rentals.

<u>Deferred Inflows of Resources and Deferred Outflows of Resources</u> - A deferred inflow of resources is an acquisition of net position by the District that is applicable to a future reporting period. A deferred outflow of resources is a consumption of net position by the District that is applicable to a future reporting period.

Property taxes for which there is an enforceable legal claim as of June 30, 2013, but which were levied to finance fiscal year 2014 operations, and other revenues received in advance of the fiscal year for which they were intended to finance, have been recorded as deferred inflows. Income taxes, payment in lieu of taxes and grants not received within the available period, grants and entitlements received before the eligibility requirements are met, and delinquent property taxes due at June 30, 2013, are recorded as deferred inflows on the governmental fund financial statements.

On governmental fund financial statements, receivables that will not be collected within the available period have been reported as deferred inflows of resources.

NOTES TO THE BASIC FINANCIAL STATEMENTS FOR THE FISCAL YEAR ENDED JUNE 30, 2013

NOTE 2 - SUMMARY OF SIGNIFICANT ACCOUNTING POLICIES - (Continued)

<u>Expenses/Expenditures</u> - On the accrual basis of accounting, expenses are recognized at the time they are incurred. The entitlement value of donated commodities received during the year is reported in the fund financial statements as expenditures with a like amount reported as intergovernmental revenue.

The measurement focus of governmental fund accounting is on decreases in net financial resources (expenditures) rather than expenses. Expenditures are generally recognized in the accounting period in which the related fund liability is incurred, if measurable. Allocations of cost, such as depreciation and amortization, are not recognized in governmental funds.

E. Budgets

The budgetary process is prescribed by provisions of the Ohio Revised Code and entails the preparation of budgetary documents within an established timetable. The major documents prepared are the tax budget, the certificate of estimated resources, and the appropriation resolution, all of which are prepared on the budgetary basis of accounting. The certificate of estimated resources and the appropriations resolution are subject to amendment throughout the year with the legal restriction that appropriations cannot exceed estimated resources, as certified. All funds, other than agency funds, are legally required to be budgeted and appropriated. The legal level of budgetary control is at the object level within each function within each fund. Any budgetary modifications at this level may only be made by resolution of the Board of Education.

<u>Tax Budget</u> - Prior to January 15, the Superintendent and Treasurer submit to the Board of Education a proposed operating budget for the fiscal year commencing the following July 1. The budget includes proposed expenditures and the means of financing for all funds. Public hearings are publicized and conducted to obtain taxpayers' comments. The purpose of this budget document is to reflect the need for existing (or increased) tax rates. By no later than January 20, the Board-adopted budget is filed with the Trumbull County Budget Commission for rate determination.

<u>Estimated Resources</u> - By April 1, the Board of Education accepts, by formal resolution, the tax rates as determined by the Budget Commission and receives the Commission's certificate of estimated resources, which states the projected revenue of each fund. Prior to July 1, the District must revise its budget so that total contemplated expenditures from any fund during the ensuing year will not exceed the amount stated in the certificate of estimated resources. The revised budget then serves as the basis for the appropriation measure. On or about July 1, the certificate of estimated resources is amended to include any unencumbered cash balances from the preceding year. The certificate of estimated resources may be further amended during the year if projected increases or decreases in revenue are identified by the District Treasurer. The amounts reported in the budgetary statements reflect the amounts in the original and final amended certificate of estimated resources issued during the fiscal year.

NOTES TO THE BASIC FINANCIAL STATEMENTS FOR THE FISCAL YEAR ENDED JUNE 30, 2013

NOTE 2 - SUMMARY OF SIGNIFICANT ACCOUNTING POLICIES - (Continued)

<u>Appropriations</u> - Upon receipt from the County Auditor of an amended certificate of estimated resources based on final assessed values and tax rates or a certificate saying no new certificate is necessary, the annual appropriation resolution is enacted by the Board of Education. Prior to the passage of the annual appropriation measure, the Board may pass a temporary appropriation measure to meet the ordinary expenses of the District. The appropriation resolution must be within the estimated resources as certified by the County Budget Commission and the total of expenditures may not exceed the appropriation totals at any level of control. Any revisions that alter the legal level of budgetary control must be approved by the Board of Education.

The Board may pass supplemental fund appropriations so long as the total appropriations by fund do not exceed the amounts set forth in the most recent certificate of estimated resources. During the year, all supplemental appropriations were legally enacted.

The appropriation resolution is subject to amendment by the Board throughout the year with the restriction that appropriations may not exceed estimated revenues. The amounts reported as the original budget amounts reflect the first appropriations that covered the entire fiscal year, including amounts automatically carried over from prior year. The amounts reported as the final budgeted amounts represent the final appropriation amounts passed by the Board during the year.

F. Cash and Investments

To improve cash management, cash received by the District is pooled in a central bank account. Monies for all funds are maintained in this pool. Individual fund integrity is maintained through the District's records. Each fund's interest in the pool is presented as "equity in pooled cash and cash equivalents" on the basic financial statements.

During fiscal year 2013, investments were limited to government mutual funds, negotiable certificates of deposits and investments in the State Treasurer Asset Reserve of Ohio (STAR Ohio). Except for nonparticipating investment contracts, investments are reported at fair value, which is based on quoted market prices. Nonparticipating investment contracts, such as government mutual funds, are reported at cost.

STAR Ohio is an investment pool managed by the State Treasurer's Office, which allows governments within the State to pool their funds for investment purposes. STAR Ohio is not registered with the SEC as an investment company, but does operate in a manner consistent with Rule 2a7 of the Investment Company Act of 1940. Investments in STAR Ohio are valued at STAR Ohio's shares price which is the price the investment could be sold for on June 30, 2013.

Under existing Ohio statutes all investment earnings are assigned to the general fund unless statutorily required to be credited to a specific fund. The Board of Education has, by resolution, specified the funds to receive an allocation of interest earnings. Interest revenue credited to the general fund during fiscal year 2013 amounted to \$9,428, which includes \$4,475 assigned from other District funds.

For presentation on the basic financial statements, investments of the cash management pool and investments with original maturities of three months or less at the time they are purchased by the District are considered to be cash equivalents. Investments with an initial maturity of more than three months are reported as investments.

NOTES TO THE BASIC FINANCIAL STATEMENTS FOR THE FISCAL YEAR ENDED JUNE 30, 2013

NOTE 2 - SUMMARY OF SIGNIFICANT ACCOUNTING POLICIES - (Continued)

An analysis of the District's investment account at year-end is provided in Note 4.

G. Inventory

On government-wide and fund financial statements, purchased inventories are presented at the lower of cost or market and donated commodities are presented at their entitlement value. Inventories are recorded on a first-in, first-out basis and are expensed when received. Inventories are accounted for using the purchase method on the fund statements and using the consumption method on the government-wide statements.

On the fund financial statements, reported material and supplies inventory is equally offset by a nonspendable fund balance in the governmental funds which indicates that it does not constitute available spendable resources even though it is a component of net current assets.

Inventory consists of expendable supplies held for consumption, donated food and purchased food.

H. Capital Assets

General capital assets are those assets specifically related to governmental activities. These assets result from expenditures in the governmental funds. These assets are reported in the governmental activities column of the government-wide statement of net position, but are not reported in the fund financial statements.

All capital assets are capitalized at cost (or estimated historical cost) and updated for additions and deductions during the year. Donated capital assets are recorded at their fair market values as of the date received. The District maintains a capitalization threshold of \$5,000. Improvements are capitalized; the costs of normal maintenance and repairs that do not add to the value of the asset or materially extend an asset's life are not.

All reported capital assets except land are depreciated. Depreciation is computed using the straight-line method over the following useful lives:

	Governmental Activities Estimated Lives
Land improvements	20 years
Buildings and improvements	20 - 50 years
Furniture and equipment	5 - 20 years
Vehicles	8 years
Infrastructure	50 years

I. Interfund Balances

On fund financial statements, receivables and payables resulting from short-term interfund loans are classified as "interfund receivables/payables". These amounts are eliminated in the governmental activities column on the statement of net position.

NOTES TO THE BASIC FINANCIAL STATEMENTS FOR THE FISCAL YEAR ENDED JUNE 30, 2013

NOTE 2 - SUMMARY OF SIGNIFICANT ACCOUNTING POLICIES - (Continued)

J. Compensated Absences

Compensated absences of the District consist of vacation leave and sick leave to the extent that payments to the employee for these absences are attributable to services already rendered and are not contingent on a specific event that is outside the control of the District and the employee.

In accordance with the provisions of GASB Statement No. 16, "Accounting for Compensated Absences", a liability for vacation leave is accrued if a) the employees' rights to payment are attributable to services already rendered; and b) it is probable that the employer will compensate the employees for the benefits through paid time off or other means, such as cash payment at termination or retirement. A liability for sick leave is based on the sick leave accumulated at the balance sheet date by those employees who are currently eligible to receive termination (severance) payments, as well as those employees expected to become eligible in the future. For purposes of establishing a liability for severance on employees expected to become eligible to retire in the future, all employees with at least 15 years of service regardless or their age and all employees 60 years or older with seven or more years of service were considered expected to become eligible in accordance with GASB Statement No. 16.

The total liability for vacation and sick leave payments has been calculated using pay rates in effect at the balance sheet date, and reduced to the maximum payment allowed by labor contract and/or statute, plus any applicable additional salary related payments.

The entire compensated absence liability is reported on the government-wide financial statements.

For governmental fund financial statements, compensated absences are recognized as liabilities and expenditures as payments come due each period upon the occurrence of employee resignations and retirements.

K. Prepayments

Certain payments to vendors reflect the costs applicable to future accounting periods and are recorded as prepaid items in both government-wide and fund financial statements. These items are reported as assets on the governmental funds balance sheet using the consumption method. A current asset for the prepaid amounts is recorded at the time of the purchase and the expenditure/expense is reported in the year in which services are consumed. At fiscal year-end, because prepayments are not available to finance future governmental fund expenditures, the fund balance is nonspendable by an amount equal to the carrying value of the asset on the fund financial statements.

L. Accrued Liabilities and Long-Term Obligations

All payables, accrued liabilities and long-term obligations are reported in the government-wide financial statements.

In general, governmental fund payables and accrued liabilities that; once incurred, are paid in a timely manner and in full from current financial resources, are reported as obligations of the funds. However, compensated absences that will be paid from governmental funds are reported as a liability in the fund financial statements only to the extent that they are due for payment during the current year. Bonds are recognized as a liability on the fund financial statements when due.

NOTES TO THE BASIC FINANCIAL STATEMENTS FOR THE FISCAL YEAR ENDED JUNE 30, 2013

NOTE 2 - SUMMARY OF SIGNIFICANT ACCOUNTING POLICIES - (Continued)

M. Fund Balance

Fund balance is divided into five classifications based primarily on the extent to which the District is bound to observe constraints imposed upon the use of the resources in the governmental funds. The classifications are as follows:

<u>Nonspendable</u> - The nonspendable fund balance classification includes amounts that cannot be spent because they are not in spendable form or legally required to be maintained intact. The "not in spendable form" criterion includes items that are not expected to be converted to cash. It also includes the long-term amount of loans receivable.

<u>Restricted</u> - Fund balance is reported as restricted when constraints are placed on the use of resources that are either externally imposed by creditors (such as through debt covenants), grantors, contributors, or laws or regulations of other governments, or imposed by law through constitutional provisions or enabling legislation.

<u>Committed</u> - The committed fund balance classification includes amounts that can be used only for the specific purposes imposed by a formal action (resolution) of the District Board of Education (the highest level of decision making authority). Those committed amounts cannot be used for any other purpose unless the District Board of Education removes or changes the specified use by taking the same type of action (resolution) it employed to previously commit those amounts. Committed fund balance also incorporates contractual obligations to the extent that existing resources in the fund have been specifically committed for use in satisfying those contractual requirements.

<u>Assigned</u> - Amounts in the assigned fund balance classification are intended to be used by the District for specific purposes but do not meet the criteria to be classified as restricted nor committed. In governmental funds other than the general fund, assigned fund balance represents the remaining amount that is not restricted or committed. In the general fund, assigned amounts represent intended uses established by policies of the District Board of Education, which includes giving the Treasurer the authority to constrain monies for intended purposes.

<u>Unassigned</u> - Unassigned fund balance is the residual classification for the general fund and includes all spendable amounts not contained in the other classifications. In other governmental funds, the unassigned classification is only used to report a deficit fund balance resulting from overspending for specific purposes for which amounts had been restricted, committed, or assigned.

The District applies restricted resources first when expenditures are incurred for purposes for which restricted and unrestricted (committed, assigned, and unassigned) fund balance is available. Similarly, within unrestricted fund balance, committed amounts are reduced first followed by assigned, and then unassigned amounts when expenditures are incurred for purposes for which amounts in any of the unrestricted fund balance classifications could be used

NOTES TO THE BASIC FINANCIAL STATEMENTS FOR THE FISCAL YEAR ENDED JUNE 30, 2013

NOTE 2 - SUMMARY OF SIGNIFICANT ACCOUNTING POLICIES - (Continued)

N. Net Position

Net position represents the difference between assets and deferred outflows and liabilities and deferred inflows. The net position component "net investment in capital assets," consists of capital assets, net of accumulated depreciation, reduced by the outstanding balances of any borrowing used for the acquisition, construction or improvement of those assets. Deferred outflows of resources and deferred inflows of resources that are attributable to the acquisition, construction or improvement of those assets or related debt also should be included in this component of net position. Net position is reported as restricted when there are limitations imposed on its use either through the enabling legislation adopted by the District or through external restrictions imposed by creditors, grantors or laws or regulations of other governments.

The District applies restricted resources first when an expense is incurred for purposes for which both restricted and unrestricted net position is available.

O. Estimates

The preparation of the basic financial statements in conformity with GAAP requires management to make estimates and assumptions that affect the amounts reported in the basic financial statements and accompanying notes. Actual results may differ from those estimates.

P. Extraordinary and Special Items

Extraordinary items are transactions or events that are both unusual in nature and infrequent in occurrence. Special items are transactions or events that are within the control of the Board of Education and that are either unusual in nature or infrequent in occurrence. During fiscal year 2013, neither type of transaction occurred.

Q. Unamortized Bond Premium and Deferred Charges on Debt Refunding

Bond premiums are deferred and amortized over the term of the bonds using the straight-line method, which approximates the effective interest method. Bond premiums are presented as an addition to the face amount of the bonds.

For advance refundings resulting in the defeasance of debt, the difference between the reacquisition price and the net carrying amount of the old debt is deferred and amortized as component of interest expense. This deferred amount is amortized over the remaining life of the old debt or the life of the new debt, whichever is shorter and is presented as a deferred outflow of resources on the statement of net position. On the governmental fund financial statements bond premiums are recognized in the current period.

A reconciliation between the bonds face value and the amount reported on the statement of net position is presented in Note 9.

NOTES TO THE BASIC FINANCIAL STATEMENTS FOR THE FISCAL YEAR ENDED JUNE 30, 2013

NOTE 3 - ACCOUNTABILITY AND COMPLIANCE

A. Change in Accounting Principles

For fiscal year 2013, the District has implemented GASB Statement No. 60, "<u>Accounting and Financial Reporting for Service Concession Arrangements</u>", GASB Statement No. 61, "<u>The Financial Reporting Entity</u>: <u>Omnibus an amendment of GASB Statements No. 14 and No. 34</u>", GASB Statement No. 62, "<u>Codification of Accounting and Financial Reporting Guidance Contained in Pre-November 30, 1989 FASB and AICPA pronouncements</u>", GASB Statement No. 63, "<u>Financial Reporting of Deferred Outflows of Resources, Deferred Inflows of Resources, and Net Position</u>", GASB Statement No. 65, "<u>Items Previously Reported as Assets and Liabilities</u>", and GASB Statement No. 66, "Technical Corrections-2012".

GASB Statement No. 60 addresses issues related to service concession arrangements (SCAs), which are a type of public-private or public-public partnership. An SCA is an arrangement between a transferor (a government) and an operator (governmental or nongovernmental entity) in which (1) the transferor conveys to an operator the right and related obligation to provide services through the use of infrastructure or another public asset (a "facility") in exchange for significant consideration and (2) the operator collects and is compensated by fees from third parties. The implementation of GASB Statement No. 60 did not have an effect on the financial statements of the District.

GASB Statement No. 61 modifies certain requirements for inclusion of component units in the financial reporting entity. The Statement amends the criteria for reporting component units as if they were part of the primary government in certain circumstances. Finally, the Statement also clarifies the reporting of equity interests in legally separate organizations. The implementation of GASB Statement No. 61 did not have an effect on the financial statements of the District.

GASB Statement No. 62 codifies accounting and financial reporting guidance contained in pre-November 30, 1989 FASB and AICPA pronouncements in an effort to codify all sources of GAAP for State and local governments so that they derive from a single source. The implementation of GASB Statement No. 62 did not have an effect on the financial statements of the District.

GASB Statement No. 63 provides financial and reporting guidance for *deferred outflows of resources* and *deferred inflows of resources* which are financial statement elements that are distinct from assets and liabilities. GASB Statement No. 63 standardizes the presentation of deferred outflows of resources and deferred inflows of resources and their effects on a government's *net position*. The implementation of GASB Statement No. 63 has changed the presentation of the District's financial statements to incorporate the concepts of net position, deferred outflows of resources and deferred inflows of resources.

NOTES TO THE BASIC FINANCIAL STATEMENTS FOR THE FISCAL YEAR ENDED JUNE 30, 2013

NOTE 3 - ACCOUNTABILITY AND COMPLIANCE - (Continued)

GASB Statement No. 65 establishes accounting and financial reporting standards that reclassify, as deferred outflows of resources or deferred inflows of resources, certain items that were previously reported as assets and liabilities and recognizes, as outflows of resources or inflows of resources, certain items that were previously reported as assets and liabilities. GASB Statement No. 65 also provides other financial reporting guidance related to the impact of the financial statement elements deferred outflows of resources and deferred inflows of resources, such as changes in the determination of the major fund calculations and limiting the use of the term deferred in financial statement presentations. The implementation of GASB Statement No. 65 had the following effect on the financial statements of the District:

	G	Governmental		
		Activities		
Net assets as previously reported	\$	19,997,465		
Removal of unamortized bond issuance costs		(110,146)		
Net position at July 1, 2012	\$	19,887,319		

GASB Statement No. 66 enhances the usefulness of financial reports by resolving conflicting accounting and financial reporting guidance that could diminish the consistency of financial reporting. The implementation of GASB Statement No. 66 did not have an effect on the financial statements of the District.

B. Deficit Fund Balances

Fund balances at June 30, 2013 included the following individual fund deficit:

Nonmajor funds	<u>Deficit</u>
Race to the top	\$ 10
IDEA, part B	1,932
Title I, disadvantaged children	1,158
Improving teacher quality	561
Miscellaneous federal grants	2

The general fund is liable for the deficits in these funds and provides transfers when cash is required, not when accruals occur. The deficit fund balances resulted from adjustments for accrued liabilities.

NOTES TO THE BASIC FINANCIAL STATEMENTS FOR THE FISCAL YEAR ENDED JUNE 30, 2013

NOTE 4 - DEPOSITS AND INVESTMENTS

State statutes classify monies held by the District into three categories.

Active deposits are public deposits necessary to meet current demands on the treasury. Such monies must be maintained either as cash in the District treasury, in commercial accounts payable or withdrawable on demand, including negotiable order of withdrawal (NOW) accounts, or in money market deposit accounts.

Inactive deposits are public deposits that the Board of Education has identified as not required for use within the current five year period of designation of depositories. Inactive deposits must either be evidenced by certificates of deposit maturing not later than the end of the current period of designation of depositories, or by savings or deposit accounts including, but not limited to, passbook accounts.

Interim deposits are deposits of interim monies. Interim monies are those monies which are not needed for immediate use, but which will be needed before the end of the current period of designation of depositories.

Interim deposits must be evidenced by time certificates of deposit maturing not more than one year from the date of deposit or by savings or deposit accounts including passbook accounts.

Interim monies may be deposited or invested in the following securities:

- 1. United States Treasury Notes, Bills, Bonds, or any other obligation or security issued by the United States Treasury or any other obligation guaranteed as to principal and interest by the United States;
- 2. Bonds, notes, debentures, or any other obligations or securities issued by any federal government agency or instrumentality, including, but not limited to, the Federal National Mortgage Association, Federal Home Loan Bank, Federal Farm Credit Bank, Federal Home Loan Mortgage Corporation, Government National Mortgage Association, and Student Loan Marketing Association. All federal agency securities shall be direct issuances of federal government agencies or instrumentalities;
- Written repurchase agreements in the securities listed above provided that the market value of the securities subject to the repurchase agreement must exceed the principal value of the agreement by at least two percent and be marked to market daily, and that the term of the agreement must not exceed thirty days;
- 4. Bonds and other obligations of the State of Ohio;
- 5. No-load money market mutual funds consisting exclusively of obligations described in items (1) and (2) above and repurchase agreements secured by such obligations, provided that investments in securities described in this division are made only through eligible institutions;
- 6. The State Treasurer's investment pool (STAR Ohio);
- 7. Certain banker's acceptance and commercial paper notes for a period not to exceed one hundred eighty days from the purchase date in an amount not to exceed twenty-five percent of the interim monies available for investment at any one time; and,
- 8. Under limited circumstances, corporate debt interests rated in either of the two highest classifications by at least two nationally recognized rating agencies.

NOTES TO THE BASIC FINANCIAL STATEMENTS FOR THE FISCAL YEAR ENDED JUNE 30, 2013

NOTE 4 - DEPOSITS AND INVESTMENTS - (Continued)

Protection of the District's deposits is provided by the Federal Deposit Insurance Corporation (FDIC), by eligible securities pledged by the financial institution as security for repayment, by surety company bonds deposited with the Treasurer by the financial institution or by a single collateral pool established by the financial institution to secure the repayment of all public monies deposited with the institution.

Investments in stripped principal or interest obligations, reverse repurchase agreements and derivatives are prohibited. The issuance of taxable notes for the purpose of arbitrage, the use of leverage and short selling are also prohibited. An investment must mature within five years from the date of purchase unless matched to a specific obligation or debt of the District, and must be purchased with the expectation that it will be held to maturity. Investments may only be made through specified dealers and institutions. Payment for investments may be made only upon delivery of the securities representing the investments to the Treasurer or, if the securities are not represented by a certificate, upon receipt of confirmation of transfer from the custodian.

A. Deposits with Financial Institutions

At June 30, 2013, the carrying amount of all District deposits was \$3,221,010. Based on the criteria described in GASB Statement No. 40, "Deposits and Investment Risk Disclosures", as of June 30, 2013, \$3,064,768 of the District's bank balance of \$3,314,768 was exposed to custodial risk as discussed below, while \$250,000 was covered by the FDIC.

Custodial credit risk is the risk that, in the event of bank failure, the District's deposits may not be returned. All deposits are collateralized with eligible securities in amounts equal to at least 105% of the carrying value of the deposits. Such collateral, as permitted by the Ohio Revised Code, is held in single financial institution collateral pools at Federal Reserve Banks, or at member banks of the federal reserve system, in the name of the respective depository bank and pledged as a pool of collateral against all of the public deposits it holds or as specific collateral held at the Federal Reserve Bank in the name of the District. The District has no deposit policy for custodial credit risk beyond the requirements of State statute. Although the securities were held by the pledging institutions' trust department and all statutory requirements for the deposit of money had been followed, noncompliance with federal requirements could potentially subject the District to a successful claim by the FDIC.

B. Investments

As of June 30, 2013, the District had the following investments and maturities:

			Investment Maturities								
Investment type	F.	air Value	6 1	months or less		7 to 12 months		13 to 18 months	19 to 24 months		Greater Than 24 months
Government mutual funds STAR Ohio Negotiable CD's	\$	777,674 7,986 950,258	\$	777,674 7,986	\$	- - 450,996	\$	- - -	\$	- -	\$ - 499,262
Total	\$	1,735,918	\$	785,660	\$	450,996	\$	_	\$	_	\$ 499,262

NOTES TO THE BASIC FINANCIAL STATEMENTS FOR THE FISCAL YEAR ENDED JUNE 30, 2013

NOTE 4 - DEPOSITS AND INVESTMENTS - (Continued)

Interest Rate Risk: As a means of limiting its exposure to fair value losses arising from rising interest rates and according to State law, the District's investment policy limits investment portfolio maturities to five years or less.

Credit Risk: The District's Government mutual funds carry a rating of AAA by Moody's and a rating of A-+ by Standard and Poor's. STAR Ohio carries a rating of AAAm by Standard and Poor's. Ohio law requires that STAR Ohio maintain the highest rating provided by at least one nationally recognized standard service rating. The District's investment policy does not specifically address credit risk beyond requiring the District to only invest in securities authorized by State statute.

Custodial Credit Risk: For an investment, custodial credit risk is the risk that, in the event of the failure of the counterparty, the District will not be able to recover the value of its investments or collateral securities that are in the possession of an outside party. The District's investment policy does not specifically address custodial credit risk beyond the adherence to all relevant sections of the Ohio Revised Code.

Concentration of Credit Risk: The District places no limit on the amount that may be invested in any one issuer. The following table includes the percentage of each investment type held by the District at June 30, 2013:

<u>Investment type</u>	Fair Value	% of Total
Government mutual funds	\$ 777,674	44.80
STAR Ohio	7,986	0.46
Negotiable CD's	950,258	54.74
Total	\$ 1,735,918	100.00

C. Reconciliation of Cash and Investments to the Statement of Net Position

The following is a reconciliation of cash and investments as reported in the note above to cash and investments as reported on the statement of net position as of June 30, 2013:

Cash and investments per note		
Carrying amount of deposits	\$	3,221,010
Investments	_	1,735,918
Total	\$	4,956,928
Cash and investments per statement of net position	<u>on</u>	
Governmental activities	\$	4,914,050
Private-purpose trust fund		5,498
Agency fund		37,380
Total	\$	4,956,928

NOTES TO THE BASIC FINANCIAL STATEMENTS FOR THE FISCAL YEAR ENDED JUNE 30, 2013

NOTE 5 - INTERFUND TRANSACTIONS

Interfund loans receivable/payable consisted of the following at June 30, 2013, as reported on the fund financial statements:

Receivable fundPayable fundAmountGeneral fundNonmajor governmental fund\$ 53,957

The primary purpose of the interfund balances is to cover the costs in specific funds where revenues were not received by June 30. The interfund balances will be repaid once the anticipated revenues are received.

Interfund balances between governmental funds are eliminated on the government-wide financial statements.

NOTE 6 - PROPERTY TAXES

Property taxes are levied and assessed on a calendar year basis while the District fiscal year runs from July through June. First half tax collections are received by the District in the second half of the fiscal year. Second half tax distributions occur in the first half of the following fiscal year.

Property taxes include amounts levied against all real property and public utility property. Real property tax revenues received in calendar year 2013 represent the collection of calendar year 2012 taxes. Real property taxes received in calendar year 2013 were levied after April 1, 2012, on the assessed values as of January 1, 2012, the lien date. Assessed values for real property taxes are established by State statute at 35 percent of appraised market value. Real property taxes are payable annually or semiannually. If paid annually, payment is due December 31; if paid semiannually, the first payment is due December 31, with the remainder payable by June 20. Under certain circumstances, State statute permits alternate payment dates to be established. Public utility property tax revenues received in calendar year 2013 represent the collection of calendar year 2012 taxes. Public utility real and personal property taxes received in calendar year 2013 became a lien on December 31, 2011, were levied after April 1, 2012, and are collected with real property taxes. Public utility real property is assessed at 35 percent of true value; public utility tangible personal property is currently assessed at varying percentages of true value.

The District receives property taxes from Trumbull County. The County Auditor periodically advances to the District its portion of the taxes collected. Second-half real property tax payments collected by the County by June 30, 2013, are available to finance fiscal year 2013 operations. The amount available as an advance at June 30, 2013 was \$18,912 in the general fund, \$4,147 in the debt service fund, \$1,577 in the permanent improvement fund and \$349 in the classroom facilities maintenance fund (a nonmajor governmental fund). This amount is recorded as revenue. The amount available for advance at June 30, 2012 was \$17,736 in the general fund, \$3,998 in the debt service fund, \$1,330 in the permanent improvement fund and \$304 in the classroom facilities maintenance fund (a nonmajor governmental fund). The amount of second-half real property taxes available for advance at fiscal year-end can vary based on the date the tax bills are sent.

Accrued property taxes receivable includes real property, public utility property and delinquent tangible personal property taxes which are measurable as of June 30, 2013 and for which there is an enforceable legal claim. Although total property tax collections for the next fiscal year are measurable, only the amount of real property taxes available as an advance at June 30 was levied to finance current fiscal year operations and is reported as revenue at fiscal year end. The portion of the receivable not levied to finance current fiscal year operations is offset by a credit to deferred inflows.

NOTES TO THE BASIC FINANCIAL STATEMENTS FOR THE FISCAL YEAR ENDED JUNE 30, 2013

NOTE 6 - PROPERTY TAXES - (Continued)

On the accrual basis of accounting, collectible delinquent property taxes have been recorded as a receivable and revenue, while on a modified accrual basis of accounting the revenue has been reported as a deferred inflow.

The assessed values upon which the fiscal year 2013 taxes were collected are:

		2012 Secon Half Collect		2013 First Half Collections			
	_	Amount	Percent	Amount	Percent		
Agricultural/residential							
and other real estate	\$	103,905,730	93.64	\$ 103,229,620	93.06		
Public utility personal	_	7,057,470	6.36	7,703,010	6.94		
Total	\$	110,963,200	100.00	\$ 110,932,630	100.00		
Tax rate per \$1,000 of assessed valuation for:							
Operations		\$47.80		\$47.80			
Debt service		5.75		5.25			
Permanent improvements		3.00		3.00			

NOTE 7 - RECEIVABLES

Receivables at June 30, 2013 consisted of taxes, accounts (billings for user charged services and student fees), intergovernmental grants and accrued interest. All receivables are considered collectible in full due to the ability to foreclose for the nonpayment of taxes, the stable condition of State programs and the current year guarantee of federal funds. A summary of the principal items of receivables reported on the statement of net position follows:

Governmental activities:

Taxes	\$ 4,883,735
Accounts	96
Intergovernmental	135,240
Accrued interest	464
Total	\$ 5,019,535

Receivables have been disaggregated on the face of the basic financial statements. All receivables are expected to be collected in the subsequent year.

NOTES TO THE BASIC FINANCIAL STATEMENTS FOR THE FISCAL YEAR ENDED JUNE 30, 2013

NOTE 8 - CAPITAL ASSETS

Capital asset activity for the fiscal year ended June 30, 2013, was as follows:

	Balance 06/30/12	Additions	<u>Deductions</u>	Balance 06/30/13
Governmental activities:				
Capital assets, not being depreciated:				
Land	\$ 257,591	\$ -	\$ -	\$ 257,591
Total capital assets, not being depreciated	257,591			257,591
Capital assets, being depreciated:				
Land improvements	3,034,399	-	-	3,034,399
Buildings and improvements	24,849,595	-	-	24,849,595
Furniture and equipment	1,267,630	35,930	(16,467)	1,287,093
Infrastructure	11,300	-	-	11,300
Vehicles	1,029,851	<u>-</u>	(51,547)	978,304
Total capital assets, being depreciated	30,192,775	35,930	(68,014)	30,160,691
Less: accumulated depreciation:				
Land improvements	(1,015,881)	(149,520)	-	(1,165,401)
Buildings and improvements	(5,863,393)	(764,713)	-	(6,628,106)
Furniture and equipment	(568,013)	(71,654)	16,467	(623,200)
Infrastructure	(301)	(226)	-	(527)
Vehicles	(782,985)	(44,692)	51,547	(776,130)
Total accumulated depreciation	(8,230,573)	(1,030,805)	68,014	(9,193,364)
Governmental activities capital assets, net	\$ 22,219,793	\$ (994,875)	\$ -	\$ 21,224,918

Depreciation expense was charged to governmental functions as follows:

<u>Instruction</u> :	
Regular	\$ 508,138
Special	54,780
Vocational	1,200
Support services:	
Pupil	44,743
Instructional staff	80,758
Administration	64,332
Fiscal	35,335
Operations and maintenance	41,793
Pupil transportation	41,958
Extracurricular activities	148,746
Food service operations	 9,022
Total depreciation expense	\$ 1,030,805

NOTES TO THE BASIC FINANCIAL STATEMENTS FOR THE FISCAL YEAR ENDED JUNE 30, 2013

NOTE 9 - LONG-TERM OBLIGATIONS

A. During fiscal year 2013, the following activity occurred in governmental activities long-term obligations:

Governmental activities: General obligation bonds: Series 2002, improvement bonds	Οι	Balance utstanding 06/30/12	<u>A</u>	<u>dditions</u>	<u>R</u>	eductions	Balance Outstanding 06/30/13	Amounts Due in One Year
Current interest bonds								
2.0% - 5.0%, 12/01/24 maturity	\$	385,000	\$	-	\$	(385,000)	\$ -	\$ -
Capital appreciation bonds 10.548% (average effective)								
06/01/15 and 06/01/16 maturity		213,994		_		-	213,994	-
Accreted interest		369,282		61,518		-	430,800	=
Series 2011, refunding bonds Current interest bonds 1.0% - 3.0%, 12/01/24 maturity Capital appreciation bonds 34.62%, 12/01/18 maturity Accreted interest		5,000,000 49,995 10,147		- 24,466		(75,000)	4,925,000 49,995 34,613	480,000
Total general obligation bonds payable		6,028,418		85,984		(460,000)	5,654,402	480,000
Other long-term obligations:								
OASBO lease-purchase agreement		1,752,000		-		(45,000)	1,707,000	47,000
Compensated absences		522,396		92,128		(60,606)	553,918	46,590
Total other long-term obligations		2,274,396		92,128		(105,606)	2,260,918	93,590
Total governmental activities	\$	8,302,814	\$	178,112	\$	(565,606)	7,915,320	\$ 573,590
Add: unamortized premium Total on statement of net position							418,348 \$ 8,333,668	

<u>Compensated Absences</u>: Compensated absences will be paid from the fund from which the employees' salaries are paid, which is primarily the general fund.

<u>OASBO Lease Purchase Agreement:</u> During fiscal year 2005, the District entered into a lease-purchase agreement, in the amount of \$2,044,000, with the Ohio Association of School Business Officials' (OASBO) Expanded Asset Pooled Financing Program to finance the cost of new athletic and bus facilities. The annual payments are made from the general fund. At June 30, 2013, the District had outstanding borrowings of \$1,707,000.

Capital assets consisting of buildings have been recorded in the amount of \$2,271,836. A corresponding liability is recorded on the statement of net position. Accumulated depreciation as of June 30, 2013 was \$715,629, leaving a current book value of \$1,556,207.

NOTES TO THE BASIC FINANCIAL STATEMENTS FOR THE FISCAL YEAR ENDED JUNE 30, 2013

NOTE 9 - LONG-TERM OBLIGATIONS - (Continued)

The following is a summary of the future debt service requirements to maturity for the lease purchase agreement:

Fiscal <u>Year Ended</u>	<u>Pr</u>	incipal		Interest		Total
2014	\$	47,000	\$	92,660	\$	139,660
2015	•	49,000	•	90,164	•	139,164
2016		52,000		87,291		139,291
2017		54,000		84,275		138,275
2018		57,000		81,117		138,117
2019 - 2023		334,000		353,556		687,556
2024 - 2028		431,000		248,944		679,944
2029 - 2033		554,000		114,467		668,467
2034		129,000		3,541		132,541
Total	\$ 1,	707,000	\$ 1	1,156,015	\$	2,863,015

General Obligation Bonds Series 2002: During fiscal year 2002, the District issued general obligation bonds to provide funds for the construction of one new combination building to house grades 3 thru 12; (abandon allowance) for demolishing and abating Leavitt and Vaughan elementaries and LaBrae High schools ("Construction Project"). These bonds are general obligations of the District for which the full faith and credit of the District is pledged for repayment. Accordingly, such unmatured obligations of the District are accounted for on the statement of Net Position. Payments of principal and interest relating to this bond are recorded as an expenditure in the debt service fund. The source of payment is derived from a current 5.4 mil bonded debt tax levy for the Construction Project.

The bond issue is comprised of both current interest bonds, par value \$8,695,000, and capital appreciation bonds, par value \$213,994. The accreted value at maturity for the capital appreciation bonds is \$870,000. Total accreted interest of \$430,800 has been included in the statement of net position at June 30, 2013. During 2013, the current interest bonds were paid in full.

The final maturity date is December 1, 2016.

NOTES TO THE BASIC FINANCIAL STATEMENTS FOR THE FISCAL YEAR ENDED JUNE 30, 2013

NOTE 9 - LONG-TERM OBLIGATIONS - (Continued)

The following is a summary of the future debt service requirements to maturity for the general obligation bonds:

	Series 2002						
Fiscal	Capital Appreciation Bonds						
Year Ended	Principal	Principal Interest					
2014	\$ -	\$ -	\$ -				
2015	-	-	-				
2016	112,369	322,631	435,000				
2017	101,625	333,375	435,000				
Total	\$ 213,994	\$ 656,006	\$ 870,000				

Refunding Bonds, Series 2011

On November 16, 2011, the District issued general obligation refunding bonds (Series 2011, refunding bonds). These bonds refunded the \$5,050,000 callable portion of the Series 2002 issue. These bonds are general obligations of the District, for which its full faith and credit is pledged for repayment. On the fund financial statements, payments of principal and interest relating to these bonds are recorded as expenditures in the debt service fund. On the government-wide financial statements, principal payments reduce the liability reported on the statement of net position. The source of payment is derived from a current 5.4 mil bonded debt tax levy. The balance of the refunded current interest bonds at June 30, 2013 is \$5,050,000.

This issue is comprised of current interest bonds, present value \$5,000,000 at June 30, 2012, and capital appreciation bonds, par value \$49,995. The capital appreciation bonds mature December 1, 2018 (stated interest 34.62%) at a redemption price equal to 100% of the principal, plus accrued interest to the redemption date. The accreted value at maturity for the capital appreciation bonds is \$552,960. Total accreted interest of \$34,613 has been included on the statement of net position at June 30, 2013.

Interest payments on the current interest bonds are due on June 1 and December 1 of each year. The final maturity stated in the issue is December 1, 2024.

The reacquisition price exceeded the net carrying amount of the old debt by \$361,804. This amount is being netted against the new debt and amortized over the remaining life of the refunded debt, which is equal to the life of the new debt issued. This advance refunding was undertaken to reduce total debt service payments over the next 13 years by \$631,644 and resulted in an economic gain of \$525,516.

NOTES TO THE BASIC FINANCIAL STATEMENTS FOR THE FISCAL YEAR ENDED JUNE 30, 2013

NOTE 9 - LONG-TERM OBLIGATIONS - (Continued)

The following is a summary of the future debt service requirements to maturity for the refunding bonds:

		Se	eries 2011					Se	eries 2011		
Fiscal Year	 Cu	rrent	Interest Bo	nds		_	Capita	ıl Aı	preciation	Bon	ds
Year Ended	 Principal		Interest	_	Total	P	Principal		Interest		Total
2014	\$ 480,000	\$	112,670	\$	592,670	\$	-	\$	-	\$	-
2015	485,000		103,020		588,020		-		-		-
2016	60,000		97,630		157,630		-		-		-
2017	65,000		96,505		161,505		-		-		-
2018	500,000		90,920		590,920		-		-		-
2019 - 2023	2,100,000		293,875		2,393,875		49,995		502,965		552,960
2024 - 2025	 1,235,000		38,215		1,273,215						
Total	\$ 4,925,000	\$	832,835	\$	5,757,835	\$	49,995	\$	502,965	\$	552,960

B. Legal Debt Margin

The Ohio Revised Code provides that voted net general obligation debt of the District shall never exceed 9% of the total assessed valuation of the District. The code further provides that unvoted indebtedness shall not exceed 1/10 of 1% of the property valuation of the District. The code additionally states that unvoted indebtedness related to energy conservation debt shall not exceed 9/10 of 1% of the property valuation of the District. The assessed valuation used in determining the District's legal debt margin has been modified by House Bill 530 which became effective March 30, 2006. In accordance with House Bill 530, the assessed valuation used in the District's legal debt margin calculation excluded tangible personal property used in business, telephone or telegraph property, interexchange telecommunications company property, and personal property owned or leased by a railroad company and used in railroad operations. The effects of these debt limitations at June 30, 2013, are a voted debt margin of \$5,654,361 (including available funds of \$859,413) and an unvoted debt margin of \$110,933.

NOTE 10 - COMPENSATED ABSENCES

The criteria for determining vacation and sick leave components are derived from negotiated agreements and State laws. The District accounts for compensated absence liability in accordance with GASB 16. The District has determined the vesting method of calculation to be the most appropriate method to compute the estimate.

<u>Vacation Leave</u> - Unused vacation, to a maximum of 5 days, shall be paid to any 12 month classified employee with the first pay in July with the exception of the Superintendent and Treasurer. The District has determined that available vacation leave is subject to accrual based upon the vacation leave balances at June 30.

NOTES TO THE BASIC FINANCIAL STATEMENTS FOR THE FISCAL YEAR ENDED JUNE 30, 2013

NOTE 10 - COMPENSATED ABSENCES - (Continued)

The Superintendent and Treasurer shall be paid a salary based on 260 and 224 working days, respectively. If it becomes necessary for the Treasurer to work more days, will be compensated based at a per diem rate for each additional day worked, not to exceed 15 days. The Superintendent shall be paid up to a maximum of 5 days of unused vacation.

Only administrative and support personnel who are under a full year contract (260 days) are eligible for vacation time.

Classified employees earn 10 to 25 days of vacation per year, depending upon length of service. Accumulated, unused vacation time is paid to classified employees and administrators upon termination of employment. Classified, 12-month employees can be paid for one week of vacation if unused at June 30.

The classified personnel accumulate vacation based on the following schedule:

Years of Service	<u>Vacation Days</u>
1 - 7	10
8 - 14	15
15 - 21	20
22 - beyond	25

<u>Sick Leave</u> - Each employee earns sick leave at a rate of one and one-fourth days per month. Sick leave shall accumulate during active employment on a continuous year-to-year basis. Maximum sick leave accumulation is 480 days for classified employees and 510 days for certified employees.

<u>Severance Pay</u> - Based upon District negotiated agreements an employee upon retirement from active service is eligible to receive a portion of their sick leave. Based upon past historical trends, it has been determined that an employee with 15 or more years of vested service will be eligible for severance pay (any age) or employee over 60 with seven or more years of service (vested). An analysis of all employees has been made to determine those with 15 or more years of service or 60 or older. Severance pay shall be a one-time lump sum payment under either of the following provisions: (1) the employee retires from the school system. To receive additional benefits as calculated below, the employee must have been employed by the District for 7 or more years; or (2) the employee resigns with 15 or more years of service to the District. Severance for both certified and classified employees is as follows: 25% of accumulated days, up to a maximum of 100 days.

NOTES TO THE BASIC FINANCIAL STATEMENTS FOR THE FISCAL YEAR ENDED JUNE 30, 2013

NOTE 11 - RISK MANAGEMENT

A. Property and Liability

The District is exposed to various risks of loss related to torts; theft of, damage to, and destruction of assets; errors and omissions; injuries to employees; and natural disasters. During fiscal year 2013, the District has contracted for the following coverage through The Netherlands Insurance Company:

Coverage	<u>Coverage</u>
General liability:	
Each occurrence	\$ 1,000,000
General aggregate	2,000,000
Products	2,000,000
Medical expenses	15,000
Personal & advertising injury	1,000,000
Damages to rented premises, per occurrence	300,000
Automobile liability - each accident	1,000,000
Employee benefits liability:	
Each employee	1,000,000
Aggregate	3,000,000
School leader's error and omission liability:	
Each loss/aggregate	1,000,000
Sexual misconduct liability:	
Each loss/aggregate	1,000,000
F 1 / 1117	
Employers stop gap liability:	1 000 000
Each accident/disease/employee	1,000,000
Aggregate	2,000,000
Commercial property coverage	40,794,718
1 1 5	, ,

Settled claims have not exceeded commercial coverage in any of the past three years. There was no significant reduction in coverage from the prior fiscal year.

NOTES TO THE BASIC FINANCIAL STATEMENTS FOR THE FISCAL YEAR ENDED JUNE 30, 2013

NOTE 11 - RISK MANAGEMENT - (Continued)

B. Workers' Compensation

For fiscal year 2013, the District participated in the OASBO/CompManagement, Inc. Workers' Compensation Group Rating Program (GRP), an insurance purchasing pool. The intent of the GRP is to achieve the benefit of a reduced premium for the District by virtue of its grouping and representation with other participants in the GRP. The workers' compensation experience of the participating school districts is tiered into groups based upon past workers' compensation experience. Within each tiered group, a common premium rate is applied to all school districts within that group. Each participant pays its workers' compensation premium to the state based on the rate for the GRP rather than its individual rate. Total savings are then calculated and each participant's individual performance is compared to the overall savings percentage of their tiered group. Participation in the GRP is limited to school districts that can meet the GRP's selection criteria. The firm of CompManagement, Inc. provides administrative, cost control and actuarial services to the GRP.

C. Shared Risk Pool

The District participates in the Trumbull County Schools Employee Insurance Benefit Consortium. This is a shared risk pool comprised of 16 Trumbull County school districts. The Consortium is governed by an assembly which consists on one representative from each participating school district (usually the Superintendent or designee). The assembly elects officers for one-year terms to service as the Board of Directors. The assembly exercises control over the operation of the Consortium. Consortium revenues are generated from charges for services.

NOTE 12 - PENSION PLANS

A. School Employees Retirement System

Plan Description - The District contributes to the School Employees Retirement System (SERS), a cost-sharing, multiple-employer defined benefit pension plan. SERS provides retirement, disability, survivor benefits, annual cost-of-living adjustments, and death benefits to plan members and beneficiaries. Authority to establish and amend benefits is provided by Chapter 3309 of the Ohio Revised Code. SERS issues a publicly available, stand-alone financial report that includes financial statements and required supplementary information. That report may be obtained by writing to the School Employees Retirement System, 300 East Broad Street, Suite 100, Columbus, Ohio 43215-3746. It is also posted on the SERS' Ohio website, www.ohsers.org, under "Employers/Audit Resources".

Funding Policy - Plan members are required to contribute 10 percent of their annual covered salary and the District is required to contribute at an actuarially determined rate. The current District rate is 14 percent of annual covered payroll. A portion of the District's contribution is used to fund pension obligations with the remainder being used to fund health care benefits. For fiscal year 2013, 13.05 percent and 0.05 percent of annual covered salary was the portion used to fund pension obligations and death benefits, respectively. The contribution requirements of plan members and employers are established and may be amended by the SERS' Retirement Board up to a statutory maximum amount of 10 percent for plan members and 14 percent for employers. Chapter 3309 of the Ohio Revised Code provides statutory authority for member and employer contributions. The District's required contributions for pension obligations and death benefits to SERS for the fiscal years ended June 30, 2013, 2012 and 2011 were \$173,000, \$167,965 and \$161,797, respectively; 75.55 percent has been contributed for fiscal year 2013 and 100 percent for fiscal years 2012 and 2011.

NOTES TO THE BASIC FINANCIAL STATEMENTS FOR THE FISCAL YEAR ENDED JUNE 30, 2013

NOTE 12 - PENSION PLANS - (Continued)

B. State Teachers Retirement System of Ohio

Plan Description - The District participates in the State Teachers Retirement System of Ohio (STRS Ohio), a cost-sharing, multiple-employer public employee retirement plan. STRS Ohio provides retirement and disability benefits to members and death and survivor benefits to beneficiaries. STRS Ohio issues a stand-alone financial report that may be obtained by writing to STRS Ohio, 275 E. Broad St., Columbus, OH 43215-3771, by calling (888) 227-7877, or by visiting the STRS Ohio website at www.strsoh.org, under "Publications".

New members have a choice of three retirement plans, a Defined Benefit (DB) Plan, a Defined Contribution (DC) Plan and a Combined Plan. The DB plan offers an annual retirement allowance based on final average salary times a percentage that varies based on years of service, or an allowance based on a member's lifetime contributions and earned interest matched by STRS Ohio funds divided by an actuarially determined annuity factor. The DC Plan allows members to place all their member contributions and employer contributions equal to 10.5 percent of earned compensation into an investment account. Investment decisions are made by the member. A member is eligible to receive a retirement benefit at age 50 and termination of employment. The member may elect to receive a lifetime monthly annuity or a lump sum withdrawal. The Combined Plan offers features of both the DC Plan and the DB Plan. In the Combined Plan, member contributions are invested by the member, and employer contributions are used to fund the defined benefit payment at a reduced level from the regular DB Plan. The DB portion of the Combined Plan payment is payable to a member on or after age 60; the DC portion of the account may be taken as a lump sum or converted to a lifetime monthly annuity at age 50. Benefits are established by Chapter 3307 of the Ohio Revised Code.

A DB or Combined Plan member with five or more years credited service who becomes disabled may qualify for a disability benefit. Eligible spouses and dependents of these active members who die before retirement may qualify for survivor benefits. Members in the DC Plan who become disabled are entitled only to their account balance. If a member of the DC Plan dies before retirement benefits begin, the member's designated beneficiary is entitled to receive the member's account balance.

Funding Policy - For fiscal year 2013, plan members were required to contribute 10 percent of their annual covered salaries. The District was required to contribute 14 percent; 13 percent was the portion used to fund pension obligations. Contribution rates are established by the State Teachers Retirement Board, upon recommendations of its consulting actuary, not to exceed statutory maximum rates of 10 percent for members and 14 percent for employers. Chapter 3307 of the Ohio Revised Code provides statutory authority for member and employer contributions.

The District's required contributions for pension obligations to STRS Ohio for the fiscal years ended June 30, 2013, 2012 and 2011 were \$787,379, \$774,085 and \$796,377, respectively; 83.97 percent has been contributed for fiscal year 2013 and 100 percent for fiscal years 2012 and 2011.

C. Social Security System

Effective July 1, 1991, all employees not otherwise covered by the SERS/STRS Ohio have an option to choose Social Security or the SERS/STRS Ohio. As of June 30, 2013, certain members of the Board of Education have elected Social Security. The District's liability is 6.2 percent of wages paid.

NOTES TO THE BASIC FINANCIAL STATEMENTS FOR THE FISCAL YEAR ENDED JUNE 30, 2013

NOTE 13 - POSTEMPLOYMENT BENEFITS

A. School Employees Retirement System

Plan Description - The District participates in two cost-sharing, multiple employer postemployment benefit plans administered by the School Employees Retirement System (SERS) for non-certificated retirees and their beneficiaries, a Health Care Plan and a Medicare Part B Plan. The Health Care Plan includes hospitalization and physicians' fees through several types of plans including HMO's, PPO's, Medicare Advantage, and traditional indemnity plans. A prescription drug program is also available to those who elect health coverage. SERS employs two third-party administrators and a pharmacy benefit manager to manage the self-insurance and prescription drug plans, respectively. The Medicare Part B Plan reimburses Medicare Part B premiums paid by eligible retirees and beneficiaries as set forth in Section 3309.69 of the Ohio Revised Code. Qualified benefit recipients who pay Medicare Part B premiums may apply for and receive a monthly reimbursement from SERS. The reimbursement amount is limited by statute to the lesser of the January 1, 1999 Medicare Part B premium or the current premium. The Medicare Part B monthly premium for calendar year 2012 (latest information available) was \$99.90 for most participants, but could be as high as \$319.70 per month depending on their income and the SERS' reimbursement to retirees was \$45.50. Benefit provisions and the obligations to contribute are established by the System based on authority granted by State statute. The financial reports of both Plans are included in the SERS Comprehensive Annual Financial Report which is available by contacting SERS at 300 East Broad St., Suite 100, Columbus, Ohio 43215-3746. It is also posted on the SERS' Ohio website, www.ohsers.org, under "Employers/Audit Resources".

Funding Policy - State statute permits SERS to fund the health care benefits through employer contributions. Each year, after the allocation for statutorily required benefits, the Retirement Board allocates the remainder of the employer contribution of 14 percent of covered payroll to the Health Care Fund. The Health Care Fund was established and is administered in accordance with Internal Revenue Code Section 105(e). For 2013, 0.16 percent of covered payroll was allocated to health care. An additional health care surcharge on employers is collected for employees earning less than an actuarially determined minimum compensation amount, pro-rated according to service credit earned. Statutes provide that no employer shall pay a health care surcharge greater than 2.0 percent of that employer's SERS-covered payroll; nor may SERS collect in aggregate more than 1.5 percent of the statewide SERS-covered payroll for the health care surcharge. For fiscal year 2013, the actuarially determined amount was \$20,525.

Active members do not contribute to the postemployment benefit plans. The Retirement Board establishes the rules for the premiums paid by the retirees for health care coverage for themselves and their dependents or for their surviving beneficiaries. Premiums vary depending on the plan selected, qualified years of service, Medicare eligibility and retirement status.

The District's contributions for health care (including surcharge) for the fiscal years ended June 30, 2013, 2012 and 2011 were \$28,116, \$34,611 and \$46,444, respectively; 75.55 percent has been contributed for fiscal year 2013 and 100 percent for fiscal years 2012 and 2011.

The Retirement Board, acting with advice of the actuary, allocates a portion of the employer contribution to the Medicare B Fund. For fiscal year 2013, this actuarially required allocation was 0.74 percent of covered payroll. The District's contributions for Medicare Part B for the fiscal years ended June 30, 2013, 2012, and 2011 were \$9,773, \$9,919 and \$10,412, respectively; 75.55 percent has been contributed for fiscal year 2013 and 100 percent for fiscal years 2012 and 2011.

NOTES TO THE BASIC FINANCIAL STATEMENTS FOR THE FISCAL YEAR ENDED JUNE 30, 2013

NOTE 13 - POSTEMPLOYMENT BENEFITS - (Continued)

B. State Teachers Retirement System of Ohio

Plan Description - The District contributes to the cost sharing, multiple employer defined benefit Health Plan (the "Plan") administered by the State Teachers Retirement System of Ohio (STRS Ohio) for eligible retirees who participated in the defined benefit or combined pension plans offered by STRS Ohio. Benefits include hospitalization, physicians' fees, prescription drugs and reimbursement of monthly Medicare Part B premiums. The Plan is included in the report of STRS Ohio which may be obtained by visiting www.strsoh.org, under "Publications" or by calling (888) 227-7877.

Funding Policy - Ohio law authorizes STRS Ohio to offer the Plan and gives the Retirement Board authority over how much, if any, of the health care costs will be absorbed by STRS Ohio. Active employee members do not contribute to the Plan. All benefit recipients pay a monthly premium. Under Ohio law, funding for post-employment health care may be deducted from employer contributions. For 2013, STRS Ohio allocated employer contributions equal to 1 percent of covered payroll to the Health Care Stabilization Fund. The District's contributions for health care for the fiscal years ended June 30, 2013, 2012 and 2011 were \$60,568, \$59,545 and \$61,260, respectively; 83.97 percent has been contributed for fiscal year 2013 and 100 percent for fiscal years 2012 and 2011.

NOTE 14 - BUDGETARY BASIS OF ACCOUNTING

While reporting financial position, results of operations, and changes in fund balance on the basis of generally accepted accounting principles (GAAP), the budgetary basis as provided by law is based upon accounting for certain transactions on a basis of cash receipts and disbursements.

The statement of revenue, expenditures and changes in fund balance - budget and actual (non-GAAP budgetary basis) presented for the general fund is presented on the budgetary basis to provide a meaningful comparison of actual results with the budget. The major differences between the budget basis and the GAAP basis are that:

- (a) Revenues and other financing sources are recorded when received in cash (budget basis) as opposed to when susceptible to accrual (GAAP basis);
- (b) Expenditures and other financing uses are recorded when paid in cash (budget basis) as opposed to when the liability is incurred (GAAP basis);
- (c) In order to determine compliance with Ohio law, and to reserve that portion of the applicable appropriation, total outstanding encumbrances (budget basis) are recorded as the equivalent of an expenditure, as opposed to assigned or committed fund balance for that portion of outstanding encumbrances not already recognized as an account payable (GAAP basis);
- (d) Advances-in and advances-out are operating transactions (budget basis) as opposed to balance sheet transactions (GAAP basis); and,
- (e) Some funds are included in the general fund (GAAP basis), but have separate legally adopted budgets (budget basis).

NOTES TO THE BASIC FINANCIAL STATEMENTS FOR THE FISCAL YEAR ENDED JUNE 30, 2013

NOTE 14 - BUDGETARY BASIS OF ACCOUNTING - (Continued)

The adjustments necessary to convert the results of operations for the year on the budget basis to the GAAP basis for the general fund is as follows:

Net Change in Fund Balance

	General fund
Budget basis	\$ (773,783)
Net adjustment for revenue accruals	1,940
Net adjustment for expenditure accruals	77,356
Net adjustment for other sources/uses	(18,558)
Funds budgeted elsewhere	4,540
Adjustment for encumbrances	9,613
GAAP basis	\$ (698,892)

Certain funds that are legally budgeted in separate special revenue funds are considered part of the general fund on a GAAP basis. This includes the special rotary fund, the uniform school supplies fund and the public school support fund.

NOTE 15 - CONTINGENCIES

A. Grants

The District receives significant financial assistance from numerous federal, State and local agencies in the form of grants. The disbursement of funds received under these programs generally requires compliance with terms and conditions specified in the grant agreements and are subject to audit by the grantor agencies. Any disallowed claims resulting from such audits could become a liability of the District. However, in the opinion of management, any such disallowed claims will not have a material effect on the financial position of the District.

B. Litigation

The District is involved in no material litigation as either plaintiff or defendant.

NOTES TO THE BASIC FINANCIAL STATEMENTS FOR THE FISCAL YEAR ENDED JUNE 30, 2013

NOTE 16 - SET-ASIDES

The District is required by State law to annually set-aside certain general fund revenue amounts, as defined by statutory formula, for the acquisition and construction of capital improvements. Amounts not spent by the end of the fiscal year or offset by similarly restricted resources received during the year must be held in cash at fiscal year-end. This amount must be carried forward to be used for the same purpose in future years. Expenditures exceeding the set-aside requirement may not be carried forward to the next fiscal year.

The following cash-basis information describes the change in the fiscal year-end set-aside amount for capital improvements. Disclosure of this information is required by State statute.

	_	Capital rovements
Set-aside balance June 30, 2012	\$	-
Current year set-aside requirement		259,825
Contributions in excess of the current fiscal year set-aside requirement		-
Current year qualifying expenditures		-
Excess qualified expenditures from prior years		-
Current year offsets		(177,491)
Waiver granted by ODE		-
Prior year offset from bond proceeds		(82,334)
Total	\$	
Balance carried forward to fiscal year 2014	\$	
Set-aside balance June 30, 2013	\$	

During a prior fiscal year, the District issued \$8,909,000 in capital related school improvement bonds. These proceeds may be used to reduce the capital improvements set-aside amount to below zero for future years. The amount presented for prior year offset from bond proceeds is limited to an amount needed to reduce the capital improvements set-aside balance to \$0. The District is responsible for tracking the amount of bond proceeds that may be used as an offset in future periods, which was \$7,793,951 at June 30, 2013.

NOTE 17 - COMMITMENTS

The District utilizes encumbrance accounting as part of its budgetary controls. Encumbrances outstanding at year-end are reservations of fund balance for subsequent-year expenditures and may be reported as part of restricted, committed, or assigned classifications of fund balance. At year end, the District's commitments for encumbrances in the governmental funds were as follows:

	Ye	ar-End
<u>Fund</u>	Encu	mbrances
Other governmental	\$	2,227

This page intentionally left blank.

FEDERAL AWARDS RECEIPTS AND EXPENDITURES SCHEDULE FOR THE YEAR ENDED JUNE 30, 2013

FEDERAL GRANTOR Pass Through Grantor	Grant	Federal CFDA		
Program Title	Year	Number	Receipts	Expenditures
U.S. DEPARTMENT OF AGRICULTURE				
Passed Through Ohio Department of Education:				
Child Nutrition Cluster: School Breakfast Program	2042/2042	10.553	£440.000	¢442.200
National School Lunch Program	2012/2013 2012/2013	10.555	\$112,398 337.642	\$112,398 337,642
Non-Cash Assistance:	2012/2013	10.555	337,042	337,042
National School Lunch Program	2012/2013	10.555	51,082	46,794
Sub-Total U.S. Department of Agriculture - Nutrition Cluster			501,122	496,834
Team Nutrition	2012/2013	10.574	1,500	1,500
National Summer/Snack Program	2012/2013	10.558	39,038	39,038
Nutrition Equipment Grant	2012/2013	10.560	1,500	1,500
Total U.S. Department of Agriculture		:	543,160	538,872
U.S. DEPARTMENT OF EDUCATION Passed Through Ohio Department of Education:				
Title I Grants to Local Educational Agencies	2012	84.010	50,000	106,612
Total Title I Part A Grants to Local Educational Agencies Cluster	2013	84.010	436,797 486,797	421,782 528,394
Special Education Cluster:				
Special Education Grants to States	2012	84.027	15,000	38,865
	2013	84.027	293,353	282,551
Total Special Education Grants to States - Special Education Cluster			308,353	321,416
Improving Teacher Quality State Grants	2013	84.367	91,273	76,913
Race to the Top (ARRA)	2013	84.395	1,750	1,750
Total U.S. Department of Education			888,173	928,473
			04 404 000	04 407 045
Totals:			\$1,431,333	\$1,467,345

The accompanying notes are an integral part of this schedule.

NOTES TO THE FEDERAL AWARDS RECEIPTS AND EXPENDITURES SCHEDULE FISCAL YEAR ENDED JUNE 30, 2013

NOTE A - SIGNIFICANT ACCOUNTING POLICIES

The accompanying Federal Awards Expenditures Schedule (the Schedule) reports the LaBrae Local School District's (the District's) federal award programs' receipts and expenditures. The schedule has been prepared on the cash basis of accounting.

NOTE B - CHILD NUTRITION CLUSTER

The District commingles cash receipts from the U.S. Department of Agriculture with similar State grants. When reporting expenditures on this Schedule, the District assumes it expends federal monies first.

NOTE C - FOOD DONATION PROGRAM

The District reports commodities consumed on the Schedule at the entitlement value. The District allocated donated food commodities to the respective program that benefitted from the use of those donated food commodities.

INDEPENDENT AUDITOR'S REPORT ON INTERNAL CONTROL OVER FINANCIAL REPORTING AND ON COMPLIANCE AND OTHER MATTERS REQUIRED BY GOVERNMENT AUDITING STANDARDS

LaBrae Local School District Trumbull County 1001 North Leavitt Road Leavittsburg, Ohio 44430

To the Board of Education:

We have audited, in accordance with auditing standards generally accepted in the United States and the Comptroller General of the United States' *Government Auditing Standards*, the financial statements of the governmental activities, each major fund, and the aggregate remaining fund information of LaBrae Local School District, Trumbull County, (the District) as of and for the year ended June 30, 2013, and the related notes to the financial statements, which collectively comprise the Distrit's basic financial statements and have issued our report thereon dated November 4, 2013, wherein we noted the District has adopted Governmental Accounting Standards Board Statement No's. 63 and 65.

Internal Control Over Financial Reporting

As part of our financial statement audit, we considered the District's internal control over financial reporting (internal control) to determine the audit procedures appropriate in the circumstances to the extent necessary to support our opinion on the financial statements, but not to the extent necessary to opine on the effectiveness of the District's internal control. Accordingly, we have not opined on it.

A deficiency in internal control exists when the design or operation of a control does not allow management or employees, when performing their assigned functions, to prevent, or detect and timely correct misstatements. A material weakness is a deficiency, or combination of internal control deficiencies resulting in a reasonable possibility that internal control will not prevent or detect and timely correct a material misstatement of the District's financial statements. A significant deficiency is a deficiency, or a combination of deficiencies, in internal control that is less severe than a material weakness, yet important enough to merit attention by those charged with governance.

Our consideration of internal control was for the limited purpose described in the first paragraph of this section and was not designed to identify all internal control deficiencies that might be material weaknesses or significant deficiencies. Given these limitations, we did not identify any deficiencies in internal control that we consider material weaknesses. However, unidentified material weaknesses may exist.

101 Central Plaza South, 700 Chase Tower, Canton, Ohio 44702-1509
Phone: 330-438-0617 or 800-443-9272 Fax: 330-471-0001

www.ohioauditor.gov

LaBrae Local School District
Trumbull County
Independent Auditor's Report on Internal Control Over
Financial Reporting and on Compliance and Other Matters
Required by Government Auditing Standards
Page 2

Compliance and Other Matters

As part of reasonably assuring whether the District's financial statements are free of material misstatement, we tested its compliance with certain provisions of laws, regulations, contracts, and grant agreements, noncompliance with which could directly and materially affect the determination of financial statement amounts. However, opining on compliance with those provisions was not an objective of our audit and accordingly, we do not express an opinion. The results of our tests disclosed no instances of noncompliance or other matters we must report under *Government Auditing Standards*.

Purpose of this Report

This report only describes the scope of our internal control and compliance testing and our testing results, and does not opine on the effectiveness of the District's internal control or on compliance. This report is an integral part of an audit performed under *Government Auditing Standards* in considering the District's internal control and compliance. Accordingly, this communication is not suitable for any other purpose.

Dave Yost Auditor of State

Columbus, Ohio

November 4, 2013

INDEPENDENT AUDITOR'S REPORT ON COMPLIANCE WITH REQUIREMENTS APPLICABLE TO EACH MAJOR FEDERAL PROGRAM AND ON INTERNAL CONTROL OVER COMPLIANCE REQUIRED BY OMB CIRCULAR A-133

LaBrae Local School District Trumbull County 1001 North Leavitt Road Leavittsburg, Ohio 44430

To the Board of Education:

Report on Compliance for Each Major Federal Program

We have audited the LaBrae Local School District's (the District) compliance with the applicable requirements described in the U.S. Office of Management and Budget (OMB) *Circular A-133, Compliance Supplement* that could directly and materially affect the LaBrae Local School District's major federal program for the year ended June 30, 2013. The *Summary of Audit Results* in the accompanying schedule of findings identifies the District's major federal program.

Management's Responsibility

The District's Management is responsible for complying with the requirements of laws, regulations, contracts, and grants applicable to its federal program.

Auditor's Responsibility

Our responsibility is to opine on the District's compliance for each of the District's major federal programs based on our audit of the applicable compliance requirements referred to above. Our compliance audit followed auditing standards generally accepted in the United States of America; the standards for financial audits included in the Comptroller General of the United States' *Government Auditing Standards*; and OMB Circular A-133, *Audits of States, Local Governments, and Non-Profit Organizations*. These standards and OMB Circular A-133 require us to plan and perform the audit to reasonably assure whether noncompliance with the applicable compliance requirements referred to above that could directly and materially affect a major federal program occurred. An audit includes examining, on a test basis, evidence about the District's compliance with those requirements and performing such other procedures as we considered necessary in the circumstances.

We believe our audit provides a reasonable basis for our compliance opinion on the District's major program. However, our audit does not provide a legal determination of the District's compliance.

Opinion on the Major Federal Program

In our opinion, the LaBrae Local School District complied, in all material respects with the compliance requirements referred to above that could directly and materially affect its major federal program for the year ended June 30, 2013.

LaBrae Local School District
Trumbull County
Independent Auditor's Report on Compliance with Requirements
Applicable to Each Major Federal Program and on Internal Control
Over Compliance Required by OMB Circular A-133
Page 2

Report on Internal Control Over Compliance

The District's management is responsible for establishing and maintaining effective internal control over compliance with the applicable compliance requirements referred to above. In planning and performing our compliance audit, we considered the District's internal control over compliance with the applicable requirements that could directly and materially affect a major federal program, to determine our auditing procedures appropriate for opining on each major federal program's compliance and to test and report on internal control over compliance in accordance with OMB Circular A-133, but not to the extent needed to opine on the effectiveness of internal control over compliance. Accordingly, we have not opined on the effectiveness of the District's internal control over compliance.

A deficiency in internal control over compliance exists when the design or operation of a control over compliance does not allow management or employees, when performing their assigned functions, to prevent, or to timely detect and correct, noncompliance with a federal program's applicable compliance requirement. A material weakness in internal control over compliance is a deficiency, or combination of deficiencies, in internal control over compliance, such that there is a reasonable possibility that material noncompliance with a federal program compliance requirement will not be prevented, or timely detected and corrected. A significant deficiency in internal control over compliance is a deficiency, or a combination of deficiencies, in internal control over compliance with federal program's applicable compliance requirement that is less severe than a material weakness in internal control over compliance, yet important enough to merit attention by those charged with governance.

Our consideration of internal control over compliance was for the limited purpose described in the first paragraph of this section and would not necessarily identify all deficiencies in internal control over compliance that might be material weaknesses or significant deficiencies. We did not identify any deficiencies in internal control over compliance that we consider to be material weaknesses. However, material weaknesses may exist that have not been identified.

This report only describes the scope of our internal control compliance tests and the results of this testing based on OMB Circular A-133 requirements. Accordingly, this report is not suitable for any other purpose.

Dave Yost Auditor of State

Columbus, Ohio

November 4, 2013

SCHEDULE OF FINDINGS OMB CIRCULAR A -133 § .505 JUNE 30, 2013

1. SUMMARY OF AUDITOR'S RESULTS

(d)(1)(i)	Type of Financial Statement Opinion	Unmodified
(d)(1)(ii)	Were there any material control weaknesses reported at the financial statement level (GAGAS)?	No
(d)(1)(ii)	Were there any significant deficiencies in internal control reported at the financial statement level (GAGAS)?	No
(d)(1)(iii)	Was there any reported material noncompliance at the financial statement level (GAGAS)?	No
(d)(1)(iv)	Were there any material internal control weaknesses reported for major federal programs?	No
(d)(1)(iv)	Were there any significant deficiencies in internal control reported for major federal programs?	No
(d)(1)(v)	Type of Major Programs' Compliance Opinion	Unmodified
(d)(1)(vi)	Are there any reportable findings under § .510(a)?	No
(d)(1)(vii)	Major Programs (list):	Nutrition Cluster (10.553 and 10.555)
(d)(1)(viii)	Dollar Threshold: Type A\B Programs	Type A: > \$ 300,000 Type B: all others
(d)(1)(ix)	Low Risk Auditee?	Yes

2. FINDINGS RELATED TO THE FINANCIAL STATEMENTS REQUIRED TO BE REPORTED IN ACCORDANCE WITH GAGAS

None

3. FINDINGS AND QUESTIONED COSTS FOR FEDERAL AWARDS

None

This page intentionally left blank.

INDEPENDENT ACCOUNTANT'S REPORT ON APPLYING AGREED-UPON PROCEDURE

LaBrae Local School District Trumbull County 1001 N. Leavitt Rd. Leavittsburg, Ohio 44430

To the Board of Education:

Ohio Rev. Code Section 117.53 states "the auditor of state shall identify whether the school district or community school has adopted an anti-harassment policy in accordance with Section 3313.666 of the Revised Code. This determination shall be recorded in the audit report. The auditor of state shall not prescribe the content or operation of any anti-harassment policy adopted by a school district or community school."

Accordingly, we have performed the procedure enumerated below, which was agreed to by the Board, solely to assist the Board in evaluating whether LaBrae Local School District (the District) has updated its anti-harassment policy in accordance with Ohio Rev. Code Section 3313.666. Management is responsible for complying with this requirement. This agreed-upon procedure engagement was conducted in accordance with attestation standards established by the American Institute of Certified Public Accountants. The sufficiency of this procedure is solely the responsibility of the Board. Consequently; we make no representation regarding the sufficiency of the procedure described below either for the purpose for which this report has been requested or for any other purpose.

1. We noted the Board amended its anti-harassment policy at its meeting on November 19, 2012 to include prohibiting harassment, intimidation, or bullying on a school bus of any student or by an "electronic act'.

We were not engaged to and did not conduct an examination, the objective of which would be the expression of an opinion on compliance with the anti-harassment policy. Accordingly, we do not express such an opinion. Had we performed additional procedures, other matters might have come to our attention that would have been reported to you.

This report is intended solely for the information and use of the Board and is not intended to be and should not be used by anyone other than these specified parties.

Dave Yost Auditor of State

Columbus, Ohio

November 4, 2013





LABRAE LOCAL SCHOOL DISTRICT

TRUMBULL COUNTY

CLERK'S CERTIFICATION

This is a true and correct copy of the report which is required to be filed in the Office of the Auditor of State pursuant to Section 117.26, Revised Code, and which is filed in Columbus, Ohio.

CLERK OF THE BUREAU

Susan Babbitt

CERTIFIED DECEMBER 24, 2013