




TABLE OF CONTENTS

| TITLE | PAGE |
|---|-------|
| Independent Auditor's Report | 1 |
| Management's Discussion and Analysis | 5 |
| Statement of Net Position - June 30, 2013 | 15 |
| Statement of Activities – For the Fiscal Year Ended June 30, 2013 | 16 |
| Balance Sheet – Governmental Funds - June 30, 2013 | 17 |
| Reconciliation of Total Governmental Fund Balances to Net Position of Governmental Activities - June 30, 2013 | 18 |
| Statement of Revenues, Expenditures and Changes in Fund Balances – Governmental Funds – For the Fiscal Year Ended June 30, 2013 | 19 |
| Reconciliation of the Statement of Revenues, Expenditures and Changes In Fund Balances of Governmental Funds to the Statement of Activities For the Fiscal Year Ended June 30, 2013 | 20 |
| Statement of Revenues, Expenditures and Changes in Fund Balance – Budget and Actual (Non-GAAP Budgetary Basis) – General Fund – For the Fiscal Year Ended June 30, 2013 | 21 |
| Statement of Fiduciary Assets and Liabilities Fiduciary Funds June 30, 2013 | 22 |
| Notes to the Basic Financial Statements | 23 |
| Federal Awards Receipt and Expenditure Schedule for the Year Ended June 30, 2013 | 55 |
| Notes to the Federal Awards Receipt and Expenditure Schedule – Fiscal Year Ended June 30, 2013 | 56 |
| Independent Auditor's Report on Internal Control Over Financial Reporting and on Compliance and Other Matters Required by <i>Government Auditing Standards</i> | 57 |
| Independent Auditor's Report on Compliance With Requirements Applicable to Each Major Federal Program and On Internal Control Over Compliance Required by OMB Circular A-1 | 33 59 |
| Schedule of Findings – June 30, 2013 | 61 |
| Independent Accountants' Report on Applying Agreed-Upon Procedures | 63 |



INDEPENDENT AUDITOR'S REPORT

Champion Local School District Trumbull County 5759 Mahoning Avenue, N.W. Warren, Ohio 44483

To the Board of Education:

Report on the Financial Statements

We have audited the accompanying financial statements of the governmental activities, each major fund, and the aggregate remaining fund information of Champion Local School District, Trumbull County, Ohio (the District), as of and for the year ended June 30, 2013, and the related notes to the financial statements, which collectively comprise the District's basic financial statements as listed in the table of contents.

Management's Responsibility for the Financial Statements

Management is responsible for preparing and fairly presenting these financial statements in accordance with accounting principles generally accepted in the United States of America; this includes designing, implementing, and maintaining internal control relevant to preparing and fairly presenting financial statements that are free from material misstatement, whether due to fraud or error.

Auditor's Responsibility

Our responsibility is to opine on these financial statements based on our audit. We audited in accordance with auditing standards generally accepted in the United States of America and the financial audit standards in the Comptroller General of the United States' *Government Auditing Standards*. Those standards require us to plan and perform the audit to reasonably assure the financial statements are free from material misstatement.

An audit requires obtaining evidence about financial statement amounts and disclosures. The procedures selected depend on our judgment, including assessing the risks of material financial statement misstatement, whether due to fraud or error. In assessing those risks, we consider internal control relevant to the District's preparation and fair presentation of the financial statements in order to design audit procedures that are appropriate in the circumstances, but not to the extent needed to opine on the effectiveness of the District's internal control. Accordingly, we express no opinion. An audit also includes evaluating the appropriateness of management's accounting policies and the reasonableness of their significant accounting estimates, as well as our evaluation of the overall financial statement presentation.

We believe the audit evidence we obtained is sufficient and appropriate to support our audit opinions.

Champion Local School District Trumbull County Independent Auditor's Report Page 2

Opinion

In our opinion, the financial statements referred to above present fairly, in all material respects, the respective financial position of the governmental activities, each major fund, and the aggregate remaining fund information of Champion Local School District, Trumbull County, Ohio, as of June 30, 2013, and the respective changes in financial position thereof and the budgetary comparison for the General Fund thereof for the year then ended in accordance with the accounting principles generally accepted in the United States of America.

Emphasis of Matter

As discussed in Note 3 to the financial statements, during the year ended June 30, 2013, the District adopted the provisions of Governmental Accounting Standard No. 63, *Financial Reporting of Deferred Outflows of Resources, Deferred Inflows of Resources, and Net Position* and No. 65, *Items Previously Reported as Assets and Liabilities.* We did not modify our opinion regarding this matter.

Other Matters

Required Supplementary Information

Accounting principles generally accepted in the United States of America require this presentation to include *Management's discussion and analysis*, listed in the table of contents, to supplement the basic financial statements. Although this information is not part of the basic financial statements, the Governmental Accounting Standards Board considers it essential for placing the basic financial statements in an appropriate operational, economic, or historical context. We applied certain limited procedures to the required supplementary information in accordance with auditing standards generally accepted in the United States of America, consisting of inquiries of management about the methods of preparing the information and comparing the information for consistency with management's responses to our inquiries, to the basic financial statements, and other knowledge we obtained during our audit of the basic financial statements. We do not opine or provide any assurance on the information because the limited procedures do not provide us with sufficient evidence to opine or provide any other assurance.

Supplementary and Other Information

Our audit was conducted to opine on the District's basic financial statements taken as a whole.

The Federal Award Receipts and Expenditures Schedule presents additional analysis as required by the U.S. Office of Management and Budget Circular A-133, Audits of States, Local Governments, and Non-Profit Organizations and is also not a required part of the financial statements.

The schedule is management's responsibility, and derives from and relate directly to the underlying accounting and other records used to prepare the basic financial statements. We subjected the schedule to the auditing procedures we applied to the basic financial statements. We also applied certain additional procedures, including comparing and reconciling the schedule directly to the underlying accounting and other records used to prepare the basic financial statements or to the basic financial statements themselves in accordance with auditing standards generally accepted in the United States of America. In our opinion, this schedule is fairly stated in all material respects in relation to the basic financial statements taken as a whole.

Champion Local School District Trumbull County Independent Auditor's Report Page 3

Other Reporting Required by Government Auditing Standards

In accordance with *Government Auditing Standards*, we have also issued our report dated March 11, 2014, on our consideration of the District's internal control over financial reporting and our tests of its compliance with certain provisions of laws, regulations, contracts and grant agreements and other matters. That report describes the scope of our internal control testing over financial reporting and compliance, and the results of that testing, and does not opine on internal control over financial reporting or on compliance. That report is an integral part of an audit performed in accordance with *Government Auditing Standards* in considering the District's internal control over financial reporting and compliance.

Dave Yost Auditor of State

Columbus, Ohio

March 11, 2014

THIS PAGE INTENTIONALLY LEFT BLANK.

MANAGEMENT'S DISCUSSION AND ANALYSIS FOR THE FISCAL YEAR ENDED JUNE 30, 2013 (UNAUDITED)

The management's discussion and analysis of the Champion Local School District's (the "District") financial performance provides an overall review of the District's financial activities for the fiscal year ended June 30, 2013. The intent of this discussion and analysis is to look at the District's financial performance as a whole; readers should also review the basic financial statements and the notes to the basic financial statements to enhance their understanding of the District's financial performance.

Financial Highlights

Key financial highlights for fiscal year 2013 are as follows:

- In total, net position of governmental activities increased \$102,535 which represents a 154.63% increase from 2012.
- General revenues accounted for \$11,845,773 in revenue or 84.18% of all revenues. Program specific revenues in the form of charges for services and sales, grants and contributions accounted for \$2,226,363 or 15.82% of total revenues of \$14,072,136.
- The District had \$13,969,601 in expenses related to governmental activities; only \$2,226,363 of these expenses were offset by program specific charges for services, grants or contributions. General revenues supporting governmental activities (primarily taxes and unrestricted grants and entitlements) of \$11,845,773 were adequate to provide for these programs.
- The District's major governmental fund is the general fund. The general fund had \$12,745,793 in revenues and other financing sources and \$12,864,085 in expenditures and other financing uses. During fiscal year 2013, the general fund's fund deficit increased \$116,980 from a deficit of \$412,492 to a deficit of \$529,472.

Using the Basic Financial Statements (BFS)

This annual report consists of a series of financial statements and notes to those statements. These statements are organized so the reader can understand the District as a financial whole, an entire operating entity. The statements then proceed to provide an increasingly detailed look at specific financial activities.

The statement of net position and statement of activities provide information about the activities of the whole District, presenting both an aggregate view of the District's finances and a longer-term view of those finances. Fund financial statements provide the next level of detail. For governmental funds, these statements tell how services were financed in the short-term as well as what remains for future spending. The fund financial statements also look at the District's most significant funds with all other nonmajor funds presented in total in one column. In the case of the District, the general fund is by far the most significant fund, and the only governmental fund reported as a major fund.

Reporting the District as a Whole

Statement of Net position and the Statement of Activities

While this document contains the large number of funds used by the District to provide programs and activities, the view of the District as a whole looks at all financial transactions and asks the question, "How did we do financially during 2013?" The statement of net position and the statement of activities answer this question. These statements include all assets and deferred outflows of resources, liabilities and deferred inflows of resources, revenues and expenses using the accrual basis of accounting similar to the accounting used by most private-sector companies. This basis of accounting will take into account all of the current year's revenues and expenses regardless of when cash is received or paid.

MANAGEMENT'S DISCUSSION AND ANALYSIS FOR THE FISCAL YEAR ENDED JUNE 30, 2013 (UNAUDITED)

These two statements report the District's net position and changes in that position. This change in net position is important because it tells the reader that, for the District as a whole, the financial position of the District has improved or diminished. The causes of this change may be the result of many factors, some financial, some not. Non-financial factors include the District's property tax base, current property tax laws in Ohio restricting revenue growth, facility conditions, required educational programs and other factors.

In the statement of net position and the statement of activities, the governmental activities include the District's programs and services, including instruction, support services, operation and maintenance, pupil transportation, extracurricular activities, and food service operations.

The District's statement of net position and statement of activities can be found on pages 15-16 of this report.

Reporting the District's Most Significant Funds

Fund Financial Statements

The analysis of the District's major governmental funds begins on page 11. Fund financial reports provide detailed information about the District's major funds. The District uses many funds to account for a multitude of financial transactions. However, these fund financial statements focus on the District's most significant funds. The District's major governmental fund is the general fund.

Governmental Funds

All of the District's activities are reported in governmental funds, which focus on how money flows into and out of those funds and the balances left at year-end available for spending in future periods. These funds are reported using an accounting method called modified accrual accounting, which measures cash and all other financial assets than can readily be converted to cash. The governmental fund financial statements provide a detailed short-term view of the District's general government operations and the basic services it provides. Governmental fund information helps you determine whether there are more or fewer financial resources that can be spent in the near future to finance educational programs. The relationship (or differences) between governmental activities (reported on the statement of net position and the statement of activities) and governmental funds is reconciled in the basic financial statements. The basic governmental fund financial statements can be found on pages 17-21 of this report.

Reporting the District's Fiduciary Responsibilities

The District acts as fiduciary in a trustee capacity as an agent for individuals. These activities are reported in an agency fund. All of the District's fiduciary activities are reported in a separate statement of fiduciary assets and liabilities on page 22. These activities are excluded from the District's other financial statements because the assets cannot be utilized by the District to finance its operations.

Notes to the Basic Financial Statements

The notes provide additional information that is essential to a full understanding of the data provided in the government-wide and fund financial statements. These notes to the basic financial statements can be found on pages 23-54 of this report.

The District as a Whole

The statement of net position provides the perspective of the District as a whole. The table below provides a summary of the District's net position at June 30, 2013 and June 30, 2012. The 2012 amounts for liabilities and deferred inflows have been reclassified to conform to 2013 presentation.

MANAGEMENT'S DISCUSSION AND ANALYSIS FOR THE FISCAL YEAR ENDED JUNE 30, 2013 (UNAUDITED)

Net Position

| | Governmental | Governmental |
|--|--------------|--------------|
| | Activities | Activities |
| | 2013 | 2012 |
| Assets | | |
| Current and other assets | \$ 7,883,330 | \$ 7,307,785 |
| Capital assets, net | 1,791,382 | 1,999,410 |
| Total assets | 9,674,712 | 9,307,195 |
| <u>Liabilities</u> | | |
| Current liabilities | 1,510,852 | 1,599,920 |
| Long-term liabilities | 2,833,050 | 2,972,302 |
| Total liabilities | 4,343,902 | 4,572,222 |
| Deferred inflows of resources | | |
| Property taxes levied for the next fiscal year | 5,161,964 | 4,668,662 |
| Total deferred inflows | 5,161,964 | 4,668,662 |
| Net position | | |
| Net investment in capital assets | 1,043,842 | 1,183,942 |
| Restricted | 240,054 | 482,838 |
| Unrestricted (deficit) | (1,115,050) | (1,600,469) |
| Total net position | \$ 168,846 | \$ 66,311 |

Over time, net position can serve as a useful indicator of a government's financial position. At June 30, 2013, the District's assets and deferred outflows of resources exceeded liabilities and deferred inflows of resources by \$168,846.

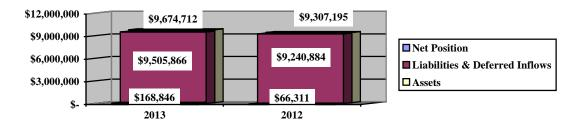
At fiscal year-end, capital assets represented 18.52% of total assets. Capital assets include land, land improvements, buildings and improvements, furniture and equipment and vehicles. Net investment in capital assets at June 30, 2013, was \$1,043,842. These capital assets are used to provide services to the students and are not available for future spending. Although the District's investment in capital assets is reported net of related debt, it should be noted that the resources to repay the debt must be provided from other sources, since capital assets may not be used to liquidate these liabilities.

A portion of the District's net position, \$240,054, represents resources that are subject to external restriction on how they may be used.

MANAGEMENT'S DISCUSSION AND ANALYSIS FOR THE FISCAL YEAR ENDED JUNE 30, 2013 (UNAUDITED)

The graph below presents the District's assets, liabilities and deferred inflows and net position at June 30, 2013 and June 30, 2012.

Governmental Activities



The table below shows the change in net position for fiscal years 2013 and 2012.

Change in Net Position

| n. | Governmental Activities 2013 | Governmental Activities 2012 | | |
|------------------------------------|------------------------------|------------------------------|--|--|
| Revenues | | | | |
| Program revenues: | | | | |
| Charges for services and sales | \$ 1,034,827 | \$ 1,149,292 | | |
| Operating grants and contributions | 1,191,392 | 1,119,901 | | |
| Capital grants and contributions | 144 | 78 | | |
| General revenues: | | | | |
| Property taxes | 4,827,160 | 4,745,743 | | |
| Grants and entitlements | 6,974,153 | 6,959,770 | | |
| Investment earnings | 3,247 | 2,869 | | |
| Other | 41,213 | 49,714 | | |
| Total revenues | 14,072,136 | 14,027,367 | | |
| | | -continued | | |

MANAGEMENT'S DISCUSSION AND ANALYSIS FOR THE FISCAL YEAR ENDED JUNE 30, 2013 (UNAUDITED)

Change in Net Position (Continued)

| | Governmental Activities 2013 | Governmental Activities 2012 | | |
|---|------------------------------|------------------------------|--|--|
| Expenses Program expenses: | | | | |
| Program expenses: Instruction: | | | | |
| Regular | \$ 5,494,862 | \$ 5,535,945 | | |
| Special | 1,727,909 | 1,530,642 | | |
| Vocational | 97,413 | 1,550,042 | | |
| Other | 453,612 | 462,189 | | |
| Support services: | 455,012 | 402,109 | | |
| Pupil | 565,977 | 586,095 | | |
| Instructional staff | 786,917 | 1,031,244 | | |
| Board of education | 21,180 | 30,686 | | |
| Administration | 1,062,313 | 1,116,067 | | |
| Fiscal | 367,838 | 384,908 | | |
| Operations and maintenance | 1,473,614 | 1,540,501 | | |
| Pupil transportation | 881,565 | 784,225 | | |
| Central | 4,377 | 3,921 | | |
| Operations of non-instructional services: | 1,577 | 3,721 | | |
| Food service operations | 433,354 | 451,761 | | |
| Other non-instructional | 23,016 | 19,477 | | |
| Extracurricular activities | 525,174 | 523,350 | | |
| Interest and fiscal charges | 50,480 | 83,606 | | |
| Total expenses | 13,969,601 | 14,189,874 | | |
| Change in net position | 102,535 | (162,507) | | |
| Net position at beginning of year | 66,311 | 228,818 | | |
| Net position at end of year | \$ 168,846 | \$ 66,311 | | |

Governmental Activities

Net position of the District's governmental activities increased \$102,535. Total governmental expenses of \$13,969,601 were offset by program revenues of \$2,226,363 and general revenues of \$11,845,773. Program revenues supported 15.94% of the total governmental expenses.

The primary sources of revenue for governmental activities are derived from property taxes and unrestricted grants and entitlements. These revenue sources represent 83.86% of total governmental revenue. Real estate property is reappraised every six years.

The largest expense of the District is for instructional programs. Instruction expenses totaled \$7,773,796 or 55.65% of total governmental expenses for fiscal year 2013.

MANAGEMENT'S DISCUSSION AND ANALYSIS FOR THE FISCAL YEAR ENDED JUNE 30, 2013 (UNAUDITED)

The graph below presents the District's governmental activities revenues and expenses for fiscal years 2013 and 2012.

Governmental Activities - Revenues and Expenses



The statement of activities shows the cost of program services and the charges for services and grants offsetting those services. The following table shows, for governmental activities, the total cost of services and the net cost of services. That is, it identifies the cost of these services supported by tax revenue and unrestricted State grants and entitlements.

Governmental Activities

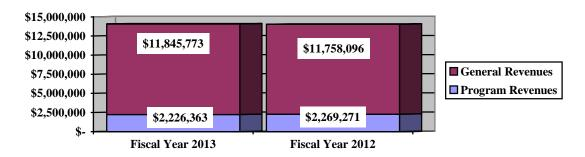
| | Total Cost of Services 2013 | | 1 | Net Cost of Services 2013 | | Total Cost of Services 2012 | | Net Cost of Services 2012 | |
|---|-----------------------------|------------|----|---------------------------------|----|------------------------------|----|---------------------------------|--|
| Program expenses | | | | | | | | | |
| Instruction: | | | | | | | | | |
| Regular | \$ | 5,494,862 | \$ | 4,752,042 | \$ | 5,535,945 | \$ | 4,695,994 | |
| Special | | 1,727,909 | | 815,986 | | 1,530,642 | | 835,545 | |
| Vocational | | 97,413 | | 71,473 | | 105,257 | | 79,317 | |
| Other | | 453,612 | | 453,612 | | 462,189 | | 462,189 | |
| Support services: | | | | | | | | | |
| Pupil | | 565,977 | | 565,977 | | 586,095 | | 576,658 | |
| Instructional staff | | 786,917 | | 786,917 | | 1,031,244 | | 888,423 | |
| Board of education | | 21,180 | | 21,180 | | 30,686 | | 30,686 | |
| Administration | | 1,062,313 | | 1,062,313 | | 1,116,067 | | 1,116,067 | |
| Fiscal | | 367,838 | | 367,838 | | 384,908 | | 384,908 | |
| Operations and maintenance | | 1,473,614 | | 1,471,693 | | 1,540,501 | | 1,535,947 | |
| Pupil transportation | | 881,565 | | 880,601 | | 784,225 | | 784,225 | |
| Central | | 4,377 | | 4,377 | | 3,921 | | 3,921 | |
| Operations of non-instructional services: | | | | | | | | | |
| Food service operations | | 433,354 | | (3,544) | | 451,761 | | (2,453) | |
| Other non-instructional | | 23,016 | | 23,016 | | 19,477 | | 19,477 | |
| Extracurricular activities | | 525,174 | | 419,277 | | 523,350 | | 426,093 | |
| Interest and fiscal charges | | 50,480 | _ | 50,480 | | 83,606 | _ | 83,606 | |
| Total expenses | \$ | 13,969,601 | \$ | 11,743,238 | \$ | 14,189,874 | \$ | 11,920,603 | |

The dependence upon tax and other general revenues for governmental activities is apparent, 78.38% of instruction activities are supported through taxes and other general revenues. For all governmental activities, general revenue support is 84.06%. The District's taxpayers and unrestricted grants and entitlements received from the State are by far the primary support for District's students.

MANAGEMENT'S DISCUSSION AND ANALYSIS FOR THE FISCAL YEAR ENDED JUNE 30, 2013 (UNAUDITED)

The graph below presents the District's governmental activities revenues for fiscal years 2013 and 2012.

Governmental Activities - General and Program Revenues



The District's Funds

The District's governmental funds (as presented on the balance sheet on page 17) reported a combined fund deficit balance of \$393,393, which is higher than last year's deficit of \$338,131. The schedule below indicates the fund balance and the total change in fund balance as of June 30, 2013 and 2012.

| | Fund Balance (Deficit) June 30, 2013 | Fund Balance (Deficit) June 30, 2012 | (Deficit) Increase | |
|-------------------------------|---------------------------------------|--|------------------------|----------------------|
| General Other governmental | \$ (529,472) 136,079 | \$ (412,492) 74,361 | \$ (116,980) 61,718 | (28.36) % 83.00 % |
| Total | \$ (393,393) | \$ (338,131) | \$ (55,262) | (16.34) % |

General Fund

The District's general fund's fund deficit increased \$116,980.

MANAGEMENT'S DISCUSSION AND ANALYSIS FOR THE FISCAL YEAR ENDED JUNE 30, 2013 (UNAUDITED)

The table that follows assists in illustrating the financial activities and fund balance of the general fund.

| | 2013 | 2012 | Percentage |
|---|---------------|---------------|------------|
| | Amount | Amount | Change |
| Revenues | | | |
| Taxes | \$ 4,056,667 | \$ 4,480,063 | (9.45) % |
| Tuition | 588,815 | 698,692 | (15.73) % |
| Earnings on investments | 3,247 | 2,869 | 13.18 % |
| Intergovernmental | 7,342,334 | 7,347,048 | (0.06) % |
| Other revenues | 154,862 | 150,477 | 2.91 % |
| Total | \$ 12,145,925 | \$ 12,679,149 | (4.21) % |
| Expenditures | | | |
| Instruction | \$ 7,162,313 | \$ 7,155,136 | 0.10 % |
| Support services | 5,070,921 | 4,736,822 | 7.05 % |
| Extracurricular activities | 296,500 | 296,249 | 0.08 % |
| Capital outlay | 99,868 | - | 100.00 % |
| Facilities acquisition and construction | 1,268 | 640 | 98.13 % |
| Debt service | 162,068 | 158,670 | 2.14 % |
| Total | \$ 12,792,938 | \$ 12,347,517 | 3.61 % |

Revenues of the general fund decreased \$533,224 or 4.21%. The most significant decrease was in the area of taxes and tuition. Taxes decreased \$423,396, which is a result in less property taxes received. Tuition decreased \$109,877 due to a decrease in open enrollment revenue received during the fiscal year.

Expenditures of the general fund increased \$445,421 or 3.61%. The most significant increase was in the area of support services of \$334,099 or 7.05%, due to the increase in pupil and pupil transportation costs. Capital outlay expenditure increased due to new capital leases.

General Fund Budgeting Highlights

The District's budget is prepared according to Ohio law and is based on accounting for certain transactions on a basis of cash receipts, disbursements and encumbrances. The most significant budgeted fund is the general fund.

During the course of the fiscal year 2013, the District amended its general fund budget several times. For the general fund, final budgeted revenues and other financing sources were \$10,585,251 which was more than original budgeted revenues and other financing sources of \$10,660,368. Actual revenues and other financing sources for the fiscal year 2013 was \$10,585,251.

General fund original appropriations (appropriated expenditures and other financing uses) of \$10,702,912 were increased to \$10,862,954 in the final budget. The actual budget basis expenditures and other financing uses for fiscal year 2013 were \$10,862,954, which was the same as final budgeted expenditures and other financing sources.

MANAGEMENT'S DISCUSSION AND ANALYSIS FOR THE FISCAL YEAR ENDED JUNE 30, 2013 (UNAUDITED)

Capital Assets and Debt Administration

Capital Assets

At the end of fiscal year 2013, the District had \$1,791,382 invested in land, land improvements, buildings and improvements, furniture and equipment and vehicles. This entire amount is reported in governmental activities.

The following table shows June 30, 2013 balances compared to June 30, 2012:

Capital Assets at June 30 (Net of Depreciation)

| | Governmental Activities | | | | |
|---------------------------|-------------------------|--------------|--|--|--|
| | 2013 | 2012 | | | |
| Land | \$ 38,950 | \$ 38,950 | | | |
| Land improvements | 34,815 | 36,989 | | | |
| Building and improvements | 1,260,069 | 1,346,718 | | | |
| Furniture and equipment | 234,012 | 299,601 | | | |
| Vehicles | 223,536 | 277,152 | | | |
| Total | \$ 1,791,382 | \$ 1,999,410 | | | |

Total additions to capital assets for 2013 were \$86,102. Depreciation expense for fiscal year 2013 was \$294,130 Overall, capital assets of the District decreased \$208,028.

See Note 8 to the basic financial statements for additional information on the District's capital assets.

Debt Administration

At June 30, 2013, the District had \$2,174,568 in bonds and lease obligations outstanding. Of this total, \$238,210 is due within one year and \$1,936,358 is due within greater than one year. The following table summarizes the notes, bonds and lease obligations outstanding.

Outstanding Debt, at Year End

| | Governmental Activities 2013 | Governmental Activities 2012 | | |
|--|------------------------------|-----------------------------------|--|--|
| EPA asbestos notes Qualified school construction bonds | \$ - 1,395,000 779,568 | \$ 13,466 1,490,000 802,002 | | |
| Capital leases Total | \$ 2,174,568 | \$ 2,305,468 | | |

At June 30, 2013, the District's overall legal debt margin was \$13,897,397 with an unvoted debt margin of \$169,916.

MANAGEMENT'S DISCUSSION AND ANALYSIS FOR THE FISCAL YEAR ENDED JUNE 30, 2013 (UNAUDITED)

See Note 10 to the basic financial statements for additional information on the District's debt administration.

Current Financial Related Activities

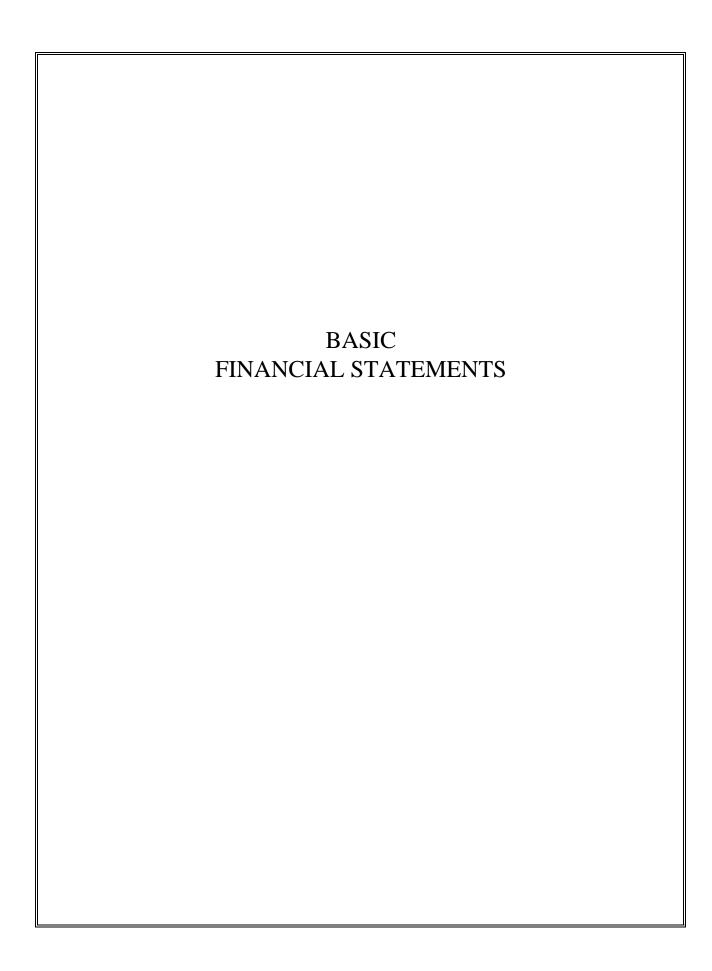
The District is often presented with challenges and opportunities. National, State and local events often economically affect the District and the surrounding area both positively and adversely. However, the District has carefully managed its budget in order to optimize the dollars available for educating the students it serves, and to minimize the levy millage amounts needed periodically from the community's citizens. Sound fiscal management by the Board of Education and administration has enabled the District to continue a quality, comprehensive educational program with the first additional levy approved in May 2013 being the first since the 1994 tax year for a total for nineteen years between levy approvals.

The District has committed itself to educational and financial excellence for many years. The District's most recent State Report Card shows the District achieving an excellent score. This is also the eleventh year this has been accomplished. The District has continually scored well on the State Report Card since its inception. The budgeting and internal controls utilized by the District are well regarded as exemplified by the unqualified audit opinions that have been received. Each challenge identified in this section is viewed simultaneously as an opportunity for the District to foray down paths not previously traveled to continue its commitment to excellence. The District is committed to living within its financial means, and working with the community it serves in order to gather adequate resources to support the educational program. Overall, the District continues to perform at the highest level determined by the State of Ohio, which is measured by a defined set of criteria.

Several significant legislative and judicial actions have occurred that may have a major impact on the District. The Ohio Supreme Court ruled in September 6, 2001 that the State of Ohio was operating an unconstitutional educational system, one that was neither "adequate" nor "equitable" as defined by the State Constitution. The State has not yet developed a school-funding plan that has been deemed acceptable by the Court, and ultimate resolution still seems to be some time in the future. The State did not have the ability to fully fund the previously approved subsidies for primary and secondary education in the State budget. The biennial budgets approved by the State for fiscal years 2012 and 2013 did not prove helpful to the funding situation for the District. Due to this the Board needed to seek additional operating millage.

Contacting the District's Financial Management

This financial report is designed to provide our citizens, taxpayers, investors and creditors with a general overview of the District's finances and to show the District's accountability for the money it receives. If you have questions about this report or need additional financial information, contact Mr. Brian Gillespie, Treasurer at 5759 Mahoning Ave. NW, Warren, Ohio 44483-1139.





STATEMENT OF NET POSITION JUNE 30, 2013

| | Governmental Activities | | | |
|--|----------------------------|-------------|--|--|
| Assets: | | | | |
| Equity in pooled cash and cash equivalents | \$ | 1,099,389 | | |
| Receivables: | | c 500 040 | | |
| Taxes | | 6,529,248 | | |
| Intergovernmental | | 195,400 | | |
| Accrued interest | | 606 | | |
| Prepayments | | 42,243 | | |
| Materials and supplies inventory | | 16,444 | | |
| Capital assets: | | 20.070 | | |
| Land | | 38,950 | | |
| Depreciable capital assets, net | | 1,752,432 | | |
| Total capital assets | | 1,791,382 | | |
| Total assets | | 9,674,712 | | |
| Liabilities: | | | | |
| Accounts payable | | 8,733 | | |
| Accrued wages and benefits | | 1,154,958 | | |
| Pension obligation payable | | 265,380 | | |
| Intergovernmental payable | | 47,610 | | |
| Accrued interest payable | | 34,171 | | |
| Long-term liabilities: | | | | |
| Due within one year | | 437,911 | | |
| Due in more than one year | | 2,395,139 | | |
| Total liabilities | | 4,343,902 | | |
| Deferred Inflows of Resources: | | | | |
| Property taxes levied for the next fiscal year | | 5,161,964 | | |
| Total deferred inflows of resources | | 5,161,964 | | |
| Net Position: | | | | |
| Net investment in capital assets | | 1,043,842 | | |
| Restricted for: | | | | |
| Capital projects | | 164,052 | | |
| State funded programs | | 2,683 | | |
| Federally funded programs | | 52,184 | | |
| Student activities | | 21,135 | | |
| Unrestricted (deficit) | | (1,115,050) | | |
| Total net position | \$ | 168,846 | | |

STATEMENT OF ACTIVITIES FOR THE FISCAL YEAR ENDED JUNE 30, 2013

Net (Expense)

| | | | | Prog | ram Revenue | s | | (| evenue and Changes in let Position |
|----------------------------------|------------------|-----|--|--------|---------------------|-----------------------|-----|----|--|
| | Expenses | | Charges for Operating Services and Grants and Sales Contribution | | Operating rants and | Capital Grants and | | | Total |
| Governmental activities: | | | | | | - | | | |
| Instruction: | | | | | | | | | |
| Regular | \$ 5,494,862 | \$ | 702,464 | \$ | 40,356 | \$ | - | \$ | (4,752,042) |
| Special | 1,727,909 | | - | | 911,923 | | - | | (815,986) |
| Vocational | 97,413 | | - | | 25,940 | | - | | (71,473) |
| Other | 453,612 | | - | | - | | - | | (453,612) |
| Support services: | | | | | | | | | |
| Pupil | 565,977 | | - | | - | | - | | (565,977) |
| Instructional staff | 786,917 | | - | | - | | - | | (786,917) |
| Board of education | 21,180 | | - | | - | | - | | (21,180) |
| Administration | 1,062,313 | | - | | - | | - | | (1,062,313) |
| Fiscal | 367,838 | | - | | - | | - | | (367,838) |
| Operations and maintenance | 1,473,614 | | - | | 1,777 | | 144 | | (1,471,693) |
| Pupil transportation | 881,565 | | - | | 964 | | - | | (880,601) |
| Central | 4,377 | | - | | - | | - | | (4,377) |
| Other non-instructional services | 23,016 | | - | | - | | - | | (23,016) |
| Food service operations | 433,354 | | 228,458 | | 208,440 | | - | | 3,544 |
| Extracurricular activities | 525,174 | | 103,905 | | 1,992 | | - | | (419,277) |
| Interest and fiscal charges | 50,480 | | - | | - | | - | | (50,480) |
| Totals | \$ 13,969,601 | \$ | 1,034,827 | \$ | 1,191,392 | \$ | 144 | | (11,743,238) |
| | | | neral Revenu | | or: | | | | |
| | | | eneral purpose | | | | | | 4,121,216 |
| | | | ebt service | | | | | | 629,051 |
| | | | apital outlay. | | | | | | 76,893 |
| | | | ants and entitle | | | | | | |
| | | | specific progr | | | | | | 6,974,153 |
| | | | estment earnir | _ | | | | | 3,247 |
| | | Mis | scellaneous . | | | | | | 41,213 |
| | | Tot | al general reve | enues | | | | | 11,845,773 |
| | | Cha | ange in net pos | sition | | | | | 102,535 |
| | | Net | t position at b | eginn | ing of year . | | | | 66,311 |
| | | Net | t position at e | nd of | year | | | \$ | 168,846 |

BALANCE SHEET GOVERNMENTAL FUNDS JUNE 30, 2013

| Assets: Equity in pooled cash and cash equivalents. \$ 910,755 \$ 188,634 \$ 1,099,389 Receivables: Taxes. 6,422,126 107,122 6,529,248 Accrued interest 583 23 606 Intergovernmental. 113,243 82,157 195,406 Prepayments. 42,243 4 42,243 Materials and supplies inventory. 10,618 5,826 16,444 Total assets \$ 7,499,568 \$ 383,762 \$ 8,833 Accrued wages and benefits payable 1,087,643 67,315 115,498 Accrued wages and benefits payable 1,087,643 67,315 115,498 Intergovernmental payable 44,666 2,944 47,610 Pension obligation payable 44,666 2,944 47,610 Pension obligation payable 5,072,274 84,690 1,627,515 Total labilities. 5,077,274 84,690 1,627,515 Total full property taxe venue not available. 1,326,839 22,132 1,348,971 Intergovernmental revenue n | | | General | Other Governmental Funds | | | Total Governmental Funds | | |
|--|---|----|-------------|--------------------------------|----------|----|--------------------------------|--|--|
| and cash equivalents. \$ 910,755 \$ 188,634 \$ 1,099,389 Receivables: Taxes. 6,422,126 107,122 6,529,248 Accrued interest 583 23 606 Intergovernmental. 113,243 82,157 195,400 Prepayments. 42,243 42,243 Materials and supplies inventory. 10,618 5,826 16,444 Total assets \$ 7,499,568 \$ 383,762 \$ 7,883,330 Liabilities: Accounts payable \$ 8,613 \$ 120 \$ 8,733 Accrued wages and benefits payable 1,087,643 67,315 1,154,958 Compensated absences payable 150,834 - 150,834 Intergovernmental payable 44,666 2,944 47,610 Pension obligation payable 250,243 15,137 265,380 Total liabilities 1,541,999 85,516 1,627,515 Deferred Inflows of Resources Property taxes levied for the next fiscal year 5,077,274 84,690 5,161,964 | Assets: | - | | | | | | | |
| Receivables: Taxes. 6,422,126 107,122 6,529,248 Accrued interest 583 23 606 Intergovernmental. 113,243 82,157 195,400 Prepayments. 42,243 \$2,242 Materials and supplies inventory. 10,618 5,826 16,444 Total assets \$7,499,568 \$383,762 \$7,883,330 Total assets \$8,613 \$120 8,733,30 Accrued wages and benefits payable \$8,613 \$120 8,733,30 Accrued wages and benefits payable \$1,087,643 67,315 \$1,54,988 Compensated absences payable \$150,834 | Equity in pooled cash | | | | | | | | |
| Taxes. 6,422,126 107,122 6,529,248 Accrued interest 583 23 606 Intergovernmental. 13,243 82,157 195,400 Prepayments. 42,243 82,157 195,400 Materials and supplies inventory. 10,618 5,826 16,444 Total assets *7,499,568 \$383,762 *7,883,330 Liabilities: Accounts payable \$8,613 \$120 \$8,733 Accrued wages and benefits payable 150,834 67,315 1,154,958 Compensated absences payable 150,834 67,315 1,529,88 Intergovernmental payable 44,666 2,944 47,610 Pension obligation payable 250,243 15,137 265,380 Total liabilities 1,541,999 85,516 1,627,515 Deferred Inflows of Resources: Property taxes levied for the next fiscal year 5,077,274 84,690 5,161,964 Delinquent property tax revenue not available 1,326,839 22,132 1,348,971 | and cash equivalents | \$ | 910,755 | \$ | 188,634 | \$ | 1,099,389 | | |
| Accrued interest 583 23 606 Intergovernmental 113,243 82,157 195,400 Prepayments 42,243 - 42,243 Materials and supplies inventory 10.618 5,826 16,444 Total assets \$7,499,568 \$383,762 \$7,883,330 Liabilities: Accounts payable \$8,613 67,315 1,54,958 Accrued wages and benefits payable 1,087,643 67,315 1,54,958 Compensated absences payable 150,834 - 150,834 Intergovernmental payable 44,666 2,944 47,610 Pension obligation payable 250,243 15,137 265,380 Total liabilities 1,541,999 85,516 1,627,515 Deferred Inflows of Resources: Property taxes levied for the next fiscal year 5,077,274 84,690 5,161,964 Delinquent property tax revenue not available 1326,839 22,132 1,348,971 Intergovernmental revenue on available 26,487,041 162,167 | Receivables: | | | | | | | | |
| Intergovernmental. | Taxes | | 6,422,126 | | 107,122 | | 6,529,248 | | |
| Prepayments. 42,243 42,243 Materials and supplies inventory. 10,618 5,826 16,444 Total assets. \$7,499,568 \$383,762 \$7,883,330 Liabilities. \$8,613 \$120 \$8,733 Accounts payable. \$8,613 \$120 \$8,733 Accrued wages and benefits payable. \$10,834 67,315 \$1,54,988 Compensated absences payable. \$150,834 4 46,610 Intergovernmental payable. \$44,666 2.944 47,610 Pension obligation payable. \$250,243 \$15,137 265,380 Total liabilities. \$1,541,999 \$85,516 \$1,627,515 Deferred Inflows of Resources: Property taxs levied for the next fiscal year. \$5,077,274 \$4,690 \$5,161,964 Delinquent property tax revenue not available. \$1,326,839 22,132 \$1,348,971 Intergovernmental revenue not available. \$8,2928 \$55,345 \$138,273 Total deferred inflows of resources \$4,42,43 \$6,649,208 Revincit | Accrued interest | | 583 | | 23 | | 606 | | |
| Materials and supplies inventory. 10,618 5,826 16,444 Total assets. \$ 7,499,568 \$ 383,762 \$ 7,883,330 Liabilities: *** *** *** Accounts payable. \$ 8,613 \$ 120 \$ 8,733 Accounts payable. 10,87,643 67,315 1,154,958 Compensated absences payable. 150,834 - 94 45,683 Intergovernmental payable 44,666 2,944 47,610 Pension obligation payable 250,243 15,137 265,380 Total liabilities. 1,541,999 85,516 1,627,515 Perierd Inflows of Resources: *** *** *** Property taxes levied for the next fiscal year. 5,077,274 84,690 5,161,964 Delinquent property tax revenue not available. 1,326,839 22,132 1,348,971 Intergovernmental revenue not available. 82,928 55,345 138,273 Total deferred inflows of resources 6,487,041 162,167 6,649,208 *** Fund Balances** Capital improve | Intergovernmental | | 113,243 | | 82,157 | | 195,400 | | |
| Total assets \$ 7,499,568 \$ 383,762 \$ 7,883,330 Liabilities: Accounts payable \$ 8,613 \$ 120 \$ 8,733 Accrued wages and benefits payable 1,087,643 67,315 1,154,958 Compensated absences payable 150,834 - 150,834 Intergovernmental payable 44,666 2,944 47,610 Pension obligation payable 250,243 15,137 265,380 Total liabilities 1,541,999 85,516 1,627,515 Deferred Inflows of Resources: Property taxes levied for the next fiscal year 5,077,274 84,690 5,161,964 Delinquent property tax revenue not available 1,326,839 22,132 1,348,971 Intergovernmental revenue not available 82,928 55,345 138,273 Total deferred inflows of resources 6,487,041 162,167 6,649,208 Fund Balances: Nonspendable: 10,618 5,826 16,444 Prepaids 42,243 5,26 16,444 Prepaids 2,683 | | | 42,243 | | - | | 42,243 | | |
| Liabilities: Accounts payable \$ 8,613 \$ 120 \$ 8,733 Accorued wages and benefits payable 1,087,643 67,315 1,154,958 Compensated absences payable 150,834 — 150,834 Intergovernmental payable 44,666 2,944 47,610 Pension obligation payable 250,243 15,137 265,380 Total liabilities 1,541,999 85,516 1,627,515 Deferred Inflows of Resources: Property taxes levied for the next fiscal year. 5,077,274 84,690 5,161,964 Delinquent property tax revenue not available. 1,326,839 22,132 1,348,971 Intergovernmental revenue not available. 82,928 55,345 138,273 Total deferred inflows of resources 6,487,041 162,167 6,649,208 Fund Balances: Nonspendable: 10,618 5,826 16,444 Prepaids. 42,243 - 42,243 Restricted: 2 2,683 2,683 Capital improvements | Materials and supplies inventory | | 10,618 | | 5,826 | | 16,444 | | |
| Accounts payable \$ 8,613 120 \$ 8,733 Accrued wages and benefits payable 1,087,643 67,315 1,154,958 Compensated absences payable 150,834 - 150,834 Intergovernmental payable 44,666 2,944 47,610 Pension obligation payable 250,243 15,137 265,380 Total liabilities 1,541,999 85,516 1,627,515 Deferred Inflows of Resources: Property taxes levied for the next fiscal year 5,077,274 84,690 5,161,964 Delinquent property tax revenue not available 1,326,839 22,132 1,348,971 Intergovernmental revenue not available 82,928 55,345 138,273 Total deferred inflows of resources 6,487,041 162,167 6,649,208 Fund Balances: Nonspendable: 42,243 5 2 6,649,208 Restricted: 3 42,243 5 42,243 Restricted: 2 6,83 2,683 2,683 2,683 2,683 | Total assets | \$ | 7,499,568 | \$ | 383,762 | \$ | 7,883,330 | | |
| Accrued wages and benefits payable 1,087,643 67,315 1,154,958 Compensated absences payable 150,834 - 150,834 Intergovernmental payable 44,666 2,944 47,610 Pension obligation payable 250,243 15,137 265,380 Total liabilities 1,541,999 85,516 1,627,515 Deferred Inflows of Resources: Property taxes levied for the next fiscal year 5,077,274 84,690 5,161,964 Delinquent property tax revenue not available 1,326,839 22,132 1,348,971 Intergovernmental revenue not available 82,928 55,345 138,273 Total deferred inflows of resources 6,487,041 162,167 6,649,208 Fund Balances: Materials and supplies inventory 10,618 5,826 16,444 Prepaids 42,243 2 42,243 Restricted: - 141,920 141,920 Other purposes 2,683 2,683 2,683 Extracurricular 7,130 - 7,130 | Liabilities: | | | | | | | | |
| Accrued wages and benefits payable 1,087,643 67,315 1,154,958 Compensated absences payable 150,834 - 150,834 Intergovernmental payable 44,666 2,944 47,610 Pension obligation payable 250,243 15,137 265,380 Total liabilities 1,541,999 85,516 1,627,515 Deferred Inflows of Resources: Property taxes levied for the next fiscal year 5,077,274 84,690 5,161,964 Delinquent property tax revenue not available 1,326,839 22,132 1,348,971 Intergovernmental revenue not available 82,928 55,345 138,273 Total deferred inflows of resources 6,487,041 162,167 6,649,208 Fund Balances: Materials and supplies inventory 10,618 5,826 16,444 Prepaids 42,243 2 42,243 Restricted: - 141,920 141,920 Other purposes 2,683 2,683 2,683 Extracurricular 7,130 - 7,130 | | \$ | 8,613 | \$ | 120 | \$ | 8,733 | | |
| Compensated absences payable 150,834 - 150,834 Intergovernmental payable 44,666 2,944 47,610 Pension obligation payable 250,243 15,137 265,380 Total liabilities 1,541,999 85,516 1,627,515 Deferred Inflows of Resources: Property taxes levied for the next fiscal year 5,077,274 84,690 5,161,964 Delinquent property tax revenue not available 1,326,839 22,132 1,348,971 Intergovernmental revenue not available 82,928 55,345 138,273 Total deferred inflows of resources 6,487,041 162,167 6,649,208 Fund Balances: Materials and supplies inventory 10,618 5,826 16,444 Prepaids 42,243 42,243 Restricted: 2 21,335 2,683 Extracurricular 2,683 2,683 2,683 Extracurricular 2,683 2,683 2,135 Assigned: 31 21,335 21,135 Student i | | • | | | 67,315 | | * | | |
| Intergovernmental payable 44,666 2,944 47,610 Pension obligation payable 250,243 15,137 265,380 Total liabilities 1,541,999 85,516 1,627,515 Deferred Inflows of Resources: Property taxes levied for the next fiscal year 5,077,274 84,690 5,161,964 Delinquent property tax revenue not available 1,326,839 22,132 1,348,971 Intergovernmental revenue not available 82,928 55,345 138,273 Total deferred inflows of resources 6,487,041 162,167 6,649,208 Fund Balances: Nonspendable: 30,42,243 2,42,243 2,42,243 Prepaids 42,243 2,52,243 42,243 Restricted: 2 2,683 | | | | | - | | | | |
| Pension obligation payable 250,243 15,137 265,380 Total liabilities 1,541,999 85,516 1,627,515 Deferred Inflows of Resources: Property taxes levied for the next fiscal year. 5,077,274 84,690 5,161,964 Delinquent property tax revenue not available. 1,326,839 22,132 1,348,971 Intergovernmental revenue not available. 82,928 55,345 138,273 Total deferred inflows of resources 6,487,041 162,167 6,649,208 Fund Balances: Nonspendable: 8 8 5,266 16,444 Prepaids. 42,243 - 42,243 Restricted: 8 2683 2,683 2,683 Extracurricular - 2,683 2,683 2,683 Extracurricular - 21,135 21,135 Assigned: 8 145,466 - 145,466 Extracurricular activities 318 - 318 Facilities acquisition and construction 36,734 - | | | , | | 2,944 | | * | | |
| Deferred Inflows of Resources: Property taxes levied for the next fiscal year. 5,077,274 84,690 5,161,964 Delinquent property tax revenue not available. 1,326,839 22,132 1,348,971 Intergovernmental revenue not available. 82,928 55,345 138,273 Total deferred inflows of resources 6,487,041 162,167 6,649,208 Fund Balances: Nonspendable: 8 8 8 16,444 162,167 6,649,208 16,444 162,167 6,649,208 16,444 162,167 6,649,208 16,444 162,167 6,649,208 16,444 162,167 6,649,208 16,444 162,167 6,649,208 16,444 162,167 6,649,208 16,444 162,167 6,649,208 16,444 162,167 6,649,208 16,444 162,167 6,649,208 16,444 162,167 6,649,208 16,444 162,167 6,649,208 16,444 162,167 6,649,208 16,444 162,167 6,649,208 16,444 162,167 16,444 16,242 16,242 </td <td></td> <td></td> <td>*</td> <td></td> <td></td> <td></td> <td></td> | | | * | | | | | | |
| Deferred Inflows of Resources: Property taxes levied for the next fiscal year. 5,077,274 84,690 5,161,964 Delinquent property tax revenue not available. 1,326,839 22,132 1,348,971 Intergovernmental revenue not available. 82,928 55,345 138,273 Total deferred inflows of resources 6,487,041 162,167 6,649,208 Fund Balances: Nonspendable: 8 8 8 16,444 162,167 6,649,208 16,444 162,167 6,649,208 16,444 162,167 6,649,208 16,444 162,167 6,649,208 16,444 162,167 6,649,208 16,444 162,167 6,649,208 16,444 162,167 6,649,208 16,444 162,167 6,649,208 16,444 162,167 6,649,208 16,444 162,167 6,649,208 16,444 162,167 6,649,208 16,444 162,167 6,649,208 16,444 162,167 6,649,208 16,444 162,167 6,649,208 16,444 162,167 16,444 16,242 16,242 </td <td>Taral Validita</td> <td></td> <td>1 5 4 1 000</td> <td></td> <td>05.516</td> <td></td> <td>1 (27 515</td> | Taral Validita | | 1 5 4 1 000 | | 05.516 | | 1 (27 515 | | |
| Property taxes levied for the next fiscal year. 5,077,274 84,690 5,161,964 Delinquent property tax revenue not available. 1,326,839 22,132 1,348,971 Intergovernmental revenue not available. 82,928 55,345 138,273 Total deferred inflows of resources. 6,487,041 162,167 6,649,208 Fund Balances: Nonspendable: Materials and supplies inventory. 10,618 5,826 16,444 Prepaids. 42,243 - 42,243 Restricted: 2 2,683 2,683 Extracurricular. - 2,683 2,683 Extracurricular. - 21,135 21,135 Assigned: 3 21,135 21,135 Student instruction 7,130 - 7,130 Student and staff support. 145,466 - 145,466 Extracurricular activities 318 - 36,734 Other purposes. 13,004 - 13,004 Unassigned (deficit) (784,985) | Total habilities. | | 1,541,999 | | 85,516 | | 1,627,515 | | |
| Delinquent property tax revenue not available. 1,326,839 22,132 1,348,971 Intergovernmental revenue not available. 82,928 55,345 138,273 Total deferred inflows of resources 6,487,041 162,167 6,649,208 Fund Balances: Nonspendable: Materials and supplies inventory. 10,618 5,826 16,444 Prepaids. 42,243 - 42,243 Restricted: 2 2,683 2,683 Extricturious. - 2,683 2,683 Extracurricular. - 21,135 21,135 Assigned: 3 - 7,130 Student instruction 7,130 - 7,130 Student and staff support. 145,466 - 145,466 Extracurricular activities 318 - 318 Facilities acquisition and construction 36,734 - 36,734 Other purposes 13,004 - 13,004 Unassigned (deficit) (784,985) (35,485) < | | | | | | | | | |
| Intergovernmental revenue not available. 82,928 55,345 138,273 Total deferred inflows of resources. 6,487,041 162,167 6,649,208 Fund Balances: Nonspendable: Materials and supplies inventory. 10,618 5,826 16,444 Prepaids. 42,243 - 42,243 Restricted: 2 2683 2,683 Extractive purposes. - 141,920 141,920 Other purposes. - 21,135 21,135 Assigned: 3 2,683 2,683 Extracurricular. 7,130 - 7,130 Student instruction 7,130 - 7,130 Student and staff support. 145,466 - 145,466 Extracurricular activities 318 - 318 Facilities acquisition and construction 36,734 - 36,734 Other purposes. 13,004 - 13,004 Unassigned (deficit) (784,985) (35,485) (820,470) < | | | 5,077,274 | | 84,690 | | 5,161,964 | | |
| Fund Balances: 6,487,041 162,167 6,649,208 Fund Balances: Nonspendable: Materials and supplies inventory. 10,618 5,826 16,444 Prepaids. 42,243 - 42,243 Restricted: - 141,920 141,920 Other purposes. - 2,683 2,683 Extracurricular. - 21,135 21,135 Assigned: - 21,135 21,135 Student instruction 7,130 - 7,130 Student and staff support. 145,466 - 145,466 Extracurricular activities 318 - 318 Facilities acquisition and construction 36,734 - 36,734 Other purposes. 13,004 - 13,004 Unassigned (deficit) (784,985) (35,485) (820,470) Total fund balances (deficit) (529,472) 136,079 (393,393) | | | | | 22,132 | | 1,348,971 | | |
| Fund Balances: Nonspendable: 10,618 5,826 16,444 Prepaids. 42,243 - 42,243 Restricted: 2 141,920 141,920 Other purposes. - 2,683 2,683 Extracurricular. - 21,135 21,135 Assigned: 3 5 145,466 - 145,466 Extracurricular activities 318 - 318 Facilities acquisition and construction 36,734 - 36,734 Other purposes. 13,004 - 13,004 Unassigned (deficit) (784,985) (35,485) (820,470) Total fund balances (deficit) (529,472) 136,079 (393,393) | Intergovernmental revenue not available | | 82,928 | | 55,345 | | 138,273 | | |
| Nonspendable: Materials and supplies inventory. 10,618 5,826 16,444 Prepaids. 42,243 - 42,243 Restricted: - 141,920 141,920 Other purposes. - 2,683 2,683 Extracurricular. - 21,135 21,135 Assigned: - 21,135 21,135 Student instruction 7,130 - 7,130 Student and staff support. 145,466 - 145,466 Extracurricular activities 318 - 318 Facilities acquisition and construction 36,734 - 36,734 Other purposes. 13,004 - 13,004 Unassigned (deficit) (784,985) (35,485) (820,470) Total fund balances (deficit) (529,472) 136,079 (393,393) | Total deferred inflows of resources | | 6,487,041 | | 162,167 | | 6,649,208 | | |
| Materials and supplies inventory. 10,618 5,826 16,444 Prepaids. 42,243 - 42,243 Restricted: Capital improvements - 141,920 141,920 Other purposes. - 2,683 2,683 Extracurricular. - 21,135 21,135 Assigned: Student instruction 7,130 - 7,130 Student and staff support. 145,466 - 145,466 Extracurricular activities 318 - 318 Facilities acquisition and construction 36,734 - 36,734 Other purposes. 13,004 - 13,004 Unassigned (deficit) (784,985) (35,485) (820,470) Total fund balances (deficit) (529,472) 136,079 (393,393) | | | | | | | | | |
| Prepaids. 42,243 - 42,243 Restricted: Capital improvements - 141,920 141,920 Other purposes. - 2,683 2,683 Extracurricular. - 21,135 21,135 Assigned: Student instruction 7,130 - 7,130 Student and staff support. 145,466 - 145,466 Extracurricular activities 318 - 318 Facilities acquisition and construction 36,734 - 36,734 Other purposes. 13,004 - 13,004 Unassigned (deficit) (784,985) (35,485) (820,470) Total fund balances (deficit) (529,472) 136,079 (393,393) | | | | | | | | | |
| Restricted: Capital improvements - 141,920 141,920 Other purposes - 2,683 2,683 Extracurricular - 21,135 21,135 Assigned: Student instruction 7,130 - 7,130 Student and staff support 145,466 - 145,466 Extracurricular activities 318 - 318 Facilities acquisition and construction 36,734 - 36,734 Other purposes 13,004 - 13,004 Unassigned (deficit) (784,985) (35,485) (820,470) Total fund balances (deficit) (529,472) 136,079 (393,393) | | | , | | 5,826 | | | | |
| Capital improvements - 141,920 141,920 Other purposes. - 2,683 2,683 Extracurricular. - 21,135 21,135 Assigned: Student instruction 7,130 - 7,130 Student and staff support. 145,466 - 145,466 Extracurricular activities 318 - 318 Facilities acquisition and construction 36,734 - 36,734 Other purposes. 13,004 - 13,004 Unassigned (deficit) (784,985) (35,485) (820,470) Total fund balances (deficit) (529,472) 136,079 (393,393) | - | | 42,243 | | - | | 42,243 | | |
| Other purposes. - 2,683 2,683 Extracurricular. - 21,135 21,135 Assigned: Student instruction 7,130 - 7,130 Student and staff support. 145,466 - 145,466 Extracurricular activities 318 - 318 Facilities acquisition and construction 36,734 - 36,734 Other purposes. 13,004 - 13,004 Unassigned (deficit) (784,985) (35,485) (820,470) Total fund balances (deficit) (529,472) 136,079 (393,393) | | | _ | | 141,920 | | 141,920 | | |
| Extracurricular. - 21,135 21,135 Assigned: 310 - 7,130 Student instruction 7,130 - 7,130 Student and staff support. 145,466 - 145,466 Extracurricular activities 318 - 318 Facilities acquisition and construction 36,734 - 36,734 Other purposes. 13,004 - 13,004 Unassigned (deficit) (784,985) (35,485) (820,470) Total fund balances (deficit) (529,472) 136,079 (393,393) | | | - | | 2,683 | | 2,683 | | |
| Assigned: Student instruction 7,130 - 7,130 Student and staff support 145,466 - 145,466 Extracurricular activities 318 - 318 Facilities acquisition and construction 36,734 - 36,734 Other purposes 13,004 - 13,004 Unassigned (deficit) (784,985) (35,485) (820,470) Total fund balances (deficit) (529,472) 136,079 (393,393) | | | - | | | | | | |
| Student instruction 7,130 - 7,130 Student and staff support 145,466 - 145,466 Extracurricular activities 318 - 318 Facilities acquisition and construction 36,734 - 36,734 Other purposes 13,004 - 13,004 Unassigned (deficit) (784,985) (35,485) (820,470) Total fund balances (deficit) (529,472) 136,079 (393,393) | | | | | | | | | |
| Extracurricular activities 318 - 318 Facilities acquisition and construction 36,734 - 36,734 Other purposes 13,004 - 13,004 Unassigned (deficit) (784,985) (35,485) (820,470) Total fund balances (deficit) (529,472) 136,079 (393,393) | | | 7,130 | | - | | 7,130 | | |
| Extracurricular activities 318 - 318 Facilities acquisition and construction 36,734 - 36,734 Other purposes 13,004 - 13,004 Unassigned (deficit) (784,985) (35,485) (820,470) Total fund balances (deficit) (529,472) 136,079 (393,393) | | | 145,466 | | - | | 145,466 | | |
| Other purposes. 13,004 - 13,004 Unassigned (deficit) (784,985) (35,485) (820,470) Total fund balances (deficit) (529,472) 136,079 (393,393) | | | | | - | | 318 | | |
| Other purposes. 13,004 - 13,004 Unassigned (deficit) (784,985) (35,485) (820,470) Total fund balances (deficit) (529,472) 136,079 (393,393) | | | | | - | | | | |
| Unassigned (deficit) (784,985) (35,485) (820,470) Total fund balances (deficit) (529,472) 136,079 (393,393) | | | | | - | | 13,004 | | |
| | | | | | (35,485) | | | | |
| | Total fund balances (deficit) | | (529,472) | | 136,079 | | (393,393) | | |
| | Total liabilities, deferred inflows and fund balances | \$ | | \$ | | \$ | | | |

RECONCILIATION OF TOTAL GOVERNMENTAL FUND BALANCES TO NET POSITION OF GOVERNMENTAL ACTIVITIES JUNE 30, 2013

| Total governmental fund balances | | \$ (393,393) |
|--|-----------------|-----------------|
| Amounts reported for governmental activities on the statement of net position are different because: | | |
| Capital assets used in governmental activities are not financial resources and therefore are not reported in the funds. | | 1,791,382 |
| Other long-term assets are not available to pay for current-period expenditures and therefore are deferred inflows in the funds. | | |
| Taxes receivable | \$ 1,348,971 | |
| Intergovernmental receivable | 138,273 | |
| Total | | 1,487,244 |
| Accrued interest payable is not due and payable in the the current period | | |
| and therefore is not reported in the funds. | | (34,171) |
| Long-term liabilities, are not due and payable in the current period and therefore are not reported in the funds. | | |
| Compensated absences | (507,648) | |
| Capital lease obligations | (779,568) | |
| Qualified school construction bonds | (1,395,000) | |
| Total | | (2,682,216) |
| Net position of governmental activities | | \$ 168,846 |

STATEMENT OF REVENUES, EXPENDITURES AND CHANGES IN FUND BALANCES GOVERNMENTAL FUNDS FOR THE FISCAL YEAR ENDED JUNE 30, 2013

| | General | Go | Other vernmental Funds | Total Governmental Funds | | |
|--|-----------------|----|------------------------------|--------------------------------|------------|--|
| Revenues: | | | | | | |
| From local sources: | | | | | | |
| Taxes | \$ 4,056,667 | \$ | 699,906 | \$ | 4,756,573 | |
| Tuition | 588,815 | | - | | 588,815 | |
| Transportation fees | - | | 2,361 | | 2,361 | |
| Earnings on investments | 3,247 | | 144 | | 3,391 | |
| Charges for services | - | | 228,458 | | 228,458 | |
| Extracurricular | - | | 101,544 | | 101,544 | |
| Classroom materials and fees | 29,331 | | - | | 29,331 | |
| Rental income | 42,990 | | - | | 42,990 | |
| Contributions and donations | 20,452 | | 1,992 | | 22,444 | |
| Contract services | 20,876 | | - | | 20,876 | |
| Other local revenues | 41,213 | | - | | 41,213 | |
| Intergovernmental - state | 7,342,334 | | 37,288 | | 7,379,622 | |
| Intergovernmental - federal | <u> </u> | | 739,108 | | 739,108 | |
| Total revenues | 12,145,925 | | 1,810,801 | | 13,956,726 | |
| Expenditures: | | | | | | |
| Current: | | | | | | |
| Instruction: | | | | | | |
| Regular | 5,388,450 | | 35,682 | | 5,424,132 | |
| Special | 1,226,194 | | 490.036 | | 1,716,230 | |
| Vocational | 94,057 | | 470,030 | | 94,057 | |
| Other | 453,612 | | _ | | 453,612 | |
| Support services: | 433,012 | | - | | 455,012 | |
| Pupil | 578,836 | | _ | | 578,836 | |
| Instructional staff | 795,416 | | _ | | 795,416 | |
| Board of education | 21,180 | | _ | | 21,180 | |
| Administration | 1,106,835 | | _ | | 1,106,835 | |
| Fiscal | 368,508 | | 1,680 | | 370,188 | |
| Operations and maintenance | 1,362,507 | | 51,557 | | 1,414,064 | |
| Pupil transportation | 833,224 | | 948 | | 834,172 | |
| Central | 4,415 | | - | | 4,415 | |
| Operation of non-instructional services: | .,.10 | | | | ., | |
| Food service operations | _ | | 445,413 | | 445,413 | |
| Extracurricular activities | 296,500 | | 161,691 | | 458,191 | |
| Facilities acquisition and construction | 1,268 | | 3,000 | | 4,268 | |
| Capital outlay | 99,868 | | - | | 99,868 | |
| Debt service: | , | | | | , | |
| Principal retirement | 122,302 | | 608,466 | | 730,768 | |
| Interest and fiscal charges | 39,766 | | 20,585 | | 60,351 | |
| Total expenditures | 12,792,938 | | 1,819,058 | | 14,611,996 | |
| • | | | | | | |
| Deficiency of revenues under | | | | | | |
| expenditures | (647,013) | | (8,257) | | (655,270) | |
| 0.1 (* | | | | | | |
| Other financing sources (uses): | 500,000 | | | | 500,000 | |
| Sale of notes | 500,000 | | 71 147 | | 500,000 | |
| Transfers in. | (71 147) | | 71,147 | | 71,147 | |
| Transfers (out) | (71,147) | | - | | (71,147) | |
| Capital lease transaction | 99,868 | | | | 99,868 | |
| Total other financing sources (uses) | 528,721 | | 71,147 | | 599,868 | |
| Net change in fund balances | (118,292) | | 62,890 | | (55,402) | |
| Fund balances (deficit) at beginning of year | (412,492) | | 74,361 | | (338,131) | |
| Increase (decrease) in reserve for inventory | 1,312 | | (1,172) | | 140 | |
| Fund balances (deficit) at end of year | \$ (529,472) | \$ | 136,079 | \$ | (393,393) | |
| • | | | | | | |

RECONCILIATION OF THE STATEMENT OF REVENUES, EXPENDITURES AND CHANGES IN FUND BALANCES OF GOVERNMENTAL FUNDS TO THE STATEMENT OF ACTIVITIES FOR THE FISCAL YEAR ENDED JUNE 30, 2013

| Net change in fund balances - total governmental funds | | \$ (55,402) |
|---|---------------------------|----------------|
| Amounts reported for governmental activities in the statement of activities are different because: | | |
| Governmental funds report capital outlays as expenditures. However, in the statement of activities, the cost of those assets is allocated over their estimated useful lives as depreciation expense. Additions Depreciation expense Total | \$ 86,102 (294,130) | (208,028) |
| Governmental funds report expenditures for inventory when purchased, however, in the statement of activities, they are reported as an expense when consumed. | | 140 |
| Revenues in the statement of activities that do not provide current financial resources are not reported as revenues in the funds. Taxes Intergovernmental revenue Total | 68 123,283 | 123,351 |
| Repayment of long-term notes and lease principal is an expenditure in the governmental funds, but the repayment reduces long-term liabilities on the statement of net position. | | 230,768 |
| Issuance of capital leases are recorded as other financing sources in the funds; however, in the statement of activities, they are not reported as other financing sources as they increase liabilities on the statement of net position. | | (99,868) |
| In the statement of activities, interest is accrued on outstanding notes, whereas in governmental funds, an interest expenditure is reported when due. | | 9,871 |
| Some expenses reported in the statement of activities, such as compensated absences, do not require the use of current financial resources and therefore are not reported as expenditures in the governmental funds. | | 101,703 |
| Change in net position of governmental activities | | \$ 102,535 |

STATEMENT OF REVENUES, EXPENDITURES AND CHANGES IN FUND BALANCE - BUDGET AND ACTUAL (NON-GAAP BUDGETARY BASIS) GENERAL FUND

FOR THE FISCAL YEAR ENDED JUNE 30, 2013

| | | Budgeted | Amo | unts | | Final | nce with Budget sitive |
|--|----|-----------------|-----|------------|------------------|-------|------------------------------|
| | | Original | | Final | Actual | | ative) |
| Revenues: | | | | - | | | |
| From local sources: | | | | | | | |
| Property taxes | \$ | 3,021,527 | \$ | 2,477,541 | \$ 2,477,541 | \$ | - |
| Tuition | | 620,463 | | 588,815 | 588,815 | | - |
| Earnings on investments | | 3,351 | | 2,952 | 2,952 | | - |
| Rental income | | 46,162 | | 42,990 | 42,990 | | - |
| Contributions and donations | | 3,468 | | 751 | 751 | | - |
| Contract services | | 4,174 | | 20,876 | 20,876 | | - |
| Intergovernmental - state | | 6,884,750 | | 6,836,487 | 6,836,487 | | - |
| Total revenues | | 10,583,895 | | 9,970,412 | 9,970,412 | | - |
| Expenditures: | | | | | | | |
| Current: | | | | | | | |
| Instruction: | | 2.642.453 | | 0.606.130 | 0.000.100 | | |
| Regular | | 3,843,152 | | 3,696,120 | 3,696,120 | | - |
| Special | | 1,127,847 | | 1,220,090 | 1,220,090 | | - |
| Vocational | | 103,835 | | 94,402 | 94,402 | | - |
| Other | | 413,071 | | 395,213 | 395,213 | | - |
| Support services: | | 515 602 | | 106 162 | 106 162 | | |
| Pupil | | 515,683 | | 496,163 | 496,163 | | - |
| Instructional staff | | 796,606 | | 831,086 | 831,086 | | - |
| Board of education | | 30,680 | | 22,185 | 22,185 | | - |
| Administration | | 1,154,387 | | 1,114,405 | 1,114,405 | | - |
| Fiscal | | 368,692 | | 345,180 | 345,180 | | - |
| Operations and maintenance | | 955,939 | | 1,136,507 | 1,136,507 | | - |
| Pupil transportation | | 872,265 | | 949,288 | 949,288 | | - |
| Central | | 4,067 | | 4,415 | 4,415 | | - |
| Extracurricular activities | | 378,700 | | 367,815 | 367,815 | | - |
| Facilities acquisition and construction | | 74,901 | | 111,528 | 111,528 | | |
| Total expenditures | | 10,639,825 | | 10,784,397 | 10,784,397 | | - |
| Excess (deficiency) of revenues over (under) | | | | | | | |
| expenditures | | (55,930) | | (813,985) | (813,985) | | |
| Other financing sources (uses): | | | | | | | |
| Refund of prior year's expenditures | | 64,255 | | 111,496 | 111 406 | | |
| Refund of prior year's receipts | | * | | (769) | 111,496 (769) | | - |
| Transfers (out) | | (9) (63,078) | | (77,788) | (77,788) | | - |
| Sale of notes | | 12,137 | | 500,000 | 500,000 | | _ |
| Sale of capital assets | | 81 | | 3,343 | 3,343 | | _ |
| | | | | | | | |
| Total other financing sources (uses) | | 13,386 | | 536,282 | 536,282 | | |
| Net change in fund balance | | (42,544) | | (277,703) | (277,703) | | - |
| Fund balance at beginning of year | | 765,815 | | 765,815 | 765,815 | | - |
| Prior year encumbrances appropriated | _ | 118,959 | | 118,959 | 118,959 | | |
| Fund balance at end of year | \$ | 842,230 | \$ | 607,071 | \$ 607,071 | \$ | |

STATEMENT OF FIDUCIARY ASSETS AND LIABILITIES FIDUCIARY FUNDS JUNE 30, 2013

| | A | Agency |
|-----------------------|----|--------|
| Assets: | | |
| Equity in pooled cash | | |
| and cash equivalents | \$ | 47,406 |
| | | |
| Total assets | \$ | 47,406 |
| | | |
| Liabilities: | | |
| Accounts payable | \$ | 68 |
| Due to students | | 47,338 |
| Total liabilities | \$ | 47,406 |

| THIS PAGE IS INTENTIONALLY LEFT BLANK |
|---------------------------------------|
| |
| |
| |



NOTES TO THE BASIC FINANCIAL STATEMENTS FOR THE FISCAL YEAR ENDED JUNE 30, 2013

NOTE 1 - DESCRIPTION OF THE SCHOOL DISTRICT

The Champion Local School District (the "District") is organized under Article VI, Sections 2 and 3 of the Constitution of the State of Ohio. The District operates under a locally-elected Board form of government consisting of five members elected at-large for staggered four-year terms. The District provides educational services as authorized by State statute and/or federal guidelines.

The District is the 347th largest in the State of Ohio (out of approximately 918 public school districts and community schools in the State of Ohio) in terms of enrollment. It is staffed by 56 non-certified employees and 103 certified full-time teaching personnel who provide services to 1,577 students and other community members. The District currently operates 3 instructional buildings, 1 athletic building and 1 garage.

NOTE 2 - SUMMARY OF SIGNIFICANT ACCOUNTING POLICIES

The basic financial statements of the District have been prepared in conformity with accounting principles generally accepted in the United States of America (GAAP) as applied to governmental units. The Governmental Accounting Standards Board (GASB) is the accepted standard-setting body for establishing governmental accounting and financial reporting principles. The District's significant accounting policies are described below.

A. Reporting Entity

The reporting entity has been defined in accordance with GASB Statement No. 14, "<u>The Financial Reporting Entity</u>" as amended by GASB Statement No. 39, "<u>Determining Whether Certain Organizations Are Component Units</u>" and GASB Statement No. 61, "<u>The Financial Reporting Entity: Omnibus an amendment of GASB Statements No. 14 and No. 34</u>". The reporting entity is composed of the primary government and component units. The primary government consists of all funds, departments, boards and agencies that are not legally separate from the District. For the District, this includes general operations, food service, and student related activities of the District.

Component units are legally separate organizations for which the District is financially accountable. The District is financially accountable for an organization if the District appoints a voting majority of the organization's Governing Board and (1) the District is able to significantly influence the programs or services performed or provided by the organization; or (2) the District is legally entitled to or can otherwise access the organization's resources; or (3) the District is legally obligated or has otherwise assumed the responsibility to finance the deficits of, or provide financial support to, the organization; or (4) the District is obligated for the debt of the organization. Component units may also include organizations that are fiscally dependent on the District in that the District approves the budget, the issuance of debt or the levying of taxes. Certain organizations are also included as component units if the nature and significance of the relationship between the primary government and the organization is such that exclusion by the primary government would render the primary government's financial statements incomplete or misleading. Based upon the application of these criteria, the District has no component units. The basic financial statements of the reporting entity include only those of the District (the primary government).

NOTES TO THE BASIC FINANCIAL STATEMENTS FOR THE FISCAL YEAR ENDED JUNE 30, 2013

NOTE 2 - SUMMARY OF SIGNIFICANT ACCOUNTING POLICIES - (Continued)

The following organizations are described due to their relationship to the District:

BLENDED COMPONENT UNIT

Champion School Building Corporation

The Champion School Building Corporation is considered a component unit of the District by virtue of meeting the criteria noted above. The corporation is a nonprofit organization with the specific purpose of purchasing, leasing or otherwise acquiring real estate and to construct thereon any and all public improvements, within the boundaries of the District.

JOINTLY GOVERNED ORGANIZATIONS

Northeast Ohio Management Information Network (NEOMIN)

NEOMIN is a jointly governed organization among thirty school districts in Trumbull and Ashtabula Counties. The jointly governed organization was formed for the purpose of applying modern technology with the aid of computers and other electronic equipment to the administrative and instructional functions among member districts. Each of the districts supports NEOMIN based upon a per pupil charge.

Superintendents of the participating school districts are eligible to be voting members of the Governing Board which consists of ten members: the Trumbull and Ashtabula County superintendents (permanent members), three superintendents from Ashtabula County school districts, three superintendents from Trumbull County school districts and a treasurer from each county who must be employed by a participating school district, the fiscal agent or NEOMIN. The degree of control exercised by any participating school district is limited to its representation on the Governing Board. To obtain a copy of NEOMIN's financial statements, write to the Trumbull County Educational Service Center, 528 Educational Highway, Warren, Ohio 44483.

Trumbull Career and Technical Center

The Trumbull Career and Technical Center is a distinct political subdivision of the State of Ohio operated under the direction of a Board consisting of one representative from each of the 14 participating school district's elected boards, which possesses its own budgeting and taxing authority. Financial information may be obtained by contacting the Treasurer of the Trumbull Career and Technical Center, 528 Educational Highway, Warren, Ohio 44483.

INSURANCE PURCHASING POOLS

Ohio Association of School Business Officials Workers' Compensation Group Rating Program

The District participates in the Ohio Association of School Business Officials (OASBO) Workers' Compensation Group Rating Program (GRP), an insurance purchasing pool. The GRP was established under Section 4123.29 of the Ohio Revised Code. The GRP's business and affairs are conducted by a three-member Board of Directors consisting of the President, the President-Elect and the Immediate Past President of the OASBO. The Executive Director of the OASBO, or his designee, serves as coordinator of the program. Each year, the participating school districts pay an enrollment fee to the GRP to cover the costs of administering the program.

NOTES TO THE BASIC FINANCIAL STATEMENTS FOR THE FISCAL YEAR ENDED JUNE 30, 2013

NOTE 2 - SUMMARY OF SIGNIFICANT ACCOUNTING POLICIES - (Continued)

Trumbull County Schools Employee Insurance Benefit Consortium Association

The Trumbull County Schools Employee Insurance Benefit Consortium Association (the "Consortium") is a shared risk pool comprised of fifteen Trumbull County school districts. The Consortium is governed by an assembly which consists of one representative from each participating school district (usually the superintendent or designee). The assembly exercises controls over the operations of the Consortium. All Consortium revenues are generated from charges for services and remitted to the fiscal agent Trumbull County Educational Service Center. The fiscal agent will then remit the charges for services to Watson Wyatt Worldwide in Cleveland, Ohio, an agent of Medical Mutual, who acts in the capacity of a third-party administrator (TPA) for claims processing.

B. Fund Accounting

The District uses funds to maintain its financial records during the year. A fund is defined as a fiscal and accounting entity with a self balancing set of accounts. There are three categories of funds: governmental, proprietary and fiduciary.

GOVERNMENTAL FUNDS

Governmental funds are those through which most governmental functions typically are financed. Governmental fund reporting focuses on the sources, uses and balances of current financial resources. Expendable assets are assigned to the various governmental funds according to the purposes for which they may or must be used. Current liabilities and deferred inflows of resources are assigned to the fund from which they will be paid. The difference between governmental fund assets and deferred outflows of resources and liabilities and deferred inflows of resources is reported as fund balance. The following is the District's only major governmental fund:

<u>General fund</u> -The general fund is used to account for and report all financial resources not accounted for and reported in another fund. The general fund balance is available for any purpose provided it is expended or transferred according to the general laws of Ohio.

Other governmental funds of the District are used to account for (a) specific revenue sources that are restricted or committed to an expenditure for specified purposes other than debt service or capital projects (b) financial resources that are restricted, committed, or assigned to expenditures for principal and interest and (c) financial resources that are restricted, committed or assigned to expenditures for capital outlays including the acquisition or construction or capital facilities and other capital assets.

PROPRIETARY FUNDS

Proprietary funds are used to account for the District's ongoing activities which are similar to those often found in the private sector. The District has no proprietary funds.

NOTES TO THE BASIC FINANCIAL STATEMENTS FOR THE FISCAL YEAR ENDED JUNE 30, 2013

NOTE 2 - SUMMARY OF SIGNIFICANT ACCOUNTING POLICIES - (Continued)

FIDUCIARY FUNDS

Fiduciary fund reporting focuses on net position and changes in net position. The fiduciary fund category is split into four classifications: pension trust funds, investment trust funds, private-purpose trust funds and agency funds. Trust funds are used to account for assets held by the District under a trust agreement for individuals, private organizations, or other governments and are therefore not available to support the District's own programs. The District has no trust funds. Agency funds are custodial in nature (assets equal liabilities) and do not involve measurement of results of operations. The District's agency fund accounts for student activities.

C. Basis of Presentation and Measurement Focus

<u>Government-wide Financial Statements</u> - The statement of net position and the statement of activities display information about the District as a whole. These statements include the financial activities of the primary government, except for fiduciary funds.

The government-wide statement of activities presents a comparison between direct expenses and program revenues for each function or program of the governmental activities of the District. Direct expenses are those that are specifically associated with a service, program or department and therefore clearly identifiable to a particular function. Program revenues include amounts paid by the recipient of goods or services offered by the program and grants and contributions that are restricted to meeting the operational or capital requirements of a particular program. Revenues not classified as program revenues are presented as general revenues of the District.

The government-wide financial statements are prepared using the economic resources measurement focus. All assets and deferred outflows of resources and all liabilities and deferred inflows of resources associated with the operation of the District are included on the statement of net position.

<u>Fund Financial Statements</u> - Fund financial statements report detailed information about the District. The focus of governmental fund financial statements is on major funds rather than reporting funds by type. Each major fund is presented in a separate column, and all nonmajor funds are aggregated into one column. Fiduciary funds are reported by fund type.

All governmental funds are accounted for using a flow of current financial resources measurement focus. With this measurement focus, only current assets and deferred outflows of resources and current liabilities and deferred inflows of resources generally are included on the balance sheet. The statement of revenues, expenditures and changes in fund balances reports on the sources (i.e., revenues and other financing sources) and uses (i.e., expenditures and other financing uses) of current financial resources. This approach differs from the manner in which the governmental activities of the government-wide financial statements are prepared. Governmental fund financial statements therefore include a reconciliation with brief explanations to better identify the relationship between the government-wide statements and the statements for governmental funds.

Agency funds do not report a measurement focus as they do not report operations.

NOTES TO THE BASIC FINANCIAL STATEMENTS FOR THE FISCAL YEAR ENDED JUNE 30, 2013

NOTE 2 - SUMMARY OF SIGNIFICANT ACCOUNTING POLICIES - (Continued)

D. Basis of Accounting

Basis of accounting determines when transactions are recorded in the financial records and reported on the financial statements. Government-wide financial statements are prepared using the accrual basis of accounting. Governmental funds use the modified accrual basis of accounting. Fiduciary funds also use the accrual basis of accounting.

<u>Revenues - Exchange and Nonexchange Transactions</u> - Revenue resulting from exchange transactions, in which each party gives and receives essentially equal value is recorded on the accrual basis when the exchange takes place. On a modified accrual basis, revenue is recorded in the fiscal year in which the resources are measurable and become available. Available means that the resources will be collected within the current fiscal year or are expected to be collected soon enough thereafter to be used to pay liabilities of the current fiscal year. For the District, available means expected to be received within sixty days of fiscal year end.

Nonexchange transactions, in which the District receives value without directly giving equal value in return, include property taxes, grants, entitlements and donations. On an accrual basis, revenue from property taxes is recognized in the fiscal year for which the taxes are levied (See Note 6).

Revenue from grants, entitlements and donations is recognized in the fiscal year in which all eligibility requirements have been satisfied. Eligibility requirements include timing requirements, which specify the year when the resources are required to be used or the fiscal year when use is first permitted, matching requirements, in which the District must provide local resources to be used for a specified purpose, and expenditure requirements, in which the resources are provided to the District on a reimbursement basis. On a modified accrual basis, revenue from nonexchange transactions must also be available before it can be recognized.

Under the modified accrual basis, the following revenue sources are considered to be both measurable and available at fiscal year-end: property taxes available as an advance, interest, tuition, grants, student fees and rentals.

<u>Deferred Inflows of Resources and Deferred Outflows of Resources</u> - A deferred inflow of resources is an acquisition of net position by the District that is applicable to a future reporting period. A deferred outflow of resources is a consumption of net position by the District that is applicable to a future reporting period.

Property taxes for which there is an enforceable legal claim as of June 30, 2013, but which were levied to finance fiscal year 2014 operations, and other revenues received in advance of the fiscal year for which they were intended to finance, have been recorded as deferred inflows. Grants not received within the available period, grants and entitlements received before the eligibility requirements are met, and delinquent property taxes due at June 30, 2013, are recorded as deferred inflows on the governmental fund financial statements.

On governmental fund financial statements, receivables that will not be collected within the available period have been reported as deferred inflows of resources.

NOTES TO THE BASIC FINANCIAL STATEMENTS FOR THE FISCAL YEAR ENDED JUNE 30, 2013

NOTE 2 - SUMMARY OF SIGNIFICANT ACCOUNTING POLICIES - (Continued)

<u>Expenses/Expenditures</u> - On the accrual basis of accounting, expenses are recognized at the time they are incurred. The entitlement value of donated commodities received during the year is reported in the statement of revenues, expenditures and changes in fund balances as an expenditure with a like amount reported as intergovernmental revenue.

The measurement focus of governmental fund accounting is on decreases in net financial resources (expenditures) rather than expenses. Expenditures are generally recognized in the accounting period in which the related fund liability is incurred, if measurable. Allocations of cost, such as depreciation and amortization, are not recognized in governmental funds.

E. Budgets

The District is required by State statute to adopt an annual appropriated cash basis budget for all funds. The specific timetable for fiscal year 2013 is as follows:

- 1. Prior to January 15, the Superintendent and Treasurer submit to the Board of Education a proposed operating budget for the fiscal year commencing the following July 1. The budget includes proposed expenditures and the means of financing for all funds. Public hearings are publicized and conducted to obtain taxpayers' comments. The purpose of this budget document is to reflect the need for existing (or increased) tax rates.
- 2. By no later than January 20, the Board-adopted budget is filed with the Trumbull County Budget Commission for tax rate determination.
- 3. Prior to April 1, the Board of Education accepts, by formal resolution, the tax rates as determined by the Budget Commission and receives the Commission's certificate of estimated resources which states the projected revenue of each fund. Prior to July 1, the District must revise its budget so that total contemplated expenditures from any fund during the ensuing year will not exceed the amount stated in the certificate of estimated resources. The revised budget then serves as a basis for the appropriation measure. On or about July 1, the certificate is amended to include any unencumbered balances from the preceding year as reported by the District Treasurer. The certificate of estimated resources may be further amended during the year if projected increases or decreases in revenue are identified by the District Treasurer. The budget figures, as shown in the accompanying budgetary statements, reflect the amounts set forth in the original and final certificates of estimated resources issued for fiscal year 2013.
- 4. By July 1, the annual appropriation resolution is legally enacted by the Board of Education at the fund level of expenditures, which is the legal level of budgetary control. State statute permits a temporary appropriation to be effective until no later than October 1 of each year. Although the legal level of budgetary control was established at the fund level of expenditures, the District has elected to present budgetary statement comparisons at the fund and function level of expenditures. Resolution appropriations by fund must be within the estimated resources as certified by the County Budget Commission and the total of expenditures and encumbrances may not exceed the appropriation totals.
- 5. Any revisions that alter the total of any fund appropriation must be approved by the Board of Education.

NOTES TO THE BASIC FINANCIAL STATEMENTS FOR THE FISCAL YEAR ENDED JUNE 30, 2013

NOTE 2 - SUMMARY OF SIGNIFICANT ACCOUNTING POLICIES - (Continued)

- 6. Formal budgetary integration is employed as a management control device during the year for all funds consistent with the general obligation bond indenture and other statutory provisions. All funds completed the year within the amount of their legally authorized cash basis appropriation.
- 7. Appropriation amounts are as originally adopted, or as amended by the Board of Education through the year by supplemental appropriations, which either reallocated or increased the original appropriated amounts. All supplemental appropriations were legally enacted by the Board prior to June 30, 2013. The budget figures, as shown in the accompanying budgetary statements, reflect the original and final appropriation amounts including all amendments and modifications.
- 8. Unencumbered appropriations lapse at year end. Encumbered appropriations are carried forward to the succeeding fiscal year and need not be reappropriated. Expenditures plus encumbrances may not legally exceed budgeted appropriations at the fund level.

F. Cash and Investments

To improve cash management, cash received by the District is pooled in a central bank account. Monies for all funds are maintained in this pool. Individual fund integrity is maintained through the District's records. Each fund's interest in the pool is presented as "equity in pooled cash and cash equivalents" on the basic financial statements.

During fiscal year 2013, investments were limited to State Treasury Asset Reserve of Ohio (STAR Ohio). Except for nonparticipating investment contracts, investments are reported at fair value, which is based on quoted market prices. Nonparticipating investment contracts, such as repurchase agreements, are reported at cost.

The District has invested funds in STAR Ohio during fiscal year 2013. STAR Ohio is an investment pool managed by the State Treasurer's Office, which allows governments within the State to pool their funds for investment purposes. STAR Ohio is not registered with the SEC as an investment company, but does operate in a manner consistent with Rule 2a7 of the Investment Company Act of 1940. Investments in STAR Ohio are valued at STAR Ohio's shares price which is the price the investment could be sold for on June 30, 2013.

Under existing Ohio statutes, all investment earnings are assigned to the general fund, unless statutorily required to be credited to a specific fund. By policy of the Board of Education, investment earnings are assigned to the general fund, the permanent improvement capital projects fund, and the food service special revenue fund. The food service special revenue fund receives interest earnings based upon federal mandate. Interest revenue credited to the general fund during fiscal year 2013 amounted to \$3,247, which includes \$459 assigned from other District funds.

For presentation on the basic financial statements, investments of the cash management pool and investments with original maturities of three months or less at the time they are purchased by the District are considered to be cash equivalents. Investments with an initial maturity of more than three months are reported as investments.

An analysis of the District's investment account at year end is provided in Note 4.

NOTES TO THE BASIC FINANCIAL STATEMENTS FOR THE FISCAL YEAR ENDED JUNE 30, 2013

NOTE 2 - SUMMARY OF SIGNIFICANT ACCOUNTING POLICIES - (Continued)

G. Inventory

On government-wide and fund financial statements, purchased inventories are presented at the lower of cost or market and donated commodities are presented at their entitlement value. On the government-wide statements, inventories are recorded on a first-in, first-out basis and are expensed when used. Inventories are accounted for using the purchase method on the fund financial statements and using the consumption method on the government-wide statements.

On the fund financial statements, reported material and supplies inventory is equally offset by the amount reported in nonspendable fund balance classification in the governmental funds which indicates that it does not constitute available spendable resources even though it is a component of net current assets.

Inventory consists of expendable supplies held for consumption, donated food and purchased food.

H. Capital Assets

General capital assets generally result from expenditures in the governmental funds. These assets are reported in the governmental activities column of the government-wide statement of net position, but are not reported in the fund financial statements.

All capital assets are capitalized at cost (or estimated historical cost) and updated for additions and retirements during the year. Donated capital assets are recorded at their fair market values as of the date received. The District maintains a capitalization threshold of \$1,000. Improvements are capitalized; the costs of normal maintenance and repairs that do not add to the value of the asset or materially extend an asset's life are not. The District does not possess infrastructure.

All reported capital assets, except land, are depreciated. Improvements are depreciated over the remaining useful lives of the related capital assets. Depreciation is computed using the straight-line method over the following useful lives:

| | Governmental |
|----------------------------|-----------------|
| | Activities |
| Description | Estimated Lives |
| Buildings and improvements | 15 - 30 years |
| Land improvements | 15 - 30 years |
| Furniture and equipment | 5 - 20 years |
| Vehicles | 5 - 15 years |

I. Interfund Balances

On fund financial statements, receivables and payables resulting from short-term interfund loans are classified as "interfund loans receivable/payable." These amounts are eliminated in the governmental activities column on the statement of net position. The District had no interfund balances at June 30, 2013.

NOTES TO THE BASIC FINANCIAL STATEMENTS FOR THE FISCAL YEAR ENDED JUNE 30, 2013

NOTE 2 - SUMMARY OF SIGNIFICANT ACCOUNTING POLICIES - (Continued)

J. Compensated Absences

Compensated absences of the District consist of vacation leave and sick leave to the extent that payments to the employee for these absences are attributable to services already rendered and are not contingent on a specific event that is outside the control of the District and the employee.

In accordance with the provisions of GASB Statement No. 16, "Accounting for Compensated Absences", a liability for vacation leave is accrued if a) the employees' rights to payment are attributable to services already rendered; and b) it is probable that the employer will compensate the employees for the benefits through paid time off or other means, such as cash payment at termination or retirement. An accrual for earned sick leave is made to the extent that it is probable that the benefits will result in termination (severance) payments. A liability for sick leave is accrued using the vesting method; i.e., the liability is based on the sick leave accumulated at June 30, 2013, by those employees who are currently eligible to receive termination (severance) payments, as well as those employees expected to become eligible in the future. For purposes of establishing a liability for sick leave on employees expected to become eligible to retire in the future, all employees with at least 15 years of current service with the District, were considered expected to become eligible to retire in accordance with GASB Statement No. 16.

The total liability for vacation and sick leave payments has been calculated using pay rates in effect at June 30, 2013, and reduced to the maximum payment allowed by labor contract and/or statute, plus any applicable additional salary related payments.

The entire compensated absence liability is reported on the government-wide financial statements.

For governmental fund financial statements, compensated absences are recognized as liabilities and expenditures as payments come due each period upon the occurrence of employee resignations and retirements.

K. Accrued Liabilities and Long-Term Obligations

All payables, accrued liabilities and long-term obligations are reported in the government-wide financial statements.

In general, governmental fund payables and accrued liabilities that, once incurred, are paid in a timely manner and in full from current financial resources, are reported as obligations of the funds. However, claims and judgments and compensated absences that will be paid from governmental funds are reported as a liability in the fund financial statements only to the extent that they are due for payment during the current year. Notes, bonds and capital leases are recognized as a liability on the fund financial statements when due.

NOTES TO THE BASIC FINANCIAL STATEMENTS FOR THE FISCAL YEAR ENDED JUNE 30, 2013

NOTE 2 - SUMMARY OF SIGNIFICANT ACCOUNTING POLICIES - (Continued)

L. Fund Balance

Fund balance is divided into five classifications based primarily on the extent to which the District is bound to observe constraints imposed upon the use of the resources in the governmental funds. The classifications are as follows:

<u>Nonspendable</u> - The nonspendable fund balance classification includes amounts that cannot be spent because they are not in spendable form or legally required to be maintained intact. The "not in spendable form" criterion includes items that are not expected to be converted to cash. It also includes the long-term amount of loans receivable.

<u>Restricted</u> - Fund balance is reported as restricted when constraints are placed on the use of resources that are either externally imposed by creditors (such as through debt covenants), grantors, contributors, or laws or regulations of other governments, or imposed by law through constitutional provisions or enabling legislation.

<u>Committed</u> - The committed fund balance classification includes amounts that can be used only for the specific purposes imposed by a formal action (resolution) of the District Board of Education (the highest level of decision making authority). Those committed amounts cannot be used for any other purpose unless the District Board of Education removes or changes the specified use by taking the same type of action (resolution) it employed to previously commit those amounts. Committed fund balance also incorporates contractual obligations to the extent that existing resources in the fund have been specifically committed for use in satisfying those contractual requirements.

<u>Assigned</u> - Amounts in the assigned fund balance classification are intended to be used by the District for specific purposes, but do not meet the criteria to be classified as restricted nor committed. In governmental funds other than the general fund, assigned fund balance represents the remaining amount that is not restricted or committed. In the general fund, assigned amounts represent intended uses established by policies of the District Board of Education, which includes giving the Treasurer the authority to constrain monies for intended purposes.

<u>Unassigned</u> - Unassigned fund balance is the residual classification for the general fund and includes all spendable amounts not contained in the other classifications. In other governmental funds, the unassigned classification is only used to report a deficit fund balance resulting from overspending for specific purposes for which amounts had been restricted, committed, or assigned.

The District applies restricted resources first when expenditures are incurred for purposes for which restricted and unrestricted (committed, assigned, and unassigned) fund balance is available. Similarly, within unrestricted fund balance, committed amounts are reduced first followed by assigned, and then unassigned amounts when expenditures are incurred for purposes for which amounts in any of the unrestricted fund balance classifications could be used.

NOTES TO THE BASIC FINANCIAL STATEMENTS FOR THE FISCAL YEAR ENDED JUNE 30, 2013

NOTE 2 - SUMMARY OF SIGNIFICANT ACCOUNTING POLICIES - (Continued)

M. Prepayments

Certain payments to vendors reflect the costs applicable to future accounting periods and are recorded as prepaid items in both government-wide and fund financial statements. These items are reported as assets on the balance sheet using the consumption method. A current asset for the prepaid amounts is recorded at the time of the purchase and the expenditure/expense is reported in the year in which services are consumed. At fiscal year end, because prepayments are not available to finance future governmental fund expenditures, the fund balance is nonspendable by an amount equal to the carrying value of the asset on the fund financial statements.

N. Net Position

Net position represents the difference between assets and deferred outflows and liabilities and deferred inflows. The net position component "net investment in capital assets," consists of capital assets, net of accumulated depreciation, reduced by the outstanding balances of any borrowing used for the acquisition, construction or improvement of those assets. Deferred outflows of resources and deferred inflows of resources that are attributable to the acquisition, construction or improvement of those assets or related debt also should be included in this component of net position. Net position is reported as restricted when there are limitations imposed on its use either through the enabling legislation adopted by the District or through external restrictions imposed by creditors, grantors or laws or regulations of other governments.

The District applies restricted resources first when an expense is incurred for purposes for which both restricted and unrestricted net position is available.

O. Estimates

The preparation of the basic financial statements in conformity with GAAP requires management to make estimates and assumptions that affect the amounts reported in the basic financial statements and accompanying notes. Actual results may differ from those estimates.

P. Interfund Activity

Exchange transactions between funds are reported as revenues in the seller funds and as expenditures/expenses in the purchaser funds. Flows of cash or goods from one fund to another without a requirement for repayment are reported as interfund transfers. Interfund transfers are reported as other financing sources/uses in governmental funds. Repayments from funds responsible for particular expenditures/expenses to the funds that initially paid for them are not presented on the basic financial statements.

Q. Extraordinary and Special Items

Extraordinary items are transactions or events that are both unusual in nature and infrequent in occurrence. Special items are transactions or events that are within the control of the Board of Education and that are either unusual in nature or infrequent in occurrence. Neither type of transaction occurred during fiscal year 2013.

NOTES TO THE BASIC FINANCIAL STATEMENTS FOR THE FISCAL YEAR ENDED JUNE 30, 2013

NOTE 3 - ACCOUNTABILITY AND COMPLIANCE

A. Change in Accounting Principles

For fiscal year 2013, the District has implemented GASB Statement No. 60, "<u>Accounting and Financial Reporting for Service Concession Arrangements</u>", GASB Statement No. 61, "<u>The Financial Reporting Entity: Omnibus an amendment of GASB Statements No. 14 and No. 34</u>", GASB Statement No. 62, "<u>Codification of Accounting and Financial Reporting Guidance Contained in Pre-November 30, 1989 FASB and AICPA pronouncements</u>", GASB Statement No. 63, "<u>Financial Reporting of Deferred Outflows of Resources, Deferred Inflows of Resources, and Net Position</u>", GASB Statement No. 65, "<u>Items Previously Reported as Assets and Liabilities</u>", and GASB Statement No. 66, "Technical Corrections-2012".

GASB Statement No. 60 addresses issues related to service concession arrangements (SCAs), which are a type of public-private or public-public partnership. An SCA is an arrangement between a transferor (a government) and an operator (governmental or nongovernmental entity) in which (1) the transferor conveys to an operator the right and related obligation to provide services through the use of infrastructure or another public asset (a "facility") in exchange for significant consideration and (2) the operator collects and is compensated by fees from third parties. The implementation of GASB Statement No. 60 did not have an effect on the financial statements of the District.

GASB Statement No. 61 modifies certain requirements for inclusion of component units in the financial reporting entity. The Statement amends the criteria for reporting component units as if they were part of the primary government in certain circumstances. Finally, the Statement also clarifies the reporting of equity interests in legally separate organizations. The implementation of GASB Statement No. 61 did not have an effect on the financial statements of the District.

GASB Statement No. 62 codifies accounting and financial reporting guidance contained in pre-November 30, 1989 FASB and AICPA pronouncements in an effort to codify all sources of GAAP for State and local governments so that they derive from a single source. The implementation of GASB Statement No. 62 did not have an effect on the financial statements of the District.

GASB Statement No. 63 provides financial and reporting guidance for *deferred outflows of resources* and *deferred inflows of resources* which are financial statement elements that are distinct from assets and liabilities. GASB Statement No. 63 standardizes the presentation of deferred outflows of resources and deferred inflows of resources and their effects on a government's *net position*. The implementation of GASB Statement No. 63 has changed the presentation of the District's financial statements to incorporate the concepts of net position, deferred outflows of resources and deferred inflows of resources.

GASB Statement No. 65 establishes accounting and financial reporting standards that reclassify, as deferred outflows of resources or deferred inflows of resources, certain items that were previously reported as assets and liabilities and recognizes, as outflows of resources or inflows of resources, certain items that were previously reported as assets and liabilities. GASB Statement No. 65 also provides other financial reporting guidance related to the impact of the financial statement elements deferred outflows of resources and deferred inflows of resources, such as changes in the determination of the major fund calculations and limiting the use of the term deferred in financial statement presentations.

NOTES TO THE BASIC FINANCIAL STATEMENTS FOR THE FISCAL YEAR ENDED JUNE 30, 2013

NOTE 3 - ACCOUNTABILITY AND COMPLIANCE - (Continued)

GASB Statement No. 66 enhances the usefulness of financial reports by resolving conflicting accounting and financial reporting guidance that could diminish the consistency of financial reporting. The implementation of GASB Statement No. 66 did not have an effect on the financial statements of the District.

B. Deficit Fund Balances

Fund balances at June 30, 2013 included the following individual fund deficits:

| Major fund | Deficit |
|---------------------------------|------------|
| General | \$ 529,472 |
| Nonmajor funds | |
| Food service | 4,110 |
| IDEA Part-B | 15,448 |
| Title I, disadvantaged children | 2,005 |
| Improving teacher quality | 8,096 |

NOTE 4 - DEPOSITS AND INVESTMENTS

State statutes classify monies held by the District into three categories.

Active deposits are public deposits necessary to meet current demands on the treasury. Such monies must be maintained either as cash in the District treasury, in commercial accounts payable or withdrawable on demand, including negotiable order of withdrawal (NOW) accounts, or in money market deposit accounts.

Inactive deposits are public deposits that the Board of Education has identified as not required for use within the current five year period of designation of depositories. Inactive deposits must either be evidenced by certificates of deposit maturing not later than the end of the current period of designation of depositories, or by savings or deposit accounts including, but not limited to, passbook accounts.

Interim deposits are deposits of interim monies. Interim monies are those monies which are not needed for immediate use, but which will be needed before the end of the current period of designation of depositories. Interim deposits must be evidenced by time certificates of deposit maturing not more than one year from the date of deposit or by savings or deposit accounts including passbook accounts.

Interim monies may be deposited or invested in the following securities:

1. United States Treasury Notes, Bills, Bonds, or any other obligation or security issued by the United States Treasury or any other obligation guaranteed as to principal and interest by the United States;

NOTES TO THE BASIC FINANCIAL STATEMENTS FOR THE FISCAL YEAR ENDED JUNE 30, 2013

NOTE 4 - DEPOSITS AND INVESTMENTS - (Continued)

- 2. Bonds, notes, debentures, or any other obligations or securities issued by any federal government agency or instrumentality, including, but not limited to, the Federal National Mortgage Association, Federal Home Loan Bank, Federal Farm Credit Bank, Federal Home Loan Mortgage Corporation, Government National Mortgage Association, and Student Loan Marketing Association. All federal agency securities shall be direct issuances of federal government agencies or instrumentalities;
- Written repurchase agreements in the securities listed above provided that the market value of the securities subject to the repurchase agreement must exceed the principal value of the agreement by at least two percent and be marked to market daily, and that the term of the agreement must not exceed thirty days;
- 4. Bonds and other obligations of the State of Ohio;
- 5. No-load money market mutual funds consisting exclusively of obligations described items (1) and (2) above and repurchase agreements secured by such obligations, provided that investments in securities described in this division are made only through eligible institutions;
- 6. The State Treasurer's investment pool (STAR Ohio);
- 7. Certain banker's acceptance and commercial paper notes for a period not to exceed one-hundred-eighty days from the purchase date in an amount not to exceed twenty-five percent of the interim monies available for investment at any one time; and,
- 8. Under limited circumstances, corporate debt interests rated in either of the two highest classifications by at least two nationally recognized rating agencies.

Protection of the District's deposits is provided by the Federal Deposit Insurance Corporation (FDIC), by eligible securities pledged by the financial institution as security for repayment, by surety company bonds deposited with the Treasurer by the financial institution or by a single collateral pool established by the financial institution to secure the repayment of all public monies deposited with the institution.

Investments in stripped principal or interest obligations, reverse repurchase agreements and derivatives are prohibited. The issuance of taxable notes for the purpose of arbitrage, the use of leverage and short selling are also prohibited. An investment must mature within five years from the date of purchase unless matched to a specific obligation or debt of the District, and must be purchased with the expectation that it will be held to maturity. Investments may only be made through specified dealers and institutions. Payment for investments may be made only upon delivery of the securities representing the investments to the Treasurer or, if the securities are not represented by a certificate, upon receipt of confirmation of transfer from the custodian.

A. Cash on Hand

At year end, the District had \$609 in undeposited cash on hand which is included on the financial statements of the District as part of "equity in pooled cash and cash equivalents".

NOTES TO THE BASIC FINANCIAL STATEMENTS FOR THE FISCAL YEAR ENDED JUNE 30, 2013

NOTE 4 - DEPOSITS AND INVESTMENTS - (Continued)

B. Deposits with Financial Institutions

At June 30, 2013, the carrying amount of all District deposits was \$1,146,184. Based on the criteria described in GASB Statement No. 40, "Deposits and Investment Risk Disclosures", as of June 30, 2013, \$934,958 of the District's bank balance of \$1,201,147 was exposed to custodial risk as discussed below, while \$266,189 was covered by the FDIC.

Custodial credit risk is the risk that, in the event of bank failure, the District's deposits may not be returned. All deposits are collateralized with eligible securities in amounts equal to at least 105% of the carrying value of the deposits. Such collateral, as permitted by the Ohio Revised Code, is held in single financial institution collateral pools at Federal Reserve Banks, or at member banks of the federal reserve system, in the name of the respective depository bank and pledged as a pool of collateral against all of the public deposits it holds or as specific collateral held at the Federal Reserve Bank in the name of the District. The District has no deposit policy for custodial credit risk beyond the requirements of State statute. Although the securities were held by the pledging institutions' trust department and all statutory requirements for the deposit of money had been followed, noncompliance with federal requirements could potentially subject the District to a successful claim by the FDIC.

C. Investments

As of June 30, 2013, the District had the following investments and maturities:

| | | | Investment | Maturities |
|------------------------|------------|---|------------|------------|
| <u>Investment type</u> | Fair Value | | 6 month | s or less |
| STAR Ohio | \$ | 2 | \$ | 2 |

Interest Rate Risk: Interest rate risk arises as potential purchasers of debt securities will not agree to pay face value for those securities if interest rates subsequently rise. As a means of limiting its exposure to fair value losses arising from rising interest rates and according to State law, the District's investment policy limits investment portfolio maturities to five years or less.

Credit Risk: STAR Ohio carries a rating of AAAm by Standard & Poor's. Ohio law requires that STAR Ohio maintain the highest rating provided by at least one nationally recognized standard rating service.

Custodial Credit Risk: For an investment, custodial credit risk is the risk that, in the event of the failure of the counterparty, the District will not be able to recover the value of its investments or collateral securities that are in the possession of an outside party. The District has no investment policy dealing with investment custodial risk beyond the requirement in State statute that prohibits payment for investments prior to the delivery of the securities representing such investments to the Treasurer or qualified trustee.

NOTES TO THE BASIC FINANCIAL STATEMENTS FOR THE FISCAL YEAR ENDED JUNE 30, 2013

NOTE 4 - DEPOSITS AND INVESTMENTS - (Continued)

Concentration of Credit Risk: The District places no limit on the amount that may be invested in any one issuer. The following table includes the percentage of each investment type held by the District at June 30, 2013:

| <u>Investment type</u> | <u>Fair '</u> | <u>Value</u> | % of Total |
|------------------------|---------------|--------------|------------|
| STAR Ohio | \$ | 2 | 100.00 |

D. Reconciliation of Cash and Investments to the Statement of Net Position

The following is a reconciliation of cash and investments as reported in the note above to cash and investments as reported on the statement of net position as of June 30, 2013:

| Cash and investments per note | |
|--|--------------|
| Carrying amount of deposits | \$ 1,146,184 |
| Investments | 2 |
| Cash on hand | 609 |
| Total | \$1,146,795 |
| Cash and investments per statement of net position | <u>1</u> |
| Governmental activities | \$1,099,389 |
| Agency fund | 47,406 |
| Total | \$1,146,795 |

NOTE 5 - INTERFUND TRANSACTIONS

Interfund transfers for the year ended June 30, 2013, consisted of the following, as reported on the fund financial statements:

| Transfers to nonmajor governmental funds from: | Amount |
|--|-----------|
| General fund | \$ 71,147 |

Transfers are used to (1) move revenues from the fund that statute or budget requires to collect them to the fund that statute or budget requires to expend them, and (2) use unrestricted revenues collected in the general fund to finance various programs accounted for in other funds in accordance with budgetary authorizations.

Interfund transfers between governmental funds are eliminated for reporting in the statement of activities.

NOTES TO THE BASIC FINANCIAL STATEMENTS FOR THE FISCAL YEAR ENDED JUNE 30, 2013

NOTE 6 - PROPERTY TAXES

Property taxes are levied and assessed on a calendar year basis while the District fiscal year runs from July through June. First half tax collections are received by the District in the second half of the fiscal year. Second half tax distributions occur in the first half of the following fiscal year.

Property taxes include amounts levied against all real property and public utility property. Real property tax revenues received in calendar year 2013 represent the collection of calendar year 2012 taxes. Real property taxes received in calendar year 2013 were levied after April 1, 2012, on the assessed values as of January 1, 2012, the lien date. Assessed values for real property taxes are established by State statute at 35 percent of appraised market value. Real property taxes are payable annually or semiannually. If paid annually, payment is due December 31; if paid semiannually, the first payment is due December 31, with the remainder payable by June 20. Under certain circumstances, State statute permits alternate payment dates to be established. Public utility property tax revenues received in calendar year 2013 represent the collection of calendar year 2012 taxes. Public utility real and personal property taxes received in calendar year 2013 became a lien on December 31, 2011, were levied after April 1, 2012, and are collected with real property taxes. Public utility real property is assessed at 35 percent of true value; public utility tangible personal property is currently assessed at varying percentages of true value.

The District receives property taxes from Trumbull County. The County Auditor periodically advances to the District its portion of the taxes collected. Second-half real property tax payments collected by the County by June 30, 2013, are available to finance fiscal year 2013 operations. The amount available as an advance at June 30, 2013 was \$18,013 in the general fund and \$300 in the permanent improvement fund (a non-major governmental fund). This amount is recorded as revenue. The amount available for advance at June 30, 2012 was \$27,017 in the general fund and \$326 in the permanent improvement fund (a non-major governmental fund). The amount of second-half real property taxes available for advance at fiscal year-end can vary based on the date the tax bills are sent.

Accrued property taxes receivable includes real property, public utility property and delinquent tangible personal property taxes which are measurable as of June 30, 2013 and for which there is an enforceable legal claim. Although total property tax collections for the next fiscal year are measurable, only the amount of real property taxes available as an advance at June 30 was levied to finance current fiscal year operations and is reported as revenue at fiscal year end. The portion of the receivable not levied to finance current fiscal year operations is offset by a credit to deferred inflows.

On the accrual basis of accounting, collectible delinquent property taxes have been recorded as a receivable and revenue, while on a modified accrual basis of accounting the revenue has been reported as a deferred inflow.

Sound fiscal management by the Board of Education and administration has enabled the District to continue a quality, comprehensive educational program with the first additional levy approved in May 2013 being the first since the 1994 tax year for a total for nineteen years between levy approvals.

NOTES TO THE BASIC FINANCIAL STATEMENTS FOR THE FISCAL YEAR ENDED JUNE 30, 2013

NOTE 6 - PROPERTY TAXES - (Continued)

The assessed values upon which the fiscal year 2013 taxes were collected are:

| | | 2012 Second Half Collections | | 2013 Fir Half Collec | |
|--|----|---------------------------------|---------|-------------------------|---------|
| | _ | Amount | Percent | Amount | Percent |
| Agricultural/residential and other real estate | \$ | 167,982,220 | 98.35 | \$ 166,842,160 | 98.19 |
| Public utility personal | | 2,822,900 | 1.65 | 3,073,360 | 1.81 |
| Total | \$ | 170,805,120 | 100.00 | \$ 169,915,520 | 100.00 |
| Tax rate per \$1,000 of assessed valuation | | \$42.15 | | \$42.25 | |

NOTE 7 - RECEIVABLES

Receivables at June 30, 2013 consisted of taxes, intergovernmental grants and entitlements and accrued interest. All receivables are considered collectible in full due to the ability to foreclose for the nonpayment of taxes, the stable condition of State programs and the current year guarantee of federal funds. A summary of the principal items of receivables reported on the statement of net position follows:

Governmental activities:

| Taxes | \$ 6,529,248 |
|-------------------|--------------|
| Intergovernmental | 195,400 |
| Accrued interest | 606 |
| Total | \$ 6,725,254 |

Receivables have been disaggregated on the face of the basic financial statements. All receivables are expected to be collected within the subsequent year.

NOTES TO THE BASIC FINANCIAL STATEMENTS FOR THE FISCAL YEAR ENDED JUNE 30, 2013

NOTE 8 - CAPITAL ASSETS

Capital asset activity for the fiscal year ended June 30, 2013, was as follows:

| | Balance 06/30/12 | Additions | <u>Deductions</u> | Balance 06/30/13 |
|---|------------------|--------------|-------------------|------------------|
| Governmental activities: | | | | |
| Capital assets, not being depreciated: | | | | |
| Land | \$ 38,950 | \$ - | \$ - | \$ 38,950 |
| Total capital assets, not being depreciated | 38,950 | | | 38,950 |
| Capital assets, being depreciated: | | | | |
| Land improvements | 69,711 | - | - | 69,711 |
| Buildings and improvements | 7,199,625 | - | - | 7,199,625 |
| Furniture and equipment | 3,130,897 | 86,102 | (1,128,382) | 2,088,617 |
| Vehicles | 1,284,214 | | (46,006) | 1,238,208 |
| Total capital assets, being depreciated | 11,684,447 | 86,102 | (1,174,388) | 10,596,161 |
| Less: accumulated depreciation: | | | | |
| Land improvements | (32,722) | (2,174) | - | (34,896) |
| Buildings and improvements | (5,852,907) | (86,649) | - | (5,939,556) |
| Furniture and equipment | (2,831,296) | (151,691) | 1,128,382 | (1,854,605) |
| Vehicles | (1,007,062) | (53,616) | 46,006 | (1,014,672) |
| Total accumulated depreciation | (9,723,987) | (294,130) | 1,174,388 | (8,843,729) |
| Governmental activities capital assets, net | \$ 1,999,410 | \$ (208,028) | <u>\$ -</u> | \$ 1,791,382 |

Depreciation expense was charged to governmental functions as follows:

| <u>Instruction</u> : | |
|----------------------------|------------|
| Regular | \$ 124,973 |
| Special | 3,382 |
| Vocational | 2,938 |
| Support services: | |
| Instructional staff | 76 |
| Administration | 5,656 |
| Fiscal | 694 |
| Operations and maintenance | 28,482 |
| Pupil transportation | 47,458 |
| Extracurricular activities | 74,118 |
| Food service operations | 6,353 |
| Total depreciation expense | \$ 294,130 |

NOTES TO THE BASIC FINANCIAL STATEMENTS FOR THE FISCAL YEAR ENDED JUNE 30, 2013

NOTE 9 - CAPITALIZED LEASES - LESSEE DISCLOSURE

A. During fiscal year 2002, the District entered into a lease contract with the Champion School Building Corporation to provide new athletic facilities including stadium bleachers, field house, all-weather track and concession/restroom facilities. The Champion School Building Corporation borrowed \$1,100,000 on March 27, 2002, at an interest rate of 4.75%. On May 1, 2002, it assigned the loan to the District. The lease will be repaid in equal installments over a 20 year period, beginning December 1, 2002. Lease payments will be funded by the general fund. Capital lease payments have been reclassified and are reflected as debt service expenditures in the financial statements for the governmental funds. These expenditures are reported as function expenditures on the budgetary statements.

Capital assets consisting of building improvements have been capitalized in the amount of \$1,100,000. This amount represents the present value of the minimum lease payments at the time of acquisition. Accumulated depreciation as of June 30, 2013 was \$605,000, leaving a current book value of \$495,000. A corresponding liability is recorded in the government-wide financial statements. Principal and interest payments in fiscal year 2013 totaled \$47,657 and \$31,017, respectively, paid by the general fund.

The following is a schedule of the future long-term minimum lease payments required under the capital lease and the present value of the future minimum lease payments as of June 30, 2013:

| Fiscal Year Ending June 30, | Amount |
|---|---------------|
| 2014 | \$ 78,675 |
| 2015 | 78,674 |
| 2016 | 78,674 |
| 2017 | 78,674 |
| 2018 | 78,675 |
| 2019 - 2022 | 357,344 |
| Total | 750,716 |
| Less: amount representing interest | (132,848) |
| Present value of minimum lease payments | \$ 617,868 |

B. On October 29, 2004, the District entered into a \$575,000 lease-purchase agreement with the Champion School Building Corporation to finance roof construction and improvements throughout the District. The source of revenue to fund the principal and interest payments is derived from general operating revenues of the District. Capital lease payments have been reclassified and are reflected as debt service expenditures in the financial statements for the governmental funds. These expenditures are reported as function expenditures on the budgetary statements.

Capital assets consisting of building improvements have been capitalized in the amount of \$575,000. This amount represents the present value of the minimum lease payments at the time of acquisition.

NOTES TO THE BASIC FINANCIAL STATEMENTS FOR THE FISCAL YEAR ENDED JUNE 30, 2013

NOTE 9 - CAPITALIZED LEASES - LESSEE DISCLOSURE - (Continued)

Accumulated depreciation as of June 30, 2013 was \$258,750, leaving a current book value of \$316,250. A corresponding liability is recorded in the government-wide financial statements. Principal and interest payments in fiscal year 2013 totaled \$66,534 and \$6,993; respectively, paid by the general fund.

A liability in the amount of the present value of minimum lease payments has been recorded in the governmental activities of the District.

The following is a schedule of the future long-term minimum lease payments required under the lease-purchase agreement and the present value of the minimum lease payments as of June 30, 2013:

| Fiscal Year Ending | | |
|---|----|---------|
| June 30, | A | mount |
| 2014 | \$ | 73,527 |
| Total | | 73,527 |
| Less: amount representing interest | | (3,584) |
| Present value of minimum lease payments | \$ | 69,943 |

C. In the current year, the District entered into a capitalized lease for copiers. Capital lease payments have been reclassified and are reflected as debt service expenditures in the financial statements for the governmental funds. These expenditures are reported as function expenditures on the budgetary statements.

Capital assets consisting of equipment have been capitalized in the amount of \$64,531. Accumulated depreciation on these assets was \$6,453, resulting in a carrying value of \$58,078. This amount represents the present value of the minimum lease payments at the time of acquisition. A corresponding liability is recorded in the government-wide financial statements. Principal payments in fiscal year 2013 totaled \$4,802, paid by the general fund.

The following is a schedule of the future long-term minimum lease payments required under the capital lease and the present value of the future minimum lease payments as of June 30, 2013:

| Fiscal Year Ending June 30, | A | mount |
|------------------------------------|----|---------|
| 2014 | \$ | 14,557 |
| 2015 | | 14,559 |
| 2016 | | 14,558 |
| 2017 | | 14,558 |
| 2018 | | 8,492 |
| Total minimum lease payments | | 66,724 |
| Less: amount representing interest | | (6,995) |
| Total | \$ | 59,729 |

NOTES TO THE BASIC FINANCIAL STATEMENTS FOR THE FISCAL YEAR ENDED JUNE 30, 2013

NOTE 9 - CAPITALIZED LEASES - LESSEE DISCLOSURE - (Continued)

D. In the current year, the District entered into a capitalized lease for computer heating controls. The proceeds from this lease were not capitalized. Capital lease payments have been reclassified and are reflected as debt service expenditures in the financial statements for the governmental funds. These expenditures are reported as function expenditures on the budgetary statements. Principal payments made during fiscal year 2013 totaled \$3,309.

The following is a schedule of future minimum lease payments required under the capital lease and the present value of the future minimum lease payments as of June 30, 2013:

| Fiscal Year Ending June 30, | | Amount |
|---|----|---------|
| 2014 | \$ | 7,600 |
| 2015 | | 7,600 |
| 2016 | | 7,601 |
| 2017 | | 7,601 |
| 2018 | - | 3,801 |
| Total minimum lease payments | | 34,203 |
| Less: amount representing interest | | (2,175) |
| Present value of minimum lease payments | \$ | 32,028 |

NOTE 10 - LONG-TERM OBLIGATIONS

A. During the fiscal year 2013, the following changes occurred in governmental activities long-term obligations:

| |] | Balance | | | | | | Balance | Α | mounts |
|--|------|------------|----------|------------------|----|------------------|----|------------|------|---------|
| | Οι | ıtstanding | | | | | O | utstanding | I | Due in |
| | (| 06/30/12 | <u>A</u> | <u>additions</u> | R | <u>eductions</u> | | 06/30/13 | O | ne Year |
| EPA asbestos notes | \$ | 13,466 | \$ | - | \$ | (13,466) | \$ | - | \$ | - |
| Qualified school construction bonds (2010) | | 500,000 | | - | | (35,000) | | 465,000 | | 35,000 |
| Qualified school construction bonds (2011) | | 990,000 | | - | | (60,000) | | 930,000 | | 60,000 |
| Capital lease obligations | | 802,002 | | 99,868 | | (122,302) | | 779,568 | | 143,210 |
| Compensated absences | | 666,834 | _ | 104,801 | _ | (113,153) | _ | 658,482 | | 199,701 |
| Total governmental activities | \$ 2 | 2,972,302 | \$ | 204,669 | \$ | (343,921) | \$ | 2,833,050 | \$ 4 | 437,911 |

B. <u>EPA Asbestos Notes</u> - In May 1995, the District issued \$484,746 in asbestos notes through the U.S. Federal Government. The notes retired from the bond retirement fund (a nonmajor governmental fund). The notes are interest free.

<u>Qualified School Construction Bonds</u>: On December 21, 2009, the District issued \$567,762 in qualified school construction bonds. These bonds have an interest rate of 1.93% and mature on September 15, 2024.

NOTES TO THE BASIC FINANCIAL STATEMENTS FOR THE FISCAL YEAR ENDED JUNE 30, 2013

NOTE 10 - LONG-TERM OBLIGATIONS - (Continued)

| Fiscal | _ | Current Interest Bonds | | | | | | |
|-------------|----|------------------------|----|----------|----|---------|--|--|
| Year Ended, | _ | Principal | _ | Interest | | Total | | |
| 2014 | \$ | 35,000 | \$ | 8,637 | \$ | 43,637 | | |
| 2015 | | 35,000 | | 7,962 | | 42,962 | | |
| 2016 | | 35,000 | | 7,286 | | 42,286 | | |
| 2017 | | 35,000 | | 6,610 | | 41,610 | | |
| 2018 | | 40,000 | | 5,886 | | 45,886 | | |
| 2019 - 2023 | | 200,000 | | 17,850 | | 217,850 | | |
| 2024 - 2025 | | 85,000 | | 1,688 | | 86,688 | | |
| Total | \$ | 465,000 | \$ | 55,919 | \$ | 520,919 | | |

<u>Qualified School Construction Bonds</u>: On February 28, 2011, the District issued \$1,051,500 in qualified school construction bonds. These bonds have an interest rate of 6.20% and mature on September 15, 2025.

| Fiscal | _ | Current Interest Bonds | | | | | | |
|-------------|----|------------------------|----|----------|----|-----------|--|--|
| Year Ended, | | Principal | | Interest | | Total | | |
| 2014 | \$ | 60,000 | \$ | 55,800 | \$ | 115,800 | | |
| 2015 | | 60,000 | | 52,080 | | 112,080 | | |
| 2016 | | 65,000 | | 48,205 | | 113,205 | | |
| 2017 | | 65,000 | | 44,175 | | 109,175 | | |
| 2018 | | 65,000 | | 40,145 | | 105,145 | | |
| 2019 - 2023 | | 365,000 | | 135,315 | | 500,315 | | |
| 2024 - 2026 | | 250,000 | | 24,800 | | 274,800 | | |
| Total | \$ | 930,000 | \$ | 400,520 | \$ | 1,330,520 | | |

<u>Compensated Absences</u>: Compensated absences will be paid from the fund from which the employee's salaries are paid, which, for the District, are primarily the general fund and the emergency levy fund.

<u>Capital Lease Obligations</u>: The District issued a capital lease for the construction of an athletic complex in fiscal year 2002. The District entered into a lease purchase agreement for roof construction and improvements during fiscal year 2005. The District also issued capital leases for copiers and heating controls in fiscal year 2013. See Note 9 for details.

NOTES TO THE BASIC FINANCIAL STATEMENTS FOR THE FISCAL YEAR ENDED JUNE 30, 2013

NOTE 10 - LONG-TERM OBLIGATIONS - (Continued)

C. Legal Debt Margin

The Ohio Revised Code provides that voted net general obligation debt of the District shall never exceed 9% of the total assessed valuation of the District. The code further provides that unvoted indebtedness shall not exceed 1/10 of 1% of the property valuation of the District. The code additionally states that unvoted indebtedness related to energy conservation debt shall not exceed 9/10 of 1% of the property valuation of the District. The assessed valuation used in determining the District's legal debt margin has been modified by House Bill 530 which became effective March 30, 2006. In accordance with House Bill 530, the assessed valuation used in the District's legal debt margin calculation excluded tangible personal property used in business, telephone or telegraph property, interexchange telecommunications company property, and personal property owned or leased by a railroad company and used in railroad operations. The effects of these debt limitations at June 30, 2013, are a voted debt margin of \$13,897,397 and an unvoted debt margin of \$169,916.

NOTE 11 - NOTES AND LOANS PAYABLE

On January 22, 2013, the District issued \$500,000 in tax anticipation notes with an interest rate of 2.10%. The tax anticipation notes were retired in full prior to year end upon the property first tax settlement of calendar year 2013. These notes were issued in order to meet current cash flow needs.

A summary of short-term debt activity during fiscal year 2013 is as follows:

| | | | | | | | | | An | ount |
|---------------------------------|------|------|----------|----------|----------|-----------|-----|------|-----|-------|
| | Bala | ance | | | | | Bal | ance | Dι | ie in |
| Governmental activities: | 6/3 | 0/12 | <u>I</u> | ncreases | <u>I</u> | Decreases | 6/3 | 0/13 | One | Year |
| Tax Anticipation Notes | \$ | | \$ | 500,000 | \$ | (500,000) | \$ | | \$ | _ |
| Total governmental activities | | | | | | | | | | |
| short-term liabilities | \$ | | \$ | 500,000 | \$ | (500,000) | \$ | | \$ | |

NOTE 12 - COMPENSATED ABSENCES

The criteria for determining vested vacation and sick leave components are derived from negotiated agreements and State laws. Classified eleven or twelve month employees earn 10 to 25 days of vacation per year, depending upon length of service. Vacation time is not accumulated and must be used by May 30 of each fiscal year.

Each employee is entitled to 15 days sick leave with pay each year under contract and accrues sick leave at the rate of $1\ 1/4$ days for each calendar month under contract.

Only administrative or school support personnel accumulate vacation on the following factors:

| School Support Personnel | <u>Vacation Leave</u> |
|--------------------------|-----------------------|
| After 1 year | 10 days |
| 9 or more years | 15 days |
| 16 or more years | 20 days |

NOTES TO THE BASIC FINANCIAL STATEMENTS FOR THE FISCAL YEAR ENDED JUNE 30, 2013

NOTE 12 - COMPENSATED ABSENCES - (Continued)

The Superintendent receives 30 days and the Treasurer receives 25 days of vacation leave, annually.

Classified employees with five years of service in the District who elect to retire shall receive, in one lump sum payment for 33.34% up to a maximum of 60 days of their unused sick leave multiplied times the per diem rate at the time of retirement. Certified employees with five years of service in the District who elect to retire shall receive, in one lump sum payment for 20% up to a maximum of 65 days of their unused sick leave multiplied times the per diem rate at the time of retirement. The Superintendent and Treasurer receive severance based on half of their accumulated sick leave.

Teachers, administrators, and classified employees earn sick leave at the rate of one and one-fourth days per month. Sick leave may be accumulated up to a maximum of 325 days for all certified employees and up to 180 days for classified employees.

NOTE 13 - RISK MANAGEMENT

A. General Risk

The District is exposed to various risks of loss related to torts, theft of, damage to and destruction of assets, errors and omissions, injuries to school employees and natural disasters. During fiscal year 2013, the District contracted with Argonaut Insurance Company for property insurance with a \$1,000 deductible and Professional liability with a \$1,000,000 per occurrence and \$3,000,000 aggregate limit.

Vehicles are also covered by Argonaut Insurance Company and hold a \$500 deductible for comprehensive and collision. Automobile liability has a \$1,000,000 per vehicle limit of liability. Settled claims have not exceeded this commercial coverage in any of the last ten years.

\$20,000 performance bonds are maintained for the Superintendent, Treasurer and Board President. All performance bonds are maintained by the Nationwide Mutual Insurance Company.

B. Workers' Compensation Group Rating Program

For fiscal year 2013, the District participated in the Ohio School Board Association and Ohio Association of School Business Officials Workers' Compensation Group Rating Program (GRP), an insurance purchasing pool (Note 2.A.). The intent of the GRP is to achieve the benefit of a reduced premium for the District by virtue of its grouping and representation with other participants in the GRP. The workers' compensation experience of the participating school districts is calculated as one experience and a common premium rate is applied to all school districts in the GRP. Each participant pays its workers' compensation premium to the State based on the rate for the GRP rather than its individual rate.

Participation in the GRP is limited to school districts that can meet the GRP's selection criteria. The firm of CompManagement, Inc. provides administrative, cost control and actuarial services to the GRP.

NOTES TO THE BASIC FINANCIAL STATEMENTS FOR THE FISCAL YEAR ENDED JUNE 30, 2013

NOTE 13 - RISK MANAGEMENT - (Continued)

C. Health Insurance

The District has elected to provide various employee benefits through a consortium of school districts known as the Trumbull County Schools Insurance Consortium Association (the "Consortium"). The lone exception to this Consortium is Vision Insurance which is contracted directly through Vision Service Plan. All of the following noted premiums are paid from the fund that pays the salary of the employee so enrolled.

The provider contracted through the Consortium for Life Insurance is Medical Life Insurance Company. Coverage is \$50,000 for all certified and administrative staff and their support staff and \$40,000 for all union and non-union full time classified staff. The Superintendent is covered by a \$150,000 policy and the Treasurer is covered by a \$100,000 policy. The premium is \$0.95 per \$10,000 of coverage.

The provider contracted through the Consortium for medical/surgical benefits is Medical Mutual. The District pays monthly premiums for Preferred Provider 1 of \$1,382.05 for family coverage or \$531.36 for individual coverage. Preferred Provider 2 benefit premiums are \$1,240.84 for family coverage or \$476.89 for individual coverage per month. Preferred Provider 3 benefit premiums are \$1,099.64 for family coverage and \$422.44 for individual coverage per month. Hospitalization coverage is available to staff working 20 hours or more per week. Premium contributions are required of specific enrollees depending upon their employee classification and/or situation.

The provider contracted through the Consortium for dental benefits is Oasis Trust. A third party administrator, Coresource located in Columbus, Ohio reviews and pays claims for the Consortium. Premiums for dental coverage are \$73.57 per month per employee. Dental coverage is available to staff working 20 hours or more per week.

Vision coverage is extended to its employees through Vision Service Plan. Premiums for vision coverage are \$14.48 per month per employee. Vision coverage is available to staff working 20 hours or more per week.

NOTE 14 - PENSION PLANS

A. School Employees Retirement System

Plan Description - The District contributes to the School Employees Retirement System (SERS), a cost-sharing, multiple-employer defined benefit pension plan. SERS provides retirement, disability, survivor benefits, annual cost-of-living adjustments, and death benefits to plan members and beneficiaries. Authority to establish and amend benefits is provided by Chapter 3309 of the Ohio Revised Code. SERS issues a publicly available, stand-alone financial report that includes financial statements and required supplementary information. That report may be obtained by writing to the School Employees Retirement System, 300 East Broad Street, Suite 100, Columbus, Ohio 43215-3746. It is also posted on the SERS' Ohio website, www.ohsers.org, under "Employers/Audit Resources".

NOTES TO THE BASIC FINANCIAL STATEMENTS FOR THE FISCAL YEAR ENDED JUNE 30, 2013

NOTE 14 - PENSION PLANS - (Continued)

Funding Policy - Plan members are required to contribute 10 percent of their annual covered salary and the District is required to contribute at an actuarially determined rate. The current District rate is 14 percent of annual covered payroll. A portion of the District's contribution is used to fund pension obligations with the remainder being used to fund health care benefits. For fiscal year 2013, 13.05 percent and 0.05 percent of annual covered salary was the portion used to fund pension obligations and death benefits, respectively. The contribution requirements of plan members and employers are established and may be amended by the SERS' Retirement Board up to a statutory maximum amount of 10 percent for plan members and 14 percent for employers. Chapter 3309 of the Ohio Revised Code provides statutory authority for member and employer contributions. The District's required contributions for pension obligations and death benefits to SERS for the fiscal years ended June 30, 2013, 2012 and 2011 were \$201,688, \$201,339 and \$187,577, respectively; 65.15 percent has been contributed for fiscal year 2013 and 100 percent for fiscal years 2012 and 2011.

B. State Teachers Retirement System of Ohio

Plan Description - The District participates in the State Teachers Retirement System of Ohio (STRS Ohio), a cost-sharing, multiple-employer public employee retirement plan. STRS Ohio provides retirement and disability benefits to members and death and survivor benefits to beneficiaries. STRS Ohio issues a stand-alone financial report that may be obtained by writing to STRS Ohio, 275 E. Broad St., Columbus, OH 43215-3771, by calling (888) 227-7877, or by visiting the STRS Ohio website at www.strsoh.org, under "Publications".

New members have a choice of three retirement plans, a Defined Benefit (DB) Plan, a Defined Contribution (DC) Plan and a Combined Plan. The DB plan offers an annual retirement allowance based on final average salary times a percentage that varies based on years of service, or an allowance based on a member's lifetime contributions and earned interest matched by STRS Ohio funds divided by an actuarially determined annuity factor. The DC Plan allows members to place all their member contributions and employer contributions equal to 10.5 percent of earned compensation into an investment account. Investment decisions are made by the member. A member is eligible to receive a retirement benefit at age 50 and termination of employment. The member may elect to receive a lifetime monthly annuity or a lump sum withdrawal. The Combined Plan offers features of both the DC Plan and the DB Plan. In the Combined Plan, member contributions are invested by the member, and employer contributions are used to fund the defined benefit payment at a reduced level from the regular DB Plan. The DB portion of the Combined Plan payment is payable to a member on or after age 60; the DC portion of the account may be taken as a lump sum or converted to a lifetime monthly annuity at age 50. Benefits are established by Chapter 3307 of the Ohio Revised Code.

A DB or Combined Plan member with five or more years credited service who becomes disabled may qualify for a disability benefit. Eligible spouses and dependents of these active members who die before retirement may qualify for survivor benefits. Members in the DC Plan who become disabled are entitled only to their account balance. If a member of the DC Plan dies before retirement benefits begin, the member's designated beneficiary is entitled to receive the member's account balance.

NOTES TO THE BASIC FINANCIAL STATEMENTS FOR THE FISCAL YEAR ENDED JUNE 30, 2013

NOTE 14 - PENSION PLANS - (Continued)

Funding Policy - For fiscal year 2013, plan members were required to contribute 10 percent of their annual covered salaries. The District was required to contribute 14 percent; 13 percent was the portion used to fund pension obligations. Contribution rates are established by the State Teachers Retirement Board, upon recommendations of its consulting actuary, not to exceed statutory maximum rates of 10 percent for members and 14 percent for employers. Chapter 3307 of the Ohio Revised Code provides statutory authority for member and employer contributions.

The District's required contributions for pension obligations to STRS Ohio for the fiscal years ended June 30, 2013, 2012 and 2011 were \$758,318, \$771,880 and \$809,722, respectively; 82.32 percent has been contributed for fiscal year 2013 and 100 percent for fiscal years 2012 and 2011. Contributions to the DC and Combined Plans for fiscal year 2013 were \$19,987 made by the District and \$14,277 made by the plan members.

C. Social Security System

Effective July 1, 1991, all employees not otherwise covered by the SERS/STRS Ohio have an option to choose Social Security or the SERS/STRS Ohio. As of June 30, 2013, certain members of the Board of Education have elected Social Security. The District's liability is 6.2 percent of wages paid.

NOTE 15 - POSTEMPLOYMENT BENEFITS

A. School Employees Retirement System

Plan Description - The District participates in two cost-sharing, multiple employer postemployment benefit plans administered by the School Employees Retirement System (SERS) for non-certificated retirees and their beneficiaries, a Health Care Plan and a Medicare Part B Plan. The Health Care Plan includes hospitalization and physicians' fees through several types of plans including HMO's, PPO's, Medicare Advantage, and traditional indemnity plans. A prescription drug program is also available to those who elect health coverage. SERS employs two third-party administrators and a pharmacy benefit manager to manage the self-insurance and prescription drug plans, respectively. The Medicare Part B Plan reimburses Medicare Part B premiums paid by eligible retirees and beneficiaries as set forth in Section 3309.69 of the Ohio Revised Code. Qualified benefit recipients who pay Medicare Part B premiums may apply for and receive a monthly reimbursement from SERS. The reimbursement amount is limited by statute to the lesser of the January 1, 1999 Medicare Part B premium or the current premium. The Medicare Part B premium for calendar year 2013 was \$104.90 for most participants, but could be as high as \$335.70 per month depending on their income and the SERS' reimbursement to retirees was \$45.50. Benefit provisions and the obligations to contribute are established by the System based on authority granted by State statute. The financial reports of both Plans are included in the SERS Comprehensive Annual Financial Report which is available by contacting SERS at 300 East Broad St., Suite 100, Columbus, Ohio 43215-3746. It is also posted on the SERS' Ohio website, www.ohsers.org, under "Employers/Audit Resources".

NOTES TO THE BASIC FINANCIAL STATEMENTS FOR THE FISCAL YEAR ENDED JUNE 30, 2013

NOTE 15 - POSTEMPLOYMENT BENEFITS - (Continued)

Funding Policy - State statute permits SERS to fund the health care benefits through employer contributions. Each year, after the allocation for statutorily required benefits, the Retirement Board allocates the remainder of the employer contribution of 14 percent of covered payroll to the Health Care Fund. The Health Care Fund was established and is administered in accordance with Internal Revenue Code Section 105(e). For 2013, 0.16 percent of covered payroll was allocated to health care. An additional health care surcharge on employers is collected for employees earning less than an actuarially determined minimum compensation amount, pro-rated according to service credit earned. Statutes provide that no employer shall pay a health care surcharge greater than 2.0 percent of that employer's SERS-covered payroll; nor may SERS collect in aggregate more than 1.5 percent of the statewide SERS-covered payroll for the health care surcharge. For fiscal year 2013, the actuarially determined amount was \$20,525.

Active members do not contribute to the postemployment benefit plans. The Retirement Board establishes the rules for the premiums paid by the retirees for health care coverage for themselves and their dependents or for their surviving beneficiaries. Premiums vary depending on the plan selected, qualified years of service, Medicare eligibility and retirement status.

The District's contributions for health care (including surcharge) for the fiscal years ended June 30, 2013, 2012 and 2011 were \$36,597, \$35,973 and \$49,967, respectively; 65.15 percent has been contributed for fiscal year 2013 and 100 percent for fiscal years 2012 and 2011.

The Retirement Board, acting with advice of the actuary, allocates a portion of the employer contribution to the Medicare B Fund. For fiscal year 2013, this actuarially required allocation was 0.74 percent of covered payroll. The District's contributions for Medicare Part B for the fiscal years ended June 30, 2013, 2012, and 2011 were \$11,393, \$11,890 and \$12,071, respectively; 65.15 percent has been contributed for fiscal year 2013 and 100 percent for fiscal years 2012 and 2011.

B. State Teachers Retirement System of Ohio

Plan Description - The District contributes to the cost sharing, multiple employer defined benefit Health Plan (the "Plan") administered by the State Teachers Retirement System of Ohio (STRS Ohio) for eligible retirees who participated in the defined benefit or combined pension plans offered by STRS Ohio. Benefits include hospitalization, physicians' fees, prescription drugs and reimbursement of monthly Medicare Part B premiums. The Plan is included in the report of STRS Ohio which may be obtained by visiting www.strsoh.org, under "Publications" or by calling (888) 227-7877.

Funding Policy - Ohio law authorizes STRS Ohio to offer the Plan and gives the Retirement Board authority over how much, if any, of the health care costs will be absorbed by STRS Ohio. Active employee members do not contribute to the Plan. All benefit recipients pay a monthly premium. Under Ohio law, funding for post-employment health care may be deducted from employer contributions. For 2013, STRS Ohio allocated employer contributions equal to 1 percent of covered payroll to the Health Care Stabilization Fund. The District's contributions for health care for the fiscal years ended June 30, 2013, 2012 and 2011 were \$58,332, \$59,375 and \$62,286, respectively; 82.32 percent has been contributed for fiscal year 2013 and 100 percent for fiscal years 2012 and 2011.

NOTES TO THE BASIC FINANCIAL STATEMENTS FOR THE FISCAL YEAR ENDED JUNE 30, 2013

NOTE 16 - BUDGETARY BASIS OF ACCOUNTING

While reporting financial position, results of operations, and changes in fund balance on the basis of generally accepted accounting principles (GAAP), the budgetary basis as provided by law is based upon accounting for certain transactions on a basis of cash receipts and disbursements.

The statement of revenues, expenditures and changes in fund balance - budget and actual (non-GAAP budgetary basis) presented for the general fund is presented on the budgetary basis to provide a meaningful comparison of actual results with the budget. The major differences between the budget basis and the GAAP basis are that:

- (a) Revenues and other financing sources are recorded when received in cash (budget basis) as opposed to when susceptible to accrual (GAAP basis);
- (b) Expenditures and other financing uses are recorded when paid in cash (budget basis) as opposed to when the liability is incurred (GAAP basis);
- (c) In order to determine compliance with Ohio law, and to reserve that portion of the applicable appropriation, total outstanding encumbrances (budget basis) are recorded as the equivalent of an expenditure, as opposed to assigned or committed fund balance for that portion of outstanding encumbrances not already recognized as an account payable (GAAP basis); and,
- (d) Some funds are included in the general fund (GAAP basis), but have separate legally adopted budgets (budget basis); and
- (e) Advances-in and advances-out are operating transactions (budget basis) as opposed to balance sheet transactions (GAAP basis).

The adjustments necessary to convert the results of operations for the year on the budget basis to the GAAP basis for the general fund is as follows:

Net Change in Fund Balance

| | Ge | eneral fund |
|---|----|-------------|
| Budget basis | \$ | (277,703) |
| Net adjustment for revenue accruals | | (3,341) |
| Net adjustment for expenditure accruals | | (55,147) |
| Net adjustment for other sources/uses | | (14,203) |
| Funds budgeted elsewhere | | 55,212 |
| Adjustment for encumbrances | _ | 176,890 |
| GAAP basis | \$ | (118,292) |

Certain funds that are legally budgeted in separate special revenue funds are considered part of the general fund on a GAAP basis. This includes the special rotary fund, uniform school supplies fund, emergency levy fund and the public school support fund.

NOTES TO THE BASIC FINANCIAL STATEMENTS FOR THE FISCAL YEAR ENDED JUNE 30, 2013

NOTE 17 - CONTINGENCIES

A. Grants

The District receives significant financial assistance from numerous federal, State and local agencies in the form of grants. The disbursement of funds received under these programs generally requires compliance with terms and conditions specified in the grant agreements and are subject to audit by the grantor agencies. Any disallowed claims resulting from such audits could become a liability of the District. However, in the opinion of management, any such disallowed claims will not have a material effect on the financial position of the District.

B. Litigation

The District is involved in no material litigation as either plaintiff or defendant.

NOTE 18 - SET-ASIDES

The District is required by State law to annually set-aside certain general fund revenue amounts, as defined by statutory formula, for the acquisition and construction of capital improvements. Amounts not spent by the end of the fiscal year or offset by similarly restricted resources received during the year must be held in cash at fiscal year-end. This amount must be carried forward to be used for the same purpose in future years. Expenditures exceeding the set-aside requirement may not be carried forward to the next fiscal year.

The following cash-basis information describes the change in the fiscal year-end set-aside amount for capital improvements. Disclosure of this information is required by State statute.

| | _ | Capital |
|--|------------|-----------|
| | <u>Imp</u> | rovements |
| Set-aside balance June 30, 2012 | \$ | - |
| Current year set-aside requirement | | 256,717 |
| Contributions in excess of the current fiscal year set-aside requirement | | - |
| Current year qualifying expenditures | | (290,203) |
| Excess qualified expenditures from prior years | | - |
| Current year offsets | | (70,881) |
| Waiver granted by ODE | | - |
| Prior year offset from bond proceeds | | |
| Total | \$ | (104,367) |
| Balance carried forward to fiscal year 2014 | \$ | |
| Set-aside balance June 30, 2013 | \$ | |

NOTES TO THE BASIC FINANCIAL STATEMENTS FOR THE FISCAL YEAR ENDED JUNE 30, 2013

NOTE 19 - OTHER COMMITMENTS

The District utilizes encumbrance accounting as part of its budgetary controls. Encumbrances outstanding at year end may be reported as part of restricted, committed, or assigned classifications of fund balance. At year end, the District's commitments for encumbrances in the governmental funds were as follows:

| | Y | ear-End |
|--------------------|-----|-----------|
| <u>Fund</u> | Enc | umbrances |
| General fund | \$ | 165,455 |
| Other governmental | | 9,594 |
| Total | \$ | 175,049 |

FEDERAL AWARDS RECEIPTS AND EXPENDITURES SCHEDULE FOR THE YEAR ENDED JUNE 30, 2013

| Federal Grantor/ Pass Through Grantor Program Title | Federal CFDA Number | Grant Year | Receipts | | Non-Cash Receipts | | | | | | | | | | | | | | Expenditures | | Non-Cash Expenditures | |
|--|---------------------------|---------------|----------|-------------------|----------------------|--------|----|-------------------|----|--------|--|--|--|--|--|--|--|--|--------------|--|--------------------------|--|
| U.S. DEPARTMENT OF AGRICULTURE Passed Through Ohio Department of Education: | | | | | | | | | | | | | | | | | | | | | | |
| Child Nutrition Cluster: National School Lunch Prigram | 10.555 | 2013 | \$ | 173,175 | \$ | 32,274 | \$ | 173,175 | \$ | 32,274 | | | | | | | | | | | | |
| Total Child Nutrition Cluster | | | | 173,175 | | 32,274 | | 173,175 | | 32,274 | | | | | | | | | | | | |
| Total U.S. Department of Agriculture | | | | 173,175 | | 32,274 | | 173,175 | | 32,274 | | | | | | | | | | | | |
| U.S. DEPARTMENT OF EDUCATION Passed Through Ohio Department of Education: | | | | | | | | | | | | | | | | | | | | | | |
| Title I Cluster: Title I Grants to Local Education Agencies | 84.010 84.010 | 2012 2013 | | 23,870 209,541 | | - - | | 30,417 194,323 | | - - | | | | | | | | | | | | |
| Sub Total Title I Cluster | | | | 233,411 | | | | 224,740 | | - | | | | | | | | | | | | |
| Special Education Cluster: Special Education Grants to States-(IDEA Part B) | 84.027 84.027 | 2012 2013 | | 18,311 257,323 | | - - | | 21,805 249,980 | | - - | | | | | | | | | | | | |
| Sub Total Special Education Cluster: | | | | 275,634 | | - | | 271,785 | | - | | | | | | | | | | | | |
| Improving Teacher Quality State Grants | 84.367 | 2013 | | 37,704 | | - | | 37,313 | | - | | | | | | | | | | | | |
| Education Jobs | 84.410 | 2012 | | 67,494 | | | | 69,756 | | _ | | | | | | | | | | | | |
| Total U.S. Department of Education | | | | 614,243 | | - | | 603,594 | | | | | | | | | | | | | | |
| Total Federal Assistance | | | \$ | 787,418 | \$ | 32,274 | \$ | 776,769 | \$ | 32,274 | | | | | | | | | | | | |

The accompanying notes to this schedule are an integral part of this schedule.

NOTES TO THE FEDERAL AWARDS RECEIPTS AND EXPENDITURES SCHEDULE FISCAL YEAR ENDED JUNE 30, 2013

NOTE A - SIGNIFICANT ACCOUNTING POLICIES

The accompanying Federal Awards Receipts and Expenditures Schedule (the Schedule) reports the Champion Local School District's (the District's) federal award programs' receipts and disbursements. The schedule has been prepared on the cash basis of accounting.

NOTE B - CHILD NUTRITION CLUSTER

The District commingles cash receipts from the U.S. Department of Agriculture with similar State grants. When reporting expenditures on this Schedule, the District assumes it expends federal monies first.

NOTE C - FOOD DONATION PROGRAM

The District reports commodities consumed on the Schedule at the entitlement value. The District allocated donated food commodities to the respective program that benefitted from the use of those donated food commodities.

INDEPENDENT AUDITOR'S REPORT ON INTERNAL CONTROL OVER FINANCIAL REPORTING AND ON COMPLIANCE AND OTHER MATTERS REQUIRED BY GOVERNMENT AUDITING STANDARDS

Champion Local School District Trumbull County 5759 Mahoning Avenue, N.W. Warren, Ohio 44483

To the Board of Education:

We have audited, in accordance with auditing standards generally accepted in the United States and the Comptroller General of the United States' *Government Auditing Standards*, the financial statements of the governmental activities, each major fund, and the aggregate remaining fund information of Champion Local School District, Trumbull County, (the District) as of and for the year ended June 30, 2013, and the related notes to the financial statements, which collectively comprise the District's basic financial statements and have issued our report thereon dated March 11, 2014, wherein we noted the District has adopted Governmental Accounting Standards Board Statement No's. 63 and 65.

Internal Control Over Financial Reporting

As part of our financial statement audit, we considered the District's internal control over financial reporting (internal control) to determine the audit procedures appropriate in the circumstances to the extent necessary to support our opinions on the financial statements, but not to the extent necessary to opine on the effectiveness of the District's internal control. Accordingly, we have not opined on it.

A deficiency in internal control exists when the design or operation of a control does not allow management or employees, when performing their assigned functions, to prevent, or detect and timely correct misstatements. A material weakness is a deficiency, or combination of internal control deficiencies resulting in a reasonable possibility that internal control will not prevent or detect and timely correct a material misstatement of the District's financial statements. A significant deficiency is a deficiency, or a combination of deficiencies, in internal control that is less severe than a material weakness, yet important enough to merit attention by those charged with governance.

Our consideration of internal control was for the limited purpose described in the first paragraph of this section and was not designed to identify all internal control deficiencies that might be material weaknesses or significant deficiencies. Given these limitations, we did not identify any deficiencies in internal control that we consider material weaknesses. However, unidentified material weaknesses may exist.

Champion Local School District
Trumbull County
Independent Auditor's Report On Internal Control Over Financial Reporting and on
Compliance and Other Matters
Required By Government Auditing Standards
Page 2

Compliance and Other Matters

As part of reasonably assuring whether the District's financial statements are free of material misstatement, we tested its compliance with certain provisions of laws, regulations, contracts, and grant agreements, noncompliance with which could directly and materially affect the determination of financial statement amounts. However, opining on compliance with those provisions was not an objective of our audit and accordingly, we do not express an opinion. The results of our tests disclosed no instances of noncompliance or other matters we must report under *Government Auditing Standards*.

Purpose of this Report

This report only describes the scope of our internal control and compliance testing and our testing results, and does not opine on the effectiveness of the District's internal control or on compliance. This report is an integral part of an audit performed under *Government Auditing Standards* in considering the District's internal control and compliance. Accordingly, this communication is not suitable for any other purpose.

Dave Yost Auditor of State Columbus, Ohio

March 11, 2014

INDEPENDENT AUDITOR'S REPORT ON COMPLIANCE WITH REQUIREMENTS APPLICABLE TO THE MAJOR FEDERAL PROGRAM AND ON INTERNAL CONTROL OVER COMPLIANCE REQUIRED BY OMB CIRCULAR A-133

Champion Local School District Trumbull County 5759 Mahoning Avenue, N.W. Warren, Ohio 44483

To the Board of Education:

Report on Compliance for the Major Federal Program

We have audited the Champion Local School District's (the District) compliance with the applicable requirements described in the U.S. Office of Management and Budget (OMB) *Circular A-133, Compliance Supplement* that could directly and materially affect the Champion Local School District's major federal program for the year ended June 30, 2013. The *Summary of Auditor Results* in the accompanying schedule of findings identifies the District's major federal program.

Management's Responsibility

The District's Management is responsible for complying with the requirements of laws, regulations, contracts, and grants applicable to its federal program.

Auditor's Responsibility

Our responsibility is to opine on the District's compliance for the District's major federal program based on our audit of the applicable compliance requirements referred to above. Our compliance audit followed auditing standards generally accepted in the United States of America; the standards for financial audits included in the Comptroller General of the United States' *Government Auditing Standards*; and OMB Circular A-133, *Audits of States, Local Governments, and Non-Profit Organizations*. These standards and OMB Circular A-133 require us to plan and perform the audit to reasonably assure whether noncompliance with the applicable compliance requirements referred to above that could directly and materially affect a major federal program occurred. An audit includes examining, on a test basis, evidence about the District's compliance with those requirements and performing such other procedures as we considered necessary in the circumstances.

We believe our audit provides a reasonable basis for our compliance opinion on the District's major program. However, our audit does not provide a legal determination of the District's compliance.

Opinion on the Major Federal Program

In our opinion, the Champion Local School District complied, in all material respects with the compliance requirements referred to above that could directly and materially affect its major federal program for the year ended June 30, 2013.

Champion Local School District
Trumbull County
Independent Auditor's Report on Compliance with Requirements Applicable to Each Major Federal
Program and on Internal Control Over Compliance Required by OMB Circular A-133
Page 2

Report on Internal Control Over Compliance

The District's management is responsible for establishing and maintaining effective internal control over compliance with the applicable compliance requirements referred to above. In planning and performing our compliance audit, we considered the District's internal control over compliance with the applicable requirements that could directly and materially affect a major federal program, to determine our auditing procedures appropriate for opining on each major federal program's compliance and to test and report on internal control over compliance in accordance with OMB Circular A-133, but not to the extent needed to opine on the effectiveness of internal control over compliance. Accordingly, we have not opined on the effectiveness of the District's internal control over compliance.

A deficiency in internal control over compliance exists when the design or operation of a control over compliance does not allow management or employees, when performing their assigned functions, to prevent, or to timely detect and correct, noncompliance with a federal program's applicable compliance requirement. A material weakness in internal control over compliance is a deficiency, or combination of deficiencies, in internal control over compliance, such that there is a reasonable possibility that material noncompliance with a federal program compliance requirement will not be prevented, or timely detected and corrected. A significant deficiency in internal control over compliance is a deficiency, or a combination of deficiencies, in internal control over compliance with federal program's applicable compliance requirement that is less severe than a material weakness in internal control over compliance, yet important enough to merit attention by those charged with governance.

Our consideration of internal control over compliance was for the limited purpose described in the first paragraph of this section and would not necessarily identify all deficiencies in internal control over compliance that might be material weaknesses or significant deficiencies. We did not identify any deficiencies in internal control over compliance that we consider to be material weaknesses. However, material weaknesses may exist that have not been identified.

This report only describes the scope of our internal control compliance tests and the results of this testing based on OMB Circular A-133 requirements. Accordingly, this report is not suitable for any other purpose.

Dave Yost Auditor of State Columbus, Ohio

March 11, 2014

SCHEDULE OF FINDINGS OMB CIRCULAR A -133 § .505 JUNE 30, 2013

1. SUMMARY OF AUDITOR'S RESULTS

| (d)(1)(i) | Type of Financial Statement Opinion | Unmodified |
|--------------|--|--|
| (d)(1)(ii) | Were there any material control weaknesses reported at the financial statement level (GAGAS)? | No |
| (d)(1)(ii) | Were there any significant deficiencies in internal control reported at the financial statement level (GAGAS)? | No |
| (d)(1)(iii) | Was there any reported material noncompliance at the financial statement level (GAGAS)? | No |
| (d)(1)(iv) | Were there any material internal control weaknesses reported for major federal programs? | No |
| (d)(1)(iv) | Were there any significant deficiencies in internal control reported for major federal programs? | No |
| (d)(1)(v) | Type of Major Programs' Compliance Opinion | Unmodified |
| (d)(1)(vi) | Are there any reportable findings under § .510(a)? | No |
| (d)(1)(vii) | Major Programs (list): | Title I Part A Cluster, CFDA # 84.010 |
| (d)(1)(viii) | Dollar Threshold: Type A\B Programs | Type A: > \$ 300,000 Type B: all others |
| (d)(1)(ix) | Low Risk Auditee? | No |

2. FINDINGS RELATED TO THE FINANCIAL STATEMENTS REQUIRED TO BE REPORTED IN ACCORDANCE WITH GAGAS

None

3. FINDINGS AND QUESTIONED COSTS FOR FEDERAL AWARDS

None

THIS PAGE INTENTIONALLY LEFT BLANK.

Independent Accountants' Report on Applying Agreed-Upon Procedure

Champion Local School District **Trumbull County** 5759 Mahoning Ave. NW Warren, Ohio 44483

To the Board of Education:

Ohio Rev. Code Section 117.53 states "the auditor of state shall identify whether the school district or community school has adopted an anti-harassment policy in accordance with Section 3313.666 of the Revised Code. This determination shall be recorded in the audit report. The auditor of state shall not prescribe the content or operation of any anti-harassment policy adopted by a school district or community school."

Accordingly, we have performed the procedure enumerated below, which was agreed to by the Board, solely to assist the Board in evaluating whether Champion Local School District, (the District), has updated its anti-harassment policy in accordance with Ohio Rev. Code Section 3313.666. Management is responsible for complying with this requirement. This agreed-upon procedure engagement was conducted in accordance with attestation standards established by the American Institute of Certified The sufficiency of this procedure is solely the responsibility of the Board. Public Accountants. Consequently; we make no representation regarding the sufficiency of the procedure described below either for the purpose for which this report has been requested or for any other purpose.

- 1. We inquired with the Board's management regarding the aforementioned policy. They stated they have not amended the November 15, 2010 policy. The policy lacks the following required by Ohio Rev. Code Section 3313.666:
 - A statement prohibiting harassment, intimidation, or bullying of any student on school property, on a school bus, or at school-sponsored events and expressly providing for the possibility of suspension of a student found responsible for harassment, intimidation, or bullying by an electronic act

We were not engaged to and did not conduct an examination, the objective of which would be the expression of an opinion on compliance with the anti-harassment policy. Accordingly, we do not express such an opinion. Had we performed additional procedures, other matters might have come to our attention that would have been reported to you.

This report is intended solely for the information and use of the Board and is not intended to be and should not be used by anyone other than these specified parties.

Dave Yost Auditor of State

March 11, 2014





CHAMPION LOCAL SCHOOL DISTRICT

TRUMBULL COUNTY

CLERK'S CERTIFICATION

This is a true and correct copy of the report which is required to be filed in the Office of the Auditor of State pursuant to Section 117.26, Revised Code, and which is filed in Columbus, Ohio.

CLERK OF THE BUREAU

Susan Babbitt

CERTIFIED APRIL 8, 2014