

Cliff Park High School Clark County, Ohio

Reports Issued Pursuant to Government Auditing Standards

For the Fiscal Year Ended June 30, 2013



Board of Directors Cliff Park High School 821 N. Limestone Street Springfield, Ohio 45503

We have reviewed the *Independent Auditor's Report* of the Cliff Park High School, Clark County, prepared by Rea & Associates, Inc., for the audit period July 1, 2012 through June 30, 2013. Based upon this review, we have accepted these reports in lieu of the audit required by Section 117.11, Revised Code. The Auditor of State did not audit the accompanying financial statements and, accordingly, we are unable to express, and do not express an opinion on them.

Our review was made in reference to the applicable sections of legislative criteria, as reflected by the Ohio Constitution, and the Revised Code, policies, procedures and guidelines of the Auditor of State, regulations and grant requirements. The Cliff Park High School is responsible for compliance with these laws and regulations.

Dave Yost Auditor of State

January 24, 2014



Cliff Park High School Clark County, Ohio

Reports Issued Pursuant to Government Auditing Standards

June 30, 2013

Table of Contents

	Page
Independent Auditor's Report on Internal Control over Financial Reporting and on Compliance and Other Matters Based on an Audit of Financial Statements Performed in Accordance with	
Government Auditing Standards	1
Independent Accountant's Report on Applying Agreed Upon Procedures	3





December 31, 2013

To the Board of Directors Cliff Park High School Clark County, Ohio 821 N. Limestone St. Springfield, OH 45503

INDEPENDENT AUDITOR'S REPORT ON INTERNAL CONTROL OVER FINANCIAL REPORTING AND ON COMPLIANCE AND OTHER MATTERS BASED ON AN AUDIT OF FINANCIAL STATEMENTS PERFORMED IN ACCORDANCE WITH GOVERNMENT AUDITING STANDARDS

We have audited, in accordance with the auditing standards generally accepted in the United States of America and the standards applicable to financial audits contained in *Government Auditing Standards* issued by the Comptroller General of the United States, the financial statements of the business-type activities of the Cliff Park High School, Clark County, Ohio (the "School") as of and for the year ended June 30, 2013, and the related notes to the financial statements, which collectively comprise the School's basic financial statements, and have issued our report thereon dated December 31, 2013.

Internal Control Over Financial Reporting

In planning and performing our audit of the financial statements, we considered the School's internal control over financial reporting (internal control) to determine the audit procedures that are appropriate in the circumstances for the purpose of expressing our opinion on the financial statements, but not for the purpose of expressing an opinion on the effectiveness of the School's internal control. Accordingly, we do not express an opinion on the effectiveness of the School's internal control.

A *deficiency in internal control* exists when the design or operation of a control does not allow management or employees, in the normal course of performing their assigned functions, to prevent, or detect and correct misstatements on a timely basis. A *material weakness* is a deficiency, or combination of deficiencies, in internal control, such that there is a reasonable possibility that a material misstatement of the entity's financial statements will not be prevented, or detected and corrected on a timely basis. A *significant deficiency* is a deficiency, or a combination of deficiencies, in internal control that is less severe than a material weakness, yet important enough to merit attention by those charged with governance.

Our consideration of internal control over financial reporting was for the limited purpose described in the first paragraph of this section and was not designed to identify all deficiencies in internal control over financial reporting that might be significant deficiencies or material weaknesses. Given these limitations, during our audit we did not identify any deficiencies in internal control that we consider to be material weaknesses. However, material weaknesses may exist that have not been identified.

Cliff Park High School
Independent Auditors Report on Internal Control Over
Financial Reporting and on Compliance and Other
Matters Based on an Audit of Financial Statements
Performed in Accordance with *Government Auditing Standards*Page 2

Compliance and Other Matters

As part of obtaining reasonable assurance about whether the School's financial statements are free of material misstatement, we performed tests of its compliance with certain provisions of laws, regulations, contracts and grant agreements, noncompliance with which could have a direct and material effect on the determination of financial statement amounts. However, providing an opinion on compliance with those provisions was not an objective of our audit and, accordingly, we do not express such an opinion. The results of our tests disclosed no instances of noncompliance or other matters that are required to be reported under *Government Auditing Standards*.

Purpose of this Report

The purpose of this report is solely to describe the scope of our testing of internal control and compliance and the results of that testing, and not to provide an opinion on the effectiveness of the School's internal control or on compliance. This report is an integral part of an audit performed in accordance with *Governmental Auditing Standards* in considering the School's internal control and compliance. Accordingly, this communication is not suitable for any other purpose.

Lea & Associates, Inc.

Medina, Ohio



December 31, 2013

To the Board of Directors Cliff Park High School 821 N. Limestone St. Springfield, OH 45503

Independent Accountant's Report on Applying Agreed-Upon Procedures

Ohio Rev. Code Section 117.53 states "the auditor of state shall identify whether the school district or community school has adopted an anti-harassment policy in accordance with Section 3313.666 of the Revised Code. This determination shall be recorded in the audit report. The auditor of state shall not prescribe the content or operation of any anti-harassment policy adopted by a school district or community school."

Accordingly, we have performed the procedure enumerated below, which was agreed to by the Board, solely to assist the Board in evaluating whether the Cliff Park High School, Clark County, Ohio (the School) has updated its anti-harassment policy in accordance with Ohio Rev. Code Section 3313.666. Management is responsible for complying with this requirement. This agreed-upon procedure engagement was conducted in accordance with attestation standards established by the American Institute of Certified Public Accountants. The sufficiency of this procedure is solely the responsibility of the Board. Consequently; we make no representation regarding the sufficiency of the procedure described below either for the purpose for which this report has been requested or for any other purpose.

1. We noted the Board adopted its anti-harassment policy at its meeting on September 14, 2010 to include prohibiting harassment, intimidation, or bullying of any student "on a school bus" or by an "electronic act."

We were not engaged to and did not conduct an examination, the objective of which would be the expression of an opinion on compliance with the anti-harassment policy. Accordingly, we do not express such an opinion. Had we performed additional procedures, other matters might have come to our attention that would have been reported to you.

This report is intended solely for the information and use of the Board and Sponsor, and is not intended to be and should not be used by anyone other than these specified parties.

Lea & Associates, Inc.

Medina, Ohio



Comprehensive Annual Financial Report

For the Year Ended June 30, 2013



CLIFF PARK HIGH SCHOOL (formerly Life Skills Center of Springfield)

Springfield, Ohio



Cliff Park High School Springfield, Ohio

Comprehensive Annual Financial Report For the Year Ended June 30, 2013


Prepared by Brian G. Adams MBA, CMA, CFM, CrFA

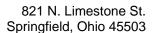
COMPREHENSIVE ANNUAL FINANCIAL REPORT FOR THE YEAR ENDED JUNE 30, 2013

TABLE OF CONTENTS

Title	Page
INTRODUCTORY SECTION	
Letter of Transmittal	i
Board of Directors	iv
Organizational Chart	v
Government Finance Officers Association Certificate	vi
FINANCIAL SECTION	
Independent Auditor's Report	1
Management's Discussion and Analysis	3
Basic Financial Statements:	
Statement of Net Position	7
Statement of Revenues, Expenses, and Changes in Net Position	8
Statement of Cash Flows	9
Notes to the Basic Financial Statements	11
STATISTICAL TABLES	
Operating Expenses by Category - Last Ten Fiscal Years	24
Operating and Non-Operating Revenues - Last Ten Fiscal Years	25
Full Time Equivalent (FTE) Enrollment - Last Ten Fiscal Years	26
Grant Revenues by Source - Last Ten Fiscal Years	27
Net Position - Last Ten Fiscal Years	28
State Basic Aid - Per Pupil Funding Amount - Last Ten Fiscal Years	29
Student Population by Resident District - 2013 Fiscal Year	30
Miscellaneous Statistics	31
Principal Employers	32

Introductory Section







(937) 342-3006 (P) (937) 322-2944 (F) www.cliffparkhs.org

December 31, 2013

Cliff Park High School Community Members of the Board of Directors

We are pleased to present the Comprehensive Annual Financial Report (CAFR) of the Cliff Park High School (the School) for the fiscal year ended June 30, 2013. The CAFR is designed to assist and guide the reader in understanding its contents. The report consists of three major sections:

Introductory Section The Introductory Section includes the Transmittal Letter, a list of our Board members, organizational chart, and GFOA Certificate of Achievement.

<u>Financial Section</u> The Financial Section consists of the Independent Auditor's Report, Management's Discussion and Analysis, and the Basic Financial Statements as well as the Notes to the Basic Financial Statements that provide an overview of the School's financial position and operating results.

<u>Statistical Section</u> The Statistical Section includes selected financial and demographic information about the School on a multi-year basis.

The School's management is responsible for the reliability of the data presented and the completeness of the presentation, including all disclosures. To the best of our knowledge, the enclosed data is accurate in all material respects and is reported in a manner designed to present fairly the financial position and results of operations of the School. All disclosures necessary to enable the reader to gain an understanding of the School's financial activities have been included.

Further, the School has established a comprehensive framework of internal controls that is designed to compile sufficient reliable information for the preparation of its financial statements in accordance with generally accepted accounting principles (GAAP). Because the cost of internal controls should not outweigh their benefits, the School's comprehensive framework of internal controls has been designed to provide reasonable rather than absolute assurance that the financial statements will be free from material misstatements.

Ohio law requires independent audits be performed on all financial operations of the School either by the Auditor of State or an independent public accounting firm in accordance with generally accepted accounting principles (GAAP) and generally accepted auditing standards (GAAS). Rea & Associates, Inc. rendered an opinion on the School's financial statements as of June 30, 2013 and the Independent Auditor's Report on the Basic Financial Statements is included in the Financial Section herein.

As required by GASB Statement No. 34, "Basic Financial Statements and Management's Discussion and Analysis for State and Local Governments", management is also responsible for preparing a discussion and analysis of the School. This Letter of Transmittal is designed to complement the Management's Discussion and Analysis and should be read in conjunction with it. This discussion follows the Independent Auditor's Report and provides an assessment of the School's finances for fiscal year 2013 and the outlook for the future.

Cliff Park High School Letter of Transmittal Page 2

Profile of the Government

Ohio charter schools began operating after the passage of a 1997 State law. Charter schools, commonly referred to as "community schools" in Ohio, are public, non-profit, non-sectarian schools established to operate independently of any School District. These schools also are exempt from many of the education laws of the State allowing them to bring innovation and efficiency to the traditional education model. More importantly, the passage of this law made the concept of school choice a reality in Ohio. As required by law, each of these community schools must have a sponsor. Effective July 1, 2010, the School entered into a contract with a sponsor, St. Aloysius Orphanage. St. Aloysius Orphanage provides oversight and advisory services to 46 community schools throughout the State serving over 10,000 children.

Cliff Park High School is a School that brings an innovative approach to addressing the high school dropout epidemic head on. This alternative high school program offers at-risk students ages 16-21 years old an opportunity to have a second chance at obtaining a quality education and vocational training and placement. Participation in this program leads students to a high school diploma, not a GED and places them on a path to success (see more at www.lifeskillscenters.com). The School, which first opened its doors in August 2002 in Springfield, Ohio is run by an seven member Board of Directors. The School looks to its nearly eight-year history of consistently graduating students from its program twice a year as a measure of its success. The School has contracted with LS Springfield, LLC a subsidiary of White Hat Management, LLC (the Company) to operate the School on a day-to-day basis. White Hat Management is a national leader in professional education management that operates 33 schools in three states under the auspices of three separate educational ventures. The Company has managed the School since its inception.

Economic Issues

Since the enactment of community school legislation, the School has been funded solely on the per pupil funding set forth by State of Ohio (see Statistical Section for historical funding levels). Historically, the School has seen an increase in the base level per pupil funding amount. However, this amount is still less than the amount that traditional school districts in the State receive per pupil, primarily because community schools are not authorized by statute to levy taxes in the communities that they operate in. By comparison, the Springfield City School District receives over \$13,000 in average per pupil funding from all sources whereas the School (which is also located in the City of Springfield) receives only \$9,450 from all sources. These disparities in funding are in part, the reason why contracting with a professional educational management firm like White Hat Management was an attractive option. By managing multiple schools, the Company is able to gain operational efficiencies that are more difficult to achieve in a stand-alone school. In November 2005, the School renewed its management agreement with White Hat and its affiliates. (See Note 6 for a full description of services provided by the Company.)

As discussed later, the School was funded on 135 full-time equivalent students for fiscal year 2013. As of the date of this letter, it is expected that the School will maintain that enrollment with the possibility of a slight decline consistent with declines seen in other Life Skills Centers throughout the State. Obviously, any decline in enrollment would have a direct corresponding impact to current year revenues.

As a result of legislative changes, management companies that operate schools in the State of Ohio are required to provide more disclosure on how monies paid by the School to the company are spent. Auditor of State Bulletin No. 2004-009 provided the guidelines of how management companies are expected to comply with this provision and Note 7 to the basic financial statements under the Financial Section includes the required information for fiscal year ended June 30, 2013.

Cliff Park High School Letter of Transmittal Page 3

Awards and Acknowledgements

The Government Finance Officer's Association of the United States and Canada (GFOA) awarded a Certificate of Achievement for Excellence in Financial Reporting to the Cliff Park High School (formerly Life Skills Center of Springfield) for its CAFR for the year ended June 30, 2012. The School has received the award annually since 2004. The School was also acknowledged by the Ohio Department of Education as being one of the first community schools in the State to ever receive such an award. The Certificate of Achievement is a prestigious national award, recognizing conformance with the highest standards for preparation of state and local government financial reports.

In order to be awarded a Certificate of Achievement, a government unit must publish an easily readable and effectively organized CAFR, whose contents conform to program standards. The CAFR must satisfy both generally accepted accounting principles and applicable legal requirements. A Certificate of Achievement is valid for a period of one year only. We believe our current report, which is included herein, will conform to the high standards required by the Certificate of Achievement program.

The Comprehensive Annual Financial Report was prepared by the fiscal management team for the School. Their commitment to this process has helped to make this report possible. We would also like to thank Mr. Hale and other members of the Board of Directors and Finance Committee for their support in this endeavor. It is truly appreciated.

Finally, we would like to thank our School community for entrusting us with the education of your children. You are the reason we are here. We are committed to bettering our students, their parents, and the communities we serve by providing the very best alternative in public education.

Sincerely,

Rodney Hale

President, Board of Directors

Brian G. Adams MBA, CMA, CFM Fiscal Officer/Internal Auditor

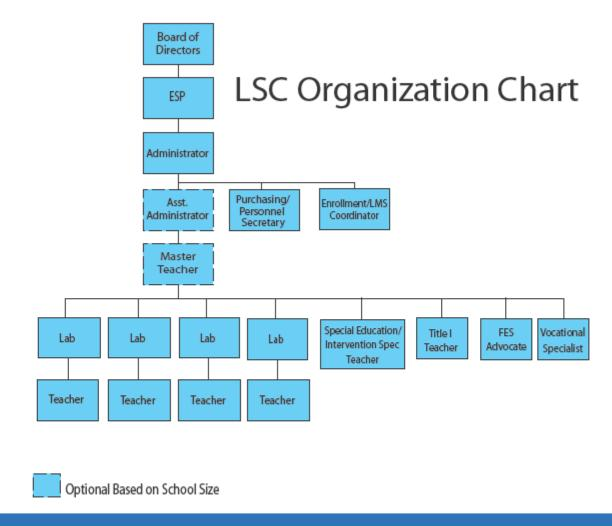
Cliff Park High School

Cliff Park High School

Cliff Park High School Board of Directors June 30, 2013

Rodney Hale	Board President
Fredrick Shuemake	Board Member
Deborah Dorsey	Board Member
Robert McIntosh	Board Member
Sharon Green	Board Member
Nicole Barnes	Board Member
Bridgette Stephenson	Board Member





Education that fits your life



Government Finance Officers Association

Certificate of Achievement for Excellence in Financial Reporting

Presented to


Life Skills Center of Springfield Ohio

For its Comprehensive Annual Financial Report for the Fiscal Year Ended

June 30, 2012

Executive Director/CEO

Financial Section





December 31, 2013

To the Board of Directors Cliff Park High School Clark County, Ohio 821 N. Limestone St. Springfield, OH 45503

INDEPENDENT AUDITOR'S REPORT

Report on the Financial Statements

We have accompanying financial statements of the business-type activities of the Cliff Park High School, Clark County, Ohio (the "School") as of and for the year ended June 30, 2013, and the related notes to the financial statements, which collectively comprise the School's basic financial statements as listed in the table of contents.

Management's Responsibility for the Financial Statements

Management is responsible for the preparation and fair presentation of these financial statements in accordance with accounting principles generally accepted in the United States of America; this includes the design, implementation, and maintenance of internal control relevant to the preparation and fair presentation of financial statements that are free from material misstatement, whether due to fraud or error.

Auditor's Responsibility

Our responsibility is to express an opinion on these financial statements based on our audit. We conducted our audit in accordance with auditing standards generally accepted in the United States of America and the standards applicable to financial audits contained in *Government Auditing Standards*, issued by the Comptroller General of the United States. Those standards require that we plan and perform the audit to obtain reasonable assurance about whether the financial statements are free from material misstatement.

An audit involves performing procedures to obtain audit evidence about the amounts and disclosures in the financial statements. The procedures selected depend on the auditor's judgment, including the assessment of the risks of material misstatement of the financial statements, whether due to fraud or error. In making those risk assessments, the auditor considers internal control relevant to the School's preparation and fair presentation of the financial statements in order to design audit procedures that are appropriate in the circumstances, but not for the purpose of expressing an opinion on the effectiveness of the School's internal control. Accordingly, we express no such opinion. An audit also includes evaluating the appropriateness of accounting policies used and the reasonableness of significant accounting estimates made by management, as well as evaluating the overall presentation of the financial statements.

We believe that the audit evidence we have obtained is sufficient and appropriate to provide a basis for our audit opinion.

Cliff Park High School Independent Auditor's Report Page 2

Opinion

In our opinion, the financial statements referred to above present fairly, in all material respects, the respective financial position of the business-type activities of the School, as of June 30, 2013, and the respective changes in financial position and cash flows thereof for the year then ended in accordance with accounting principles generally accepted in the United States of America.

Other Matters

Required Supplementary Information

Accounting principles generally accepted in the United States of America require that the management's discussion and analysis on pages 3-6 be presented to supplement the basic financial statements. Such information, although not a part of the basic financial statements, is required by the Governmental Accounting Standards Board who considers it to be an essential part of financial reporting for placing the basic financial statements in an appropriate operational, economic, or historical context. We have applied certain limited procedures to the required supplementary information in accordance with auditing standards generally accepted in the United States of America, which consisted of inquiries of management about the methods of preparing the information and comparing the information for consistency with management's responses to our inquiries, the basic financial statements, and other knowledge we obtained during our audit of the basic financial statements. We do not express an opinion or provide any assurance on the information because the limited procedures do not provide us with sufficient evidence to express an opinion or provide any assurance.

Other Information

Our audit was conducted for the purpose of forming an opinion on the financial statements that collectively comprise the School's basic financial statements. The introductory section and statistical section are presented for purposes of additional analysis and are not a required part of the basic financial statements.

The introductory and statistical sections have not been subjected to the auditing procedures applied in the audit of the basic financial statements, and accordingly, we do not express an opinion or provide any assurance on it.

Other Reporting Required by Government Auditing Standards

In accordance with *Government Auditing Standards*, we have also issued our report dated December 31, 2013 on our consideration of the School's internal control over financial reporting and on our tests of its compliance with certain provisions of laws, regulations, contracts, and grant agreements and other matters. The purpose of that report is to describe the scope of our testing of internal control over financial reporting and compliance and the results of that testing, and not to provide an opinion on internal control over financial reporting or on compliance. That report is an integral part of an audit performed in accordance with *Government Auditing Standards* in considering the School's internal control over financial reporting and compliance.

Lea Hassociates, Inc.

Medina, Ohio

MANAGEMENT'S DISCUSSION AND ANALYSIS FOR THE YEAR ENDED JUNE 30, 2013 (Unaudited)

The discussion and analysis of the Cliff Park High School's (the School) financial performance provides an overall review of the School's financial activities for the fiscal year ended June 30, 2013. The intent of this discussion and analysis is to look at the School's financial performance as a whole; readers should also review the transmittal letter, the basic financial statements and the notes to the basic financial statements to enhance their understanding of the School's financial performance.

The Management's Discussion and Analysis (MD&A) is an element of the reporting model adopted by the Governmental Accounting Standards Board (GASB) in their Statement No. 34 Basic Financial Statements and Management's Discussion and Analysis for State and Local Governments issued June 1999. Certain comparative information between the current year and the prior year is required to be presented in the MD&A.

Financial Highlights

- In total, net position decreased \$52,027, which represents a 35.4 percent decrease from 2012.
 The decrease is the result of the decreased operational revenues and increased operating expenses.
- Total assets decreased \$79,334, which represents a 31.1 percent decrease from 2012. This was primarily due to a decrease in receivables.
- Liabilities decreased \$27,307, which represents an 25.2 percent decrease from 2012. The increase in liabilities is a direct result of the decrease in Grant Funding Payable.

Using this Financial Report

This report consists of three parts, the MD&A, the basic financial statements, and notes to those statements. The basic financial statements include a Statement of Net Position, a Statement of Revenues, Expenses and Changes in Net Position, and a Statement of Cash Flows.

The School uses enterprise presentation for all of its activities.

Statement of Net Position

The Statement of Net Position answers the question of how the School did financially during 2013. This statement includes all assets and liabilities, both financial and capital, and short-term and long-term using the accrual basis of accounting and economic resources focus, which is similar to the accounting used by most private-sector companies. This basis of accounting takes into account all revenues and expenses during the year, regardless of when the cash is received or paid.

MANAGEMENT'S DISCUSSION AND ANALYSIS FOR THE YEAR ENDED JUNE 30, 2013 (Unaudited)

Table 1 provides a summary of the School's net position for fiscal years 2013 and 2012.

(Table 1) Statement of Net Position

	2013	2012
Assets		
Current Assets	\$175,990	\$255,324
Liabilities		
Current Liabilities	80,953	108,260
Net Position		
Unrestricted	95,037	147,064
Total Net Position	\$ 95,037	\$147,064

Total assets decreased \$79,334, which represents a 31.1 percent decrease from 2012. This was primarily due to a decrease in receivables. Liabilities decreased \$27,307, which represents a 25.2 percent decrease from 2012. The decrease in liabilities is a direct result of the decrease in Grant Funding Payable.

Statement of Revenues, Expenses and Changes in Net Position

Table 2 shows the changes in net position for fiscal years 2013 and 2012, as well as a listing of revenues and expenses. This change in net position is important because it tells the reader that, for the School as a whole, the financial position of the School has improved or diminished. The cause of this may be the result of many factors, some financial, some not. Non-financial factors include the current laws in Ohio restricting revenue growth, facility conditions, required educational programs and other factors.

MANAGEMENT'S DISCUSSION AND ANALYSIS FOR THE YEAR ENDED JUNE 30, 2013 (Unaudited)

(Table 2) Change in Net Position

	2013	2012
Operating Revenues		
State Aid	\$ 1,103,471	\$ 1,072,711
Casino Aid	2,910	-
Non-Operating Revenue		
Grants	169,050	290,616
Interest Income	267	466
Total Revenues	1,275,698	1,363,793
Operating Expenses		
Purchased Services: Management Fees	1,024,017	994,201
Purchased Services: Grant Programs	169,050	259,263
Instructional Services	-	31,353
Supplemental Education Services	1,850	2,490
Sponsorship Fees	34,538	32,226
Legal	47,824	12,565
Auditing & Accounting	26,676	26,207
Insurance	1,453	1,096
Board of Education	19,269	12,590
Miscellaneous	3,048	4,061
Total Expenses	1,327,725	1,376,052
Change in Net Position	\$ (52,027)	\$ (12,259)

The primary reason for the decrease in overall revenues from 2012 was the decrease in grant revenues. One of the School's most significant expenses, "Purchased Services –Grant Programs" decreased as well because of the management agreement in place between the School and WHLS. As stated previously, the agreement provides that specific percentages of the revenues received by the School will be paid to WHLS to fund operations. (See Notes to the Basic Financial Statements, Note 6)

Budgeting Highlights

Unlike other public schools located in the State of Ohio, community schools are not required to follow budgetary provisions set forth in Ohio Rev. Code Chapter 5705, unless specifically provided in the Community School's contract with its Sponsor. The contract between the School and its Sponsor does not prescribe a budgetary process. However, the School has developed a one year spending plan and a five-year projection that is reviewed periodically by the Board of Directors. The five-year projections are also submitted to the Sponsor and the Ohio Department of Education.

MANAGEMENT'S DISCUSSION AND ANALYSIS FOR THE YEAR ENDED JUNE 30, 2013 (Unaudited)

Capital Assets

At the end of fiscal year 2013 the School had \$0 capital assets reported.

Current Financial Issues

The Cliff Park High School received revenue for 135 students in 2013 and continues to enroll students on a daily basis. State law governing community schools allows for the School to have open enrollment across traditional school district boundaries. The School receives its support almost entirely from State Aid. Per pupil revenue from State Aid for the School averaged \$8,195 in fiscal year 2013. The School receives additional revenues from grant subsidies.

On July 1, 2005, the School contracted with the Saint Aloysius Orphanage as its sponsor. State law allows sponsors to assess the schools up to 3 percent of State revenues as an oversight fee. In June 2010, the School extended its contract with SAO through June 30, 2013. SAO will be paid Two Percent (2%) for the time period of July 1, 2010 through June 30, 2011, Two and a half Percent (2.5%) for the time period of July 1, 2011 through June 30, 2012 and Three Percent (3%) for the remainder of the contractual period of all funds received by the School from the State of Ohio. The school renewed its agreement with SAO in June 2013 for an additional two years ending in June 2015.

The School decided to non-renew its contract with WHLS of Ohio LLC as its management company. See note 14 for further information.

Contacting the School's Financial Management

This financial report is designed to provide our readers with a general overview of the School's finances and to show the School's accountability for the money it receives. If you have questions about this report or need additional information, contact Brian G. Adams, Fiscal Officer for the Cliff Park High School, 65 E. Wilson Bridge Road, Worthington, OH 43085 or e-mail at badams@ocscltd.com.

STATEMENT OF NET POSITION JUNE 30, 2013

ASSETS

<u>Current Assets</u>		
Cash and Cash Equivalents	\$	174,953
Grants Receivable		1,037
Total Assets		175,990
LIABILITIES		
Command Link Wilder		
Current Liabilities		6 757
Accounts Payable		6,757
Grants Funding Payable		1,337
Continuing Fees Payable		72,859
Total Liabilities		80,953
Total Elabilities		00,000
NET POSITION		
Unrestricted		95,037
Total Net Position		95,037

STATEMENT OF REVENUES, EXPENSES AND CHANGES IN NET POSITION FOR THE FISCAL YEAR ENDED JUNE 30, 2013

OPERATING REVENUES	
State Aid	\$ 1,103,471
Casino Aid	2,910
Total Operating Revenues	1,106,381
OPERATING EXPENSES	
Purchased Services: Management Fees	1,024,017
Purchased Services: Management rees Purchased Services: Grant Programs	169,050
Supplemental Education Services	1,850
Sponsorship Fees	34,538
Legal	47,824
Auditing and Accounting	26,676
Insurance	1,453
Board of Education	19,269
Miscellaneous	3,048
Total Operating Expenses	1,327,725
Operating Loss	(221,344)
NON-OPERATING REVENUE	
Grants	169,050
Grants Interest Income	169,050 267
Interest Income	267
	·
Interest Income	267
Interest Income Total Non-Operating Revenue Change in Net Position	169,317 (52,027)
Interest Income Total Non-Operating Revenue	169,317

See accompanying notes to the basic financial statements

STATEMENT OF CASH FLOWS FOR THE FISCAL YEAR ENDED JUNE 30, 2013

INCREASE (DECREASE) IN CASH AND CASH EQUIVALENTS

\$1,120,553
(1,354,542)
(233,989)
238,111
267
4.000
4,389
170,564
<u>\$ 174,953</u>
\$ (221,344)
14,172
489 3,810
(89,773)
(20)
59,102
(425)
\$ (233,989)

This page intentionally left blank.

NOTES TO THE BASIC FINANCIAL STATEMENTS FOR THE YEAR ENDED JUNE 30, 2013

1. DESCRIPTION OF THE SCHOOL AND REPORTING ENTITY

Cliff Park High School (the School) is a state nonprofit corporation established pursuant to Ohio Rev. Code Chapters 3314 and 1702 to maintain and provide a school exclusively for any educational, literary, scientific and related teaching service. The School, which is part of the State's education program, is independent of any school district. The School may sue and be sued, acquire facilities as needed, and contract for any services necessary for the operation of the School.

The School contracts with LS Springfield, LLC, a Nevada limited liability company, for most of its functions. WHLS of Ohio, LLC, a Nevada limited liability company ("WHLS") d/b/a White Hat Management Company, is the sole member of LS Springfield, LLC and is the entity with which the School's board interacts regarding day-to-day operations (See Note 6)

The School was originally approved for operation under contract with the Ohio State Board of Education for a period of five years from May 16, 2000 through June 30, 2005. Effective July 1, 2005, House Bill 364 required schools sponsored by the Ohio Department of Education to have new sponsorship in place by June 30, 2005. The School signed a contract with Saint Aloysius Orphanage (Sponsor), to operate for a period from July 1, 2005 through June 30, 2013. In June 2013, the School extended its contract with SAO through June 30, 2015.

The School operates under a self-appointing, seven-member Board of Directors (the Board). The School's Code of Regulations specify that vacancies that arise on the Board will be filled by the appointment of a successor director by a majority vote of the then existing directors. The Board is responsible for carrying out the provisions of the contract with the Sponsor, which include, but are not limited to, state-mandated provisions regarding student population, curriculum, academic goals, performance standards, admission standards, and qualifications of teachers. The School began operations in August 2002 and has one instructional/support facility, which is leased by WHLS. The facility is staffed with teaching personnel employed by WHLS, who provide services to 135 students. The Board also operates and serves on the Marshall High School in the City of Middletown.

2. SUMMARY OF SIGNIFICANT ACCOUNTING POLICIES

The basic financial statements of the School have been prepared in conformity with generally accepted accounting principles as applied to governmental nonprofit organizations. The Governmental Accounting Standards Board (GASB) is the accepted standard-setting body for establishing governmental accounting and financial reporting principles. The more significant of the School's accounting policies are described below.

A. Basis of Presentation

The School's basic financial statements consist of a Statement of Net Position, a Statement of Revenues, Expenses and Changes in Net Position, and a Statement of Cash Flows. Enterprise fund reporting focuses on the determination of the change in net positions, financial position and cash flows.

NOTES TO THE BASIC FINANCIAL STATEMENTS FOR THE YEAR ENDED JUNE 30, 2013 (Continued)

2. SUMMARY OF SIGNIFICANT ACCOUNTING POLICIES (Continued)

A. Basis of Presentation (Continued)

Auditor of State of Ohio Bulletin No. 2000-005 requires the presentation of all financial activity to be reported within one enterprise fund for year-end reporting purposes. Enterprise accounting is used to account for operations that are financed and operated in a manner similar to private business enterprises where the intent is that the costs (expenses) of providing goods or services to the general public on a continuing basis be financed or recovered primarily through user charges.

B. Measurement Focus and Basis of Accounting

The accounting and financial reporting treatment applied to a fund is determined by its measurement focus. Enterprise accounting uses a flow of economic resources measurement focus. With this measurement focus, all assets and all liabilities are included on the Statement of Net Position. Operating statements presents increases (i.e., revenues) and decreases (i.e., expenses) in net total position. The accrual basis of accounting is utilized for reporting purposes. Revenues are recognized when they are earned, and expenses are recognized when they are incurred.

C. Budgetary Process

Unlike traditional public schools located in the State of Ohio, community schools are not required to follow budgetary provisions set forth in Ohio Rev. Code Section 5705, unless specifically provided in the School's contract with its Sponsor. The contract between the School and its Sponsor requires a detailed school budget for each year of the contract. In addition, the Board adopted an operating budget at the beginning of fiscal year 2013. However, the budget does not have to follow the provisions of Ohio Rev. Code Section 5705, except for section 5705.391 as it relates to five-year forecasts.

D. Cash and Cash Equivalents

All cash received by the School is maintained in a demand deposit account, certificates of deposit and STAROhio. For purposes of the Statement of Cash Flows and for presentation on the Statement of Net Assets, investments with an original maturity of three months or less at the time they are purchased are considered to be cash equivalents.

During fiscal year 2013, investments were limited to the State Treasurer's Investment Pool, STAROhio. STAROhio is an investment pool managed by the State Treasurer's Office, which allows governments within the State to pool their funds for investment purposes. STAROhio is not registered with the SEC as an investment company, but does operate in a manner consistent with Rule 2a7 of the Investment Company Act of 1940. Investments in STAROhio are valued at STAROhio's share price, which is the price the investment could be sold for on June 30, 2013.

E. Intergovernmental Revenues

The School currently participates in the State Foundation Program, the State Disadvantaged Pupil Impact Aid (DPIA) Program, and the Career Based Intervention (CBI) Program, which are reflected under "State Aid" on the Statement of Revenues, Expenses and Changes in Net Assets. Revenues received from these programs are recognized as operating revenues in the accounting period in which all eligibility requirements have been met.

NOTES TO THE BASIC FINANCIAL STATEMENTS FOR THE YEAR ENDED JUNE 30, 2013 (Continued)

2. SUMMARY OF SIGNIFICANT ACCOUNTING POLICIES (Continued)

E. Intergovernmental Revenues (Continued)

Non-exchange transactions, in which the School receives value without directly giving equal value in return, include grants, entitlements, and contributions. Grants entitlements, and contributions are recognized as non-operating revenues in the accounting period in which all eligibility requirements have been met.

Eligibility requirements include timing requirements, which specify the year when the resources are required to be used or the fiscal year when use is first permitted; matching requirements, in which the School must provide local resources to be used for a specified purpose; and expenditure requirements, in which the resources are provided to the School on a reimbursement basis. Amounts awarded under the above programs for the 2013 school year totaled \$1,275,431.

F. Capital Assets and Depreciation

For purposes of recording capital assets, the Board has a capitalization threshold of \$5,000.

For fiscal year 2013, the Schools' capital assets were fully depreciated. The School's capital assets consisted of computers and software with a cost of \$14,520, which are fully depreciated, with no salvage value, for fiscal year 2013. Depreciation is computed by the straight-line method over three years for "Computers and Software".

Aside from those mentioned above, the School has no capital assets, as the School operates under a management agreement with WHLS. (See Note 6)

G. Use of Estimates

In preparing the financial statements, management is sometimes required to make estimates and assumptions that affect the reported amounts of assets and liabilities, the disclosure of contingent assets and liabilities at the date of the financial statements, and the reported amounts of revenues and expenses during the reporting period. Actual results could differ from those estimates.

H. Net Position

Net position represents the difference between assets and liabilities. Net position consists of unrestricted net position.

I. Operating Revenues and Expenses

Operating revenues are those revenues that are generated directly from the School's primary activities. For the School, these revenues are primarily State and Casino Aid payments. Operating expenses are necessary costs incurred to provide the goods and services that are the primary activities of the School. Revenues and expenses not meeting this definition are reported as non-operating.

NOTES TO THE BASIC FINANCIAL STATEMENTS FOR THE YEAR ENDED JUNE 30, 2013 (Continued)

3. DEPOSITS AND INVESTMENTS

A. Deposits with Financial Institutions

At June 30, 2013, the carrying amount of all School deposits was \$98,035 and its bank balance was \$98,035. Based on the criteria described in GASB Statement No. 40, "<u>Deposits and Investment Risk Disclosures</u>", as of June 30, 2013, none of the School's bank balance of \$240,561 was exposed to custodial risk as discussed below. All of the bank balance was covered by the Federal Deposit Insurance Corporation (FDIC).

The investment and deposit of the School's monies is governed by the provisions of the ORC. In accordance with these statutes, the School is authorized to invest in United Sates and State of Ohio bonds, notes, and other obligations; bank certificates of deposit and STAR Ohio.

Custodial credit risk is the risk that, in the event of bank failure, the School's deposits may not be returned. The School has no deposit policy for custodial credit risk beyond the requirements of state statute. According to state law, public depositories must give security for all public funds on deposits. All deposits are collateralized with eligible securities in amounts equal to at least 105 percent of the carrying value of the deposits. Such collateral, as permitted by the Ohio Revised Code, is held in single financial institution collateral pools at Federal Reserve Banks, or at member banks of the federal reserve system, in the name of the respective depository bank and pledged as a pool of collateral against all of the public deposits it holds or as specific collateral held at the Federal Reserve Bank in the name of the School. State law does not require security for public deposits and investments to be maintained in the School's name. During 2013, the School and public depositories complied with the provisions of these statutes.

B. Investments

As of June 30, 2013, the School had the following investments and maturities:

		Investment Maturities						
	Balance at	6 months	7 to 12	Greater than				
Investment Type	Fair Value	or less	months	12 months				
STAROhio	\$76,918	\$76,918	\$ -	\$ -				

Interest Rate Risk: As a means of limiting its exposure to fair value losses arising from rising interest rates and according to state law, the School's investment policy limits investment portfolio maturities to five years or less. The weighted average of maturity of the portfolio held by STAR Ohio as of June 30, 2013, is 58 days.

Credit Risk: The School's investments at June 30, 2013 in StarOhio are rated AAAm by Standard & Poor's.

Concentration of Credit Risk: The School places no limit on the amount that may be invested in any one issuer. The following table includes the percentage of each investment type held by the School at June 30, 2013:

Investment Type	Fair Value	Percent to Total
STAROhio	\$76,918	100.00

NOTES TO THE BASIC FINANCIAL STATEMENTS FOR THE YEAR ENDED JUNE 30, 2013 (Continued)

4. GRANTS FUNDING RECEIVABLE/PAYABLE

The School has recorded "Grants Funding Receivable" in the amount of \$1,037 to account for the remainder of State and Federal awards allocated to the School, but not received as of June 30, 2013.

Additionally, under the terms of the management agreement (See Note 6), the School has recorded "Grants Funding Payable" to WHLS in the amount of \$1,337 for 100 percent of any State and Federal monies uncollected and/or unpaid to WHLS as of June 30, 2013.

5. RISK MANAGEMENT

Property and Liability - The School is exposed to various risks of loss related to torts; theft or damage to, and destruction of assets; errors and omissions; injuries to employees; and natural disasters. As part of its management agreement with WHLS, WHLS has contracted with an insurance company for property and general liability insurance pursuant to the Management Agreement (See Note 6). There was no significant reduction in insurance coverage from the prior year and claims have not exceeded insurance coverage over the past three years.

Director and Officer - Coverage has been purchased by the School with a \$1,000,000 aggregate limit and a \$2,500 deductible.

6. AGREEMENT WITH WHLS

Effective November 1, 2005, the School entered into a multi-year Management Agreement (Agreement) with WHLS (through its subsidiary LS Springfield, LLC), which is an educational consulting and management company. The Agreement's term ran through June 30, 2008, was renewed for a one year terms ending June 30, 2010, and renewed for additional one year terms ending on June 30, 2013. Substantially all functions of the School have been contracted to WHLS. WHLS is responsible and accountable to the School's Board of Directors for the administration and day-to-day operations. As part of the terms of this agreement, the "Continuing Fee" percentage of the School is 93 percent. "Continuing Fees" are defined in the Agreement as, "...the revenue per student received by the School from the State of Ohio Department of Education pursuant to Title 33 and other provisions of the Ohio Revised Code...". With regard to grant funding, the agreement reads as follows: "Federal Title Programs, lunch programs revenue, and other such federal, state and local government grant funding designated to compensate the school for the education of its students shall be fully paid to the Company." The continuing fee is paid to WHLS based on the previous month's qualified gross revenues. As such, WHLS receives 93 percent of "State Aid" (see note 2 E) and 100 percent of all other federal, state, and local grants. The School retains 7 percent of the "State Aid" as well as miscellaneous revenues generated from interest on deposits and donations.

The School had purchased service expenses for the year ended June 30, 2013, to WHLS of \$1,193,067, with payables to WHLS of \$74,196 at June 30, 2013. WHLS is responsible for all costs incurred in providing the educational program at the School, which include but are not limited to, salaries and benefits of all personnel, curriculum materials, textbooks, library books, computers and other equipment, software, supplies, building payments, maintenance, capital, and insurance.

NOTES TO THE BASIC FINANCIAL STATEMENTS FOR THE YEAR ENDED JUNE 30, 2013 (Continued)

7. MANAGEMENT COMPANY EXPENSES

For the year ended June 30, 2013, White Hat Ventures, LLC and its affiliates incurred the following expenses on behalf of the School.

	2013
Expenses	
Direct Expenses:	
Salaries & wages	\$ 391,454
Employees' benefits	147,592
Professional & technical services	163,323
Property services	146,506
Travel	2,596
Communications	24,074
Utilities	21,927
Books, periodicals, & films	1,188
Food & Related Supplies	39,287
Other supplies	82,961
Depreciation	27,387
Other direct costs	39,629
Indirect Expenses:	
Overhead	290,803
Total Expenses	\$1,378,727

Overhead charges are assigned to the School based on a percentage of revenue. These charges represent the indirect cost of services provided in the operation of the School. Such services include, but are not limited to facilities management, equipment, operational support services, management and management consulting, board relations, human resources management, training and orientation, financial reporting and compliance, purchasing and procurement, education services, technology support and marketing and communications.

8. DEFINED BENEFIT PENSION PLANS

The School has contracted with WHLS to provide employee services and to pay those employees. However, these contract services do not relieve the School of the obligation for remitting pension contributions. The retirement systems consider the School as the Employer-of-Record and the School ultimately responsible for remitting retirement contributions to each of the systems noted below: (See Note 6)

A. School Employees Retirement System

<u>Plan Description</u> – WHLS, on behalf of the School, contributes to the School Employees Retirement System (SERS), a cost-sharing multiple employer pension plans. SERS provides retirement and disability benefits, annual cost-of-living adjustments, and death benefits to plan members and beneficiaries. Authority to establish and amend benefits is provided by Chapter 3309 of the Ohio Revised Code. SERS issues a publicly available, stand-alone financial report that includes financial statements and required supplementary information. That report can be obtained on SERS' website at www.ohsers.org under Employers/Audit Resources.

NOTES TO THE BASIC FINANCIAL STATEMENTS FOR THE YEAR ENDED JUNE 30, 2013 (Continued)

8. DEFINED BENEFIT PENSION PLANS (Continued)

A. School Employees Retirement System (Continued)

<u>Funding Policy</u> - Plan members are required to contribute 10 percent of their annual covered salary and the WHLS is required to contribute 14 percent of annual covered payroll. The contribution requirements of plan members and employers are established and may be amended by the SERS' Retirement Board up to a statutory maximum amount by the SERS' Retirement Board. The Retirement Board acting with the advice of the actuary, allocates the employer contribution rate among four of the funds (Pension Trust Fund, Death Benefit Fund, Medicare B and Health Care Fund) of the System. For the fiscal year ending June 30, 2013, the allocation to pension and death benefits is 13.10 percent. The remaining .90 percent of the 14 percent employer contribution rate is allocated to the Health Care and Medicare B Funds. The School's required contributions for pension obligations to SERS for the fiscal years ended June 30, 2013, 2012 and 2011 were \$10,918, \$8,665, and \$9,659 respectively, which equaled the required contributions each year.

B. State Teachers Retirement System

<u>Plan Description</u> – WHLS, on behalf of the School, contributes to the State Teachers Retirement System of Ohio (STRS Ohio), which is a cost-sharing, multiple-employer public employee retirement system. STRS Ohio provides retirement and disability benefits to members and death and survivor benefits to beneficiaries. STRS Ohio issues a stand-alone financial report, which may be obtained by writing to STRS Ohio, 275 East Broad Street, Columbus, Ohio 43215-3771, by calling (888) 227-7877, or by visiting the STRS Ohio website at www.strsoh.org.

New members have a choice of three retirement plans, a Defined Benefit (DB) Plan, a Defined Contribution (DC) Plan, and a Combined Plan. The DB plan offers an annual retirement allowance based on final average salary times a percentage that varies based on years of service, or an allowance based on member's lifetime contributions and earned interest matched by STRS Ohio funds divided by an actuarially determined annuity factor. The DC Plan allows members to place all their member contributions and employer contributions equal to 10.5 percent of earned compensation into an investment account. Investment decisions are made by the member. A member is eligible to receive a retirement benefit at age 50 and termination of employment. The member may elect to receive a lifetime monthly annuity or a lump sum withdrawal. The Combined Plan offers features of both the DB Plan and the DC Plan.

In the Combined Plan, member contributions are invested by the member, and employer contributions are used to fund the defined benefit payment at a reduced level from the regular DB Plan. The DB portion of the Combined Plan payment is payable to a member on or after age 60; the DC portion of the account may be taken as a lump sum or converted to a lifetime monthly annuity at age 50. Benefits are established by Chapter 3307 of the Ohio Revised Code.

A DB or Combined Plan member with five or more years credited service who becomes disabled may qualify for a disability benefit. Eligible spouses and dependents of these active members who die before retirement may qualify for survivor benefits. Members in the DC Plan who become disabled are entitled only to their account balance. If a member dies before

NOTES TO THE BASIC FINANCIAL STATEMENTS FOR THE YEAR ENDED JUNE 30, 2013 (Continued)

8. DEFINED BENEFIT PENSION PLANS (Continued)

B. State Teachers Retirement System (Continued)

retirement benefits begin, the member's designated beneficiary is entitled to receive the member's account balance.

<u>Funding Policy</u> - For the fiscal year ended June 30, 2013, plan members were required to contribute 10 percent of their annual covered salaries. The School was required to contribute 14 percent; 13 percent was the portion used to fund pension obligations. For fiscal year 2013, the portion used to fund pension obligations was also 13 percent. Contribution rates are established by the State Teachers Retirement Board, upon recommendations of its consulting actuary, not to exceed statutory maximum rates of 10 percent for members and 14 percent for employers. Chapter 3307 of the Ohio Revised Code provides statutory authority for member and employer contributions.

The School's required contribution for pension obligations to STRS for the fiscal years ended June 30, 2013, 2012 and 2011 were \$46,349, \$46,619, and \$64,706, respectively, of which 100% has been contributed. The above is the latest information available.

C. Social Security System

Effective July 1, 1991, all employees not otherwise covered by the School Employees Retirement System or the State Teachers Retirement System of Ohio have an option to choose Social Security or the School Retirement System. As of June 30, 2013, there were no members that elected Social Security. The contribution rate is 6.2 percent of wages.

9. POSTEMPLOYMENT BENEFITS

A. School Employee Retirement Systems

In addition to a cost-sharing multiple-employer defined pension plan the School Employees Retirement System of Ohio (SERS) administers two post employment benefit plans.

Medicare Part B

Medicare B plan reimburse Medicare B premiums paid by eligible retirees and beneficiaries as set forth in Ohio Revised Code (ORC) 3309.69. Qualified benefits recipients who pay Medicare Part B premiums may apply for and receive a monthly reimbursement from SERS.

NOTES TO THE BASIC FINANCIAL STATEMENTS FOR THE YEAR ENDED JUNE 30, 2013 (Continued)

9. **POSTEMPLOYMENT BENEFITS (Continued)**

A. School Employee Retirement Systems (Continued)

The reimbursement amount is limited by statute to the lesser of the January 1, 1999 Medicare Part premium or the current premium. The Medicare Part B premium for calendar year 2013 was \$104.90 for most participants, but could be as high as \$335.70 per month depending on their income. SERS' reimbursement for retirees was \$45.50.

The Retirement Board, acting with the advice of the actuary, allocates a portion of the current employer contribution rate to the Medicare B Fund, For fiscal 2013, the actuarial required allocation is .74 percent. The Schools' contributions for the years ended June 30, 2013, 2012 and 2011 were \$619, \$512, and \$622, respectively, which equaled the required contributions each year.

Health Care Plan

ORC 3309.375 and 3309.69 permit SERS to offer health care benefits to eligible retirees and beneficiaries. SERS' Retirement Board reserves the right to change or discontinue any health plan or program. SERS offers several types of health plans from various vendors, including HMO's, PPO's, Medicare Advantage, and traditional indemnity plans. A prescription drug program is also available to those who elect health coverage. SERS employs two third-party administrators and a pharmacy benefit manager to manage the self-insurance and prescription drug plans, respectively.

The ORC provides the statutory authority to fund SERS' postemployment benefits through employer contributions.

The Health Care Fund was established under, and is administered in accordance with the Internal Revenue Code 105(e). Each year after the allocation for statutorily required benefits, the Retirement Board allocates the remainder of the employer 14 percent contribution to the Health Care Fund. For the year ended June 30, 2013, the health care allocation is .16%. An additional health care surcharge on employers is collected for employees earning less than the actuarially determined minimum compensation amount, pro-rated according to service credit earned.

Statutes provides that no employer shall pay a health care surcharge greater than 2 percent of that employer's SERS-covered payroll; nor may SERS collect in aggregate more than 1.5 percent of the total statewide SERS-covered payroll for the health care surcharge. For the fiscal year June 30, 2013, the minimum compensation level was established at \$20,525. The surcharge added to the unallocated portion of the 14 percent employer contribution rate is the total amount assigned to the Health Care Fund. The Schools' contributions assigned to health care for the years ended June 30, 2013, 2012 and 2011 were \$1,438, \$2,001, and \$2,588, respectively.

The SERS Retirement Board establishes the rules for the premiums paid by the retirees for health care coverage for themselves and their dependents or their surviving beneficiaries. Premiums vary depending on the plan selected, qualified years, Medicare eligibility, and retirement status.

NOTES TO THE BASIC FINANCIAL STATEMENTS FOR THE YEAR ENDED JUNE 30, 2013 (Continued)

9. POSTEMPLOYMENT BENEFITS (Continued)

The financial reports of SERS' Health Care and Medicare B plans are included in its *Comprehensive Annual Financial Report*. The report can be obtained on SERS' website at www.ohsers.org under **Employers/Audit Resources**.

B. State Teachers Retirement System

<u>Plan Description</u> – WHLS, on behalf of the School contributes to the cost sharing multiple employer defined benefit Health Plan administered by the State Teachers Retirement System of Ohio (STRS Ohio) for eligible retirees who participated in the defined benefit or combined pension plans offered by STRS Ohio. Benefits include hospitalization, physicians' fees, prescription drugs and reimbursement of monthly Medicare Part B premiums. The Plan is included in the report of STRS Ohio which may be obtained by visiting www.strsoh.org or by calling (888) 227-7877.

<u>Funding Policy</u> - Ohio law authorizes STRS Ohio to offer the Plan and gives the Retirement Board authority over how much, if any, of the health care costs will be absorbed by STRS Ohio. Active employee members do not contribute to the Plan. All benefit recipients pay a monthly premium. Under Ohio law, funding for post-employment health care may be deducted from employer contributions. For 2013, STRS Ohio allocated employer contributions equal to 1 percent of covered payroll to the Health Care Stabilization Fund. The School's contributions for health care for the fiscal years ended June 30, 2013, 2012, and 2011 were \$3,565, \$3,586, and \$4,977, respectively, all of which has been contributed for all fiscal years.

This is the latest information available.

10. CONTINGENCES

A. Grants

Amounts received from grantor agencies are subject to audit and adjustment by the grantor. Any disallowed costs may require refunding to the grantor. Amounts which may be disallowed, if any, are not presently determinable. However, in the opinion of the School, any such adjustments will not have a material adverse effect on the financial position of the School.

B. Full Time Equivalency

The Ohio Department of Education conducts reviews of enrollment and full-time equivalency (FTE) calculations made by the schools. These reviews are conducted to ensure the schools are reporting accurate student enrollment data to the State, upon which state foundation funding is calculated. The conclusions of this review could result in state funding being adjusted. Adjustments to the state funding received during fiscal year 2013 have not been calculated as of the audit date and will be included in the financial activity for fiscal year 2014.

11. FEDERAL TAX STATUS

The School was approved under § 501(c)(3) of the Internal Revenue Code as a tax exempt organization.

NOTES TO THE BASIC FINANCIAL STATEMENTS FOR THE YEAR ENDED JUNE 30, 2013 (Continued)

12. SPONSORSHIP FEES

The School contracted with Saint Aloysius Orphanage as its sponsor effective July 1, 2005. The School pays the Sponsor three percent of the State Aid. Total fees expense for fiscal year 2013 is \$34,538.

In June 2010, the School extended its contract with SAO through June 30, 2013. SAO will be paid Two Percent (2%) for the time period of July 1, 2010 through June 30, 2011, Two and a half Percent (2.5%) for the time period of July 1, 2011 through June 30, 2012 and Three Percent (3%) for the remainder of the contractual period of all funds received by the School from the State of Ohio. The school renewed its agreement with SAO in June 2013 for an additional two years ending in June 2015 at Three Percent (3%).

13. CHANGE IN ACCOUNTING PRINCIPLES

For 2013, the school has implemented GASB Statement No. 63, "Financial Reporting of Deferred Outflows of Resources, Deferred Inflows of Resources, and Net Position". GASB Statement No. 63 provides financial and reporting guidance for deferred outflows of resources and deferred inflows of resources which are financial statement elements that are distinct from assets and liabilities. GASB Statement No. 63 standardizes the presentation of deferred outflows or resources and deferred inflows of resources and their effects on a government's net position. The implementation of GASB Statement No. 63 has changed the presentation of the school's financial statements to incorporate the concepts of net position, deferred outflows of resources and deferred inflows of resources.

14. SUBSEQUENT EVENTS

During fiscal year 2013, the school decided not to renew its management agreement with WHLS of Ohio LLC. The Board interviewed several management groups and decided to enter into a three year agreement with Cambridge Education Partners effective July 1, 2013. The structure of the agreement is for a management fee of 18% plus the Board is to reimburse Cambridge for its actual staffing costs. All other expenses are to be paid by the school.



Statistical Section



STATISTICAL SECTION

This part of the **Cliff Park High School's** comprehensive annual financial report presents detailed information as a context for understanding what the information in the financial statements and note disclosures says about the School's overall financial health. This school has presented ten years of statistical data due to the fact that the school began operations in 2002.

Contents

Financial Trends

This schedule contains trend information to help the reader understand how the School's overall expenses by class compared with the expenditure per pupil have changed over time.

- Operating Expenses by Category
- State Basic Aid Per Pupil Funding

Revenue Capacity

This schedule contains information to help the reader assess the affordability of the School's most significant revenue sources the state aid and grants.

Operating and Non-Operating Revenues

Enrollment Trends

This schedule contains information to help the reader understand the changes in enrollment over time.

Full-Time Equivalent (FTE) Enrollment

Revenue by Grants Sources

This schedule contains information to help the reader understand the changes in revenues by grant source.

Grant Revenues by Source

Net Position Trends

This schedule offers information to help the reader understand the funds invested in capital assets versus the unrestricted funds remaining for future expenditures.

Net Position

Demographic and Economic Information

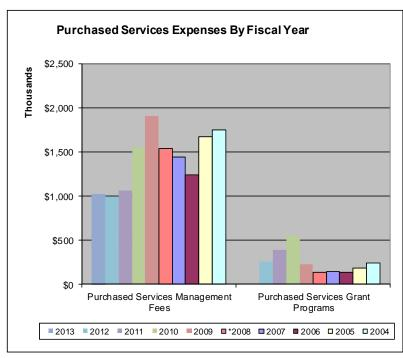
These schedules offer demographic and economic indicators to help the reader understand the environment within which the School's financial activities take place.

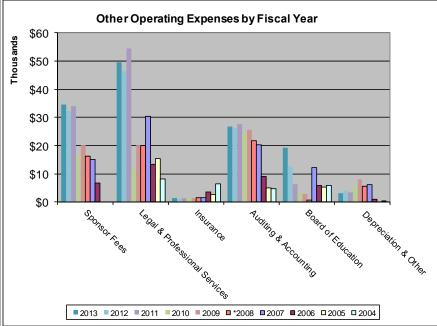
- Student Population by Resident District
- Miscellaneous Statistics
- Principal Employers

Sources: Unless otherwise noted, the information in these schedules is derived from the comprehensive annual financial reports for the relevant year. The School implemented GASB Statement 34 for the year ended June 30, 2004.

Cliff Park High School Operating Expenses by Category Last Ten Fiscal Years

Year	Purchased Services Management Fees	Purchased Services Grant Programs	Sponsor Fees	Legal & Professional Services	Insurance	Auditing & Accounting	Board of Education	Depreciation & Other	Total	Enrollment	Per Pupil Expenditure
2013	\$1,024,017	\$169,050	\$34,538	\$49,674	\$ 1,453	\$ 26,676	\$ 19,269	\$ 3,048	\$ 1,327,725	135	\$ 9,835
2012	\$ 994,201	\$259,263	\$32,226	\$46,408	\$ 1,096	\$ 26,207	\$ 12,590	\$ 4,061	\$ 1,376,052	135	\$ 10,193
2011	\$1,069,126	\$395,053	\$33,973	\$54,447	\$ 1,309	\$ 27,581	\$ 6,356	\$ 3,380	\$ 1,591,225	155	\$ 10,266
2010	\$1,549,752	\$552,333	\$16,339	\$11,857	\$ 1,292	\$ 24,255	\$ 3,554	\$ 5,822	\$ 2,165,204	213	\$ 10,165
2009	\$1,908,826	\$229,135	\$20,061	\$20,266	\$ 1,462	\$ 25,525	\$ 2,849	\$ 8,147	\$ 2,216,271	247	\$ 8,973
*2008	\$1,537,030	\$140,175	\$16,179	\$19,992	\$ 1,390	\$ 21,602	\$ 576	\$ 5,649	\$ 1,742,593	208	\$ 8,378
2007	\$1,444,035	\$146,620	\$15,143	\$30,263	\$ 1,390	\$ 20,182	\$ 12,181	\$ 6,061	\$ 1,675,875	205	\$ 8,175
2006	\$1,242,791	\$135,221	\$ 6,799	\$13,271	\$ 3,503	\$ 9,177	\$ 5,882	\$ 939	\$ 1,417,583	177	\$ 8,009
2005	\$1,669,889	\$184,760	\$ -	\$15,460	\$ 2,552	\$ 5,111	\$ 5,296	\$ -	\$ 1,883,068	233	\$ 8,082
2004	\$1,753,669	\$241,809	\$ -	\$ 8,168	\$ 6,452	\$ 4,651	\$ 5,937	\$ 258	\$ 2,020,944	279	\$ 7,244





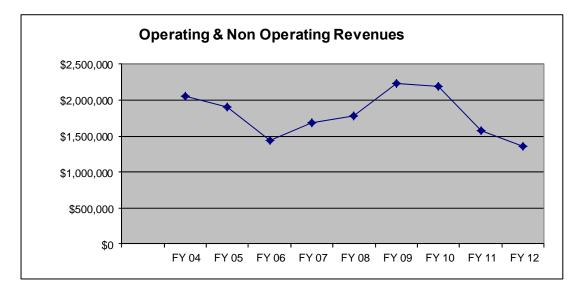
Note 1: On June 20, 2002, the school amended its management agreement with WHLS so that all facility costs would be paid by the management company in exchange for a higher management fee. The costs are reflected in 2002 "Depreciation & Other".

Note 2: The School began enrolling students in FY

Note 3: Restatement in FY 08 due to prior period adjustment for grant expenditures.

Cliff Park High School Operating and Non-Operating Revenues Last Ten Fiscal Years

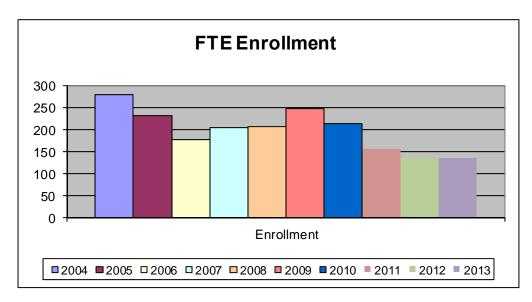
Year	State and Casino Aid	Grants	Other	Total
2013	\$1,106,381	\$169,050	\$ 267	\$1,275,698
2012	\$1,072,711	\$290,616	\$ 466	\$1,363,793
2011	\$1,142,368	\$430,495	\$ 735	\$1,573,598
2010	\$1,633,864	\$552,333	\$1,753	\$2,187,950
2009	\$2,006,132	\$229,135	\$3,026	\$2,238,293
2008	\$1,617,926	\$150,517	\$7,447	\$1,775,890
2007	\$1,520,038	\$161,140	\$8,168	\$1,689,346
2006	\$1,297,914	\$135,222	\$4,711	\$1,437,847
2005	\$1,721,534	\$184,760	\$2,313	\$1,908,607
2004	\$1,807,527	\$241,808	\$1,065	\$2,050,400



Note: The School began enrolling students in FY 02.

Cliff Park High School Full-Time Equivalent (FTE) Enrollment Last Ten Fiscal Years

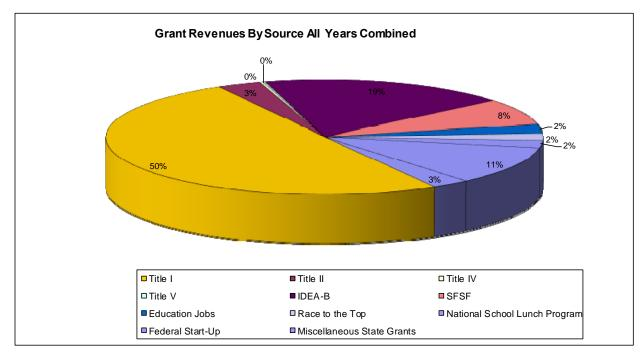
Year	Enrollment
2013	135
2012	135
2011	155
2010	213
2009	247
2008	208
2007	205
2006	177
2005	233
2004	279



Note: The School began enrolling students in FY 02.

Cliff Park High School Grant Revenues by Source Last Ten Fiscal Years

Year	Title I	Title II	Title IV	Title V	IDEA-B	State Stabilization	Education Jobs	Race to the Top	School Lunch Program	Federal Start-Up	Miscellaneous State Grants	Total
2013	\$ 75,422	\$ 100	\$ -	\$ -	\$ 53,229	\$ -	\$ -	\$17,595	\$21,918	\$ -	\$ 786	\$169,050
2012	\$133,954	\$ 4,957	\$ -	\$ -	\$ 56,488	\$ -	\$31,353	\$32,208	\$31,438	\$ -	\$ 218	\$290,616
2011	\$170,283	\$14,086	\$ -	\$ -	\$100,258	\$ 97,053	\$35,442	\$ 3,483	\$ 4,891	\$ -	\$ 5,000	\$430,495
2010	\$369,054	\$ 7,411	\$ 740	\$ -	\$ 59,848	\$ 110,281	\$ -	\$ -	\$ -	\$ -	\$ 5,000	\$552,333
2009	\$163,251	\$10,786	\$1,102	\$ 112	\$ 46,994	\$ -	\$ -	\$ -	\$ -	\$ -	\$ 6,890	\$229,135
2008	\$ 82,905	\$ 8,152	\$1,198	\$ 348	\$ 49,424	\$ -	\$ -	\$ -	\$ -	\$ -	\$ 8,490	\$150,517
2007	\$112,981	\$ 7,098	\$ 826	\$ 225	\$ 28,225	\$ -	\$ -	\$ -	\$ -	\$ -	\$11,785	\$161,140
2006	\$ 85,044	\$ 2,434	\$1,567	\$ 550	\$ 38,151	\$ -	\$ -	\$ -	\$ -	\$ -	\$ 7,475	\$135,221
2005	\$107,128	\$ 7,866	\$1,443	\$1,030	\$ 55,389	\$ -	\$ -	\$ -	\$ -	\$ -	\$11,904	\$184,760
2004	\$ 47,155	\$11,526	\$ -	\$ 806	\$ 20,382	\$ -	\$ -	\$ -	\$ -	\$150,000	\$11,939	\$241,808



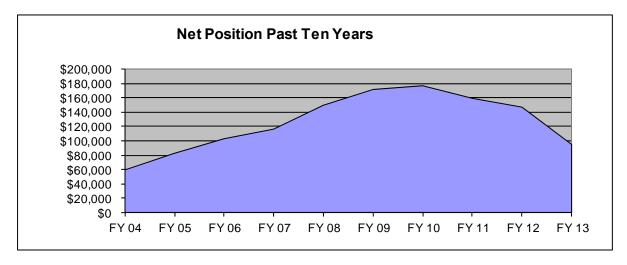
Note 1: The School began enrolling students in FY 02.

Source: School Financial Records

National

Cliff Park High School Net Position Last Ten Fiscal Years

Year	C	ested in apital ssets	Res	stricted	Unr	estricted	Total	Change in Net Position
2013	\$	-	\$	-	\$	95,037	\$ 95,037	\$ (52,027)
2012	\$	-	\$	15,414	\$	131,650	\$ 147,064	\$ (12,259)
2011	\$	-	\$	6,979	\$	152,344	\$ 159,323	\$ (17,627)
2010	\$	-	\$	-	\$	-	\$ 176,950	\$ 5,246
2009	\$	424	\$	-	\$	171,280	\$ 171,704	\$ 22,022
*2008	\$	5,264	\$	-	\$	144,418	\$ 149,682	\$ 33,297
2007	\$	10,104	\$	-	\$	106,281	\$ 116,385	\$ 13,471
2006	\$	-	\$	-	\$	102,914	\$ 102,914	\$ 20,264
2005	\$	-	\$	-	\$	82,650	\$ 82,650	\$ 23,339
2004	\$	-	\$	-	\$	59,311	\$ 59,311	\$ 59,311

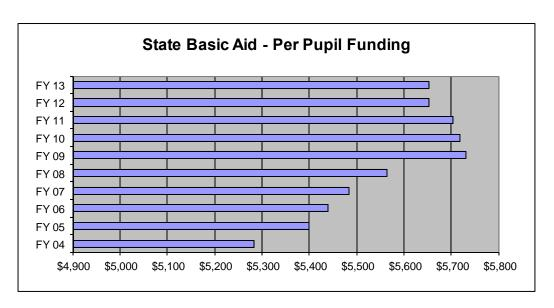


Note 1: The School began enrolling students in FY 02.

Note 2: A prior period adjustment of \$10,342 was recorded in FY 08

Cliff Park High School State Basic Aid – Per Pupil Funding Amount Last Ten Fiscal Years

Year	Per Pupil Funding	Cost of Doing Business	Total Per Pupil
2013	\$ 5,653	-	\$ 5,653
2012	\$ 5,653	-	\$ 5,653
2011	\$ 5,703	-	\$ 5,703
2010	\$ 5,718	-	\$ 5,718
2009	\$ 5,732	-	\$ 5,732
2008	\$ 5,565	-	\$ 5,565
2007	\$ 5,403	1.0148	\$ 5,483
2006	\$ 5,283	1.0298	\$ 5,440
2005	\$ 5,169	1.0447	\$ 5,400
2004	\$ 5,058	1.0447	\$ 5,284



Note 1: In addition to the above, the School also receives other sources of State Aid including (but not limited to) Career Based Intervention Funding, Disadvantaged Pupil Impact Aid, Parity Aid, and Special Education funding. The revenues have collectively been identified on the Statement of Revenues, Expenses, and Changes in Net Assets as "State Aid".

The Cost of Doing Business Factors are determined by the State of Ohio and vary by region.

Note 2: The School began enrolling students in FY 02.

Note 3: The Ohio Department of Education eliminated the cost of doing business factor in fiscal year 2008.

Source: Ohio Department of Education

Cliff Park High School Student Population by Resident District 2013 Fiscal Year

Resident	
District	%
Clark-Shawnee	2.66%
Greenon	2.21%
Northeastern	2.79%
Springfield	84.67%
Urbana	5.83%
All Other Districts	1.85%

Note 1: The School has open enrollment and draws its population from a large surrounding area. The traditional school district that the student resides in is referred to as the "Resident District".

Note 2: Districts representing less than 2 percent of the student population are combined under the heading "All Other Districts".

Source: Ohio Department of Education

Cliff Park High School Miscellaneous Statistics

School Address: 821 N. Limestone St. Springfield Ohio 45503 **Square Footage:** 12,900 sq. ft. **Date of Incorporation:** 10/23/2000 **Instructional Staff:** 7 Note: All Staff are employees of WHLS of Ohio, LLC. See Note 6 in Notes to the Basic Financial Statements. **Total FY 13 Staff:** 11 **Instructional Staff/ Student Ratio:** 19:1 **Number of Graduates** since inception: 432 **Percent of Low Income Students:** 86.7%

Source: School Records

Cliff Park High School Principal Employers

Principal Employers
Current Year and Nine Years Ago

	Current fear and Nine fears Ago									
	2	012		2007*						
Employer	Number of Employees	Rank	% of Total Employment	Number of Employees	Rank	% of Total Employment				
Peace Health Southwest Medical Center	3,676	1	2.87%							
Vancouver Public Schools	3,200	2	2.50%							
Evergreen Public Schools	3,101	3	2.42%							
Clark County	1,555	4	1.21%							
Fred Meyer stores	1,540	5	1.20%							
Battle Ground Public Schools	1,352	6	1.06%							
Bonneville Power Administration	1,175	7	0.92%							
Safeway	1,041	8	0.81%							
WaferTech	1,000	9	0.78%							
City of Vancouver	980	10	0.77%							
Assurant Specialty Property				1,557	1	2.34%				
Clark County				1,410	2	2.12%				
Speedway SuperAmerica				725	3	1.09%				
Springfield City Schools				984	4	1.48%				
Springfield Medical Regional Center				3,000	5	4.50%				
City of Springfield				787	6	1.18%				
Dole Fresh Vegetables				789	7	1.18%				
International Truck and Engine/ Navistar Internati	onal			1,200	8	1.80%				
Kroger Co.				573	9	0.86%				
Wal-mart Stores				571	10	0.86%				
Total Employees	18,620	-	14.55%	11,596		17.41%				

^{*}note: Information Prior to 2007 is not available per agreement with the chamber of Commerce.



CLIFF PARK HIGH SCHOOL

CLARK COUNTY

CLERK'S CERTIFICATION

This is a true and correct copy of the report which is required to be filed in the Office of the Auditor of State pursuant to Section 117.26, Revised Code, and which is filed in Columbus, Ohio.

CLERK OF THE BUREAU

Susan Babbitt

CERTIFIED FEBRUARY 6, 2014