# Comprehensive Annual Financial Report

For the Year Ended June 30, 2013



"I am a Winner"

The Academy for Urban Scholars
Columbus, Ohio



Board of Directors The Academy for Urban Scholars 1808 East Broad Street Columbus, OH 44205

We have reviewed the *Independent Auditor's Report* of The Academy for Urban Scholars, Franklin County, prepared by Rea & Associates, Inc., for the audit period July 1, 2012 through June 30, 2013. Based upon this review, we have accepted these reports in lieu of the audit required by Section 117.11, Revised Code. The Auditor of State did not audit the accompanying financial statements and, accordingly, we are unable to express, and do not express an opinion on them.

Our review was made in reference to the applicable sections of legislative criteria, as reflected by the Ohio Constitution, and the Revised Code, policies, procedures and guidelines of the Auditor of State, regulations and grant requirements. The Academy for Urban Scholars is responsible for compliance with these laws and regulations.

Dave Yost Auditor of State

March 26, 2014




# COMPREHENSIVE ANNUAL FINANCIAL REPORT FOR THE YEAR ENDED JUNE 30, 2013

#### **TABLE OF CONTENTS**

Ittle	age
INTRODUCTORY SECTION	
Letter of Transmittal	i
Board of Directors	.iv
Government Finance Officers Association Certificate	v
Organizational Chart	V
FINANCIAL SECTION	
Independent Auditor's Report	1
Management's Discussion and Analysis	3
Basic Financial Statements:	
Statement of Net Position	7
Statement of Revenues, Expenses, and Changes in Net Position	8
Statement of Cash Flows	9
Notes to the Basic Financial Statements	.11
STATISTICAL TABLES	
Operating Expenses by Category – Last Two Fiscal Years	.23
Operating and Non-Operating Revenues - Last Two Fiscal Years	.24
Full Time Equivalent (FTE) Enrollment - Last Two Fiscal Years	. 25
Grant Revenues by Source - Last Two Fiscal Years	. 26
Net Position - Last Two Fiscal Years	. 27
State Basic Aid - Per Pupil Funding Amount - Last Two Fiscal Years	. 28
Student Population by Resident District - 2013 Fiscal Year	.29
Miscellaneous Statistics.	30

Introductory Section





December 31st, 2013

The Academy for Urban Scholars Members of the Board of Directors

We are pleased to present the Comprehensive Annual Financial Report (CAFR) of the Academy for Urban Scholars (the School) for the fiscal year ended June 30, 2013. The CAFR is designed to assist and guide the reader in understanding its contents. The report consists of three major sections:

<u>Introductory Section</u> The Introductory Section includes the Transmittal Letter, a list of our Board members and organizational chart.

<u>Financial Section</u> The Financial Section consists of the Independent Auditor's Report, Management's Discussion and Analysis, and the Basic Financial Statements as well as the Notes to the Basic Financial Statements that provide an overview of the School's financial position and operating results.

<u>Statistical Section</u> The Statistical Section includes selected financial and demographic information about the School on a multi-year basis.

The School's management is responsible for the reliability of the data presented and the completeness of the presentation, including all disclosures. To the best of our knowledge, the enclosed data is accurate in all material respects and is reported in a manner designed to present fairly the financial position and results of operations of the School. All disclosures necessary to enable the reader to gain an understanding of the School's financial activities have been included.

Further, the School has established a comprehensive framework of internal controls that is designed to compile sufficient reliable information for the preparation of its financial statements in accordance with generally accepted accounting principles (GAAP). Because the cost of internal controls should not outweigh their benefits, the School's comprehensive framework of internal controls has been designed to provide reasonable rather than absolute assurance that the financial statements will be free from material misstatements.

Ohio law requires independent audits be performed on all financial operations of the School either by the Auditor of State or an independent public accounting firm in accordance with generally accepted accounting principles (GAAP) and generally accepted auditing standards (GAAS). Rea & Associate's Inc. rendered an opinion on the School's financial statements as of June 30, 2013 and the Independent Auditor's Report on the Basic Financial Statements is included in the Financial Section herein.

As required by GASB Statement No. 34, "Basic Financial Statements and Management's Discussion and Analysis for State and Local Governments", management is also responsible for preparing a discussion and analysis of the School. This Letter of Transmittal is designed to complement the Management's Discussion and Analysis and should be read in conjunction with it. This discussion follows the Independent Auditor's Report and provides an assessment of the School's finances for fiscal year 2013 and the outlook for the future.

The Academy for Urban Scholars Letter of Transmittal Page 2

#### Profile of the Government

Ohio charter schools began operating after the passage of a 1997 State law. Charter schools, commonly referred to as "community schools" in Ohio, and are public, non-profit, non-sectarian schools established to operate independently of any School District. These schools also are exempt from many of the education laws of the State allowing them to bring innovation and efficiency to the traditional education model. More importantly, the passage of this law made the concept of school choice a reality in Ohio. As required by law, each of these community schools must have a sponsor. Effective July 1, 2011, the School entered into a contract with a sponsor, Buckeye Community Hope Foundation (BCHF). BCHF provides oversight and advisory services to 40 community schools throughout the State.

The Academy for Urban Scholars was created to offer students 16-22, a fresh opportunity to return to the academic arena with a network of support designed to foster their academic achievement, mentor them in the acquisition of marketable 21<sup>st</sup> century skills, and nurture their overall development and social-emotional maturity. Students will achieve remarkable results through researched based curricula and instructional techniques, and a structure of self discipline and respect.

The School, which first opened its doors in July 2011 is located in the City of Columbus, Ohio and is run by a five member Board of Directors. The School is in its second year of operations and looks to consistent enrollment as a measure of its success. The School has contracted with the National Center for Urban Scholars (NCUS) to aid the School in the areas of fundraising and building community partnerships. The National Center for Urban Scholars founded the school with a philosophy to first meet the educational needs of each student and to ensure they receive a quality education. We believe all students should always be challenged to learn. Our educational philosophy can be designed and built based upon all students having the ability to learn. "It's not too late to graduate!"

#### **Economic Issues**

Since the enactment of community school legislation, the School has been funded solely on the per pupil funding set forth by State of Ohio (see Statistical Section for historical funding levels). The school has seen an increase in the base level per pupil funding amount. However, this amount is still less than the amount that traditional school districts in the State receive per pupil, primarily because community schools are not authorized by statute to levy taxes in the communities that they operate in. By comparison, the Columbus City School District receives over \$15,000 in average per pupil funding (as reported by the district for fiscal year 2012) from all sources whereas the School (which is also located in the City of Columbus) receives only \$8,533 from all sources.

As discussed later, the School was funded on 219 full-time equivalent students for fiscal year 2013. As of the date of this letter, it is expected that the School will maintain that enrollment with the possibility of a slight decline consistent with declines seen in other schools throughout the State. Obviously, any decline in enrollment would have a direct corresponding impact to current year revenues.

#### Awards and Acknowledgements

The Certificate of Achievement is a prestigious national award, recognizing conformance with the highest standards for preparation of state and local government financial reports. The School was awarded its first award from the Government Finance Officer's Association of the United States of America and Canada (GFOA).

In order to be awarded a Certificate of Achievement, a government unit must publish an easily readable and effectively organized CAFR, whose contents conform to program standards. The CAFR must satisfy both generally accepted accounting principles and applicable legal requirements. A Certificate of Achievement is valid for a period of one year only. We believe our current report, which is included herein, will conform to the high standards required by the Certificate of Achievement program.

The Comprehensive Annual Financial Report was prepared by the fiscal management team for the School. Their commitment to this process has helped to make this report possible. We would also like to thank Ms. Broadnax and other members of the Board of Directors and Finance Committee for their support in this endeavor. It is truly appreciated.

The Academy for Urban Scholars Letter of Transmittal Page 3

Finally, we would like to thank our School community for entrusting us with the education of your children. You are the reason we are here. We are committed to bettering our students, their parents, and the communities we serve by providing the very best alternative in public education.

Sincerely,

Brian G. Adams MBA, CMA, CFM, CGFM

Fiscal Officer/Internal Auditor The Academy for Urban Scholars

Tonya Broadnax

President, Board of Directors

The Academy for Urban Scholars

#### The Academy for Urban Scholars Board of Directors June 30, 2013

Tonya Broadnax Margaret Hightower Pamela Shields Crystal Sessley Reuel Barksdale

Board President Board Member Board Member Board Member Board Member



Government Finance Officers Association

Certificate of Achievement for Excellence in Financial Reporting

Presented to

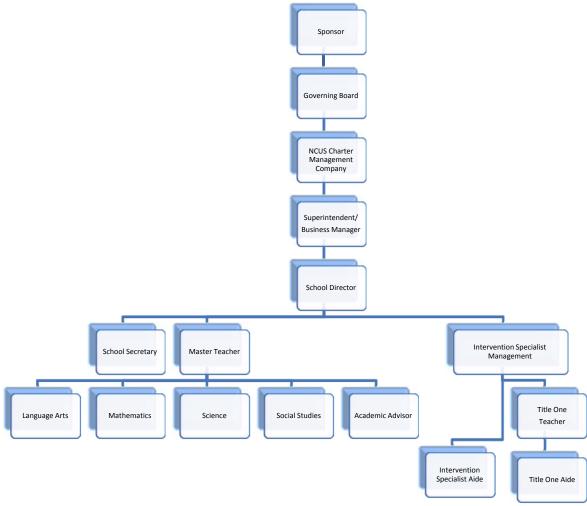
# Academy for Urban Solutions Ohio

For its Comprehensive Annual Financial Report for the Fiscal Year Ended


June 30, 2012

Executive Director/CEO





# **Financial Section**





December 31, 2013

To the Board of Directors The Academy for Urban Scholars Franklin County, Ohio 1808 East Broad Street Columbus, OH 44205

#### INDEPENDENT AUDITOR'S REPORT

#### **Report on the Financial Statements**

We have audited the accompanying financial statements of the business-type activities of the Academy for Urban Scholars, Franklin County, Ohio (the "School") as of and for the year ended June 30, 2013, and the related notes to the financial statements, which collectively comprise the School's basic financial statements as listed in the table of contents.

#### Management's Responsibility for the Financial Statements

Management is responsible for the preparation and fair presentation of these financial statements in accordance with accounting principles generally accepted in the United States of America; this includes the design, implementation, and maintenance of internal control relevant to the preparation and fair presentation of financial statements that are free from material misstatement, whether due to fraud or error.

#### Auditor's Responsibility

Our responsibility is to express an opinion on these financial statements based on our audit. We conducted our audit in accordance with auditing standards generally accepted in the United States of America and the standards applicable to financial audits contained in *Government Auditing Standards*, issued by the Comptroller General of the United States. Those standards require that we plan and perform the audit to obtain reasonable assurance about whether the financial statements are free from material misstatement.

An audit involves performing procedures to obtain audit evidence about the amounts and disclosures in the financial statements. The procedures selected depend on the auditor's judgment, including the assessment of the risks of material misstatement of the financial statements, whether due to fraud or error. In making those risk assessments, the auditor considers internal control relevant to the School's preparation and fair presentation of the financial statements in order to design audit procedures that are appropriate in the circumstances, but not for the purpose of expressing an opinion on the effectiveness of the School's internal control. Accordingly, we express no such opinion. An audit also includes evaluating the appropriateness of accounting policies used and the reasonableness of significant accounting estimates made by management, as well as evaluating the overall presentation of the financial statements.

We believe that the audit evidence we have obtained is sufficient and appropriate to provide a basis for our audit opinion.

The Academy for Urban Scholars Independent Auditor's Report Page 2

#### **Opinion**

In our opinion, the financial statements referred to above present fairly, in all material respects, the respective financial position of the business-type activities of the School, as of June 30, 2013, and the respective changes in financial position and cash flows thereof for the year then ended in accordance with accounting principles generally accepted in the United States of America.

#### Other Matters

#### Required Supplementary Information

Accounting principles generally accepted in the United States of America require that the management's discussion and analysis on pages 3-6 be presented to supplement the basic financial statements. Such information, although not a part of the basic financial statements, is required by the Governmental Accounting Standards Board who considers it to be an essential part of financial reporting for placing the basic financial statements in an appropriate operational, economic, or historical context. We have applied certain limited procedures to the required supplementary information in accordance with auditing standards generally accepted in the United States of America, which consisted of inquiries of management about the methods of preparing the information and comparing the information for consistency with management's responses to our inquiries, the basic financial statements, and other knowledge we obtained during our audit of the basic financial statements. We do not express an opinion or provide any assurance on the information because the limited procedures do not provide us with sufficient evidence to express an opinion or provide any assurance.

#### Other Information

Our audit was conducted for the purpose of forming an opinion on the financial statements that collectively comprise the School's basic financial statements. The introductory section and statistical section are presented for purposes of additional analysis and are not a required part of the basic financial statements.

The introductory and statistical sections have not been subjected to the auditing procedures applied in the audit of the basic financial statements, and accordingly, we do not express an opinion or provide any assurance on it.

#### Other Reporting Required by Government Auditing Standards

In accordance with *Government Auditing Standards*, we have also issued our report dated December 31, 2013 on our consideration of the School's internal control over financial reporting and on our tests of its compliance with certain provisions of laws, regulations, contracts, and grant agreements and other matters. The purpose of that report is to describe the scope of our testing of internal control over financial reporting and compliance and the results of that testing, and not to provide an opinion on internal control over financial reporting or on compliance. That report is an integral part of an audit performed in accordance with *Government Auditing Standards* in considering the School's internal control over financial reporting and compliance.

Kea Housciete, Inc.

Medina, Ohio

#### MANAGEMENT'S DISCUSSION AND ANALYSIS FOR THE YEAR ENDED JUNE 30, 2013

The discussion and analysis of the Academy for Urban Scholars (the School) financial performance provides an overall review of the School's financial activities for the fiscal year ended June 30, 2013. The intent of this discussion and analysis is to look at the School's financial performance as a whole; readers should also review the transmittal letter, the basic financial statements and the notes to the basic financial statements to enhance their understanding of the School's financial performance.

The Management's Discussion and Analysis (MD&A) is an element of the reporting model adopted by the Governmental Accounting Standards Board (GASB) in their Statement No. 34 *Basic Financial Statements and Management's Discussion and Analysis for State and Local Governments* issued June 1999. Certain comparative information between the current year and the prior year is required to be presented in the MD&A.

#### **Financial Highlights**

- In total, net position increased \$144,797, which represents a 96.2 percent increase from 2012. The increase is the result of increased enrollment in 2013.
- Total assets increased \$166,479, which represents an 83.2 percent increase from 2012. This was primarily due to an increase in noncurrent assets from the previous year.
- Liabilities increased \$21,682, which represents a 43.7 percent increase from 2012. The increase is primarily due to increases in accounts payable from the prior year.

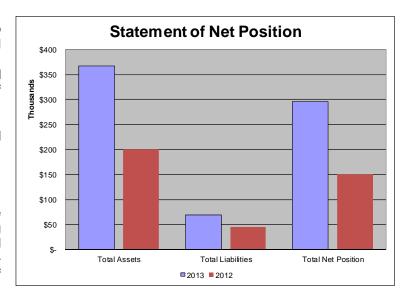
#### **Using this Financial Report**

This report consists of three parts, the MD&A, the basic financial statements, and notes to those statements. The basic financial statements include a Statement of Net Position, a Statement of Revenues, Expenses and Changes in Net Position, and a Statement of Cash Flows.

The School uses enterprise presentation for all of its activities.

#### **Statement of Net Position**

The Statement of Net Position answers the question of how the School did financially during 2013. This statement includes all assets and liabilities, both financial and capital, and short-term and long-term using the accrual basis of accounting and economic resources focus,



which is similar to the accounting used by most private-sector companies. This basis of accounting takes into account all revenues and expenses during the year, regardless of when the cash is received or paid.

#### MANAGEMENT'S DISCUSSION AND ANALYSIS FOR THE YEAR ENDED JUNE 30, 2013

Table 1 provides a summary of the School's net position for fiscal years 2012 and 2013.

# (Table 1) Statement of Net Position

	2013	2012
Assets		
Current Assets	\$111,009	\$176,242
Noncurrent Assets	255,580	23,868
Total Assets	366,589	200,110
Liabilities		
Current Liabilities	69,245	45,248
Long-Term Liabilities	2,083	4,398
	71,328	49,646
Net Position		
Investment in Capital		
Assets	247,980	23,868
Unrestricted	47,281	126,596
Total Net Position	\$295,261	\$150,464

Total assets increased \$166,479, which represents an 83.2 percent increase from 2012. This was primarily due to an increase in noncurrent assets from the previous year. Liabilities increased \$21,682, which represents a 43.7 percent increase from 2012. The increase is primarily due to increases in accounts payable from the prior year.

#### Statement of Revenues, Expenses and Changes in Net Position

Table 2 shows the changes in net position for fiscal years 2013 and 2012, as well as a listing of revenues and expenses. Net position is important because it tells the reader that, for the school as a whole, the financial position of the school. The cause of this may be the result of many factors, some financial, some not. Non-financial factors include the current laws in Ohio restricting revenue growth, facility conditions, required educational programs and other factors.

#### MANAGEMENT'S DISCUSSION AND ANALYSIS FOR THE YEAR ENDED JUNE 30, 2013

(Table 2) Change in Net Position

	2013	2012
Operating Revenues		
State Aid	\$1,465,935	\$ 1,094,548
Casino Aid	4,352	-
Other Operating	32,419	9,753
Non-Operating Revenue		
Federal Grants	366,041	218,246
Contributions & Donations	-	810
Investment Income	19	40
Total Revenues	1,868,766	1,323,397
Operating Expenses		
Salaries	489,836	265,659
Fringe Benefits	133,524	62,517
Purchased Services	937,224	784,334
Materials and Supplies	97,906	32,706
Depreciation	29,635	3,421
Other	34,678	23,716
Non-Operating Expenses		
Interest and Fiscal Charges	1,166	580
Total Expenses	1,723,969	1,172,933
Total Expenses	1,123,909	1,172,933
Change in Nat Besition	Ф. 444.707	Ф 450.404
Change in Net Position	\$ 144,797	\$ 150,464

Operating revenues were \$1,502,706 which represents 80% of total revenue. Operating expenses were \$1,722,803 which represents 99% of total expenses. The schools' significant expense Purchased Services represents 67% of total expenses. Purchased services will be explained further in note 9.

#### **Budgeting Highlights**

Unlike other public schools located in the State of Ohio, community schools are not required to follow budgetary provisions set forth in Ohio Rev. Code Chapter 5705, unless specifically provided in the community school's contract with its Sponsor. The contract between the School and its Sponsor does prescribe a budgetary process. The School has developed a one year spending plan and a five-year projection that is reviewed by the Board of Directors. The five-year projections are also submitted to the Sponsor and the Ohio Department of Education.

#### MANAGEMENT'S DISCUSSION AND ANALYSIS FOR THE YEAR ENDED JUNE 30, 2013

#### **Capital Assets**

At the end of fiscal year 2013, the School had \$ 247,980, invested in capital assets, net of depreciation. The asset purchases were leasehold improvements, computers and equipment. For more information on capital assets, see Note 5 in the notes to the basic financial statements.

#### Debt

At June 30, 2013, the School had \$3,345 in capital lease payable which consisted of \$1,262 in current and \$2,083 in long term liabilities. The capital lease payable will be explained further in the note 10 to the basic financial statements.

#### **Current Financial Issues**

The Academy for Urban Scholars received revenue for 219 students in 2013 and continues to enroll students on a daily basis. State law governing community schools allows for the School to have open enrollment across traditional school district boundaries. The School receives its support almost entirely from State Aid. Per pupil revenue from State Aid for the School averaged \$ 6,714 in fiscal year 2013 with no increase in State Basic Aid planned in fiscal year 2014. The School receives additional revenues from grant subsidies.

On July 1, 2012, the School entered into an agreement with National Center for Urban Solutions, as its management company for the fiscal year to provide management services to the school. The school paid the Operator \$359,952 basis for the fiscal year.

On July 1, 2011, the School contracted with the Buckeye Community Hope Foundation (BCHF) as its sponsor. State law allows sponsors to assess the schools up to 3 percent of State revenues as an oversight fee. The school paid BCHF three percent of State Aid as its sponsorship fee in fiscal year 2013.

#### **Contacting the School's Financial Management**

This financial report is designed to provide our readers with a general overview of the School's finances and to show the School's accountability for the money it receives. If you have questions about this report or need additional information, contact Brian G. Adams, Fiscal Officer for the Academy for Urban Scholars, 65 E. Wilson Bridge Road, Worthington, OH 43085 or e-mail at <a href="mailto:badams@ocscltd.com">badams@ocscltd.com</a>.

# STATEMENT OF NET POSITION JUNE 30, 2013

#### **Assets**

Current Asset		
Cash and Cash Equivalents	\$	25,146
Accounts Receivable		13,650
Intergovernmental Receivable		33,013
Prepaids		32,400
Deposits		6,800
'		
Total Current Assets		111,009
Noncurrent Assets		
Leasehold Deposits		7,600
Depreciable Capital Assets, net		247,980
Total Noncurrent Assets		255,580
Total Assets		366,589
Liabilities		
Current Liabilities		
Accounts Payable		56,848
Notes Payable, due within one year		1,262
Intergovernmental Payable		11,135
morgovommornan ayabib		11,100
Total Current Liabilities		69,245
rotal outrent Elabilities		00,240
Long-Term Liabilities:		
Notes Payable, due in more than one year		2,083
Notes i ayable, due in more than one year		2,000
Total Long-Term Liabilities		2 002
Total Long-Term Liabilities		2,083
Total Liabilities		71 220
Total Liabilities		71,328
Net Position		
Investment in Capital Assets		247,980
Unrestricted		47,281
Officatiolea		+1,201
Total Net Position	\$	295,261
ו טומו ואפן די טוווטוו	Φ	230,201

See accompanying notes to the basic financial statements

#### STATEMENT OF REVENUES, EXPENSES AND CHANGES IN NET POSITION FOR THE FISCAL YEAR ENDED JUNE 30, 2013

Operating Revenues	
State Aid	\$1,465,935
Casino Aid	4,352
Other Operating	32,419
Total Operating Revenues	1,502,706
Operating Expenses	
Salaries	489,836
Fringe Benefits	133,524
Purchased Services	937,224
Materials and Supplies	97,906
Depreciation	29,635
Other	34,678
Total Operating Expenses	1,722,803
Operating Income	(220,097)
Non-Operating Revenues (Expenses)	
Grants	366,041
Interest and Fiscal Charges	(1,166)
Investment Income	19
Total Non-Operating Revenues (Expenses)	364,894
Change in Net Position	144,797
Net Position Beginning of Year	150,464
Net Position End of Year	\$ 295,261

#### STATEMENT OF CASH FLOWS FOR THE FISCAL YEAR ENDED JUNE 30, 2013

#### Increase (Decrease) in Cash and Cash Equivalents

Cash Flows from Operating Activities Cash Received from State of Ohio Cash Received from Other Operating Sources Cash Payments to Employees for Services Cash Payments for Employee Benefits Cash Payments to Suppliers for Goods and Services Other Cash Payments	\$1,503,848 32,419 (489,836) (133,524) (1,044,394) (34,678)
Net Cash Used for Operating Activities	(166,165)
Cash Flows from Noncapital Financing Activities Cash Received from Grants Cash Received from Interest on Investments	373,327 19
Net Cash Provided by Noncapital Financing Activities	373,346
Cash Flows from Capital and Related Financing Activities Cash Payments for Capital Assets Interest Paid-Capital Lease Payable Principal Payments-Capital Lease Payable	(254,234) (721) (1,052)
Net Cash Provided by (Used in) Capital Financing Activities	(256,007)
Cash Flows from Investing Activities Interest Income	40
Net Cash Provided by Investing Activities	40
Net Decrease in Cash and Cash Equivalents	(48,786)
Cash and Cash Equivalents Beginning of Year	73,932
Cash and Cash Equivalents End of Year	\$ 25,146

#### STATEMENT OF CASH FLOWS FOR THE FISCAL YEAR ENDED JUNE 30, 2013 (CONTINUED)


#### Reconciliation of Operating Gain (Loss) to Net Cash Provided by (Used in) Operating Activities

5 (220,09)	Operating Gain	(Loss)	\$	(220,097
------------	----------------	--------	----	----------

# ADJUSTMENTS TO RECONCILE OPERATING LOSS TO NET CASH USED FOR OPERATING ACTIVITIES

Depreciation	29,635
Changes in Assets and Liabilities:	
Accounts Receivable	(13,650)
Intergovernmental Receivable	33,561
Prepaid Items	(10,750)
Deposits	(7,600)
Accounts Payable	15,389
Intergovernmental Liabilities	7,347
Net Cash Provided by (Used in) Operating Activities	\$ (166,165)

See accompanying notes to the basic financial statements



# NOTES TO THE BASIC FINANCIAL STATEMENTS FOR THE YEAR ENDED JUNE 30, 2013

#### 1. DESCRIPTION OF THE SCHOOL AND REPORTING ENTITY

The Academy for Urban Scholars (the School) is a federal 501(c)(3) tax-exempt, state nonprofit corporation established pursuant to Ohio Rev. Code Chapters 3314 and 1702 to maintain and provide a school exclusively for any educational, literary, scientific and related teaching service. The School, which is part of the State's education program, is independent of any school district. The School may sue and be sued, acquire facilities as needed, and contract for any services necessary for the operation of the School.

The School contracts with National Center of Urban Solutions as its operator to provide management services to the school. (see note 17 for details).

In July of 2011, the School contracted with Buckeye Community Hope Foundation (BCHF) for five years (ending June 30, 2015) to be its sponsor.

The School operates under a self-appointing, five-member Board of Directors (the Board). The School's Code of Regulations specify that vacancies that arise on the Board will be filled by the appointment of a successor director by a majority vote of the then existing directors. The Board is responsible for carrying out the provisions of the contract with the Sponsor, which include, but are not limited to, state-mandated provisions regarding student population, curriculum, academic goals, performance standards, admission standards, and qualifications of teachers. The facility is staffed with teaching personnel who provide services to 219 students.

#### 2. SUMMARY OF SIGNIFICANT ACCOUNTING POLICIES

The basic financial statements of the School have been prepared in conformity with generally accepted accounting principles as applied to governmental nonprofit organizations. The Governmental Accounting Standards Board (GASB) is the accepted standard-setting body for establishing governmental accounting and financial reporting principles. The more significant of the School's accounting policies are described below.

#### A. Basis of Presentation

The School's basic financial statements consist of a Statement of Net Position, a Statement of Revenues, Expenses and Changes in Net Position, and a Statement of Cash Flows. Enterprise fund reporting focuses on the determination of the change in net position, financial position and cash flows.

Auditor of State of Ohio Bulletin No. 2000-005 requires the presentation of all financial activity to be reported within one enterprise fund for year-end reporting purposes. Enterprise accounting is used to account for operations that are financed and operated in a manner similar to private business enterprises where the intent is that the costs (expenses) of providing goods or services to the general public on a continuing basis be financed or recovered primarily through user charges.

#### NOTES TO THE BASIC FINANCIAL STATEMENTS FOR THE YEAR ENDED JUNE 30, 2013 (Continued)

#### 2. SUMMARY OF SIGNIFICANT ACCOUNTING POLICIES (Continued)

#### B. Measurement Focus and Basis of Accounting

The accounting and financial reporting treatment applied to a fund is determined by its measurement focus. Enterprise accounting uses a flow of economic resources measurement focus. With this measurement focus, all assets and all liabilities are included on the Statement of Net Position. Operating statements present increases (i.e., revenues) and decreases (i.e., expenses) in total net position. The accrual basis of accounting is utilized for reporting purposes. Revenues are recognized when they are earned, and expenses are recognized when they are incurred.

#### C. Budgetary Process

Unlike traditional public schools located in the State of Ohio, community schools are not required to follow budgetary provisions set forth in Ohio Rev. Code Section 5705, unless specifically provided in the School's contract with its Sponsor. The contract between the School and its Sponsor requires a detailed school budget for each year of the contract. In addition, the Board adopted an operating budget at the beginning of fiscal year 2012. However, the budget does not have to follow the provisions of Ohio Rev. Code Section 5705, except for section 5705.391 as it relates to five-year forecasts.

#### D. Cash and Cash Equivalents

All cash received by the School is deposited in accounts in the School's name and reflected as Cash and Cash Equivalents on the Statement of Net Position. The school did not have any investments during fiscal year 2013.

#### E. Prepaid Items

The School records payments made to vendors for services that will benefit future periods as prepaid items using the consumption method. A current asset for the prepaid amount is recorded at the time of the purchase and an expense is recorded in the year in which the services are consumed.

#### F. Intergovernmental Revenues

The School currently participates in the State Foundation Program, and Casino Revenues. Revenues received from these programs are recognized as operating revenues (foundation and special education payments) in the accounting period in which they are earned and become measurable. Funding from these programs is listed as "State Aid" on the Statement of Revenues, Expenses, and Change in Fund Net Position.

Grants are recognized as non-operating revenues in the accounting period in which all eligibility requirements have been met.

Eligibility requirements include timing requirements, which specify the year when the resources are required to be used or the year when use is first permitted, matching requirements, in which the School must provide local resources to be used for a specified purpose, and expenditure requirements, in which the resources are provided to the School on a reimbursement basis.

#### NOTES TO THE BASIC FINANCIAL STATEMENTS FOR THE YEAR ENDED JUNE 30, 2013 (Continued)

#### 2. SUMMARY OF SIGNIFICANT ACCOUNTING POLICIES (Continued)

#### F. Intergovernmental Revenues (continued)

Resources where the timing requirement is not met are recorded as a liability to the funding source, and reported as a non-operating expense. Resources received prior to the period of use are deferred.

Amounts awarded under the above programs for the 2013 school year totaled \$1,836,328.

#### G. Capital Assets and Depreciation

For purposes of recording capital assets, the Board has a capitalization threshold of \$1,000.

The capital assets are recorded on the accompanying Statement of Net Position at cost, net of accumulated depreciation of \$247,980. Depreciation is computed by the straight-line method over five years for "Equipment", five years for "Furniture and Fixtures", and ten years for "Leasehold Improvements".

Aside from those mentioned above, the School has no other capital assets.

#### H. Net Position

Net position represents the difference between assets and liabilities. Net position invested in capital assets, net of related debt consists of capital assets, net of accumulated depreciation, reduced by the outstanding balances of any borrowings used for the acquisition, construction, or improvement of those assets. Net position is reported as restricted when there are limitations imposed on their use either through the enabling legislation adopted by the School or through external restrictions imposed by creditors, grantors or laws or regulations of other governments. The School does not have any restricted net position at June 30, 2013.

#### I. Operating Revenues and Expenses

Operating revenues are those revenues that are generated directly from the School's primary activities. For the School, these revenues are primarily State Aid payments. Operating expenses are necessary costs incurred to provide the goods and services that are the primary activities of the School. Revenues and expenses not meeting this definition are reported as non-operating

#### J. Use of Estimates

In preparing the financial statements, management is sometimes required to make estimates and assumptions that affect the reported amounts of assets and liabilities, the disclosure of contingent assets and liabilities at the date of the financial statements, and the reported amounts of revenues and expenses during the reporting period. Actual results could differ from those estimates.

#### NOTES TO THE BASIC FINANCIAL STATEMENTS FOR THE YEAR ENDED JUNE 30, 2013 (Continued)

#### 3. DEPOSITS AND INVESTMENTS

#### **Deposits with Financial Institutions**

At June 30, 2013, the carrying amount of the School deposits are \$25,146, and its bank balance of \$31,046 of which all was covered by federal depository insurance based on the criteria described in GASB Statement No. 40, "Deposits and Investment Risk Disclosures", as of June 30, 2013.

Custodial credit risk is the risk that, in the event of bank failure, the School's deposits may not be returned. The School has no deposit policy for custodial credit risk beyond the requirements of state statute. According to state law, public depositories must give security for all public funds on deposits. All deposits are collateralized with eligible securities in amounts equal to at least 105 percent of the carrying value of the deposits. Such collateral, as permitted by the Ohio Revised Code, is held in single financial institution collateral pools at Federal Reserve Banks, or at member banks of the federal reserve system, in the name of the respective depository bank and pledged as a pool of collateral against all of the public deposits it holds or as specific collateral held at the Federal Reserve Bank in the name of the School.

#### 4. INTERGOVERNMENTAL RECEIVABLE

At June 30, 2013, the School had an intergovernmental receivable in the amount of \$33,013 for monies for food service and other federal and state grants due but not received by year end. The intergovernmental receivable is collectible in the next operating cycle.

#### 5. CAPITAL ASSETS AND DEPRECIATION

For the year ended June 30, 2013, the School's capital assets consisted of the following:

	Balance			Balance
Capital Assets Being Depreciated:	6/30/2012	<b>Additions</b>	<b>Deletions</b>	6/30/2013
Leasehold Improvements	\$ -	\$ 215,676	\$ -	\$215,676
Computers & Equipment	26,802	38,558		65,360
Total Capital Assets Being Depreciated	26,802	254,234		281,036
Less Accumulated Depreciation:				
Leasehold Improvements	-	(17,973)		(17,973)
Computers & Equipment	(3,421)	(11,662)		(15,083)
Total Accumulated Depreciation	(3,421)	(29,635)		(33,056)
Total Capital Assets Being Depreciated Net	\$ 23,381	\$ 224,599	\$ -	\$ 247,980

#### 6. ACCOUNTS PAYABLE/RECEIVABLE

Accounts Payable in the amount of \$56,848 consists of obligations at June 30, 2013 incurred during the normal course of conducting operations. Accounts Receivable in the amount of \$13,650 consists of obligations at June 30, 2013 incurred during the normal course of conducting operations.

#### NOTES TO THE BASIC FINANCIAL STATEMENTS FOR THE YEAR ENDED JUNE 30, 2013 (Continued)

#### 7. PREPAIDS/DEPOSITS

Prepaid Expenses in the amount of \$32,400 represents the July 2013 management fee expense paid on June 30, 2013 per the management agreement. The agreement calls for management fees to be paid on the last day of the month prior to the month fees are due.

Deposits in the amount of \$6,800 represent leasehold deposits due from the former landlord that were unreturned at June 30, 2013.

#### 8. RISK MANAGEMENT

**Property and Liability** - The School is exposed to various risks of loss related to torts; theft or damage to, and destruction of assets; errors and omissions; injuries to employees; and natural disasters. The School had zero claims over the past two years, nor has there been a reduction in insurance coverage from the prior year. For the year ended 2013, the school contracted with the Hartford Insurance Company for the following insurance coverage:

Commercial General Liability per occurrence	\$ 1,000,000
Commercial General Liability aggregate	4,000,000
Director and Officers Liability	1,000,000
Employment Practices Liability	1,000

#### 9. PURCHASED SERVICE EXPENSES

For the year ended June 30, 2013, the schools largest expense, purchased services consisted of the following:

	2013
Professional and Technical Services	\$ 591,202
Property Services	115,874
Travel Mileage/Meals	37,995
Communications	25,126
Contracted Trade Services	127,668
Pupil Transportation	22,910
Other Purchased Services	 16,444
	\$ 937,224

#### 10. CAPITALIZED LEASE OBLIGATIONS

The school entered into a capitalized lease for the acquisition of equipment. The lease meets the criteria of a capital lease as defined by Statement of Financial Accounting Standards No. 13 "Accounting for Leases", which defines a capital lease generally as one which transfers benefit and risk of ownership to the lessee. This capital lease has been recorded as a capital asset at the present value of the minimum lease payments as of the inception date. The capital lease is recorded as Equipment of \$5,000. The School paid \$1,773 in principal and interest for the fiscal year ended June 30, 2013. \$1,262 in principal payments are due in one year.

#### NOTES TO THE BASIC FINANCIAL STATEMENTS FOR THE YEAR ENDED JUNE 30, 2013 (Continued)

#### 10. CAPITALIZED LEASE OBLIGATIONS (continued)

Fiscal Year	Capital Lease	
2014	\$	1,773
2015		1,773
2016		589
Total		4,135
Less: Amount Representing Interest		(790)
Present Value of minimum payments	\$	3,345

#### 11. OPERATING LEASES - LESSEE DISCLOSURE

The School leased space located at 899 East Broad Street from the National Center for Urban Scholars (NCUS) until January of 2013. The prime lease is held by (NCUS) payable to Columbus Area Inc. The School paid \$54,400 for fiscal year 2013.

Beginning February 2013, the School leased space located at 1808 East Broad Street from Kohr Royer, Griffith Inc. The term of the lease is for 5 years ending June 30, 2018, at \$7,600 per month/\$91,200 annually. The School paid \$38,000 for fiscal year 2013 for five months of rent.

#### 12. DEFINED BENEFIT PENSION PLANS

#### A. School Employees Retirement System

<u>Plan Description</u> – The School contributes to the School Employees Retirement System (SERS), a cost-sharing multiple employer pension plans. SERS provides retirement and disability benefits, annual cost-of-living adjustments, and death benefits to plan members and beneficiaries. Authority to establish and amend benefits is provided by Chapter 3309 of the Ohio Revised Code. SERS issues a publicly available, stand-alone financial report that includes financial statements and required supplementary information. That report can be obtained on SERS' website at <a href="https://www.ohsers.org">www.ohsers.org</a> under Employer/ Audit Resources.

<u>Funding Policy</u> - Plan members are required to contribute 10 percent of their annual covered salary and the School is required to contribute 14 percent of annual covered payroll. The contribution requirements of plan members and employers are established and may be amended by the SERS' Retirement Board up to a statutory maximum amount by the SERS' Retirement Board acting with the advice of the actuary, allocates the employer contribution rate among four of the funds (Pension Trust Fund, Death Benefit Fund, Medicare B and Health Care Fund) of the System. For the fiscal year ending June 30, 2013, the allocation to pension and death benefits is 13.10 percent. The remaining .90 percent of the 14 percent employer contribution rate is allocated to the Health Care and Medicare B Funds. The schools' contributions to SERS for the years ended June 30, 2013 and 2012 were \$22,266 and \$17,138 respectively, which equaled the required contributions each year. The school paid \$16,606 and the remaining \$5,610 was recorded as a payable.

#### NOTES TO THE BASIC FINANCIAL STATEMENTS FOR THE YEAR ENDED JUNE 30, 2013 (Continued)

#### 12. DEFINED BENEFIT PENSION PLANS (Continued)

#### B. State Teachers Retirement System

<u>Plan Description</u> – The School contributes to the State Teachers Retirement System of Ohio (STRS Ohio), which is a cost-sharing, multiple-employer public employee retirement system. STRS Ohio provides retirement and disability benefits to members and death and survivor benefits to beneficiaries. STRS Ohio issues a stand-alone financial report, which may be obtained by writing to STRS Ohio, 275 East Broad Street, Columbus, Ohio 43215-3771, by calling (888) 227-7877, or by visiting the STRS Ohio website at <a href="https://www.strsoh.org">www.strsoh.org</a>.

New members have a choice of three retirement plans, a Defined Benefit (DB) Plan, a Defined Contribution (DC) Plan, and a Combined Plan. The DB plan offers an annual retirement allowance based on final average salary times a percentage that varies based on years of service, or an allowance based on member's lifetime contributions and earned interest matched by STRS Ohio funds divided by an actuarially determined annuity factor. The DC Plan allows members to place all their member contributions and employer contributions equal to 10.5 percent of earned compensation into an investment account. Investment decisions are made by the member. A member is eligible to receive a retirement benefit at age 50 and termination of employment. The member may elect to receive a lifetime monthly annuity or a lump sum withdrawal. The Combined Plan offers features of both the DB Plan and the DC Plan.

In the Combined Plan, member contributions are invested by the member, and employer contributions are used to fund the defined benefit payment at a reduced level from the regular DB Plan. The DB portion of the Combined Plan payment is payable to a member on or after age 60; the DC portion of the account may be taken as a lump sum or converted to a lifetime monthly annuity at age 50. Benefits are established by Chapter 3307 of the Ohio Revised Code.

A DB or Combined Plan member with five or more years credited service who becomes disabled may qualify for a disability benefit. Eligible spouses and dependents of these active members who die before retirement may qualify for survivor benefits. Members in the DC Plan who become disabled are entitled only to their account balance. If a member dies before retirement benefits begin, the member's designated beneficiary is entitled to receive the member's account balance.

<u>Funding Policy</u> - For the fiscal year ended June 30, 2013, plan members were required to contribute 10 percent of their annual covered salaries. The School was required to contribute 14 percent; 13 percent was the portion used to fund pension obligations. For fiscal year 2011, the portion used to fund pension obligations was also 13 percent. Contribution rates are established by the State Teachers Retirement Board, upon recommendations of its consulting actuary, not to exceed statutory maximum rates of 10 percent for members and 14 percent for employers. Chapter 3307 of the Ohio Revised Code provides statutory authority for member and employer contributions. The above is the latest information available.

The above is the latest information available.

The School's required contribution for pension obligations to STRS for the fiscal years ended June 30, 2013 and 2012, was \$45,529 and \$23,249 of which 100% has been contributed.

#### NOTES TO THE BASIC FINANCIAL STATEMENTS FOR THE YEAR ENDED JUNE 30, 2013 (Continued)

#### 12. DEFINED BENEFIT PENSION PLANS (Continued)

#### C. Social Security System

Effective July 1, 1991, all employees not otherwise covered by the School Employees Retirement System or the State Teachers Retirement System of Ohio have an option to choose Social Security or the School Retirement System. As of June 30, 2013, there were no members that elected Social Security. The contribution rate is 6.2 percent of wages.

#### 13. POSTEMPLOYMENT BENEFITS

#### A. School Employee Retirement Systems

In addition to a cost-sharing multiple-employer defined pension plan the School Employees Retirement System of Ohio (SERS) administers two post employment benefit plans.

#### **Medicare Part B**

Medicare B plan reimburse Medicare B premiums paid by eligible retirees and beneficiaries as set forth in Ohio Revised Code (ORC) 3309.69. Qualified benefits recipients who pay Medicare Part B premiums may apply for and receive a monthly reimbursement from SERS. The reimbursement amount is limited by statute to the lesser of the January 1, 1999 Medicare Part premium or the current premium. The Medicare Part B premium for calendar year 2013 was \$104.90 for most participants, but could be as high as \$335.70 per month depending on their income. SERS' reimbursement for retirees was \$45.50.

The Retirement Board, acting with the advice of the actuary, allocates a portion of the current employer contribution rate to the Medicare B Fund, For fiscal 2013, the actuarial required allocation is .74 percent. The Schools' contributions for the years ended June 30, 2013 and 2012 were \$165 and \$129, respectively, which equaled the required contributions each year.

#### **Health Care Plan**

ORC 3309.375 and 3309.69 permit SERS to offer health care benefits to eligible retirees and beneficiaries. SERS' Retirement Board reserves the right to change or discontinue any health plan or program. SERS offers several types of health plans from various vendors, including HMO's, PPO's, Medicare Advantage, and traditional indemnity plans. A prescription drug program is also available to those who elect health coverage. SERS employs two third-party administrators and a pharmacy benefit manager to manage the self-insurance and prescription drug plans, respectively.

The ORC provides the statutory authority to fund SERS' postemployment benefits through employer contributions. Active members do not make contributions to the postemployment benefit plans.

The Health Care Fund was established under, and is administered in accordance with the Internal Revenue Code 105(e). Each year after the allocation for statutorily required benefits, the Retirement Board allocates the remainder of the employer 14 percent contribution to the Health Care Fund. For the year ended June 30, 2013, the health care allocation is .16 percent. An additional health care surcharge on employers is collected for employees earning less than the actuarially determined minimum compensation amount, pro-rated according to service

#### NOTES TO THE BASIC FINANCIAL STATEMENTS FOR THE YEAR ENDED JUNE 30, 2013 (Continued)

#### 13. POSTEMPLOYMENT BENEFITS (Continued)

#### A. School Employee Retirement Systems (Continued)

credit earned. Statutes provides that no employer shall pay a health care surcharge greater than 2 percent of that employer's SERS-covered payroll; nor may SERS collect in aggregate more than 1.5 percent of the total statewide SERS-covered payroll for the health care surcharge. For the fiscal year June 30, 2013, the minimum compensation level was established at \$20,525. The surcharge added to the unallocated portion of the 14 percent employer contribution rate is the total amount assigned to the Health Care Fund. The Schools' contributions assigned to health care for the years ended June 30, 2013 and 2012 were \$254 and \$647 respectively, of which 100% has been contributed.

The SERS Retirement Board establishes the rules for the premiums paid by the retirees for health care coverage for themselves and their dependents or their surviving beneficiaries. Premiums vary depending on the plan selected, qualified years, Medicare eligibility, and retirement status.

The financial reports of SERS' Health Care and Medicare B plans are included in its Comprehensive Annual Financial Report. The report can be obtained on SERS' website <a href="https://www.ohsers.org">www.ohsers.org</a> under <a href="https://www.ohsers.org">Employers/Audit</a> Resources.

#### B. State Teachers Retirement System

<u>Plan Description</u> – The School contributes to the cost sharing multiple employer defined benefit Health Plan administered by the State Teachers Retirement System of Ohio (STRS Ohio) for eligible retirees who participated in the defined benefit or combined pension plans offered by STRS Ohio. Benefits include hospitalization, physicians' fees, prescription drugs and reimbursement of monthly Medicare Part B premiums. The Plan is included in the report of STRS Ohio which may be obtained by visiting <a href="https://www.strsoh.org">www.strsoh.org</a> or by calling (888) 227-7877.

<u>Funding Policy</u> Ohio law authorizes STRS Ohio to offer the Plan and gives the Retirement Board authority over how much, if any, of the health care costs will be absorbed by STRS Ohio. Active employee members do not contribute to the Plan. All benefit recipients pay a monthly premium. Under Ohio law, funding for post-employment health care may be deducted from employer contributions. For 2012, STRS Ohio allocated employer contributions equal to 1 percent of covered payroll to the Health Care Stabilization Fund. The School's contributions for health care for the fiscal year ended June 30, 2013 and 2012 was \$3,252 and \$1,661, respectively, all of which has been contributed for all fiscal years.

#### 14. CONTINGENCES

#### A. Grants

Amounts received from grantor agencies are subject to audit and adjustment by the grantor. Any disallowed costs may require refunding to the grantor. Amounts which may be disallowed, if any, are not presently determinable. However, in the opinion of the School, any such adjustments will not have a material adverse effect on the financial position of the School.

#### NOTES TO THE BASIC FINANCIAL STATEMENTS FOR THE YEAR ENDED JUNE 30, 2013 (Continued)

#### 14. CONTINGENCES (Continued)

#### B. Full Time Equivalency

The Ohio Department of Education conducts reviews of enrollment and full-time equivalency (FTE) calculations made by the schools. These reviews are conducted to ensure the schools are reporting accurate student enrollment data to the State, upon which state foundation funding is calculated. The conclusions of this review could result in state funding being adjusted. Adjustments to the state funding received during fiscal year 2013 have not been calculated as of the audit date and will be included in the financial activity for fiscal year 2014.

#### 15. SPONSORSHIP FEES

The School contracted with the Buckeye Community Hope Foundation as its sponsor effective July 1, 2011. The School pays the Sponsor three percent of the State Aid. Total fee expense for fiscal year 2013 was \$43,978. The contract is for five years ending June 30, 2016. The Sponsor provides oversight, monitoring and technical assistance for the School.

#### 16. TAX EXEMPT STATUS

The School was approved under § 501(c)(3) of the Internal Revenue Code as a tax exempt organization.

#### 17. AGREEMENT WITH NATIONAL CENTER FOR URBAN SOLUTIONS (NCUS)

The School entered into a management agreement with the National Center for Urban Solutions. The term of the contract is for 2 years beginning July 1, 2012 and ending June 30, 2014. NCUS is responsible and accountable to the School's Board of Directors for the administration and day-to-day operations of the school. Responsibilities include (but not limited to) student recruitment, budget development, personnel management, curriculum development/oversight, and facilities management. The school pays NCUS a fixed fee of \$31,500 per month plus other expenses. Total fees paid for fiscal year 2013 were \$359,952.

#### 18. CHANGE IN ACCOUNTING PRINCIPLES

For 2013, the school has implemented GASB Statement No. 63, "Financial Reporting of Deferred Outflows of Resources, Deferred Inflows of Resources, and Net Position". GASB Statement No. 63 provides financial and reporting guidance for deferred outflows of resources and deferred inflows of resources which are financial statement elements that are distinct from assets and liabilities. GASB Statement No. 63 standardizes the presentation of deferred outflows or resources and deferred inflows of resources and their effects on a government's net position. The implementation of GASB Statement No. 63 has changed the presentation of the school's financial statements to incorporate the concepts of net position, deferred outflows of resources and deferred inflows of resources.

## **Statistical Section**

### STATISTICAL SECTION

This part of the **Academy for Urban Scholars**' comprehensive annual financial report presents detailed information as a context for understanding what the information in the financial statements and note disclosures says about the School's overall financial health.

### **Contents**

### Financial Trends

This schedule contains trend information to help the reader understand how the School's overall expenses by class compared with the expenditure per pupil have changed over time.

- Operating Expenses by Category
- State Basic Aid Per Pupil Funding

### Revenue Capacity

This schedule contains information to help the reader assess the affordability of the School's most significant revenue sources the state aid and grants.

Operating and Non-Operating Revenues

### **Enrollment Trends**

This schedule contains information to help the reader understand the changes in enrollment over time.

> Full-Time Equivalent (FTE) Enrollment

### Revenue by Grants Sources

This schedule contains information to help the reader understand the changes in revenues by grant source.

Grant Revenues by Source

#### **Net Position Trends**

This schedule offers information to help the reader understand the funds invested in capital assets versus the unrestricted funds remaining for future expenditures.

Net Position

### Demographic and Economic Information

These schedules offer demographic and economic indicators to help the reader understand the environment within which the School's financial activities take place.

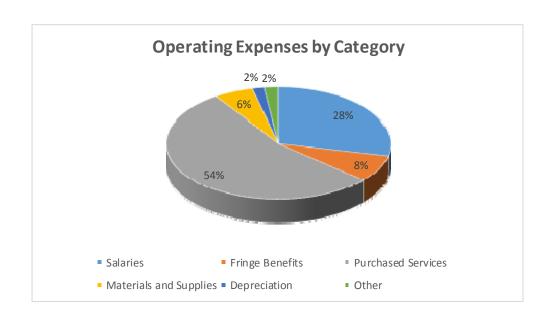
- Student Population by Resident District
- Miscellaneous Statistics

**Sources:** Unless otherwise noted, the information in these schedules is derived from the comprehensive annual financial reports for the relevant year. The School implemented GASB Statement 34 for the year ended June 30, 2012.

### The Academy for Urban Scholars Operating Expenses by Category Last Two Fiscal Years

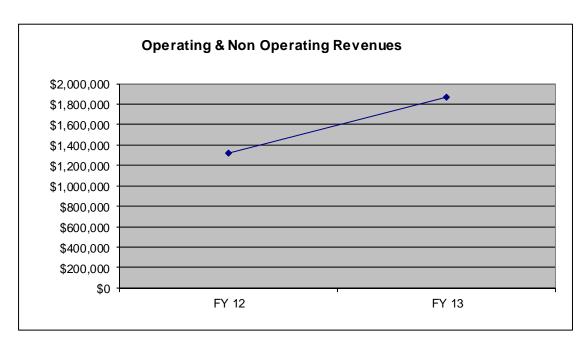
### Fiscal Years

		2013		2012
Salaries	\$	489,836	\$	265,659
Fringe Benefits	\$	133,524	\$	62,517
Purchased Services	\$	937,224	\$	784,334
Materials and Supplies	\$	97,906	\$	32,706
Depreciation	\$	29,635	\$	3,421
Other	\$	34,678	\$	24,296
Total	\$1,722,803 \$1,172,93			,172,933
Enrollment		219		166
Per Pupil Expenditure	\$	7,867	\$	7,066



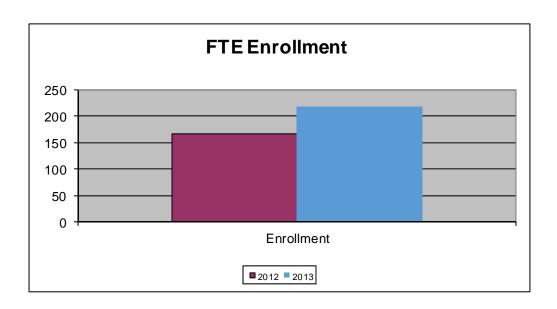
### The Academy for Urban Scholars Operating and Non-Operating Revenues Last Two Fiscal Years

Year	State and Casino Aid	Grants	Other	Total
<u>ı caı</u>	Casillo Alu	Granis	<u> </u>	I Otal
2013	\$1,470,287	\$366,041	\$32,438	\$1,868,766
2012	\$1,094,548	\$218,246	\$10,603	\$1,323,397



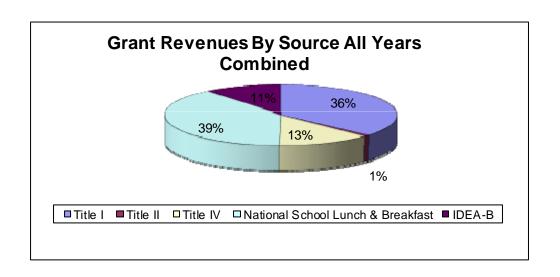
### The Academy for Urban Scholars Full Time Equivalent (FTE) Enrollment Last Two Fiscal Years

Year	Enrollment
2013	219
2012	166



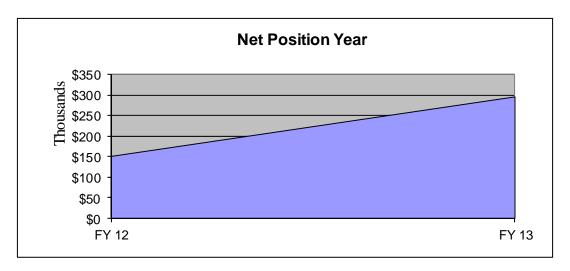
### The Academy for Urban Scholars Grant Revenues by Source Last Two Fiscal Years

	National School Lunch &							
Year	Title I	Title II	Title IV	Breakfast	IDEA-B	Total		
2013	\$ 163,753	\$ 1,817	\$ -	\$ 144,777	\$ 56,294	\$ 366,041		
2012	\$ 45,520	\$ 2,322	\$ 75,000	\$ 89,228	\$ 6,177	\$ 218,246		



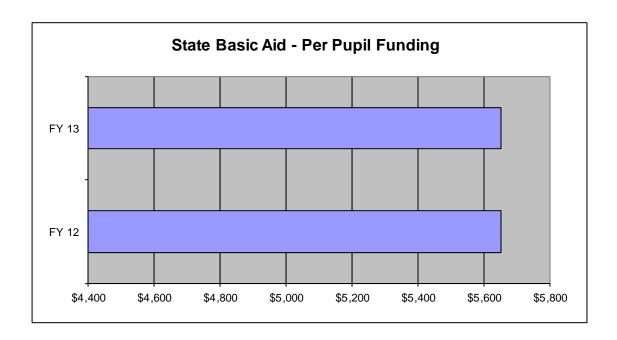
### The Academy for Urban Scholars Net Position Last Two Fiscal Years

Invested in Capital Year Assets		Unrestricted Net Position		Total Net Position		Change in Net Position	
	2013	\$ 247,980	\$ 47,281	\$	295,261	\$ 1	44,797
	2012	\$ 23,868	\$ 126,596	\$	150,464	\$ 1	50,464



# The Academy for Urban Scholars State Basic Aid – Per Pupil Funding Amount Last Two Fiscal Years

	Per
	Pupil
Year	Funding
2013	\$ 6,694
2012	\$ 6,594



Note 1: In addition to the above, the School also receives other sources of State Aid including (but not limited to) Career Based Intervention Funding, Poverty Based Assistance, Parity Aid, and Special Education funding. The revenues have collectively been identified on the Statement of Revenues, Expenses, and Changes in Net Position as "State Aid".

**Source: Ohio Department of Education** 

### The Academy for Urban Scholars Student Population by Resident District 2013 Fiscal Year

Resident District	%
Columbus	89.39%
Groveport Madison	2.46%
Reynoldsburg	0.79%
Southwestern	2.67%
Whitehall	2.19%
All Other Districts	2.50%

Note 1: The School has open enrollment and draws its population from a large surrounding area. The traditional school district that the student resides in is referred to as the "Resident District".

Districts representing less than 1 percent of the student population are combined under the heading "All other Districts".

Source: Ohio Department of Education website.

### The Academy for Urban Scholars Miscellaneous Statistics

**School Address:** 1895 East Broad Street Columbus, OH 43215 **Square Footage:** 10,200 sq. ft. **Date of Incorporation:** 03/10/2010 Number of FY 13 **Instructional Staff:** 7 **Total FY 13 Staff:** 15 Student/Instructional Staff Ratio: 32:1 Percent of Free/Reduced Lunch:

99%

**Source: School Records** 



# The Academy for Urban Scholars Franklin County, Ohio

Reports Issued Pursuant to Government Auditing Standards

For the Fiscal Year Ended June 30, 2013

### THE ACADEMY FOR URBAN SCHOLARS FRANKLIN COUNTY

### **TABLE OF CONTENTS**

IIILE	PAGE
Independent Auditor's Report on Internal Control over Financial Reporting and on Compliance and other Matters Based on an Audit of Financial Statements Performed in Accordance with Government Auditing Standards	1
Independent Accountant's Report on Applying Agreed Upon Procedures	3



December 31, 2013

To the Board of Directors The Academy for Urban Scholars Franklin County, Ohio 1808 East Broad Street Columbus, OH 43205

## INDEPENDENT AUDITOR'S REPORT ON INTERNAL CONTROL OVER FINANCIAL REPORTING AND ON COMPLIANCE AND OTHER MATTERS BASED ON AN AUDIT OF FINANCIAL STATEMENTS PERFORMED IN ACCORDANCE WITH GOVERNMENT AUDITING STANDARDS

We have audited, in accordance with the auditing standards generally accepted in the United States of America and the standards applicable to financial audits contained in *Government Auditing Standards* issued by the Comptroller General of the United States, the financial statements of the business-type activities of the Academy for Urban Scholars, Franklin County, Ohio (the "School") as of and for the year ended June 30, 2013, and the related notes to the financial statements, which collectively comprise the School's basic financial statements, and have issued our report thereon dated December 31, 2013.

### **Internal Control Over Financial Reporting**

In planning and performing our audit of the financial statements, we considered the School's internal control over financial reporting (internal control) to determine the audit procedures that are appropriate in the circumstances for the purpose of expressing our opinion on the financial statements, but not for the purpose of expressing an opinion on the effectiveness of the School's internal control. Accordingly, we do not express an opinion on the effectiveness of the School's internal control.

A *deficiency in internal control* exists when the design or operation of a control does not allow management or employees, in the normal course of performing their assigned functions, to prevent, or detect and correct misstatements on a timely basis. A *material weakness* is a deficiency, or combination of deficiencies, in internal control, such that there is a reasonable possibility that a material misstatement of the entity's financial statements will not be prevented, or detected and corrected on a timely basis. A *significant deficiency* is a deficiency, or a combination of deficiencies, in internal control that is less severe than a material weakness, yet important enough to merit attention by those charged with governance.

Our consideration of internal control over financial reporting was for the limited purpose described in the first paragraph of this section and was not designed to identify all deficiencies in internal control over financial reporting that might be significant deficiencies or material weaknesses. Given these limitations, during our audit we did not identify any deficiencies in internal control that we consider to be material weaknesses. However, material weaknesses may exist that have not been identified.

The Academy for Urban Scholars
Independent Auditors Report on Internal Control Over
Financial Reporting and on Compliance and Other
Matters Based on an Audit of Financial Statements
Performed in Accordance with *Government Auditing Standards*Page 2

### **Compliance and Other Matters**

As part of obtaining reasonable assurance about whether the School's financial statements are free of material misstatement, we performed tests of its compliance with certain provisions of laws, regulations, contracts and grant agreements, noncompliance with which could have a direct and material effect on the determination of financial statement amounts. However, providing an opinion on compliance with those provisions was not an objective of our audit and, accordingly, we do not express such an opinion. The results of our tests disclosed no instances of noncompliance or other matters that are required to be reported under *Government Auditing Standards*.

### **Purpose of this Report**

The purpose of this report is solely to describe the scope of our testing of internal control and compliance and the results of that testing, and not to provide an opinion on the effectiveness of the School's internal control or on compliance. This report is an integral part of an audit performed in accordance with *Governmental Auditing Standards* in considering the School's internal control and compliance. Accordingly, this communication is not suitable for any other purpose.

Lea & Associates, Inc.

Medina, Ohio



December 31, 2013

To the Board of Directors The Academy for Urban Scholars Franklin County, Ohio 1808 East Broad Street Columbus, OH 44205

### **Independent Accountant's Report on Applying Agreed-Upon Procedures**

Ohio Rev. Code Section 117.53 states "the auditor of state shall identify whether the school district or community school has adopted an anti-harassment policy in accordance with Section 3313.666 of the Revised Code. This determination shall be recorded in the audit report. The auditor of state shall not prescribe the content or operation of any anti-harassment policy adopted by a school district or community school."

Accordingly, we have performed the procedures enumerated below, which was agreed to by the Board, solely to assist the Board in evaluating whether the Academy for Urban Scholars, Franklin County, Ohio (the School) has adopted an anti-harassment policy in accordance with Ohio Rev. Code Section 3313.666. Management is responsible for complying with this requirement. This agreed-upon procedures engagement was conducted in accordance with attestation standards established by the American Institute of Certified Public Accountants. The sufficiency of these procedures is solely the responsibility of the Board. Consequently; we make no representation regarding the sufficiency of the procedure described below either for the purpose for which this report has been requested or for any other purpose.

1. We noted the Board adopted its anti-harassment policy at its meeting on September 27, 2012 to include prohibiting harassment, intimidation, or bullying of any student "on a school bus" or by an "electronic act."

We were not engaged to and did not conduct an examination, the objective of which would be the expression of an opinion on compliance with the anti-harassment policy. Accordingly, we do not express such an opinion. Had we performed additional procedures, other matters might have come to our attention that would have been reported to you.

This report is intended solely for the information and use of the Board of Directors and Sponsor, and is not intended to be and should not be used by anyone other than these specified parties.

Lea & Associates, Inc.

Medina, Ohio





#### THE ACADEMY FOR URBAN SCHOLARS

### **FRANKLIN COUNTY**

#### **CLERK'S CERTIFICATION**

This is a true and correct copy of the report which is required to be filed in the Office of the Auditor of State pursuant to Section 117.26, Revised Code, and which is filed in Columbus, Ohio.

**CLERK OF THE BUREAU** 

Susan Babbitt

**CERTIFIED APRIL 8, 2014**