




TABLE OF CONTENTS

TITLE	PAGE
Independent Auditor's Report	1
Prepared by Management:	
Combined Statement of Receipts, Disbursements and Changes in Fund Balances – Regulatory Cash Basis All Governmental Fund Types	5
Combined Statement of Receipts, Disbursements and Changes in Fund Balances – Regulatory Cash Basis Proprietary Fund Type	6
Notes to the Financial Statements	7
Schedule of Expenditures of Federal Awards	37
Notes to the Schedule of Expenditures of Federal Awards	38
Independent Auditor's Report on Internal Control Over Financial Reporting and on Compliance and Other Matters Required by Government Auditing Standards	39
Independent Auditor's Report on Compliance with Requirements Applicable to Each Major Federal Program and on Internal Control Over Compliance Required by the Uniform Guidance	41
Schedule of Findings	43
Prepared by Management:	
Summary Schedule of Prior Audit Findings	45
Corrective Action Plan	46





88 East Broad Street Columbus, Ohio 43215 ContactUs@ohioauditor.gov (800) 282-0370

INDEPENDENT AUDITOR'S REPORT

Lakota Local School District Sandusky County 5200 County Road 13 Kansas, Ohio 44841-9617

To the Board of Education:

Report on the Financial Statements

We have audited the accompanying financial statements of the cash balances, receipts and disbursements for each governmental and proprietary fund type as of and for the year ended June 30, 2021 and related notes of Lakota Local School District, Sandusky County, Ohio (the District).

Management's Responsibility for the Financial Statements

Management is responsible for preparing and fairly presenting these financial statements in accordance with the accounting principles generally accepted in the United States of America. This responsibility includes the designing, implementing and maintaining internal control relevant to preparing and fairly presenting financial statements that are free from material misstatement, whether due to fraud or error.

Auditor's Responsibility

Our responsibility is to opine on these financial statements based on our audit. We audited in accordance with auditing standards generally accepted in the United States of America and the financial audit standards in the Comptroller General of the United States' *Government Auditing Standards*. Those standards require us to plan and perform the audit to reasonably assure the financial statements are free from material misstatement.

An audit requires obtaining evidence about financial statement amounts and disclosures. The procedures selected depend on our judgment, including assessing the risks of material financial statement misstatement, whether due to fraud or error. In assessing those risks, we consider internal control relevant to the District's preparation and fair presentation of the financial statements in order to design audit procedures that are appropriate in the circumstances, but not to the extent needed to opine on the effectiveness of the District's internal control. Accordingly, we express no such opinion. An audit also includes evaluating the appropriateness of management's accounting policies and the reasonableness of their significant accounting estimates, as well as our evaluation of the overall financial statement presentation.

We believe that the audit evidence we have obtained is sufficient and appropriate to provide a basis for our adverse audit opinion.

Lakota Local School District Sandusky County Independent Auditor's Report Page 2

Basis for Adverse Opinion

As described in Note 2 of the financial statements, the District prepared these financial statements using the accounting basis Ohio Revised Code Section 117.38 and Ohio Administrative Code Section 117-2-03(D) permit. However, Ohio Administrative Code Section 117-2-03(B) requires these statements to follow accounting principles generally accepted in the United States of America. The effects on the financial statements of the variances between the regulatory basis of accounting described in Note 2 and accounting principles generally accepted in the United States of America, although not reasonably determinable, are presumably material.

Adverse Opinion

In our opinion, because of the significance of the matter discussed in the *Basis for Adverse Opinion* paragraph, the financial statements referred to above do not present fairly, in accordance with accounting principles generally accepted in the United States of America, the financial position of the District, as of June 30, 2021, and the respective changes in financial position or cash flows thereof for the year then ended.

Emphasis of Matter

As discussed in Note 18 to the financial statements, the financial impact of COVID-19 and the continuing emergency measures may impact subsequent periods of the District. We did not modify our opinion regarding this matter.

Other Matters

Supplementary Information

Our audit was conducted to opine on the financial statements taken as a whole.

The Schedule of Expenditures of Federal Awards presents additional analysis as required by Title 2 U.S. Code of Federal Regulations (CFR) Part 200, Uniform Administrative Requirements, Cost Principles, and Audit Requirements for Federal Awards and is also not a required part of the financial statements.

Because of the significance of the matter described in the *Basis for Adverse Opinion* paragraph, it is inappropriate to express and we do not express an opinion on the supplementary information referred to above.

Lakota Local School District Sandusky County Independent Auditor's Report Page 3

Other Reporting Required by Government Auditing Standards

In accordance with *Government Auditing Standards*, we have also issued our report dated February 8, 2022, on our consideration of the District's internal control over financial reporting and our tests of its compliance with certain provisions of laws, regulations, contracts and grant agreements and other matters. That report describes the scope of our internal control testing over financial reporting and compliance, and the results of that testing, and does not opine on internal control over financial reporting or on compliance. That report is an integral part of an audit performed in accordance with *Government Auditing Standards* in considering the District's internal control over financial reporting and compliance.

Keith Faber Auditor of State Columbus, Ohio

February 8, 2022

This page intentionally left blank.

COMBINED STATEMENT OF RECEIPTS, DISBURSEMENTS AND CHANGES IN FUND BALANCES - REGULATORY CASH BASIS ALL GOVERNMENTAL FUND TYPES FOR THE FISCAL YEAR ENDED JUNE 30, 2021

	Governmental Fund Types				Totals	
	General	Special Revenue	Debt Service	Capital Projects	(Memorandum Only)	
Receipts:						
From local sources:	Ф 2.072.501	en.	Ф 604.005		Φ 4.476.506	
Property taxes	\$ 3,872,581	\$ -	\$ 604,005	\$ -	\$ 4,476,586 2,502,714	
Income taxes	2,502,714	-	-	81,714	81,714	
Tuition	1,259,600			01,/14	1,259,600	
Transportation fees	1,237,000	74	_	_	74	
Earnings on investments	45,779	175	-	-	45,954	
Charges for services	-	22,523	-	-	22,523	
Extracurricular	-	126,444	-	-	126,444	
Contributions and donations	-	6,086	-	-	6,086	
Contract services	-	6,342	-	-	6,342	
Other local receipts	67,820	6,000	-	-	73,820	
Intergovernmental - intermediate	-	17,474	-	-	17,474	
Intergovernmental - state	6,197,979	434,559	78,906	-	6,711,444	
Intergovernmental - federal	113,238	1,364,713			1,477,951	
Total receipts	14,059,711	1,984,390	682,911	81,714	16,808,726	
Disbursements:						
Current:						
Instruction:						
Regular	6,205,942	87,139	-	-	6,293,081	
Special	1,249,976	420,432	-	-	1,670,408	
Vocational	47,953	-	-	-	47,953	
Other	125,710	208,075	-	-	333,785	
Support services:					200.445	
Pupil	615,367	293,079	-	-	908,446	
Instructional staff	236,722	148,171	-	-	384,893	
Board of education	25,155	4.029	-	-	25,155	
Administration	942,683 299,216	4,038 137	-	-	946,721 299,353	
Business	268,098	137	12,239	-	280,337	
Operations and maintenance	1,346,182	125,902	12,239	9,363	1,481,447	
Pupil transportation	1,036,029	36,574	_	7,505	1,072,603	
Central	43	10,000	_	_	10,043	
Operation of non-instructional services:		10,000			10,0.5	
Food service operations	_	431,921	_	_	431,921	
Operation of non-instructional services	70	-	-	_	70	
Extracurricular activities	247,803	110,171	-	-	357,974	
Facilities acquisition and construction	44,242	-	-	19,640	63,882	
Debt service:						
Principal retirement	-	-	750,000	-	750,000	
Interest and fiscal charges	-	-	459,138	-	459,138	
Total disbursements	12,691,191	1,875,639	1,221,377	29,003	15,817,210	
Excess (deficiency) of receipts over						
(under) disbursements	1,368,520	108,751	(538,466)	52,711	991,516	
Other financing sources (uses):						
Transfers in	100,000	61,330	505,575	250,000	916,905	
Transfers (out)	(916,905)	01,550	505,575	230,000	(916,905)	
Total other financing sources (uses)	(816,905)	61,330	505,575	250,000	(710,703)	
					991,516	
Net change in fund balances	551,615	170,081	(32,891)	302,711		
Fund balances, July 1	8,160,834	827,901	1,070,538	1,082,606	11,141,879	
Restricted		997,982	1 027 647	385,317	2.420.046	
	456.500	771,782	1,037,647		2,420,946	
Committed	456,500	-	-	1,000,000	1,456,500	
Assigned	424,256	-	-	-	424,256	
Unassigned	7,831,693	-		-	7,831,693	
Fund balances, June 30	\$ 8,712,449	\$ 997,982	\$ 1,037,647	\$ 1,385,317	\$ 12,133,395	

SEE ACCOMPANYING NOTES TO THE BASIC FINANCIAL STATEMENTS

STATEMENT OF RECEIPTS, DISBURSEMENTS AND CHANGES IN FUND BALANCE - REGULATORY CASH BASIS PROPRIETARY FUND TYPE FOR THE FISCAL YEAR ENDED JUNE 30, 2021

	Proprietary Fund Type		
		Internal rvice Fund	
Operating receipts:	<u> </u>		
Charges for services	\$	2,066,655	
Other		79,785	
Total operating receipts		2,146,440	
Operating disbursements:			
Purchased services		97,374	
Claims		2,081,171	
Total operating disbursements		2,178,545	
Operating loss		(32,105)	
Nonoperating receipts:			
Investment earnings		17,794	
Change in net position		(14,311)	
Fund balance, July 1		1,967,191	
Fund balance, June 30	\$	1,952,880	

SEE ACCOMPANYING NOTES TO THE BASIC FINANCIAL STATEMENTS

NOTES TO THE FINANCIAL STATEMENTS FOR THE FISCAL YEAR ENDED JUNE 30, 2021

NOTE 1 - DESCRIPTION OF THE DISTRICT

Lakota Local District (the District) is located in Wood, Seneca and Sandusky Counties.

The District is organized under Article VI, Sections 2 and 3 of the Constitution of the State of Ohio. The District operates under a locally-elected Board form of government consisting of five members elected at-large for staggered four year terms. The District provides educational services as authorized by State statute and/or federal guidelines.

It is staffed by 69 non-certified employees and 79 certified full-time teaching personnel, who provide services to 1,105 students and other community members. The District's management believes these financial statements present all activities for which the District is financially accountable.

NOTE 2 - SUMMARY OF SIGNIFICANT ACCOUNTING POLICIES

Although required by Ohio Admin. Code § 117-2-03(B) to prepare its annual financial report in accordance with accounting principles generally accepted in the United States of America (GAAP), the District chooses to prepare its financial statements and notes in accordance with standards established by the Auditor of State for governmental entities that are not required to prepare annual financial reports in accordance with GAAP. This basis of accounting is similar to the cash receipts and disbursements basis of accounting. Receipts are recognized when received in cash rather than when earned, and disbursements are recognized when paid rather than when a liability is incurred. Budgetary presentations report budgetary expenditures when a commitment is made (i.e. when an encumbrance is approved).

A. Reporting Entity

The reporting entity has been defined in accordance with GASB Statement No. 14, "The Financial Reporting Entity" as amended by GASB Statement No. 39, "Determining Whether Certain Organizations Are Component Units" and GASB Statement No. 61, "The Financial Reporting Entity: Omnibus an Amendment of GASB Statements No. 14 and No. 34". The reporting entity is composed of the primary government and component units. The primary government consists of all funds, departments, boards and agencies that are not legally separate from the District. For the District, this includes general operations, food service and student related activities of the District.

Component units are legally separate organizations for which the District is financially accountable. The District is financially accountable for an organization if the District appoints a voting majority of the organization's Governing Board and (1) the District is able to significantly influence the programs or services performed or provided by the organization; or (2) the District is legally entitled to or can otherwise access the organization's resources; or (3) the District is legally obligated or has otherwise assumed the responsibility to finance the deficits of, or provide financial support to, the organization; or (4) the District is obligated for the debt of the organization. Component units may also include organizations that are fiscally dependent on the District in that the District approves the budget, the issuance of debt or the levying of taxes. Certain organizations are also included as component units if the nature and significance of the relationship between the primary government and the organization is such that exclusion by the primary government would render the primary government's financial statements incomplete or misleading. Based upon the application of these criteria, the District has no component units. The financial statements of the reporting entity include only those of the District (the primary government).

NOTES TO THE FINANCIAL STATEMENTS FOR THE FISCAL YEAR ENDED JUNE 30, 2021

NOTE 2 - SUMMARY OF SIGNIFICANT ACCOUNTING POLICIES - (Continued)

The following organizations are described due to their relationship to the District:

JOINTLY GOVERNED ORGANIZATIONS

Northern Ohio Educational Computer Association

Northern Ohio Educational Computer Association (NOECA) is a jointly governed organization among several school districts. NOECA was formed for the purpose of applying modern technology with the aid of computers and other electronic equipment to the administrative and instructional functions among member districts. Each of the governments of these schools supports NOECA based upon a per pupil charge dependent upon the software package utilized. The NOECA assembly consists of a superintendent from each participating school district and a representative from the fiscal agent. NOECA is governed by a Board of Directors chosen from the general membership of the NOECA Assembly. The Board of Directors consists of a representative from the fiscal agent, the chairman of each of the operating committees, and two Assembly members from each county in which participating school districts are limited to its representation on the Board. During fiscal year 2021, the District paid NOECA \$9,320 for its services. Financial information can be obtained by contacting NOECA at 2019 Howard Drive, Sandusky, Ohio 44870.

Vanguard-Sentinel Career and Technology Center

Vanguard-Sentinel Career and Technology Center (Center) is a distinct political subdivision of the State of Ohio which provides vocational education. The Center operates under the direction of a Board consisting of representatives from thirteen of the sixteen participating Districts' Board of Education. The Board possesses its own budgeting and taxing authority. The degree of control exercised by the District is limited to its representation on the Board. Financial information can be obtained from Vanguard-Sentinel Career and Technology Center, 1306 Cedar Street, Fremont, Ohio 43420.

INSURANCE PURCHASING POOL

Ohio School Plan

The District participates in the Ohio School Plan (Plan), an insurance purchasing pool established under Section 2744.081 of the Ohio Revised Code. The Plan is an unincorporated nonprofit association of its members which enables the participants to provide for a formalized joint insurance purchasing program for maintaining adequate insurance protection and provides risk management programs and other administrative services. The Plan's business and affairs are conducted by a fifteen member board consisting of superintendents, treasurers, the president of Harcum-Shuett Insurance Agency, Inc., and a member of the Hylant Group, Inc. The Hylant Group, Inc. is the Plan's administrator and is responsible for processing claims. Harcum-Shuett Insurance Agency serves as the sales and marketing representative which establishes agreements between the Plan and its members. Financial information can be obtained from Harcum-Shuett Insurance Agency, 246 East Sycamore Street, Columbus, Ohio 43206.

Ohio School Boards Association Workers' Compensation Group Rating Plan

The District participates in a group rating plan for worker's compensation as established under Section 4123.29 of the Ohio Revised Code. The Ohio School Boards Association Workers' Compensation Group Rating Plan (GRP) was established through the Ohio School Boards Association (OSBA) as an insurance purchasing pool. The GRP's business and affairs are conducted by a three member Board of Directors consisting of the President, the President-Elect, and the Immediate Past President of the OSBA. The Executive Director of the OSBA, or his designee, serves as coordinator of the GRP. Each year, the participants pay an enrollment fee to the GRP to cover the costs of administering the program.

NOTES TO THE FINANCIAL STATEMENTS FOR THE FISCAL YEAR ENDED JUNE 30, 2021

NOTE 2 - SUMMARY OF SIGNIFICANT ACCOUNTING POLICIES - (Continued)

Jefferson Health Plan

The District participates in the Jefferson Health Plan (Plan), a risk-sharing, claims servicing, and insurance purchasing pool, including two insurance consortiums. Each participant appoints a member of the insurance plan's assembly. The Plan's business and affairs are conducted by a nine member Board of Directors elected from the assembly. The Plan offers medical, dental, and prescription drug coverage to the members on a self-insured basis, as well as the opportunity to participate in the group purchasing of life insurance coverage. The medical coverage plan provides each plan participant the opportunity to choose a self-insurance deductible limit which can range from \$35,000 to \$150,000, under which the individual member is responsible for all claims through the claims servicing pool. Plan participants also participate in a shared risk internal pool for individual claims between the self-insurance deductible limit and \$500,000, and all claims between the deductible limit and the \$500,000 are paid from the internal shared risk pool. The internal pool is not owned by the plan's participants. All participants pay a premium rate that is actuarially calculated based on the participant's actual claims experience which are utilized for the payment of claims within the claims servicing pool up to the self-insurance deductible limit; and for this portion of the plan, all plan participants retain their own risk. All participants pay an additional fee for participation in the internal pool that is based on the claims of the internal pool in aggregate and is not based on individual claims experience. In the event of a deficiency in the internal pool, participants would be charged a higher rate for participation, and in the event of a surplus, the internal pool pays dividends to the participants. For all individual claims exceeding \$500,000, stop loss coverage is purchased, as well as from an annual total plan aggregate claims amount. All plan participants also pay a monthly administrative fee for fiscal services and third party administrative services.

B. Basis of Accounting

Although required by Ohio Admin. Code § 117-2-03(B) to prepare its annual financial report in accordance with accounting principles generally accepted in the United States of America, the District chooses to prepare its financial statements and notes in accordance with standards established by the Auditor of State for governmental entities that are not required to prepare annual financial reports in accordance with generally accepted accounting principles. This basis of accounting is similar to the cash receipts and disbursements basis of accounting. Receipts are recognized when received in cash rather than when earned, and disbursements are recognized when paid rather than when a liability is incurred.

As a result of the use of this cash basis of accounting, certain assets and their related revenues (such as accounts receivable and revenue for billed or provided services not yet collected) and certain liabilities and their related expenses (such as accounts payable and expenses for goods or services received but not yet paid, and accrued expenses and liabilities) are not recorded in this financial statement.

C. Basis of Presentation

The District's financial statements consist of a combined statement of receipts, disbursements and changes in fund balances (regulatory cash basis) for all governmental fund types, and a statement of receipts, disbursements and changes in fund balances (regulatory cash basis) for the proprietary fund type which are organized on a fund type basis.

D. Fund Accounting

The District uses fund accounting to segregate cash and investments which are restricted to use. Fund accounting is designed to demonstrate legal compliance and to aid financial management by segregating transactions related to certain District functions or activities.

For financial statement presentation purposes, the various funds of the District are grouped into the following generic fund types under the broad fund categories: governmental and proprietary.

NOTES TO THE FINANCIAL STATEMENTS FOR THE FISCAL YEAR ENDED JUNE 30, 2021

NOTE 2 - SUMMARY OF SIGNIFICANT ACCOUNTING POLICIES - (Continued)

GOVERNMENTAL FUNDS

Governmental funds are those through which most governmental functions of the District are financed. The following are the District's governmental fund types:

<u>General Fund</u> - The General fund is the operating fund of the District and is used to account for all financial resources except those required to be accounted for in another fund. The General fund balance is available to the District for any purpose provided it is expended or transferred according to the general laws of Ohio.

<u>Special Revenue Funds</u> - Special Revenue funds are used to account for the proceeds of specific revenue sources (other than major capital projects and debt service) that are legally restricted to disbursements for specified purposes. The District had the following significant Special Revenue fund:

<u>Food Service Fund</u> - This fund is used to account for federal and state monies restricted for cafeteria operations.

<u>Debt Service Fund</u> - The District has one Debt Service fund. The Debt Service fund is used to account for property taxes and related receipts restricted for the payment of principal and interest on general obligation bonds.

<u>Capital Projects Funds</u> - The Capital Projects funds are used to account for financial resources that are restricted or committed for the acquisition or construction of major capital facilities (other than those financed by proprietary funds). The District had the following significant Capital Projects funds:

<u>Permanent Improvement Fund</u> – This fund is used to account for restricted receipts and disbursements related to the acquiring, constructing, or improving of such permanent improvements as are authorized by Chapter 5705, Ohio Rev. Code.

<u>Building Fund</u> - This fund is used to account for the restricted receipts and disbursements related to all special bond funds in the District. All proceeds from the sale of bonds, notes, or certificates of indebtedness, except premium and accrued interest, must be paid into this fund. Disbursements recorded here represent the costs of acquiring capital facilities including real property.

PROPRIETARY FUNDS

Proprietary funds are used to account for the District's ongoing activities which are similar to those found in the private sector. Proprietary funds are classified as either enterprise or internal service. The District had no enterprise funds.

<u>Internal Service Fund</u> - Internal service funds account for the financing of services provided by one department or agency to other departments or agencies of the District on a cost reimbursement basis. The District's internal service fund accounts for the activities of the self-insurance program for employee dental and medical benefits.

FIDUCIARY FUNDS

Fiduciary fund reporting focuses on net cash position and changes in net cash position. The fiduciary fund category is split into four classifications: pension trust funds, investment trust funds, private-purpose trust funds and custodial funds. Trust funds are distinguished from custodial funds by the existence of a trust agreement or equivalent arrangements that have certain characteristics. Custodial funds are used to report fiduciary activities that are not required to be reported in a trust fund. The District had no fiduciary funds.

NOTES TO THE FINANCIAL STATEMENTS FOR THE FISCAL YEAR ENDED JUNE 30, 2021

NOTE 2 - SUMMARY OF SIGNIFICANT ACCOUNTING POLICIES - (Continued)

E. Budgetary Process

All funds, except custodial funds, are legally required to be budgeted and appropriated. The major documents prepared are the tax budget, the certificate of estimated resources, and the appropriations resolution, all of which are prepared on the budgetary basis of accounting. The tax budget demonstrates a need for existing or increased tax rates. The certificate of estimated resources establishes a limit on the amount the Board of Education may appropriate.

The appropriations resolution is the Board's authorization to spend resources and sets annual limits on disbursements plus encumbrances at the level of control selected by the Board. The legal level of budgetary control selected by the Board is at the fund level for all funds. Any budgetary modifications at this level may only be made by resolution of the Board of Education. Budgetary allocations below the legal level within all funds are made by the District Treasurer.

The certificate of estimated resources may be amended during the fiscal year if projected increases or decreases in revenue are identified by the Treasurer.

The appropriation resolution is subject to amendment throughout the year with the restriction that appropriations cannot exceed estimated resources.

The Ohio Revised Code requires the District to reserve (encumber) appropriations when individual commitments are made. Encumbrances outstanding at year end are carried over and need not be reappropriated.

F. Cash and Investments

To improve cash management, cash received by the District is pooled. Monies for all funds are maintained in this pool. Individual fund integrity is maintained through District records. Interest in the pool is presented in the cash balances report by fund type.

Cash and cash equivalents held for the District by the Jefferson Health Plan are reflected on the financial statements within the Internal Service fund balance.

Investments are reported as assets. Accordingly, purchases of investments are not recorded as disbursements and sales of investments are not recorded as receipts. Gains or losses at the time of sale are recorded as receipts or negative receipts (contra revenue), respectively.

During fiscal year 2021, investments were limited to negotiable certificates of deposit, U.S. Government money market mutual funds, Federal Home Loan Bank (FHLB) securities, and investments in the State Treasury Asset Reserve of Ohio (STAR Ohio). Investments are reported at cost.

During fiscal year 2021, the District invested in STAR Ohio. STAR Ohio is an investment pool, managed by the State Treasurer's Office, which allows governments within the State to pool their funds for investment purposes. STAR Ohio is not registered with the SEC as an investment company but has adopted Governmental Accounting Standards Board Statement No. 79, "Certain External Investment Pools and Pool Participants". The District measures the investment in STAR Ohio at the net asset value (NAV) per share provided by STAR Ohio. The NAV per share is calculated on an amortized cost basis that provides a NAV that approximates fair value.

For fiscal year 2021, there were no limitations or restrictions on any participant withdrawals due to redemption notice periods, liquidity fees, or redemption gates. However, twenty-four hours advance notice is appreciated for deposits and withdrawals exceeding \$100 million. STAR Ohio reserves the right to limit the transaction to \$250 million per day requiring the excess amount to be transacted the following business day(s) but only to the \$250 million limit. All accounts of the participant will be combined for this purpose.

NOTES TO THE FINANCIAL STATEMENTS FOR THE FISCAL YEAR ENDED JUNE 30, 2021

NOTE 2 - SUMMARY OF SIGNIFICANT ACCOUNTING POLICIES - (Continued)

The Board of Education has allocated interest earnings according to State statutes. Interest revenue credited to the General Fund during fiscal year 2021 was \$45,779, which includes \$14,291 assigned from other District funds.

Investments of the District's cash management pool and investments with an original maturity of three months or less at the time they are purchased by the District are presented on the financial statements as cash equivalents. Investments with an initial maturity of more than three months that were not purchased from the pool are reported as investments.

G. Capital Assets

Acquisitions of property, plant, and equipment are recorded as disbursements when paid. The financial statements do not report these assets. Depreciation has not been reported for any capital assets.

H. Compensated Absences

Employees are entitled to cash payments for unused vacation and sick leave in certain circumstances, such as upon leaving employment. Unpaid vacation and sick leave are not reflected as liabilities under the cash basis of accounting used by the District.

I. Long-Term Obligations

Cash basis financial statements do not report liabilities for bonds and other long-term obligations. Proceeds of debt are reported when cash is received and principal and interest payments are reported when disbursements are made.

J. Fund Balance

Fund balance is divided into five classifications based primarily on the extent to which the District is bound to observe constraints imposed upon the use of the resources in the governmental funds. The classifications are as follows:

<u>Nonspendable</u> - The nonspendable fund cash balance classification includes amounts that cannot be spent because they are not in spendable form or legally required to be maintained intact. The "not in spendable form" criterion includes items that are not expected to be converted to cash.

<u>Restricted</u> - Fund cash balance is reported as restricted when constraints are placed on the use of resources that are either externally imposed by creditors (such as through debt covenants), grantors, contributors, or laws or regulations of other governments, or imposed by law through constitutional provisions or enabling legislation.

<u>Committed</u> - The committed fund cash balance classification includes amounts that can be used only for the specific purposes imposed by a formal action (resolution) of the District Board of Education (the highest level of decision making authority). Those committed amounts cannot be used for any other purpose unless the District Board of Education removes or changes the specified use by taking the same type of action (resolution) it employed to previously commit those amounts. Committed fund cash balance also incorporates contractual obligations to the extent that existing resources in the fund have been specifically committed for use in satisfying those contractual requirements.

<u>Assigned</u> - Amounts in the assigned fund cash balance classification are intended to be used by the District for specific purposes, but do not meet the criteria to be classified as restricted nor committed. In governmental funds other than the general fund, assigned fund cash balance represents the remaining amount that is not restricted or committed. In the general fund, assigned amounts represent intended uses established by policies of the District Board of Education, which includes giving the Treasurer the authority to constrain monies for intended purposes.

NOTES TO THE FINANCIAL STATEMENTS FOR THE FISCAL YEAR ENDED JUNE 30, 2021

NOTE 2 - SUMMARY OF SIGNIFICANT ACCOUNTING POLICIES - (Continued)

<u>Unassigned</u> - Unassigned fund cash balance is the residual classification for the general fund and includes all spendable amounts not contained in the other classifications. In other governmental funds, the unassigned classification is only used to report a deficit fund cash balance resulting from overspending for specific purposes for which amounts had been restricted, committed, or assigned.

The District applies restricted resources first when expenditures are incurred for purposes for which restricted and unrestricted (committed, assigned, and unassigned) fund cash balance is available. Similarly, within unrestricted fund cash balance, committed amounts are reduced first followed by assigned, and then unassigned amounts when expenditures are incurred for purposes for which amounts in any of the unrestricted fund cash balance classifications could be used.

K. Total Columns on Financial Statements

Total columns on the financial statements are captioned "Totals (Memorandum Only)" to indicate that they are presented only to facilitate financial analysis. This data is not comparable to a consolidation. Interfund—type eliminations have not been made in the aggregation of this data.

L. Operating Receipts and Disbursements

Operating receipts are those receipts that are generated directly from the primary activity of the proprietary fund. For the District, these receipts are insurance premiums. Operating disbursements are the necessary costs incurred to provide the service that is the primary activity of the fund. All receipts and disbursements not meeting this definition are reported as nonoperating.

M. Interfund Activity

Exchange transactions between funds are reported as receipts in the seller funds and as disbursements in the purchaser funds. Flows of cash or goods from one fund to another without a requirement for repayment are reported as interfund transfers. Interfund loans are reported as advances-in and advances-out. Interfund transfers and advances are reported as other financing receipts/disbursements in governmental funds. Repayments from funds responsible for particular disbursements to the funds that initially paid for them are not presented on the financial statements.

N. Employer Contributions to Cost-Sharing Pension Plans

The District recognizes disbursements for employer contributions to cost-sharing plans when they are paid. As described in Notes 10 and 11, employer contributions include portions for pension benefits and postretirement health care benefits.

O. Pension/Other Postemployement Benefits (OPEB)

For purposes of measuring the net pension/OPEB liability and net OPEB asset, information about the fiduciary net position of the pension/OPEB plans and additions to/deductions from their fiduciary net position have been determined on the same basis as they are reported by the pension/OPEB systems. For this purpose, benefit payments (including refunds of employee contributions) are recognized when due and payable in accordance with the benefit terms. The pension/OPEB systems report investments at fair value.

P. Extraordinary and Special Items

Extraordinary items are transactions or events that are both unusual in nature and infrequent in occurrence. Special items are transactions or events that are within the control of the Board of Education and that are either unusual in nature or infrequent in occurrence. Neither type of transaction occurred during fiscal year 2021.

NOTES TO THE FINANCIAL STATEMENTS FOR THE FISCAL YEAR ENDED JUNE 30, 2021

NOTE 3 - ACCOUNTABILITY AND COMPLIANCE

A. Change in Accounting Principles

For fiscal year 2021, the District has applied GASB Statement No. 95, "Postponement of the Effective Dates of Certain Authoritative Guidance." GASB Statement No. 95 provides temporary relief to governments and other stakeholders in light of the COVID-19 pandemic. This objective is accomplished by postponing the effective dates of certain provisions in Statements and Implementation Guides that first became effective or are scheduled to become effective for periods beginning after June 15, 2018, and later.

Certain provisions contained in the following pronouncements were scheduled to be implemented for the fiscal year ended June 30, 2021. Due to the implementation of GASB Statement No. 95, the effective dates of certain provisions contained in these pronouncements are postponed until the fiscal year ended June 30, 2022:

- Statement No. 87, *Leases*
- Implementation Guide No. 2019-3, *Leases*
- Statement No. 89, Accounting for Interest Cost Incurred before the End of a Construction Period
- Statement No. 92, Omnibus 2020
- Statement No. 93, Replacement of Interbank Offered Rates

B. Compliance

Ohio Administrative Code Section 117-2-03(B) requires the District to prepare its annual financial report in accordance with generally accepted accounting principles. However, the District prepared its financial statements on a cash basis, which is a comprehensive basis of accounting other than accounting principles generally accepted in the United States of America. The accompanying financial statements omit assets, deferred outflows of resources, liabilities, deferred inflows of resources, net position/fund balances, and disclosures that, while material, cannot be determined at this time. The District can be fined and various other administrative remedies may be taken against the District.

NOTE 4 - DEPOSITS AND INVESTMENTS

State statutes classify monies held by the District into three categories.

Active deposits are public deposits necessary to meet current demands on the treasury. Such monies must be maintained either as cash in the District treasury, in commercial accounts payable or withdrawable on demand, including negotiable order of withdrawal (NOW) accounts, or in money market deposit accounts.

Inactive deposits are public deposits that the Board of Education has identified as not required for use within the current five year period of designation of depositories. Inactive deposits must either be evidenced by certificates of deposit maturing not later than the end of the current period of designation of depositories, or by savings or deposit accounts including, but not limited to, passbook accounts.

Interim deposits are deposits of interim monies. Interim monies are those monies which are not needed for immediate use, but which will be needed before the end of the current period of designation of depositories. Interim deposits must be evidenced by time certificates of deposit maturing not more than one year from the date of deposit or by savings or deposit accounts including passbook accounts.

Interim monies may be deposited or invested in the following securities:

1. United States Treasury Notes, Bills, Bonds, or any other obligation or security issued by the United States Treasury or any other obligation guaranteed as to principal and interest by the United States;

NOTES TO THE FINANCIAL STATEMENTS FOR THE FISCAL YEAR ENDED JUNE 30, 2021

NOTE 4 - DEPOSITS AND INVESTMENTS - (Continued)

- 2. Bonds, notes, debentures, or any other obligations or securities issued by any federal government agency or instrumentality, including, but not limited to, the Federal National Mortgage Association, Federal Home Loan Bank, Federal Farm Credit Bank, Federal Home Loan Mortgage Corporation, and Government National Mortgage Association. All federal agency securities shall be direct issuances of federal government agencies or instrumentalities;
- 3. Written repurchase agreements in the securities listed above provided that the fair value of the securities subject to the repurchase agreement must exceed the principal value of the agreement by at least two percent and be marked to market daily, and that the term of the agreement must not exceed thirty days;
- 4. Bonds and other obligations of the State of Ohio, and with certain limitations including a requirement for maturity within ten years from the date of settlement, bonds and other obligations of political subdivisions of the State of Ohio, if training requirements have been met;
- 5. Time certificates of deposit or savings or deposit accounts including, but not limited to, passbook accounts;
- 6. No-load money market mutual funds consisting exclusively of obligations described in items (1) and (2) above and repurchase agreements secured by such obligations, provided that investments in securities described in this division are made only through eligible institutions;
- 7. The State Treasurer's investment pool, the State Treasury Asset Reserve of Ohio (STAR Ohio);
- 8. Certain bankers' acceptances for a period not to exceed one hundred eighty days) and commercial paper notes (for a period not to exceed two hundred seventy days) in an amount not to exceed 40 percent of the interim monies available for investment at any one time if training requirements have been met

Protection of the deposits is provided by the Federal Deposit Insurance Corporation (FDIC), by eligible securities pledged by the financial institution as security for repayment, or by the financial institutions participation in the Ohio Pooled Collateral System (OPCS), a collateral pool of eligible securities deposited with a qualified trustee and pledged to the Treasurer of State to secure the repayment of all public monies deposited in the financial institution.

Investments in stripped principal or interest obligations, reverse repurchase agreements, and derivatives are prohibited. The issuance of taxable notes for the purpose of arbitrage, the use of leverage, and short selling are also prohibited. Except as noted above, an investment must mature within five years from the date of purchase, unless matched to a specific obligation or debt of the District, and must be purchased with the expectation that it will be held to maturity. Investments may only be made through specified dealers and institutions.

A. Cash and Cash Equivalents with Fiscal Agent

At fiscal year end, the District had \$1,874,724 in cash and cash equivalents with fiscal agent. These monies are held by the Jefferson Health Plan for related health care costs of the District.

B. Deposits with Financial Institutions

At June 30, 2021, the carrying amount of all District deposits was \$582,096 and the bank balance of all District deposits was \$677,012. Of the bank balance, \$427,012 was exposed to custodial risk as discussed below and \$250,000 was covered by the FDIC.

Custodial credit risk is the risk that, in the event of bank failure, the District will not be able to recover deposits or collateral securities that are in the possession of an outside party. The District has no deposit policy for custodial credit risk beyond the requirements of State statute.

NOTES TO THE FINANCIAL STATEMENTS FOR THE FISCAL YEAR ENDED JUNE 30, 2021

NOTE 4 - DEPOSITS AND INVESTMENTS - (Continued)

Ohio law requires that deposits either be insured or protected by (1) eligible securities pledged to the District and deposited with a qualified trustee by the financial institution as security for repayment whose fair value at all times shall be at least 105 percent of the deposits being secured, or (2) participation in the Ohio Pooled Collateral System (OPCS), a collateral pool of eligible securities deposited with a qualified trustee and pledged to the Treasurer of State to secure the repayment of all public monies deposited in the financial institution. OPCS requires the total fair value of the securities pledged to be 102 percent of the deposits being secured or a rate set by the Treasurer of State.

For fiscal year 2021, District financial institutions which participated in the OPCS were approved for a collateral rate of 102 percent and District financial institutions which did not participate in the OPCS pledged eligible securities to the District at collateral rate of 105 percent. Although all statutory requirements for the deposit of money had been followed, noncompliance with Federal requirements could potentially subject the District to a successful claim by the FDIC.

B. Investments

As of June 30, 2021, the District had the following investments and maturities:

			Inv	ies		
Investment type	 Carrying Value	6	months or less	 19 to 24 months	Greater than 24 months	
STAR Ohio U.S. governmental money	\$ 8,545,485	\$	8,545,485	\$ -	\$ -	
market mutal fund	220,970		220,970	-	-	
Negotiable CDs	2,563,000		-	741,000	1,822,000	
FHLB	 300,000		_		300,000	
Total	\$ 11,629,455	\$	8,766,455	\$ 741,000	\$ 2,122,000	

The weighted average maturity of investments is 0.84 years.

Interest Rate Risk: Interest rate risk arises as potential purchasers of debt securities will not agree to pay face value for those securities if interest rates subsequently increase. As a means of limiting its exposure to fair value losses arising from rising interest rates and according to State law, the District's investment policy limits investment portfolio maturities to five years or less.

Credit Risk: The District's investments in federal agency securities carry a rating of AA+ and Aaa by Standard and Poor's and Moody's Investor Services, respectively. STAR Ohio and U.S. Government money market mutual funds carry a rating of AAAm by Standard & Poor's. Ohio law requires that STAR Ohio maintain the highest rating provided by at least one nationally recognized standard rating service. The District's negotiable CDs were not rated but are fully insured by the FDIC. The District has no policy that would further limit its investment choices.

Custodial Credit Risk: For an investment, custodial credit risk is the risk that, in the event of the failure of the counterparty, the District will not be able to recover the value of its investments or collateral securities that are in the possession of an outside party. The District has no investment policy dealing with investment custodial risk beyond the requirement in State statute that prohibits payment for investments prior to the delivery of the securities representing such investments to the Treasurer or qualified trustee.

Concentration of Credit Risk: The District places no limit on the amount that may be invested in any one issuer. The following table includes the percentage of each investment type held by the District at June 30, 2021:

NOTES TO THE FINANCIAL STATEMENTS FOR THE FISCAL YEAR ENDED JUNE 30, 2021

NOTE 4 - DEPOSITS AND INVESTMENTS - (Continued)

	Carrying	
<u>Investment type</u>	 value	% of total
STAR Ohio	\$ 8,545,485	73.48
U.S. governmental money market mutual fund	220,970	1.90
Negotiable CDs	2,563,000	22.04
FHLB	 300,000	2.58
Total investments	\$ 11,629,455	100.00

D. Reconciliation of Cash to the Financial Statements

The following is a reconciliation of cash as reported in the note above to cash as reported on the financial statements as of June 30, 2021:

<u>Cash per note</u>	
Carrying amount of deposits	\$ 582,096
Cash and cash equivalents with fiscal agent	1,874,724
Investments	 11,629,455
Total	\$ 14,086,275
Cash per financial statements	
Governmental funds	\$ 12,133,395
Internal service fund	 1,952,880
Total	\$ 14,086,275

NOTE 5 - PROPERTY TAXES

Property taxes are levied and assessed on a calendar year basis while the District fiscal year runs from July through June. First half tax collections are received by the District in the second half of the fiscal year. Second half tax distributions occur in the first half of the following fiscal year.

Property taxes include amounts levied against all real property and public utility property. Real property tax revenues received in calendar year 2021 represent the collection of calendar year 2020 taxes. Real property taxes received in calendar year 2021 were levied after April 1, 2020, on the assessed values as of January 1, 2020, the lien date. Assessed values for real property taxes are established by State statute at 35 percent of appraised market value. Real property taxes are payable annually or semiannually. If paid annually, payment is due December 31; if paid semiannually, the first payment is due December 31, with the remainder payable by June 20. Under certain circumstances, State statute permits alternate payment dates to be established.

Public utility property tax revenues received in calendar year 2021 represent the collection of calendar year 2020 taxes. Public utility real and personal property taxes received in calendar year 2021 became a lien on December 31, 2019, were levied after April 1, 2020, and are collected with real property taxes. Public utility real property is assessed at 35 percent of true value; public utility tangible personal property is currently assessed at varying percentages of true value.

The District receives property taxes from Sandusky, Seneca and Wood Counties. The County Auditor periodically advances to the District its portion of the taxes collected. Second-half real property tax payments collected by the County by June 30, 2021, are available to finance fiscal year 2021 operations. The amount available as an advanced can vary based on the date the tax bills are sent.

The assessed values upon which the fiscal year 2021 taxes were collected are:

NOTES TO THE FINANCIAL STATEMENTS FOR THE FISCAL YEAR ENDED JUNE 30, 2021

NOTE 5 - PROPERTY TAXES - (Continued)

	2020 Second	2021 First			
	Half Collections	Half Collections			
	Amount Percent	Amount Percent			
Agricultural/residential					
and other real estate	\$ 174,889,490 93.18	\$ 171,451,600 92.93			
Public utility personal	12,799,620 6.82	13,049,000 7.07			
Total	<u>\$ 187,689,110</u> <u>100.00</u>	<u>\$ 184,500,600</u> <u>100.00</u>			
Tax rate per \$1,000 of assessed valuation	\$40.00	\$40.00			

NOTE 6 - INCOME TAXES

The District levies a voted tax of 1.5 percent for general operations on the income of residents and of estates. The continuous tax levy was effective on January 1, 2008. Employers of residents are required to withhold income tax on compensation and remit the tax to the State. Taxpayers are required to file an annual return. The State makes quarterly distributions to the District after withholding amounts for administrative fees and estimated refunds. Income tax revenue is credited to the General fund.

NOTE 7 - OTHER EMPLOYEE BENEFITS

A. Compensated Absences

The criteria for determining vacation and sick leave benefits are derived from negotiated agreements and State laws. Classified employees earn ten to twenty days of vacation per fiscal year, depending upon length of service. Accumulated unused vacation time is paid to classified employees upon termination of employment. Teachers do not earn vacation time.

Teachers, administrators, and classified employees earn sick leave at a rate of one and one-fourth days per month. Sick leave may be accumulated up to a maximum of two hundred sixty-five days for classified employees and two-hundred-seventy-one days for certified employees. Upon retirement, payment is made for one-fourth of accrued but unused sick leave credit up to a maximum of sixty-six and one-fourth days for classified employees and sixty-five days for certified employees.

B. Employee Insurance Benefits

The District offers medical and dental insurance to all employees through self-insurance programs. The District offers life insurance through Dearborn National Life Insurance Company.

NOTE 8 - LONG-TERM OBLIGATIONS

During fiscal year 2021, the following changes occurred in governmental activities long-term obligations. The outstanding bond premiums at June 30, 2020 have been restated to properly reflect the balances as of that date.

NOTES TO THE FINANCIAL STATEMENTS FOR THE FISCAL YEAR ENDED JUNE 30, 2021

NOTE 8 - LONG-TERM OBLIGATIONS - (Continued)

		Balance						Balance	Aı	mounts	
	(Outstanding					(Outstanding	Ι	Oue in	
	_	06/30/20	Additions		_	Reductions		06/30/21		One Year	
Governmental activities:											
General Long-Term Obligation Bonds:											
School Improvement Refunds Bonds,											
FY 2016-1											
Serial Bonds - 4%	\$	3,475,000	\$	-	\$	-	\$	3,475,000	\$	-	
Bond Premium		556,759		-		-		556,759		-	
School Improvement Refunds Bonds,											
FY 2016-2											
Serial Bonds - 1.5-4%		4,480,000		-		(355,000)		4,125,000		355,000	
Bond Premium		550,108		-		(43,591)		506,517		-	
School Improvement Refunds Bonds,											
FY 2017											
Serial Bonds - 2-5%		2,170,000		-		(395,000)		1,775,000	4	415,000	
Term Bonds 3-4%		2,910,000		-		-		2,910,000		-	
Bond Premium		294,716			_	(22,916)		271,800			
Total general obligation											
bonds payable	\$	14,436,583	\$		\$	(816,507)	\$	13,620,076	\$ '	770,000	

<u>FY 2016-1 School Improvement Refunding Bonds</u> - On March 23, 2016, the District issued general obligation bonds, in the amount of \$3,475,000, to partially refund bonds previously issued in fiscal year 2008 for improving and constructing school buildings and facilities. The refunding bond issue consisted of serial bonds. The bonds were issued for a seventeen fiscal year period, with maturity in fiscal year 2033. The bonds are being retired through the Bond Retirement debt service fund.

The serial bonds are subject to prior redemption on or after July 15, 2026, by and at the sole option of the District, either in whole on any date or in part on any interest payment date, and in integral multiples of \$5,000, at 100 percent of the principal amount redeemed plus accrued interest to the redemption date.

The refunded bonds are fully retired.

FY 2016-2 School Improvement Refunding Bonds - On March 23, 2016, the District issued general obligation bonds, in the amount of \$5,200,000, to partially refund bonds previously issued in fiscal year 2008 for improving and constructing school buildings and facilities. The refunding bond issue consisted of serial bonds. The bonds were issued for a fifteen fiscal year period, with maturity in fiscal year 2031. The bonds are being retired through the Bond Retirement debt service fund. The serial bonds are subject to prior redemption on or after July 15, 2026, by and at the sole option of the District, either in whole on any date or in part on any interest payment date, and in integral multiples of \$5,000, at 100 percent of the principal amount redeemed plus accrued interest to the redemption date.

The refunded bonds are fully retired.

<u>FY 2017 School Improvement Refunding Bonds</u> - On June 29, 2017, the District issued general obligation bonds, in the amount of \$5,955,000, to partially refund bonds previously issued in fiscal year 2008 for improving and constructing school buildings and facilities. The refunding bond issue included serial and term bonds, in the original amount of \$3,045,000 and \$2,910,000, respectively. The bonds were issued for a nineteen fiscal year period, with maturity in fiscal year 2036. The bonds are being retired through the Bond Retirement debt service fund.

NOTES TO THE FINANCIAL STATEMENTS FOR THE FISCAL YEAR ENDED JUNE 30, 2021

NOTE 8 - LONG-TERM OBLIGATIONS - (Continued)

The bonds maturing on January 15, 2030, are subject to mandatory sinking fund redemption, at a redemption price equal to 100 percent of the principal amount redeemed plus accrued interest to the date of redemption, on January 15 in the years and the respective principal amounts as follows:

Fiscal	
Year Ended	Amount
2026	\$ 95,000
2027	100,000
2028	100,000
2029	100,000

The remaining principal, in the amount of \$105,000, will be paid at stated maturity on January 15, 2030.

The bonds maturing on January 15, 2036, are subject to mandatory sinking fund redemption, at a redemption price equal to 100 percent of the principal amount redeemed plus accrued interest to the date of redemption, on January 15 in the years and the respective principal amounts as follows:

Fiscal		
Year Ended	Amount	-
2031	\$ 115,000	0
2032	120,000	0
2033	120,000	0
2034	665,000	0
2035	685,000	0

The remaining principal, in the amount of \$705,000, will be paid at stated maturity on January 15, 2036.

The serial bonds are subject to prior redemption on or after July 15, 2026, by and at the sole option of the District, either in whole on any date or in part on any interest payment date, and in integral multiples of \$5,000, at 100 percent of the principal amount redeemed plus accrued interest to the redemption date.

The refunded bonds are fully retired.

The District's overall debt margin was \$5,357,701 with an unvoted debt margin of \$184,501 at June 30, 2021.

Principal and interest requirements to retire general long-term obligations outstanding at June 30, 2021, were as follows:

Fiscal Year Ending	General Obligation Bonds						
June 30,		<u>Principal</u>	Interest			Total	
2022	\$	770,000	\$	435,588	\$	1,205,588	
2023		800,000		410,569		1,210,569	
2024		820,000		379,875		1,199,875	
2025		860,000		349,750		1,209,750	
2026		870,000		319,900		1,189,900	
2027 -2031		4,895,000		1,038,575		5,933,575	
2032 - 2036	_	3,270,000		263,475		3,533,475	
Total	\$	12,285,000	\$	3,197,732	\$	15,482,732	

NOTES TO THE FINANCIAL STATEMENTS FOR THE FISCAL YEAR ENDED JUNE 30, 2021

NOTE 9 - RISK MANAGEMENT

The District is exposed to various risks of loss related to torts; theft of, damage to, and destruction of assets; errors and omissions; injuries to employees; and natural disasters. During fiscal year 2021, the District contracted for the following insurance coverage.

Coverage provided by the Ohio School Plan is as follows:

General District Liability	
Per Occurrence	\$ 1,000,000
Total per Year	3,000,000
Automobile Liability	1,000,000
Buildings and Contents	45,577,638

Settled claims have not exceeded this commercial coverage in any of the past three years and there has been no significant reduction in insurance coverage from the prior fiscal year.

For fiscal year 2021, the District participated in the Ohio School Plan (Plan), an insurance purchasing pool. Each participant enters into an individual agreement with the Plan for insurance coverage and pays annual premiums to the Plan based on the types and limits of coverage and deductibles selected by the participant.

The District participated in the Ohio School Boards Association Workers' Compensation Group Rating Plan (GRP), an insurance purchasing pool. The intent of the GRP is to achieve the benefit of a reduced premium for the District by virtue of its grouping and representation with other participants in the GRP. The workers' compensation experience of the participants is calculated as one experience and a common premium rate is applied to all participants in the GRP. Each participant pays its workers' compensation premium to the State based on the rate for the GRP rather than its individual rate.

Participation in the GRP is limited to participants that can meet the GRP's selection criteria. The firm of Gates McDonald & Co. provides administrative, cost control, and actuarial services to the GRP.

The District offers dental insurance to all employees through a self-insured program. All funds of the District participated in the program and made payments to the Self Insurance internal service fund based on actuarial estimates of the amounts needed to pay prior and current year claims. The internal service fund covers claims up to \$1,500 per individual annually. Settled claims have not exceeded this coverage for the past three years. There is no stop-loss coverage.

The District offers medical and drug insurance to all employees through a self-insured program through the Internal Service Fund. The District's third party administrator is the Jefferson Health Plan. The District purchased stop loss insurance for claims in excess of \$500,000 per individual and \$1,000,000 total aggregate annually. The District's self-insured deductible is \$50,000. Amounts between \$50,000 and \$500,000 are paid from a shared risk pool. Settled claims have not exceeded this coverage for the past three years.

NOTE 10 - DEFINED BENEFIT PENSION PLANS

The Statewide retirement systems provide both pension benefits and other postemployment benefits (OPEB).

Net Pension Liability/Net OPEB Liability/Asset

Pensions and OPEB are a component of exchange transactions—between an employer and its employees—of salaries and benefits for employee services. Pensions/OPEB are provided to an employee—on a deferred-payment basis—as part of the total compensation package offered by an employer for employee services each financial period.

NOTES TO THE FINANCIAL STATEMENTS FOR THE FISCAL YEAR ENDED JUNE 30, 2021

NOTE 10 - DEFINED BENEFIT PENSION PLANS - (Continued)

The net pension/OPEB liability (asset) represent the District's proportionate share of each pension/OPEB plan's collective actuarial present value of projected benefit payments attributable to past periods of service, net of each pension/OPEB plan's fiduciary net position. The net pension/OPEB liability (asset) calculation is dependent on critical long-term variables, including estimated average life expectancies, earnings on investments, cost of living adjustments and others. While these estimates use the best information available, unknowable future events require adjusting these estimates annually.

Ohio Revised Code limits the District's obligation for this liability to annually required payments. The District cannot control benefit terms or the manner in which pensions/OPEB are financed; however, the District does receive the benefit of employees' services in exchange for compensation including pension and OPEB.

GASB 68/75 assumes the liability is solely the obligation of the employer, because (1) they benefit from employee services; and (2) State statute requires funding to come from these employers. All pension contributions to date have come solely from these employers (which also includes pension costs paid in the form of withholdings from employees). The retirement systems may allocate a portion of the employer contributions to provide for these OPEB benefits. In addition, health care plan enrollees pay a portion of the health care costs in the form of a monthly premium. State statute requires the retirement systems to amortize unfunded pension liabilities within 30 years. If the pension amortization period exceeds 30 years, each retirement system's board must propose corrective action to the State legislature. Any resulting legislative change to benefits or funding could significantly affect the net pension/OPEB liability (asset). Resulting adjustments to the net pension/OPEB liability (asset) would be effective when the changes are legally enforceable. The Ohio revised Code permits, but does not require the retirement systems to provide healthcare to eligible benefit recipients.

The remainder of this note includes the required pension disclosures. See Note 11 for the required OPEB disclosures.

Plan Description - School Employees Retirement System (SERS)

Plan Description - The District non-teaching employees participate in SERS, a cost-sharing multiple-employer defined benefit pension plan administered by SERS. SERS provides retirement, disability and survivor benefits, annual cost-of-living adjustments, and death benefits to plan members and beneficiaries. Authority to establish and amend benefits is provided by Ohio Revised Code Chapter 3309. SERS issues a publicly available, stand-alone financial report that includes financial statements, required supplementary information and detailed information about SERS' fiduciary net position. That report can be obtained by visiting the SERS website at www.ohsers.org under Employers/Audit Resources.

Age and service requirements for retirement are as follows:

	Eligible to	Eligible to
	Retire on or before	Retire after
	August 1, 2017 *	August 1, 2017
Full benefits	Age 65 with 5 years of services credit: or Any age with 30 years of service credit	Age 67 with 10 years of service credit; or Age 57 with 30 years of service credit
Actuarially reduced benefits	Age 60 with 5 years of service credit; or Age 55 with 25 years of service credit	Age 62 with 10 years of service credit; or Age 60 with 25 years of service credit

^{*} Members with 25 years of service credit as of August 1, 2017 will be included in this plan.

Annual retirement benefits are calculated based on final average salary multiplied by a percentage that varies based on years of service; 2.2% for the first thirty years of service and 2.5% for years of service credit over 30. Final average salary is the average of the highest three years of salary.

NOTES TO THE FINANCIAL STATEMENTS FOR THE FISCAL YEAR ENDED JUNE 30, 2021

NOTE 10 - DEFINED BENEFIT PENSION PLANS - (Continued)

Effective January 1, 2018, SERS cost-of-living adjustment (COLA) changed from a fixed 3% annual increase to one based on the Consumer Price Index (CPI-W) with a cap of 2.5% and a floor of 0%. SERS also has the authority to award or suspend the COLA, or to adjust the COLA above or below CPI-W. SERS suspended the COLA increases for 2018, 2019 and 2020 for current retirees, and confirmed their intent to implement a four-year waiting period for the start of a COLA for future retirees. For 2021, the COLA was 0.5%.

Funding Policy - Plan members are required to contribute 10% of their annual covered salary and the District is required to contribute 14% of annual covered payroll. The contribution requirements of plan members and employers are established and may be amended by the SERS' Retirement Board up to statutory maximum amounts of 10% for plan members and 14% for employers. The Retirement Board, acting with the advice of the actuary, allocates the employer contribution rate among four of the System's funds (Pension Trust Fund, Death Benefit Fund, Medicare B Fund, and Health Care Fund). For the fiscal year ended June 30, 2021, the allocation to pension, death benefits, and Medicare B was 14.0%.

The District's contractually required contribution to SERS was \$291,110 for fiscal year 2021.

Plan Description - State Teachers Retirement System (STRS)

Plan Description - Licensed teachers participate in STRS, a cost-sharing multiple-employer public employee retirement system administered by STRS. STRS provides retirement and disability benefits to members and death and survivor benefits to beneficiaries. STRS issues a stand-alone financial report that includes financial statements, required supplementary information and detailed information about STRS' fiduciary net position. That report can be obtained by writing to STRS, 275 East Broad Street, Columbus, Ohio 43215-3771, by calling (888) 227-7877, or by visiting the STRS website at www.strsoh.org.

New members have a choice of three retirement plans: a Defined Benefit (DB) Plan, a Defined Contribution (DC) Plan and a Combined (CO) Plan. Benefits are established by Ohio Revised Code Chapter 3307. The DB Plan offers an annual retirement allowance based on final average salary multiplied by a percentage that varies based on years of service. Effective August 1, 2015, the calculation will be 2.2% of final average salary for the five highest years of earnings multiplied by all years of service. Effective July 1, 2017, the cost-of-living adjustment was reduced to zero. Members are eligible to retire at age 60 with five years of qualifying service credit, or age 55 with 28 years of service, or 33 years of service regardless of age. Eligibility changes will be phased in until August 1, 2026, when retirement eligibility for unreduced benefits will be five years of service credit and age 65, or 35 years of service credit and at least age 60.

The DC Plan allows members to place all of their member contributions and 9.53% of the 14% employer contributions into an investment account. Investment allocation decisions are determined by the member. The remaining 4.47% of the 14% employer rate is allocated to the defined benefit unfunded liability. A member is eligible to receive a retirement benefit at age 50 and termination of employment. The member may elect to receive a lifetime monthly annuity or a lump sum withdrawal.

The Combined Plan offers features of both the DB Plan and the DC Plan. In the Combined Plan, 12% of the 14% member rate goes to the DC Plan and the remaining 2% is applied to the DB Plan. Member contributions to the DC Plan are allocated among investment choices by the member, and contributions to the DB Plan from the employer and the member are used to fund the defined benefit payment at a reduced level from the regular DB Plan. The defined benefit portion of the Combined Plan payment is payable to a member on or after age 60 with five years of service. The defined contribution portion of the account may be taken as a lump sum payment or converted to a lifetime monthly annuity after termination of employment at age 50 and after termination of employment.

New members who choose the DC Plan or Combined Plan will have another opportunity to reselect a permanent plan during their fifth year of membership. Members may remain in the same plan or transfer to another STRS plan.

NOTES TO THE FINANCIAL STATEMENTS FOR THE FISCAL YEAR ENDED JUNE 30, 2021

NOTE 10 - DEFINED BENEFIT PENSION PLANS - (Continued)

The optional annuitization of a member's defined contribution account or the defined contribution portion of a member's Combined Plan account to a lifetime benefit results in STRS bearing the risk of investment gain or loss on the account. STRS has therefore included all three plan options as one defined benefit plan for GASB 68 reporting purposes.

A DB or Combined Plan member with five or more years of credited service who is determined to be disabled may qualify for a disability benefit. Eligible survivors of members who die before service retirement may qualify for monthly benefits. New members on or after July 1, 2013, must have at least ten years of qualifying service credit to apply for disability benefits. Members in the DC Plan who become disabled are entitled only to their account balance. If a member of the DC Plan dies before retirement benefits begin, the member's designated beneficiary is entitled to receive the member's account balance.

Funding Policy - Employer and member contribution rates are established by the State Teachers Retirement Board and limited by Chapter 3307 of the Ohio Revised Code. For fiscal year 2021, plan members were required to contribute 14% of their annual covered salary. The District was required to contribute 14%; the entire 14% was the portion used to fund pension obligations. The fiscal year 2021 contribution rates were equal to the statutory maximum rates.

The District's contractually required contribution to STRS was \$694,710 for fiscal year 2021.

Net Pension Liability

The net pension liability was measured as of June 30, 2020, and the total pension liability used to calculate the net pension liability was determined by an actuarial valuation as of that date. The District's proportion of the net pension liability was based on the District's share of contributions to the pension plan relative to the projected contributions of all participating entities.

Following is information related to the proportionate share:

	SERS	STRS	Total
Proportion of the net pension			
liability prior measurement date	0.05875890	0% 0.03922714%	
Proportion of the net pension			
liability current measurement date	0.05669800	0.03941795%	
Change in proportionate share	-0.00206090	0.00019081%	
Proportionate share of the net		<u> </u>	
pension liability	\$ 3,750,12	25 \$ 9,537,741	\$ 13,287,866

Actuarial Assumptions - SERS

SERS' total pension liability was determined by their actuaries in accordance with GASB Statement No. 67, as part of their annual actuarial valuation for each defined benefit retirement plan. Actuarial valuations of an ongoing plan involve estimates of the value of reported amounts (e.g., salaries, credited service) and assumptions about the probability of occurrence of events far into the future (e.g., mortality, disabilities, retirements, employment termination). Actuarially determined amounts are subject to continual review and potential modifications, as actual results are compared with past expectations and new estimates are made about the future.

Projections of benefits for financial reporting purposes are based on the substantive plan (the plan as understood by the employers and plan members) and include the types of benefits provided at the time of each valuation and the historical pattern of sharing benefit costs between the employers and plan members to that point. The projection of benefits for financial reporting purposes does not explicitly incorporate the potential effects of legal or contractual funding limitations.

NOTES TO THE FINANCIAL STATEMENTS FOR THE FISCAL YEAR ENDED JUNE 30, 2021

NOTE 10 - DEFINED BENEFIT PENSION PLANS - (Continued)

Actuarial calculations reflect a long-term perspective. For a newly hired employee, actuarial calculations will take into account the employee's entire career with the employer and also take into consideration the benefits, if any, paid to the employee after termination of employment until the death of the employee and any applicable contingent annuitant. In many cases actuarial calculations reflect several decades of service with the employer and the payment of benefits after termination.

Key methods and assumptions used in calculating the total pension liability in the latest actuarial valuation, prepared as of June 30, 2020, are presented below:

Wage inflation

Future salary increases, including inflation

COLA or ad hoc COLA

Investment rate of return

Actuarial cost method

3.00%

3.50% to 18.20%

2.50%

7.50% net of investment expense, including inflation

Entry age normal (level percent of payroll)

For 2020, the mortality rates were based on the RP-2014 Blue Collar Mortality Table with fully generational projection and a five-year age set-back for both males and females. Mortality among service retired members, and beneficiaries were based upon the RP-2014 Blue Collar Mortality Table with fully generational projection with Scale BB, 120% of male rates, and 110% of female rates. Mortality among disabled members was based upon the RP-2000 Disabled Mortality Table, 90% for male rates and 100% for female rates, set back five years is used for the period after disability retirement.

The most recent experience study was completed for the five year period ended June 30, 2015.

The long-term return expectation for the Pension Plan Investments has been determined using a building-block approach and assumes a time horizon, as defined in SERS' *Statement of Investment Policy*. A forecasted rate of inflation serves as the baseline for the return expectation. Various real return premiums over the baseline inflation rate have been established for each asset class. The long-term expected nominal rate of return has been determined by calculating a weighted average of the expected real return premiums for each asset class, adding the projected inflation rate, and adding the expected return from rebalancing uncorrelated asset classes.

The target allocation and best estimates of arithmetic real rates of return for each major asset class are summarized in the following table:

	Target	Long-Term Expected
Asset Class	Allocation	Real Rate of Return
Cash	2.00 %	1.85 %
US Equity	22.50	5.75
International Equity	22.50	6.50
Fixed Income	19.00	2.85
Private Equity	12.00	7.60
Real Assets	17.00	6.60
Multi-Asset Strategies	5.00	6.65
Total	100.00 %	

NOTES TO THE FINANCIAL STATEMENTS FOR THE FISCAL YEAR ENDED JUNE 30, 2021

NOTE 10 - DEFINED BENEFIT PENSION PLANS - (Continued)

Discount Rate - The total pension liability was calculated using the discount rate of 7.50%. The projection of cash flows used to determine the discount rate assumed the contributions from employers and from the members would be computed based on contribution requirements as stipulated by State statute. Projected inflows from investment earnings were calculated using the long-term assumed investment rate of return (7.50%). Based on those assumptions, the plan's fiduciary net position was projected to be available to make all future benefit payments of current plan members. Therefore, the long-term expected rate of return on pension plan investments was applied to all periods of projected benefits to determine the total pension liability.

Sensitivity of the District's Proportionate Share of the Net Pension Liability to Changes in the Discount Rate - Net pension liability is sensitive to changes in the discount rate, and to illustrate the potential impact the following table presents the net pension liability calculated using the discount rate of 7.50%, as well as what each plan's net pension liability would be if it were calculated using a discount rate that is one percentage point lower (6.50%), or one percentage point higher (8.50%) than the current rate.

				Current		
	1% Decrease		Discount Rate		1% Increase	
District's proportionate share		_				_
of the net pension liability	\$	5,137,214	\$	3,750,125	\$	2,586,332

Actuarial Assumptions - STRS

Key methods and assumptions used in the latest actuarial valuation, reflecting experience study results used in the July 1, 2020, actuarial valuation are presented below:

	July 1, 2020			
Inflation	2.50%			
Projected salary increases	12.50% at age 20 to			
	2.50% at age 65			
Investment rate of return	7.45%, net of investment expenses, including inflation			
Payroll increases	3.00%			
Cost-of-living adjustments (COLA)	0.00%			

For the July 1, 2020, actuarial valuation, post-retirement mortality rates for healthy retirees are based on the RP-2014 Annuitant Mortality Table with 50% of rates through age 69, 70% of rates between ages 70 and 79, 90% of rates between ages 80 and 84, and 100% of rates thereafter, projected forward generationally using mortality improvement scale MP-2016. Post-retirement disabled mortality rates are based on the RP-2014 Disabled Mortality Table with 90% of rates for males and 100% of rates for females, projected forward generationally using mortality improvement scale MP-2016. Pre-retirement mortality rates are based on RP-2014 Employee Mortality Table, projected forward generationally using mortality improvement scale MP-2016.

Actuarial assumptions used in the July 1, 2020 valuation are based on the results of an actuarial experience study for the period July 1, 2011 through June 30, 2016.

NOTES TO THE FINANCIAL STATEMENTS FOR THE FISCAL YEAR ENDED JUNE 30, 2021

NOTE 10 - DEFINED BENEFIT PENSION PLANS - (Continued)

STRS Ohio's investment consultant develops an estimate range for the investment return assumption based on the target allocation adopted by the Retirement Board. The target allocation and long-term expected rate of return for each major asset class are summarized as follows:

Asset Class	Target Allocation	Long-Term Expected Real Rate of Return *
Domestic Equity	28.00 %	7.35 %
International Equity	23.00	7.55
Alternatives	17.00	7.09
Fixed Income	21.00	3.00
Real Estate	10.00	6.00
Liquidity Reserves	1.00	2.25
Total	100.00 %	

^{**10-}Year geometric nominal returns, which include the real rate of return and inflation of 2.25% and does not include investment expenses. Over a 30-year period, STRS' investment consultant indicates that the above target allocations should generate a return above the actuarial rate of return, without net value added by management.

Discount Rate - The discount rate used to measure the total pension liability was 7.45% as of June 30, 2020. The projection of cash flows used to determine the discount rate assumes member and employer contributions will be made at the statutory contribution rates in accordance with rate increases described above. For this purpose, only employer contributions that are intended to fund benefits of current plan members and their beneficiaries are included. Projected employer contributions that are intended to fund the service costs of future plan members and their beneficiaries, as well as projected contributions from future plan members, are not included. Based on those assumptions, STRS' fiduciary net position was projected to be available to make all projected future benefit payments to current plan members as of June 30, 2020. Therefore, the long-term expected rate of return on pension plan investments of 7.45% was applied to all periods of projected benefit payment to determine the total pension liability as of June 30, 2020.

Sensitivity of the District's Proportionate Share of the Net Pension Liability to Changes in the Discount Rate - The following table presents the District's proportionate share of the net pension liability calculated using the current period discount rate assumption of 7.45%, as well as what the District's proportionate share of the net pension liability would be if it were calculated using a discount rate that is one-percentage-point lower (6.45%) or one-percentage-point higher (8.45%) than the current rate:

		Current					
	19	1% Decrease Discount Rate			1% Increase		
District's proportionate share							
of the net pension liability	\$	13,580,083	\$	9,537,741	\$	6,112,193	

NOTES TO THE FINANCIAL STATEMENTS FOR THE FISCAL YEAR ENDED JUNE 30, 2021

NOTE 11 - DEFINED BENEFIT OPEB PLANS

Net OPEB Liability/Asset

See Note 10 for a description of the net OPEB liability (asset).

Plan Description - School Employees Retirement System (SERS)

Health Care Plan Description - The District contributes to the SERS Health Care Fund, administered by SERS for non-certificated retirees and their beneficiaries. For GASB 75 purposes, this plan is considered a cost-sharing other postemployment benefit (OPEB) plan. SERS' Health Care Plan provides healthcare benefits to eligible individuals receiving retirement, disability, and survivor benefits, and to their eligible dependents. Members who retire after June 1, 1986, need 10 years of service credit, exclusive of most types of purchased credit, to qualify to participate in SERS' health care coverage. In addition to age and service retirees, disability benefit recipients and beneficiaries who are receiving monthly benefits due to the death of a member or retiree, are eligible for SERS' health care coverage. Most retirees and dependents choosing SERS' health care coverage are over the age of 65 and therefore enrolled in a fully insured Medicare Advantage plan; however, SERS maintains a traditional, self-insured preferred provider organization for its non-Medicare retiree population. For both groups, SERS offers a self-insured prescription drug program. Health care is a benefit that is permitted, not mandated, by statute. The financial report of the Plan is included in the SERS Comprehensive Annual Financial Report which can be obtained on SERS' website at www.ohsers.org under Employers/Audit Resources.

Access to health care for retirees and beneficiaries is permitted in accordance with Section 3309 of the Ohio Revised Code. The Health Care Fund was established and is administered in accordance with Internal Revenue Code Section 105(e). SERS' Retirement Board reserves the right to change or discontinue any health plan or program. Active employee members do not contribute to the Health Care Plan. The SERS Retirement Board established the rules for the premiums paid by the retirees for health care coverage for themselves and their dependents or for their surviving beneficiaries. Premiums vary depending on the plan selected, qualified years of service, Medicare eligibility, and retirement status.

Funding Policy - State statute permits SERS to fund the health care benefits through employer contributions. Each year, after the allocation for statutorily required pensions and benefits, the Retirement Board may allocate the remainder of the employer contribution of 14% of covered payroll to the Health Care Fund in accordance with the funding policy. For the fiscal year ended June 30, 2021, SERS did not allocate any employer contributions to post-employment health care. An additional health care surcharge on employers is collected for employees earning less than an actuarially determined minimum compensation amount, pro-rated if less than a full year of service credit was earned. For fiscal year 2021, this amount was \$23,000. Statutes provide that no employer shall pay a health care surcharge greater than 2% of that employer's SERS-covered payroll; nor may SERS collect in aggregate more than 1.5% of the total statewide SERS-covered payroll for the health care surcharge. For fiscal year 2021, the District's surcharge obligation was \$34,773.

The surcharge added to the allocated portion of the 14% employer contribution rate is the total amount assigned to the Health Care Fund. The District's contractually required contribution to SERS was \$34,773 for fiscal year 2021.

Plan Description - State Teachers Retirement System (STRS)

Plan Description – The State Teachers Retirement System of Ohio (STRS) administers a cost-sharing Health Plan administered for eligible retirees who participated in the defined benefit or combined pension plans offered by STRS. Ohio law authorizes STRS to offer this plan. Benefits include hospitalization, physicians' fees, prescription drugs and partial reimbursement of monthly Medicare Part B premiums. Medicare Part B premium reimbursements will be discontinued effective January 1, 2021. The Plan is included in the report of STRS which can be obtained by visiting www.strsoh.org or by calling (888) 227-7877.

NOTES TO THE FINANCIAL STATEMENTS FOR THE FISCAL YEAR ENDED JUNE 30, 2021

NOTE 11 - DEFINED BENEFIT OPEB PLANS - (Continued)

Funding Policy – Ohio Revised Code Chapter 3307 authorizes STRS to offer the Plan and gives the Retirement Board discretionary authority over how much, if any, of the health care costs will be absorbed by STRS. Active employee members do not contribute to the Health Care Plan. Nearly all health care plan enrollees, for the most recent year, pay a portion of the health care costs in the form of a monthly premium. Under Ohio law, funding for post-employment health care may be deducted from employer contributions, currently 14% of covered payroll. For the fiscal year ended June 30, 2021, STRS did not allocate any employer contributions to post-employment health care.

Net OPEB Liability/Asset

The net OPEB liability/asset was measured as of June 30, 2020, and the total OPEB liability/asset used to calculate the net OPEB liability/asset was determined by an actuarial valuation as of that date. The District's proportion of the net OPEB liability/asset was based on the District's share of contributions to the respective retirement systems relative to the contributions of all participating entities.

Following is information related to the proportionate share:

		SERS		STRS	Total
Proportion of the net OPEB					
liability/asset prior measurement date	0	.06001890%	0.	.03922714%	
Proportion of the net OPEB					
liability/asset current measurement date	0	.05878420%	0.	.03941795%	
Change in proportionate share	- <u>0</u>	.00123470%	0.	.00019081%	
Proportionate share of the net	_				
OPEB liability	\$	1,277,573	\$	-	\$ 1,277,573
Proportionate share of the net					
OPEB asset	\$	-	\$	(692,770)	\$ (692,770)

Actuarial Assumptions - SERS

The total OPEB liability is determined by SERS' actuaries in accordance with GASB Statement No. 74, as part of their annual actuarial valuation for each retirement plan. Actuarial valuations of an ongoing plan involve estimates of the value of reported amounts (e.g., salaries, credited service) and assumptions about the probability of occurrence of events far into the future (e.g., mortality, disabilities, retirements, employment terminations). Actuarially determined amounts are subject to continual review and potential modifications, as actual results are compared with past expectations and new estimates are made about the future.

Projections of benefits for financial reporting purposes are based on the substantive plan (the plan as understood by the employers and plan members) and include the types of benefits provided at the time of each valuation and the historical pattern of sharing benefit costs between the employers and plan members to that point. The projection of benefits for financial reporting purposes does not explicitly incorporate the potential effects of legal or contractual funding limitations.

Actuarial calculations reflect a long-term perspective. For a newly hired employee, actuarial calculations will take into account the employee's entire career with the employer and also take into consideration the benefits, if any, paid to the employee after termination of employment until the death of the employee and any applicable contingent annuitant. In many cases, actuarial calculations reflect several decades of service with the employer and the payment of benefits after termination.

NOTES TO THE FINANCIAL STATEMENTS FOR THE FISCAL YEAR ENDED JUNE 30, 2021

NOTE 11 - DEFINED BENEFIT OPEB PLANS - (Continued)

Key methods and assumptions used in calculating the total OPEB liability in the latest actuarial valuation date of June 30, 2020 are presented below:

Wage inflation	3.00%
Future salary increases, including inflation	3.50% to 18.20%
Investment rate of return	7.50% net of investment
	expense, including inflation
Municipal bond index rate:	
Measurement date	2.45%
Prior measurement date	3.13%
Single equivalent interest rate, net of plan investment expense,	
including price inflation:	
Measurement date	2.63%
Prior measurement date	3.22%
Medical trend assumption:	
Measurement date	
Medicare	5.25 to 4.75%
Pre-Medicare	7.00 to 4.75%
Prior measurement date	
Medicare	5.25 to 4.75%
Pre-Medicare	7.00 to 4.75%

Mortality rates were based on the RP-2014 Blue Collar Mortality Table with fully generational projection and Scale BB, 120% of male rates and 110% of female rates. RP-2000 Disabled Mortality Table with 90% for male rates and 100% for female rates set back five years.

The most recent experience study was completed for the five year period ended June 30, 2015.

The long-term expected rate of return on plan assets is reviewed as part of the actuarial five-year experience study. The most recent study covers fiscal years 2010 through 2015, and was adopted by the Board on April 21, 2016. Several factors are considered in evaluating the long-term rate of return assumption including long-term historical data, estimates inherent in current market data, and a log-normal distribution analysis in which best-estimate ranges of expected future real rates of return were developed by the investment consultant for each major asset class. These ranges were combined to produce the long-term expected rate of return, 7.50%, by weighting the expected future real rates of return by the target asset allocation percentage and then adding expected inflation. The capital market assumptions developed by the investment consultant are intended for use over a 10-year horizon and may not be useful in setting the long-term rate of return for funding pension plans which covers a longer timeframe. The assumption is intended to be a long-term assumption and is not expected to change absent a significant change in the asset allocation, a change in the inflation assumption, or a fundamental change in the market that alters expected returns in future years.

NOTES TO THE FINANCIAL STATEMENTS FOR THE FISCAL YEAR ENDED JUNE 30, 2021

NOTE 11 - DEFINED BENEFIT OPEB PLANS - (Continued)

The target asset allocation and best estimates of arithmetic real rates of return for each major asset class, as used in the June 30, 2015 five-year experience study, are summarized as follows:

	Target	Long-Term Expected
Asset Class	Allocation	Real Rate of Return
Cash	2.00 %	1.85 %
US Equity	22.50	5.75
International Equity	22.50	6.50
Fixed Income	19.00	2.85
Private Equity	12.00	7.60
Real Assets	17.00	6.60
Multi-Asset Strategies	5.00	6.65
Total	100.00 %	

Discount Rate - The discount rate used to measure the total OPEB liability at June 30, 2020 was 2.63%. The discount rate used to measure total OPEB liability prior to June 30, 2019 was 3.22%. The projection of cash flows used to determine the discount rate assumed that contributions will be made from members and the System at the state statute contribution rate of 2.00% of projected covered employee payroll each year, which includes a 1.50% payroll surcharge and 0.50% of contributions from the basic benefits plan. Based on these assumptions, the OPEB plan's fiduciary net position was projected to become insufficient to make future benefit payments during the fiscal year ending June 30, 2025. Therefore, the long-term expected rate of return on OPEB plan assets was used to present value the projected benefit payments through the fiscal year ending June 30, 2024 and the Fidelity General Obligation 20-year Municipal Bond Index rate of 2.45%, as of June 30, 2020 (i.e. municipal bond rate), was used to present value the projected benefit payments for the remaining years in the projection. A municipal bond rate of 3.13% was used as of June 30, 2019. The total present value of projected benefit payments from all years was then used to determine the single rate of return that was used as the discount rate. The projection of future benefit payments for all current plan members was until the benefit payments ran out.

Sensitivity of the District's Proportionate Share of the Net OPEB Liability to Changes in the Discount Rate and Changes in the Health Care Cost Trend Rates - The net OPEB liability is sensitive to changes in the discount rate and the health care cost trend rate. The following table presents the net OPEB liability of SERS, what SERS' net OPEB liability would be if it were calculated using a discount rate that is 1 percentage point lower (1.63%) and higher (3.63%) than the current discount rate (2.63%). Also shown is what SERS' net OPEB liability would be based on health care cost trend rates that are 1 percentage point lower (6.00% decreasing to 3.75%) and higher (8.00% decreasing to 5.75%) than the current rate (7.00% decreasing to 4.75%).

	Current					
	19	6 Decrease	Dis	count Rate	1% Increase	
District's proportionate share of the net OPEB liability	\$	1,563,718	\$	1,277,573	\$	1,050,089
	19⁄	6 Decrease		Current Trend Rate	19	% Increase
District's proportionate share of the net OPEB liability	\$	1,005,992	\$	1,277,573	\$	1,640,747

NOTES TO THE FINANCIAL STATEMENTS FOR THE FISCAL YEAR ENDED JUNE 30, 2021

NOTE 11 - DEFINED BENEFIT OPEB PLANS - (Continued)

Actuarial Assumptions - STRS

Key methods and assumptions used in the latest actuarial valuation, reflecting experience study results used in the July 1, 2020, actuarial valuation, compared with July 1, 2019, are presented below:

	July 1, 2020		July 1, 2019	
Inflation	2.50%		2.50%	
Projected salary increases	12.50% at age 20 to		12.50% at age 20 to	
	2.50% at age 65		2.50% at age 65	
Investment rate of return	7.45%, net of investment expenses, including inflation		7.45%, net of investment expenses, including inflation	
Payroll increases	3.00%		3.00%	
Cost-of-living adjustments (COLA)	0.00%		0.00%	
Discount rate of return	7.45%		7.45%	
Blended discount rate of return	N/A		N/A	
Health care cost trends				
	Initial	Ultimate	Initial	Ultimate
Medical				
Pre-Medicare	5.00%	4.00%	5.87%	4.00%
Medicare	-6.69%	4.00%	4.93%	4.00%
Prescription Drug				
Pre-Medicare	6.50%	4.00%	7.73%	4.00%
Medicare	11.87%	4.00%	9.62%	4.00%

Projections of benefits include the historical pattern of sharing benefit costs between the employers and retired plan members.

For healthy retirees the mortality rates are based on the RP-2014 Annuitant Mortality Table with 50% of rates through age 69, 70% of rates between ages 70 and 79, 90% of rates between ages 80 and 84, and 100% of rates thereafter, projected forward generationally using mortality improvement scale MP-2016. For disabled retirees, mortality rates are based on the RP-2014 Disabled Mortality Table with 90% of rates for males and 100% of rates for females, projected forward generationally using mortality improvement scale MP-2016.

Actuarial assumptions used in the June 30, 2020 valuation are based on the results of an actuarial experience study for the period July 1, 2011 through June 30, 2016.

Assumption Changes Since the Prior Measurement Date - There were no changes in assumptions since the prior measurement date of June 30, 2019.

Benefit Term Changes Since the Prior Measurement Date - There was no change to the claims costs process. Claim curves were updated to reflect the projected fiscal year end 2021 premium based on June 30, 2020 enrollment distribution. The non-Medicare subsidy percentage was increased effective January 1, 2021 from 1.984% to 2.055% per year of service. The non-Medicare frozen subsidy base premium was increased effective January 1, 2021. The Medicare subsidy percentages were adjusted effective January 1, 2021 to 2.1% for the AMA Medicare plan. The Medicare Part B monthly reimbursement elimination date was postponed indefinitely.

NOTES TO THE FINANCIAL STATEMENTS FOR THE FISCAL YEAR ENDED JUNE 30, 2021

NOTE 11 - DEFINED BENEFIT OPEB PLANS - (Continued)

STRS' investment consultant develops an estimate range for the investment return assumption based on the target allocation adopted by the Retirement Board. The target allocation and long-term expected rate of return for each major asset class are summarized as follows:

Asset Class	Target Allocation	Long-Term Expected Real Rate of Return *
Domestic Equity	28.00 %	7.35 %
International Equity	23.00	7.55
Alternatives	17.00	7.09
Fixed Income	21.00	3.00
Real Estate	10.00	6.00
Liquidity Reserves	1.00	2.25
Total	100.00 %	

^{**10-}Year geometric nominal returns, which include the real rate of return and inflation of 2.25% and does not include investment expenses. Over a 30-year period, STRS' investment consultant indicates that the above target allocations should generate a return above the actuarial rate of return, without net value added by management.

Discount Rate - The discount rate used to measure the total OPEB asset was 7.45% as of June 30, 2020. The projection of cash flows used to determine the discount rate assumes STRS Ohio continues to allocate no employer contributions to the health care fund. Based on these assumptions, the OPEB plan's fiduciary net position was projected to be available to make all projected future benefit payments to current plan members. Therefore, the long-term expected rate of return on health care plan investments of 7.45% was used to measure the total OPEB asset as of June 30, 2020.

Sensitivity of the District's Proportionate Share of the Net OPEB Asset to Changes in the Discount and Health Care Cost Trend Rate - The following table represents the net OPEB asset as of June 30, 2020, calculated using the current period discount rate assumption of 7.45%, as well as what the net OPEB asset would be if it were calculated using a discount rate that is one percentage point lower (6.45%) or one percentage point higher (8.45%) than the current assumption. Also shown is the net OPEB asset as if it were calculated using health care cost trend rates that are one percentage point lower or one percentage point higher than the current health care cost trend rates.

			(Current		
	1%	Decrease	Disc	count Rate	1%	Increase
District's proportionate share of the net OPEB asset	\$	602,755	\$	692,770	\$	769,144
	1%	Decrease		Current rend Rate	1%	Increase
District's proportionate share of the net OPEB asset	\$	764,404	\$	692,770	\$	605,509

NOTES TO THE FINANCIAL STATEMENTS FOR THE FISCAL YEAR ENDED JUNE 30, 2021

NOTE 12 - BUDGETARY BASIS OF ACCOUNTING

Budgetary activity for the year ended June 30, 2021 follows:

Budgeted vs. Actual Receipts

Fund Type	Budg	geted Receipts	Ac	tual Receipts	-	Variance
General	\$	13,664,616	\$	14,159,711	\$	495,095
Special Revenue		2,825,279		2,045,720		(779,559)
Debt Service		1,175,049		1,188,486		13,437
Capital Projects		277,181		331,714		54,533
Internal Service		2,140,000		2,164,234		24,234
Total	\$	20,082,125	\$	19,889,865	\$	(192,260)

Budgeted vs. Actual Disbursements

		Budgeted		Actual	
Fund Type	Dis	sbursements	Di	sbursements	 Variance
General	\$	14,238,242	\$	14,005,118	\$ 233,124
Special Revenue		2,725,999		1,931,039	794,960
Debt Service		1,249,860		1,221,377	28,483
Capital Projects		77,403		58,502	18,901
Internal Service		2,135,000		2,178,545	 (43,545)
Total	\$	20,426,504	\$	19,394,581	\$ 1,031,923

NOTE 13 - CONTINGENCIES

A. Grants

The District received financial assistance from federal and state agencies in the form of grants. The expenditure of funds received under these programs generally requires compliance with terms and conditions specified in the grant agreements and is subject to audit by the grantor agencies. Any disallowed claims resulting from such audits could become a liability of the General fund or other applicable funds. However, in the opinion of management, any such disallowed claims will not have a material adverse effect on the overall financial position of the District at June 30, 2021.

B. School Foundation

Foundation funding is based on the annualized full-time equivalent (FTE) enrollment of each student. Traditional districts must comply with minimum hours of instruction, instead of a minimum number of school days each year. The funding formula the Ohio Department of Education (ODE) is legislatively required to follow will continue to adjust as enrollment information is updated by the District, which can extend past the fiscal year-end. As of the date of this report, ODE adjustments for fiscal year 2021 have been finalized and resulted in a receivable to the District totaling \$259. The amount was not reported in the financial statements.

C. Litigation

The District is involved in no material litigation as either plaintiff or defendant.

NOTES TO THE FINANCIAL STATEMENTS FOR THE FISCAL YEAR ENDED JUNE 30, 2021

NOTE 14 - SET-ASIDE REQUIREMENTS

The District is required by State statute to annually set-aside in the general fund an amount based on a statutory formula for the acquisition and construction of capital improvements. Amounts not spent by the end of the fiscal year or offset by similarly restricted resources received during the year must be held in cash at fiscal year-end. These amounts must be carried forward to be used for the same purposes in future years.

The following cash basis information describes the change in the fiscal year-end set-aside amounts for capital improvements. Disclosure of this information is required by State statute.

	Capital
	<u>Improvements</u>
Set-aside balance June 30, 2020	\$ -
Current year set-aside requirement	188,286
Current year offsets	(311,330)
Total	\$ (123,044)
Balance carried forward to fiscal year 2022	\$ -
Set-aside balance June 30, 2021	<u>\$</u>

NOTE 15 - TAX ABATEMENTS

The District's property taxes were reduced as follows under community reinvestment area and enterprise zone agreements entered into by overlapping governments.

	Amount o	f Fiscal Year
Overlapping Government	<u>2021 Ta</u>	xes Abated
Community Reinvestment Area		
City of Fostoria	\$	42,135

NOTE 16 - INTERFUND TRANSFERS

During fiscal year 2021, the General fund made transfers to the Termination Benefits fund, Bond Retirement Debt Service fund, Classroom Facilities Maintenance fund, and Capital Projects fund in the amounts of \$100,000, \$505,575, \$61,330, and \$250,000, respectively, to move receipts as debt payments came due, for capital projects, and to subsidize operations in other funds.

NOTE 17 - CONTRACTUAL COMMITMENTS

At fiscal year end, the amounts of significant encumbrances expended to be honored upon performance by the vendor in fiscal year 2021 are as follows:

General fund	\$ 397,022
Special Revenue funds	55,400
Permanent Improvement fund	4,638
Building fund	 24,861
	\$ 481,921

NOTES TO THE FINANCIAL STATEMENTS FOR THE FISCAL YEAR ENDED JUNE 30, 2021

NOTE 18 - COVID-19

The United States and the State of Ohio declared a state of emergency in March of 2020 due to the COVID-19 pandemic. The financial impact of COVID-19 and the continuing emergency measures may impact subsequent periods of the District. The District's investment portfolio and the pension and other employee benefits plan in which the District participate fluctuates with market conditions, and due to market volatility, the amount of gains or losses that will be realized in subsequent periods, if any, cannot be determined. In addition, the impact on the District's future operating costs, revenues, and additional recovery from emergency funding, either federal or state, cannot be estimated.

NOTE 19 – SUBSEQUENT EVENT

For fiscal year 2022, School District foundation funding received from the State of Ohio will be funded using a direct funding model. Under this new model, community school, STEM school, scholarship, and open enrollment funding will be directly funded by the State of Ohio to the respective educating schools. For fiscal year 2021 and prior, the amounts related to students who were residents of the District were funded to the District who, in turn, made the payment to the educating school. For fiscal year 2021, the District reported \$168,537 in revenues and expenditures/expenses related to these programs. Also during fiscal year 2021, the District reported \$1,259,600 in tuition and fees from the resident school districts which will be direct funded to the District as the educating entity in fiscal year 2022. This new funding system calculates a unique base cost and a unique "per-pupil local capacity amount" for each School District. The District's state core foundation funding is then calculated. Any change in funding will be subject to a phase in percentage of 16.67% for fiscal year 2022 and 33.33% for fiscal year 2023.

SCHEDULE OF EXPENDITURES OF FEDERAL AWARDS FOR THE FISCAL YEAR ENDED JUNE 30, 2021

FEDERAL GRANTOR Pass Through Grantor Program / Cluster Title	Federal CFDA Number	Total Federal Expenditures
UNITED STATES DEPARTMENT OF AGRICULTURE Passed Through Ohio Department of Education		<u> </u>
Child Nutrition Cluster:		
National School Lunch Program		
Non-Cash Assistance (Food Distribution)	10.555	\$60,356
Cash Assistance	10.555	319,626
COVID-19 Cash Assistance	10.555	33,870
Total National School Lunch Program		413,852
School Breakfast Program		
COVID-19 School Breakfast Program	10.553	6,388
Cash Assistance	10.553	80,854
Total School Breakfast Program		87,242
Total U.S. Department of Agriculture - Child Nutrition Cluster		501,094
UNITED STATES DEPARTMENT OF TREASURY Passed Through Ohio Department of Education		
COVID-19 Coronavirus Relief Fund	21.019	200,450
UNITED STATES DEPARTMENT OF EDUCATION Passed Through Ohio Department of Education		
Title I Grants to Local Educational Agencies	84.010	192,531
Special Education Cluster (IDEA):		
Special Education Grants to States	84.027	214,932
Special Education Preschool Grants	84.173	3,836
Total Special Education Cluster (IDEA)		218,768
Supporting Effective Instruction State Grants	84.367	31,161
Student Support and Academic Enrichment Program	84.424	14,263
Striving Readers/Comprehensive Literacy Program	84.371	103,610
COVID-19 Elementary and Secondary School Emergency Relief Fund	84.425D	157,961
Total U.S. Department of Education		718,294
Total Expenditures of Federal Awards		\$1,419,838

The accompanying notes are an integral part of this schedule.

NOTES TO THE SCHEDULE OF EXPENDITURES OF FEDERAL AWARDS 2 CFR 200.510(b)(6) FOR THE FISCAL YEAR ENDED JUNE 30, 2021

NOTE A - BASIS OF PRESENTATION

The accompanying Schedule of Expenditures of Federal Awards (the Schedule) includes the federal award activity of Lakota Local School District, Sandusky County, Ohio (the District) under programs of the federal government for the year ended June 30, 2021. The information on this Schedule is prepared in accordance with the requirements of Title 2 U.S. Code of Federal Regulations Part 200, *Uniform Administrative Requirements, Cost Principles, and Audit Requirements for Federal Awards* (Uniform Guidance). Because the Schedule presents only a selected portion of operations of the District, it is not intended to and does not present the fund balances or changes in fund balance of the District.

NOTE B - SUMMARY OF SIGNIFICANT ACCOUNTING POLICIES

Expenditures reported on the Schedule are reported on cash basis of accounting. Such expenditures are recognized following the cost principles contained in Uniform Guidance wherein certain types of expenditures may or may not be allowable or may be limited as to reimbursement.

NOTE C - INDIRECT COST RATE

The District has elected not to use the 10-percent de minimis indirect cost rate as allowed under the Uniform Guidance.

NOTE D - CHILD NUTRITION CLUSTER

The District commingles cash receipts from the U.S. Department of Agriculture with similar State grants. When reporting expenditures on this Schedule, the District assumes it expends federal monies first.

NOTE E - FOOD DONATION PROGRAM

The District reports commodities consumed on the Schedule at the entitlement value. The District allocated donated food commodities to the respective program that benefited from the use of those donated food commodities.

NOTE F - TRANSFERS BETWEEN PROGRAM YEARS

Federal regulations require schools to obligate certain federal awards by June 30. However, with the Ohio Department of Education's consent, schools can transfer unobligated amounts to the subsequent fiscal year's program. The District transferred the following amount from 2021 to 2022 programs:

	<u>CFDA</u>	<u>A</u>	<u>mount</u>
Program Title	Number	Tra	nsferred
National School Lunch Program - Cash Assistance	10.555	\$	5,231
Title I Grants to Local Educational Agencies	84.010		2,045
Student Support and Academic Enrichment Program	84.424		171



88 East Broad Street Columbus, Ohio 43215 ContactUs@ohioauditor.gov (800) 282-0370

INDEPENDENT AUDITOR'S REPORT ON INTERNAL CONTROL OVER FINANCIAL REPORTING AND ON COMPLIANCE AND OTHER MATTERS REQUIRED BY GOVERNMENT AUDITING STANDARDS

Lakota Local School District Sandusky County 5200 County Road 13 Kansas, Ohio 44841-9617

To the Board of Education:

We have audited, in accordance with auditing standards generally accepted in the United States and the Comptroller General of the United States' Government Auditing Standards, the financial statements of Lakota Local School District, Sandusky County, Ohio (the District) as of and for the year ended June 30, 2021, and the related notes to the financial statements and have issued our report thereon dated February 8, 2022, wherein we issued an adverse opinion on the District's financial statements because the District did not follow accounting principles generally accepted in the United States of America as required by Ohio Admin. Code 117-2-03. We also noted the financial impact of COVID-19 and the continuing emergency measures which may impact subsequent periods of the District.

Internal Control Over Financial Reporting

As part of our financial statement audit, we considered the District's internal control over financial reporting (internal control) as a basis for designing audit procedures appropriate in the circumstances to the extent necessary to support our opinions on the financial statements, but not to the extent necessary to opine on the effectiveness of the District's internal control. Accordingly, we have not opined on it.

A deficiency in internal control exists when the design or operation of a control does not allow management or employees, when performing their assigned functions, to prevent, or detect and timely correct misstatements. A material weakness is a deficiency, or combination of internal control deficiencies resulting in a reasonable possibility that internal control will not prevent or detect and timely correct a material misstatement of the District's financial statements. A significant deficiency is a deficiency, or a combination of deficiencies, in internal control that is less severe than a material weakness, yet important enough to merit attention by those charged with governance.

Our consideration of internal control was for the limited purpose described in the first paragraph of this section and was not designed to identify all internal control deficiencies that might be material weaknesses or significant deficiencies. Given these limitations, we did not identify any deficiencies in internal control that we consider material weaknesses. However, unidentified material weaknesses may exist.

Lakota Local School District
Sandusky County
Independent Auditor's Report on Internal Control Over
Financial Reporting and on Compliance and Other Matters
Required by Government Auditing Standards
Page 2

Compliance and Other Matters

As part of reasonably assuring whether the District's financial statements are free of material misstatement, we tested its compliance with certain provisions of laws, regulations, contracts, and grant agreements, noncompliance with which could directly and materially affect the financial statements. However, opining on compliance with those provisions was not an objective of our audit and accordingly, we do not express an opinion. The results of our tests disclosed an instance of noncompliance or other matters we must report under *Government Auditing Standards* which is described in the accompanying schedule of findings as item 2021-001.

District's Response to Findings

The District's response to the finding identified in our audit is described in the accompanying schedule of findings and corrective action plan. We did not subject the District's response to the auditing procedures applied in the audit of the financial statements and, accordingly, we express no opinion on it.

Purpose of this Report

This report only describes the scope of our internal control and compliance testing and our testing results, and does not opine on the effectiveness of the District's internal control or on compliance. This report is an integral part of an audit performed under *Government Auditing Standards* in considering the District's internal control and compliance. Accordingly, this report is not suitable for any other purpose.

Keith Faber Auditor of State Columbus, Ohio

February 8, 2022



88 East Broad Street Columbus, Ohio 43215 ContactUs@ohioauditor.gov (800) 282-0370

INDEPENDENT AUDITOR'S REPORT ON COMPLIANCE WITH REQUIREMENTS APPLICABLE TO EACH MAJOR FEDERAL PROGRAM AND ON INTERNAL CONTROL OVER COMPLIANCE REQUIRED BY THE UNIFORM GUIDANCE

Lakota Local School District Sandusky County 5200 County Road 13 Kansas, Ohio 44841-9617

To the Board of Education:

Report on Compliance for Each Major Federal Program

We have audited Lakota Local School District, Sandusky County, Ohio's (the District) compliance with the applicable requirements described in the U.S. Office of Management and Budget (OMB) *Compliance Supplement* that could directly and materially affect each of Lakota Local School District's major federal programs for the year ended June 30, 2021. The *Summary of Auditor's Results* in the accompanying schedule of findings identifies the District's major federal programs.

Management's Responsibility

The District's Management is responsible for complying with federal statutes, regulations, and the terms and conditions of its federal awards applicable to its federal programs.

Auditor's Responsibility

Our responsibility is to opine on the District's compliance for each of the District's major federal programs based on our audit of the applicable compliance requirements referred to above. Our compliance audit followed auditing standards generally accepted in the United States of America; the standards for financial audits included in the Comptroller General of the United States' *Government Auditing Standards*; and the audit requirements of Title 2 U.S. *Code of Federal Regulations* Part 200, *Uniform Administrative Requirements, Cost Principles, and Audit Requirements for Federal Awards* (Uniform Guidance). These standards and the Uniform Guidance require us to plan and perform the audit to reasonably assure whether noncompliance with the applicable compliance requirements referred to above that could directly and materially affect a major federal program occurred. An audit includes examining, on a test basis, evidence about the District's compliance with those requirements and performing such other procedures as we considered necessary in the circumstances.

We believe our audit provides a reasonable basis for our compliance opinion on each of the District's major programs. However, our audit does not provide a legal determination of the District's compliance.

Lakota Local School District
Sandusky County
Independent Auditor's Report on Compliance with Requirements
Applicable to Each Major Federal Program and on Internal Control Over
Compliance Required by the Uniform Guidance
Page 2

Opinion on Each Major Federal Program

In our opinion, Lakota Local School District complied, in all material respects with the compliance requirements referred to above that could directly and materially affect each of its major federal programs for the year ended June 30, 2021.

Report on Internal Control Over Compliance

The District's management is responsible for establishing and maintaining effective internal control over compliance with the applicable compliance requirements referred to above. In planning and performing our compliance audit, we considered the District's internal control over compliance with the applicable requirements that could directly and materially affect a major federal program, to determine our auditing procedures appropriate for opining on each major federal program's compliance and to test and report on internal control over compliance in accordance with the Uniform Guidance, but not to the extent needed to opine on the effectiveness of internal control over compliance. Accordingly, we have not opined on the effectiveness of the District's internal control over compliance.

A deficiency in internal control over compliance exists when the design or operation of a control over compliance does not allow management or employees, when performing their assigned functions, to prevent, or to timely detect and correct, noncompliance with a federal program's applicable compliance requirement. A material weakness in internal control over compliance is a deficiency, or combination of deficiencies, in internal control over compliance, such that there is a reasonable possibility that material noncompliance with a federal program compliance requirement will not be prevented, or timely detected and corrected. A significant deficiency in internal control over compliance is a deficiency, or a combination of deficiencies, in internal control over compliance with federal program's applicable compliance requirement that is less severe than a material weakness in internal control over compliance, yet important enough to merit attention by those charged with governance.

Our consideration of internal control over compliance was for the limited purpose described in the first paragraph of this section and would not necessarily identify all deficiencies in internal control over compliance that might be material weaknesses or significant deficiencies. We did not identify any deficiencies in internal control over compliance that we consider to be material weaknesses. However, material weaknesses may exist that have not been identified.

This report only describes the scope of our internal control over compliance tests and the results of this testing based on Uniform Guidance requirements. Accordingly, this report is not suitable for any other purpose.

Keith Faber Auditor of State Columbus, Ohio

February 8, 2022

SCHEDULE OF FINDINGS 2 CFR § 200.515 JUNE 30, 2021

1. SUMMARY OF AUDITOR'S RESULTS

(d)(1)(i)	Type of Financial Statement Opinion	Adverse
(d)(1)(ii)	Were there any material weaknesses in internal control reported at the financial statement level (GAGAS)?	No
(d)(1)(ii)	Were there any significant deficiencies in internal control reported at the financial statement level (GAGAS)?	No
(d)(1)(iii)	Was there any reported material noncompliance at the financial statement level (GAGAS)?	Yes
(d)(1)(iv)	Were there any material weaknesses in internal control reported for major federal programs?	No
(d)(1)(iv)	Were there any significant deficiencies in internal control reported for major federal programs?	No
(d)(1)(v)	Type of Major Programs' Compliance Opinion	Unmodified
(d)(1)(vi)	Are there any reportable findings under 2 CFR § 200.516(a)?	No
(d)(1)(vii)	Major Programs (list):	Child Nutrition Cluster
		Special Education Cluster (IDEA)
(d)(1)(viii)	Dollar Threshold: Type A\B Programs	Type A: > \$ 750,000 Type B: all others
(d)(1)(ix)	Low Risk Auditee under 2 CFR § 200.520?	No

Lakota Local School District Sandusky County Schedule of Findings Page 2

2. FINDINGS RELATED TO THE FINANCIAL STATEMENTS REQUIRED TO BE REPORTED IN ACCORDANCE WITH GAGAS

FINDING NUMBER 2021-001

Noncompliance

Ohio Rev. Code § 117.38 provides that each public office shall file a financial report for each fiscal year. The Auditor of State may prescribe forms by rule or may issue guidelines, or both, for such reports. If the Auditor of State has not prescribed a rule regarding the form for the report, the public office shall submit its report on the form utilized by the public office.

Ohio Admin. Code § 117-2-03(B), which further clarifies the requirements of Ohio Rev. Code § 117.38, requires the District to file annual financial reports which are prepared using generally accepted accounting principles (GAAP).

As a cost savings measure, the District prepared financial statements in accordance with the regulatory basis of accounting established by the Auditor of State for governmental entities that are not required to prepare reports in accordance with generally accepted accounting principles. This basis of accounting is similar to the cash receipts and disbursements basis of accounting. The accompanying financial statements and notes omit certain assets, liabilities, deferred inflows/outflows of resources, fund equities/net position, and disclosures that, while presumed material, cannot be determined at this time.

Pursuant to **Ohio Rev. Code § 117.38** the District may be fined and subject to various other administrative remedies for its failure to file the required financial report. Failure to report on a GAAP basis compromises the District's ability to evaluate and monitor the overall financial condition of the District. To help provide the users with more meaningful financial statements, the District should prepare its annual financial statements according to generally accepted accounting principles.

Officials' Response:

See Corrective Action Plan.

|--|

None.



Dr. Chad Coffman

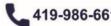
Superintendent

Norm Elchert

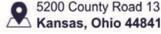
Treasurer

SUMMARY SCHEDULE OF PRIOR AUDIT FINDINGS 2 CFR 200.511(b) **JUNE 30, 2021**

Finding Number	Finding Summary	Status	Additional Information
2020-001	Finding was first reported during the audit of the 2011 financial statements. Ohio Rev. Code § 117.38 and Ohio Admin. Code § 117-2-03(B) for reporting on a basis other than generally accepted accounting principles.	Not corrected. Repeated in this report as Finding 2021-001.	The Board feels they are saving the tax payers money by not paying for a GAAP conversion which is required to follow generally accepted accounting principles. We are not planning on filing GAAP.
2020-002	Material weakness due to errors in financial reporting.	Fully corrected.	











Dr. Chad Coffman

Superintendent

Norm Elchert

Treasurer

CORRECTIVE ACTION PLAN 2 CFR 200.511(c) **JUNE 30, 2021**

Finding Number: 2021-001

Planned Corrective Action: Due to cost savings, this will not be corrected.

Anticipated Completion Date: N/A

Responsible Contact Person: Norm Elchert, Treasurer











LAKOTA LOCAL SCHOOL DISTRICT

SANDUSKY COUNTY

AUDITOR OF STATE OF OHIO CERTIFICATION

This is a true and correct copy of the report, which is required to be filed pursuant to Section 117.26, Revised Code, and which is filed in the Office of the Ohio Auditor of State in Columbus, Ohio.



Certified for Release 3/1/2022

88 East Broad Street, Columbus, Ohio 43215 Phone: 614-466-4514 or 800-282-0370