IMAGINE LEADERSHIP ACADEMY

SUMMIT COUNTY, OHIO

SINGLE AUDIT

FOR THE FISCAL YEAR ENDED JUNE 30, 2022





88 East Broad Street Columbus, Ohio 43215 IPAReport@ohioauditor.gov (800) 282-0370

Governing Board Imagine Leadership Academy 2405 Romig Road Akron, Ohio 44320

We have reviewed the *Independent Auditor's Report* of Imagine Leadership Academy, Summit County, prepared by Julian & Grube, Inc., for the audit period July 1, 2021 through June 30, 2022. Based upon this review, we have accepted these reports in lieu of the audit required by Section 117.11, Revised Code. The Auditor of State did not audit the accompanying financial statements and, accordingly, we are unable to express, and do not express an opinion on them.

Our review was made in reference to the applicable sections of legislative criteria, as reflected by the Ohio Constitution, and the Revised Code, policies, procedures and guidelines of the Auditor of State, regulations and grant requirements. Imagine Leadership Academy is responsible for compliance with these laws and regulations.

Keith Faber Auditor of State Columbus, Ohio

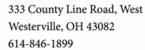
May 18, 2023



TABLE OF CONTENTS

Independent Auditor's Report	1 - 3
Management's Discussion and Analysis	4 - 8
Basic Financial Statements	
Statement of Net Position	9
Statement of Revenues, Expenses and Changes in Net Position	10
Statement of Cash Flows	11
Notes to the Basic Financial Statements	12 - 38
Required Supplementary Information	
Schedule of the Academy's Proportionate Share of the Net Pension Liability: School Employees Retirement System (SERS) of Ohio State Teachers Retirement System (STRS) of Ohio	
Schedule of Academy Pension Contributions: School Employees Retirement System (SERS) of Ohio State Teachers Retirement System (STRS) of Ohio	
Schedule of the Academy's Proportionate Share of the Net OPEB Liability/Asset: School Employees Retirement System (SERS) of Ohio State Teachers Retirement System (STRS) of Ohio	
Schedule of Academy OPEB Contributions: School Employees Retirement System (SERS) of Ohio State Teachers Retirement System (STRS) of Ohio	
Notes to the Required Supplementary Information	55 - 57
Supplementary Information:	
Schedule of Expenditures of Federal Awards	58
Notes to the Schedule of Expenditures of Federal Awards	59
Independent Auditor's Report on Internal Control Over Financial Reporting and on Compliance and Other Matters Based on an Audit of Financial Statements Performed in Accordance With Government Auditing Standards	60 - 61
Independent Auditor's Report on Compliance for Each Major Federal Program and on Internal Control Over Compliance Required by the Uniform Guidance	62 - 64
Schedule of Findings 2 CFR § 200.515	65







jginc.biz

Independent Auditor's Report

Imagine Leadership Academy Summit County 2405 Romig Road Akron, Ohio 44320

To the Governing Board:

Report on the Audit of the Financial Statements

Opinion

We have audited the accompanying financial statements of the Imagine Leadership Academy, Summit County, Ohio, as of and for the fiscal year ended June 30, 2022, and the related notes to the financial statements, which collectively comprise the Imagine Leadership Academy's basic financial statements as listed in the table of contents.

In our opinion, the financial statements referred to above present fairly, in all material respects, the respective financial position of the Imagine Leadership Academy, as of June 30, 2022, and the respective changes in financial position, and cash flows for the fiscal year then ended in accordance with accounting principles generally accepted in the United States of America.

Basis for Opinion

We conducted our audit in accordance with auditing standards generally accepted in the United States of America and the standards applicable to financial audits contained in *Government Auditing Standards*, issued by the Comptroller General of the United States. Our responsibilities under those standards are further described in the "Auditor's Responsibilities for the Audit of the Financial Statements" section of our report. We are required to be independent of the Imagine Leadership Academy and to meet our other ethical responsibilities, in accordance with the relevant ethical requirements relating to our audit. We believe that the audit evidence we have obtained is sufficient and appropriate to provide a basis for our audit opinion.

Emphasis of Matters

As discussed in Note 3.A to the financial statements, the Imagine Leadership Academy adopted a change in accounting principle by implementing GASB Statement No. 87, "*Leases*" and GASB Implementation Guide 2019-3, "*Leases*", which recognized a lease payable at July 1, 2021 that was equally offset by recognizing an intangible right-to-use asset. As discussed in Note 3.B, the Imagine Leadership Academy restated the beginning net position as it was determined that a liability should not be reported for the advances payable to the operating company in accordance with the operating contract with Imagine Schools, Inc. As described in Note 18 to the financial statements, the financial impact of COVID-19 and the continuing emergency measures may impact subsequent periods of the Imagine Leadership Academy. Our opinion is not modified with respect to these matters.

Imagine Leadership Academy Summit County Independent Auditor's Report Page 2

Responsibilities of Management for the Financial Statements

Management is responsible for the preparation and fair presentation of the financial statements in accordance with accounting principles generally accepted in the United States of America, and for the design, implementation, and maintenance of internal control relevant to the preparation and fair presentation of financial statements that are free from material misstatement, whether due to fraud or error.

In preparing the financial statements, management is required to evaluate whether there are conditions or events, considered in the aggregate, that raise substantial doubt about the Imagine Leadership Academy's ability to continue as a going concern for twelve months beyond the financial statement date, including any currently known information that may raise substantial doubt shortly thereafter.

Auditor's Responsibilities for the Audit of the Financial Statements

Our objectives are to obtain reasonable assurance about whether the financial statements as a whole are free from material misstatement, whether due to fraud or error, and to issue an auditor's report that includes our opinion. Reasonable assurance is a high level of assurance but is not absolute assurance and therefore is not a guarantee that an audit conducted in accordance with generally accepted auditing standards and *Government Auditing Standards* will always detect a material misstatement when it exists. The risk of not detecting a material misstatement resulting from fraud is higher than for one resulting from error, as fraud may involve collusion, forgery, intentional omissions, misrepresentations, or the override of internal control. Misstatements are considered material if there is a substantial likelihood that, individually or in the aggregate, they would influence the judgment made by a reasonable user based on the financial statements.

In performing an audit in accordance with generally accepted auditing standards and Government Auditing Standards, we:

- exercise professional judgment and maintain professional skepticism throughout the audit.
- identify and assess the risks of material misstatement of the financial statements, whether due to fraud or error, and design and perform audit procedures responsive to those risks. Such procedures include examining, on a test basis, evidence regarding the amounts and disclosures in the financial statements.
- obtain an understanding of internal control relevant to the audit in order to design audit procedures that are appropriate in the circumstances, but not for the purpose of expressing an opinion on the effectiveness of the Imagine Leadership Academy's internal control. Accordingly, no such opinion is expressed.
- evaluate the appropriateness of accounting policies used and the reasonableness of significant accounting estimates made by management, as well as evaluate the overall presentation of the financial statements.
- conclude whether, in our judgment, there are conditions or events, considered in the aggregate, that raise substantial doubt about the Imagine Leadership Academy's ability to continue as a going concern for a reasonable period of time.

We are required to communicate with those charged with governance regarding, among other matters, the planned scope and timing of the audit, significant audit findings, and certain internal control-related matters that we identified during the audit.

Imagine Leadership Academy Summit County Independent Auditor's Report Page 3

Required Supplementary Information

Accounting principles generally accepted in the United States of America require that the management's discussion and analysis, schedules of net pension and other postemployment benefit assets and liabilities and pension and other post-employment benefit contributions, listed in the table of contents be presented to supplement the basic financial statements. Such information is the responsibility of management and, although not a part of the basic financial statements, is required by the Governmental Accounting Standards Board who considers it to be an essential part of financial reporting for placing the basic financial statements in an appropriate operational, economic, or historical context. We have applied certain limited procedures to the required supplementary information in accordance with auditing standards generally accepted in the United States of America, which consisted of inquiries of management about the methods of preparing the information and comparing the information for consistency with management's responses to our inquiries, the basic financial statements, and other knowledge we obtained during our audit of the basic financial statements. We do not express an opinion or provide any assurance on the information because the limited procedures do not provide us with sufficient evidence to express an opinion or provide any assurance.

Supplementary Information

Our audit was conducted for the purpose of forming an opinion on the financial statements that collectively comprise the Imagine Leadership Academy's basic financial statements. The accompanying schedule of expenditures of federal awards, as required by Title 2 U.S. Code of Federal Regulations Part 200, Uniform Administrative Requirements, Cost Principles, and Audit Requirements for Federal Awards, is presented for purposes of additional analysis and is not a required part of the basic financial statements. Such information is the responsibility of management and was derived from and relates directly to the underlying accounting and other records used to prepare the basic financial statements. The information has been subjected to the auditing procedures applied in the audit of the basic financial statements and certain additional procedures, including comparing and reconciling such information directly to the underlying accounting and other records used to prepare the basic financial statements or to the basic financial statements themselves, and other additional procedures in accordance with auditing standards generally accepted in the United States of America. In our opinion, the schedule of expenditures of federal awards is fairly stated, in all material respects, in relation to the basic financial statements as a whole.

Other Reporting Required by Government Auditing Standards

In accordance with Government Auditing Standards, we have also issued our report dated March 24, 2023 on our consideration of the Imagine Leadership Academy's internal control over financial reporting and on our tests of its compliance with certain provisions of laws, regulations, contracts, and grant agreements and other matters. The purpose of that report is solely to describe the scope of our testing of internal control over financial reporting and compliance and the results of that testing, and not to provide an opinion on the effectiveness of the Imagine Leadership Academy's internal control over financial reporting or on compliance. That report is an integral part of an audit performed in accordance with Government Auditing Standards in considering the Imagine Leadership Academy's internal control over financial reporting and compliance.

Julian & Grube, Inc. March 24, 2023

Julian & Krube, Elne.

MANAGEMENT'S DISCUSSION AND ANALYSIS FOR THE FISCAL YEAR ENDED JUNE 30, 2022

The discussion and analysis of the Imagine Leadership Academy's (the "Academy") financial performance provides an overall review of the Academy's financial activities for the fiscal year ended June 30, 2022. The intent of this discussion and analysis is to look at the Academy's financial performance as a whole; readers should also review the notes to the basic financial statements and financial statements to enhance their understanding of the Academy's financial performance.

Financial Highlights

Key financial highlights for 2022 are as follows:

- Net position was restated at July 1, 2021, as the result of a prior period adjustment. See Note 3.B in the notes to the basic financial statements for detail.
- In total, net position was a deficit of \$1,420,343 at June 30, 2022.
- The Academy had operating revenues of \$1,086,012, operating expenses of \$2,179,189, non-operating revenues of \$1,553,636, and non-operating expenses of \$369,096 for fiscal year 2022. The operating loss was \$1,093,177 in the Academy's ninth year of operations.
- The Academy implemented GASB Statement No. 87, "<u>Leases</u>", in fiscal year 2022, which resulted in the reporting of capital assets for the intangible right to use leased building and lease payable at July 1, 2021. See Notes 3.A, 6 and 7 to the basic financial statements for detail.

Using these Basic Financial Statements

This annual report consists of a series of financial statements and notes to those statements. These statements are organized so the reader can understand the Academy's financial activities. The statement of net position and statement of revenues, expenses and changes in net position provide information about the activities of the Academy, including all short-term and long-term financial resources and obligations.

Reporting the Academy's Financial Activities

Statement of Net Position, Statement of Revenues, Expenses, and Changes in Net Position and the Statement of Cash Flows

These documents look at all financial transactions and ask the question, "How did we do financially during 2022?" The statement of net position and statement of revenues, expenses and changes in net position answer this question. These statements include all assets, deferred outflows of resources, liabilities, deferred inflows of resources, revenues and expenses using the accrual basis of accounting similar to the accounting used by most private-sector companies. This basis of accounting will take into account all of the current year's revenues and expenses regardless of when cash is received or paid.

These two statements report the Academy's *net position* and changes in that position. This change in net position is important because it tells the reader that, for the Academy as a whole, the *financial position* of the Academy has improved or diminished. The causes of this change may be the result of many factors, some financial, some not.

The statement of cash flows provides information about how the Academy finances and meets the cash flow needs of its operations.

MANAGEMENT'S DISCUSSION AND ANALYSIS FOR THE FISCAL YEAR ENDED JUNE 30, 2022

The net position amounts for 2021 have been restated as described in the notes to the basic financial statements. The table below provides a summary of the Academy's net position for fiscal year 2022 and 2021.

Net Position (Deficit)

	2022	(Restated) 2021
Assets	\$ 98.059	¢ 204.500
Current assets	* *****	\$ 284,580
Non-current assets	5,191,640	5,641,327
Total assets	5,289,699	5,925,907
Deferred outflows of resources	299,496	228,455
<u>Liabilities</u>		
Current liabilities	127,829	282,637
Non-current liabilities	5,988,888	6,874,108
Total liabilities	6,116,717	7,156,745
Deferred inflows of resources	892,821	509,323
Net Position		
Net investment in capital assets	(124,521)	-
Unrestricted (deficit)	(1,295,822)	(1,511,706)
Total net position (deficit)	\$ (1,420,343)	\$ (1,511,706)

The net pension liability is reported pursuant to Governmental Accounting Standards Board (GASB) Statement 68, "Accounting and Financial Reporting for Pensions - an Amendment of GASB Statement 27." The net other postemployment benefits (OPEB) liability/asset is reported pursuant to GASB Statement 75, "Accounting and Financial Reporting for Postemployment Benefits Other Than Pensions." For reasons discussed below, many end users of this financial statement will gain a clearer understanding of the Academy's actual financial condition by adding deferred inflows related to pension and OPEB, the net pension liability, and the net OPEB liability/asset to the reported net position and subtracting deferred outflows related to pension and OPEB and the net OPEB asset.

Governmental Accounting Standards Board standards are national and apply to all government financial reports prepared in accordance with generally accepted accounting principles. Prior accounting for pensions (GASB 27) and postemployment benefits (GASB 45) focused on a funding approach. This approach limited pension and OPEB costs to contributions annually required by law, which may or may not be sufficient to fully fund each plan's *net pension liability* or *net OPEB liability*. GASB 68 and GASB 75 take an earnings approach to pension and OPEB accounting; however, the nature of Ohio's statewide pension/OPEB plans and state law governing those systems requires additional explanation in order to properly understand the information presented in these statements.

GASB 68 and GASB 75 require the net pension liability and the net OPEB liability to equal the Academy's proportionate share of each plan's collective:

- 1. Present value of estimated future pension/OPEB benefits attributable to active and inactive employees' past service.
- 2. Minus plan assets available to pay these benefits.

MANAGEMENT'S DISCUSSION AND ANALYSIS FOR THE FISCAL YEAR ENDED JUNE 30, 2022

GASB notes that pension and OPEB obligations, whether funded or unfunded, are part of the "employment exchange" - that is, the employee is trading his or her labor in exchange for wages, benefits, and the promise of a future pension and other postemployment benefits. GASB noted that the unfunded portion of this promise is a present obligation of the government, part of a bargained-for benefit to the employee, and should accordingly be reported by the government as a liability since they received the benefit of the exchange. However, the Academy is not responsible for certain key factors affecting the balance of these liabilities. In Ohio, the employee shares the obligation of funding pension benefits with the employer. Both employer and employee contribution rates are capped by State statute. A change in these caps requires action of both Houses of the General Assembly and approval of the Governor. Benefit provisions are also determined by State statute. The Ohio Revised Code permits, but does not require, the retirement systems to provide healthcare to eligible benefit recipients. The retirement systems may allocate a portion of the employer contributions to provide for these OPEB benefits.

The employee enters the employment exchange with the knowledge that the employer's promise is limited not by contract but by law. The employer enters the exchange also knowing that there is a specific, legal limit to its contribution to the retirement system. In Ohio, there is no legal means to enforce the unfunded liability of the pension/OPEB plan *as against the public employer*. State law operates to mitigate/lessen the moral obligation of the public employer to the employee, because all parties enter the employment exchange with notice as to the law. The retirement system is responsible for the administration of the pension and OPEB plans.

Most long-term liabilities have set repayment schedules or, in the case of compensated absences (i.e. sick and vacation leave), are satisfied through paid time-off or termination payments. There is no repayment schedule for the net pension liability or the net OPEB liability. As explained above, changes in benefits, contribution rates, and return on investments affect the balance of these liabilities but are outside the control of the local government. In the event that contributions, investment returns, and other changes are insufficient to keep up with required payments, State statute does not assign/identify the responsible party for the unfunded portion. Due to the unique nature of how the net pension liability and the net OPEB liability are satisfied, these liabilities are separately identified within the long-term liability section of the statement of net position.

In accordance with GASB 68 and GASB 75, the Academy's statements prepared on an accrual basis of accounting include an annual pension expense and an annual OPEB expense for their proportionate share of each plan's *change* in net pension liability and net OPEB liability/asset, respectively, not accounted for as deferred inflows/outflows.

Over time, net position can serve as a useful indicator of a government's financial position. At June 30, 2022 and 2021 (restated), the Academy's net position totaled deficits of (\$1,420,343) and (\$1,511,706), respectively.

Current assets represent cash, accounts and intergovernmental receivables. Current liabilities represent accounts and intergovernmental payables for professional services. Refer to Notes 2.J, Note 5 and Note 11.B. for detail on the current receivables and payables.

Non-current assets at fiscal year-end include a net OPEB asset reported by the State Teachers Retirement System (STRS) and capital assets (intangible right to use - leased building). See Notes 6 and 9 for more detail.

Long-term liabilities represent lease payable, net pension liability (see Note 8 for detail) and the net OPEB liability (see Note 9 for detail). Refer to Note 7 for a summary of the changes in the Academy's long-term obligations during fiscal year 2022.

The net pension liability decreased \$535,796 or 44.73% and deferred inflows of resources related to pension increased \$386,380. These changes were the result of changes at the pension system level for STRS and the School Employees Retirement System (SERS). Net investment income on investments at both pension systems exceeded estimates for the fiscal year 2021 measurement that are used for the fiscal year 2022 reporting which cause a large increase in fiduciary net position.

MANAGEMENT'S DISCUSSION AND ANALYSIS FOR THE FISCAL YEAR ENDED JUNE 30, 2022

The net position amounts for 2021 have been restated as described in the notes to the basic financial statements. The table below shows the changes in net position for fiscal year 2022 and 2021.

Change in Net Position

	 2022		(Restated) 2021
Operating Revenues:			
State foundation	\$ 1,086,012	\$	891,563
Sales	 	_	52,844
Total operating revenue	 1,086,012		944,407
Operating Expenses:			
Purchased services	1,714,196		1,908,833
Amortization	464,793		-
Other	 200		
Total operating expenses	 2,179,189		1,908,833
Non-Operating Revenues (Expenses):			
Federal and state grants	1,152,337		580,395
Private contributions	401,299		-
Interest and fiscal charges	 (369,096)		
Total non-operating revenues	 1,184,540		580,395
Change in net position	91,363		(384,031)
Net position (deficit) at beginning of year	 (1,511,706)		(1,127,675)
Net position (deficit) at end of year	\$ (1,420,343)	\$	(1,511,706)

During fiscal year 2022, the Academy provided services to 113 students, compared to 107 students in 2021. The increase in enrollment contributed to the increase in State foundation revenue in fiscal year 2022. The Academy relies on State foundation revenues for operations, with 41.14 and 58.47 percent of total revenues coming from State foundation for fiscal years 2022 and 2021, respectively. Federal and state grants include monies received from the Federal breakfast and lunch, Title I-A, Title II-A, Title IV-A, IDEA-B special education, IDEA early childhood special education, Elementary and Secondary School Emergency Relief, Coronavirus Relief, Emergency Connectivity, and Broadband Connectivity programs. During fiscal year 2022, the Academy was designated a Community School of Quality, and was eligible to receive up to \$1,750 in each fiscal year for each pupil identified as economically disadvantaged and up to \$1,000 in each fiscal year for all other pupils. The Academy received \$174,883 from the Quality Community School support program. The Academy received \$52,844 in student lunch sales during fiscal year 2021. The Academy received \$401,299 in private contributions from Imagine Schools, Inc. during fiscal year 2022 to subsidize operating expenses.

Expenses in fiscal year 2022 compared to 2021 vary due to amortization expense being reported on the intangible right to use capital assets and interest and fiscal charges on the lease payable, both related to the implementation of GASB Statement No. 87. Operating lease payments are included in the fiscal year 2021 expenses. The Academy contracted with Imagine Schools, Inc. for management services for fiscal years 2022 and 2021 (see Note 11.B to the notes to the financial statements for detail).

Debt

The Academy had a lease payable in the amount of \$5,237,240 at June 30, 2022, of which \$330,414 is due within one year. See Note 7 for detail.

Capital Assets

The Academy reported capital assets, net of amortization in the amount of \$5,112,719 at June 30, 2022. Capital assets consist of intangible right to use leased building. See Note 6 for detail.

MANAGEMENT'S DISCUSSION AND ANALYSIS FOR THE FISCAL YEAR ENDED JUNE 30, 2022

Restrictions and Other Limitations

The future stability of the Academy is not without challenges. The Academy does not receive any funds from taxes. The primary source of funding is the State foundation program. An economic slowdown in the State could result in budgetary cuts to education, which would have a negative impact on the Academy.

Current Financial Related Activities

The Academy is sponsored by the North Central Ohio Educational Service Center. The Academy is reliant upon State foundation monies and Federal Grants to offer quality, educational services to students.

In order to continually provide learning opportunities to the Academy's students, the Academy will apply resources to best meet the needs of its students. It is the intent of the Academy to apply for other State and Federal funds that are made available to finance its operations.

Contacting the Academy's Financial Management

This financial report is designed to provide our clients and creditors with a general overview of the Academy's finances and to show the Academy's accountability for the money it receives. If you have questions about this report or need additional financial information contact Mr. Richard Berdine, Treasurer, Imagine Leadership Academy, 2405 Romig Rd., Akron, Ohio 44320.

BASIC FINANCIAL STATEMENTS

STATEMENT OF NET POSITION JUNE 30, 2022

Assets:	
Current assets: Cash	¢ 17.696
Casn Receivables:	\$ 17,686
Accounts	3,739
Intergovernmental	76,634
Total current assets	98,059
Non-current assets:	
Net OPEB asset	78,921
Amortized capital assets, net	5,112,719
Total non-current assets	5,191,640
Total assets	5,289,699
Deferred outflows of resources:	
Pension	270,429
OPEB	29,067
Total deferred outflows of resources	299,496
Liabilities:	
Current liabilities:	
Accounts payable	93,746
Intergovernmental payable	4,143
Accrued interest payable	29,940
Total current liabilities	127,829
Long-term liabilities:	
Due within one year	330,414
Due in more than one year:	
Net pension liability	661,924
Net OPEB liability	89,724
Other amounts due in more than one year	4,906,826
Total long-term liabilities	5,988,888
Total liabilities	6,116,717
Deferred inflows of resources:	
Pension	679,487
OPEB	213,334
Total deferred inflows of resources	892,821
Net position:	
Net investment in capital assets	(124,521)
Unrestricted (deficit)	(1,295,822)
Total net position (deficit)	\$ (1,420,343)

SEE ACCOMPANYING NOTES TO THE BASIC FINANCIAL STATEMENTS

STATEMENT OF REVENUES, EXPENSES AND CHANGES IN NET POSITION FOR THE FISCAL YEAR ENDED JUNE 30, 2022

Operating revenues:	
State foundation	\$ 1,086,012
Operating expenses:	
Purchased services	1,714,196
Amortization	464,793
Other	200
Total operating expenses	2,179,189
Operating loss	(1,093,177)
Non-operating revenues (expenses):	
Federal and State grants	1,152,337
Private contributions	401,299
Interest and fiscal charges	(369,096)
Total non-operating revenues (expenses)	1,184,540
Change in net position	91,363
Net position (deficit) at beginning of year (restated)	(1,511,706)
Net position (deficit) at end of year	\$ (1,420,343)

SEE ACCOMPANYING NOTES TO THE BASIC FINANCIAL STATEMENTS

STATEMENT OF CASH FLOWS FOR THE FISCAL YEAR ENDED JUNE 30, 2022

Cash flows from operating activities: Cash received from State foundation Cash payments for purchased services Cash payments for other expenses	\$ 1,089,526 (1,752,814) (200)
Net cash used in operating activities	 (663,488)
Cash flows from noncapital financing activities: Cash received from Federal and State grants	 1,280,184
Cash flows from capital and related financing activities:	(2.40.252)
Principal retirement on lease payable Interest and fiscal charges	 (340,272) (339,156)
Net cash used in capital and related financing activities	 (679,428)
Net decrease in cash	(62,732)
Cash at beginning of year Cash at end of year	\$ 80,418 17,686
Reconciliation of operating loss to net cash used in operating activities:	
Operating loss	\$ (1,093,177)
Adjustments: Amortization Private contributions	464,793 401,299
Changes in assets, deferred outflows, liabilities, and deferred inflows:	
Decrease in accounts receivable (Increase) in intergovernmental receivable	3,533 (7,591)
(Increase) in net OPEB asset (Increase) in deferred outflows - pensions (Increase) in deferred outflows - OPEB	(15,106) (69,901) (1,140)
(Decrease) in accounts payable (Decrease) in intergovernmental payable	(181,619) (3,129)
(Decrease) in net pension liability (Decrease) in net OPEB liability Increase in deferred inflows - pensions	(535,796) (9,152) 386,380
(Decrease) in deferred inflows - OPEB Net cash used in operating activities	\$ (2,882)

SEE ACCOMPANYING NOTES TO THE BASIC FINANCIAL STATEMENTS

NOTES TO THE BASIC FINANCIAL STATEMENTS FOR THE FISCAL YEAR ENDED JUNE 30, 2022

NOTE 1 - DESCRIPTION OF THE ACADEMY

Imagine Leadership Academy (the "Academy") is a nonprofit corporation established pursuant to Ohio Revised Code Chapters 3314 and 1702. The Academy's objective is to address the needs of students in grades first through fifth using a leadership focus based upon Stephen Covey's <u>Seven Habits of Highly Effective Leaders</u>, incorporated with Imagine's guiding principles of Justice, Integrity, and Fun. The Academy, which is part of the State's education program, is independent of any school district and is nonsectarian in its programs, admission policies, employment practices, and all other operations. The Academy may sue and be sued, acquire facilities as needed, and contract for any services necessary for the operation of the Academy.

The Academy was approved under contract on May 10, 2013, with the North Central Ohio Educational Service Center (the "Sponsor") for an initial term commencing on July 1, 2013 and ending on June 30, 2018. On May 11, 2018, the Academy sponsorship contract was signed, commencing July 1, 2018 and ending June 30, 2023. The Sponsor is responsible for evaluating the performance of the Academy and has the authority to terminate the contract or deny renewal of the contract at its expiration.

The Academy operates under the direction of a Governing Board which is responsible for carrying out the provisions of the contract, which include, but are not limited to, State-mandated provisions regarding student population, curriculum, academic goals, performance standards, admission standards and qualification of teachers. The Governing Board controls the Academy's intructional/support facility staffed by employees of the management company who provide services to 113 students.

NOTE 2 - SUMMARY OF SIGNIFICANT ACCOUNTING POLICIES

The basic financial statements (BFS) of the Academy have been prepared in conformity with accounting principles generally accepted in the United States of America (GAAP) as applied to governmental units. The Governmental Accounting Standards Board (GASB) is the accepted standard-setting body for establishing governmental accounting and financial reporting principles. The Academy's significant accounting policies are described below.

A. Basis of Presentation

The Academy's basic financial statements consist of a statement of net position, a statement of revenues, expenses, and changes in net position, and a statement of cash flows.

The Academy uses a single enterprise presentation. Enterprise reporting focuses on the determination of operating income, changes in net position, financial position, and cash flows.

B. Measurement Focus

Enterprise activity is accounted for using a flow of economic resources measurement focus. All assets and deferred outflows of resources and all liabilities and deferred inflows of resources associated with the operation of the Academy are included on the statement of net position. The statement of revenues, expenses and changes in net position presents increases (e.g. revenues) and decreases (e.g. expenses) in total net position. The statement of cash flows reflects how the Academy's finances meet its cash flow needs.

NOTES TO THE BASIC FINANCIAL STATEMENTS FOR THE FISCAL YEAR ENDED JUNE 30, 2022

NOTE 2 - SUMMARY OF SIGNIFICANT ACCOUNTING POLICIES - (Continued)

C. Basis of Accounting

Basis of accounting determines when transactions are recognized in the financial records and reported on the financial statements. The Academy's financial statements are prepared using the accrual basis of accounting. Revenue resulting from exchange transactions, in which each party gives and receives essentially equal value, is recorded on the accrual basis when the exchange takes place. Revenue resulting from non-exchange transactions, in which the Academy receives value without directly giving equal value in return, such as grants and entitlements, are recognized in the period in which all eligibility requirements have been satisfied. Eligibility requirements include timing requirements, which specify the period when the resources are required to be used or the period when use is first permitted, matching requirements, in which the Academy must provide local resources to be used for a specific purpose, and expenditure requirements, in which the resources are provided to the Academy on a reimbursement basis. Expenses are recognized at the time they are incurred.

D. Deferred Outflows of Resources and Deferred Inflows of Resources

In addition to assets, the statement of net position will report a separate section for deferred outflows of resources. Deferred outflows of resources represent a consumption of net position that applies to a future period and will not be recognized as an outflow of resources (expense) until then. For the Academy, see Notes 8 and 9 for deferred outflows of resources related to the Academy's net pension liability and net OPEB liability/asset, respectively.

In addition to liabilities, the statement of net position will report a separate section for deferred inflows of resources. Deferred inflows of resources represent an acquisition of net position that applies to a future period and will not be recognized as an inflow of resources (revenue) until that time. For the Academy, deferred inflows of resources include the net difference between projected and actual earnings on pension plan investments related to the Academy's net pension liability and net OPEB liability/asset, see Notes 8 and 9, respectively, for detail.

E. Budgetary Process

The contract between the Academy and its Sponsor prescribes an annual budget requirement in addition to preparing a 5-year forecast, which is to be updated on an annual basis. Chapter 5705.391 of the Ohio Revised Code also requires the Academy to prepare a 5-year forecast, update it annually and submit it to the Superintendent of Public Instruction at the Ohio Department of Education (ODE).

F. Cash

Cash received by the Academy is reflected as "cash" on the statement of net position. Unless otherwise noted, all monies received by the Academy are pooled and deposited in a central bank account as demand deposits. The Academy did not have any investments during fiscal year 2022.

G. Capital Assets

Capital assets are capitalized at cost or estimated historical cost and updated for additions and deletions during the year. Donated capital assets are recorded at their acquisition values as of the date received. The Academy has established a capitalization threshold of \$1,500. The Academy does not have any infrastructure. The costs of normal maintenance and repairs that do not add to the value of the asset or materially extend an asset's life are not capitalized.

The Academy is reporting intangible right to use assets related to a leased building. The intangible asset is being amortized in a systematic and rational manner of the shorter of the lease term or the useful life of the underlying asset.

NOTES TO THE BASIC FINANCIAL STATEMENTS FOR THE FISCAL YEAR ENDED JUNE 30, 2022

NOTE 2 - SUMMARY OF SIGNIFICANT ACCOUNTING POLICIES - (Continued)

H. Net Position

Net position represents the difference between assets plus deferred outflows of resources and liabilities plus deferred inflows of resources. The net position component "net investment in capital assets," consists of capital assets, net of accumulated amortization, reduced by the outstanding balances of any borrowing or liabilities used for the acquisition, construction or improvement of those assets. Deferred outflows of resources and deferred inflows of resources that are attributable to the acquisition, construction or improvement of those assets or related debt also should be included in this component of net position. Net position is reported as restricted when there are limitations imposed on its use either through the enabling legislation adopted by the Academy or through external restrictions imposed by creditors, grantors or laws or regulations of other governments.

The Academy applies restricted resources first when an expense is incurred for purposes for which both restricted and unrestricted net position is available.

I. Intergovernmental Revenues

The Academy currently participates in the State Foundation, Student Wellness and Success, Special Education, Disadvantaged Pupil Impact Aid, English Learners, and Facilities Programs. Revenue received from these programs is recognized as operating revenues. Amounts awarded under these programs for the 2022 school year totaled \$1,086,012.

Grants and entitlements are recognized as non-operating revenues in the accounting period in which all eligibility requirements have been met. Eligibility includes timing requirements, which specify the year when the resources are required to be used or the fiscal year when use is first permitted; matching requirements, in which the Academy must provide local resources to be used for a specified purpose; and expenditure requirements, in which the resources are provided to the Academy on a reimbursement basis. Federal and State grant revenue received during fiscal year 2022 was \$1,152,337.

J. Accrued Liabilities and Long-Term Obligations

All payables and other accrued liabilities are reported on the statement of net position. Accrued liabilities include accounts payable (e.g. amounts due to Imagine Schools Inc. as further described in Note 11.B., and bank charges) and intergovernmental payables (e.g. amounts due to the retirement systems and ODE). Long-term obligations are detailed in Note 7 and include lease payable, net pension liability and net OPEB liability. Net pension/OPEB liability should be recognized to the extent that benefit payments are due and payable and the pension/OPEB plan's fiduciary net position is not sufficient for payment of those benefits.

K. Operating Revenues and Expenses

Operating revenues are those revenues that are generated directly from the primary activity of the Academy. Operating expenses are necessary costs incurred to provide the service that is the primary activity of the Academy. All revenues and expenses not meeting this definition are reported as non-operating.

L. Pensions/Other Postemployment Benefits (OPEB)

For purposes of measuring the net pension/OPEB liability, net OPEB asset, deferred outflows of resources and deferred inflows of resources related to pensions/OPEB, and pension/OPEB expense, information about the fiduciary net position of the pension/OPEB plans and additions to/deductions from their fiduciary net position have been determined on the same basis as they are reported by the pension/OPEB plan. For this purpose, benefit payments (including refunds of employee contributions) are recognized when due and payable in accordance with the benefit terms. The pension/OPEB plans report investments at fair value.

NOTES TO THE BASIC FINANCIAL STATEMENTS FOR THE FISCAL YEAR ENDED JUNE 30, 2022

NOTE 2 - SUMMARY OF SIGNIFICANT ACCOUNTING POLICIES - (Continued)

M. Estimates

The preparation of financial statements in conformity with GAAP requires management to make estimates and assumptions that affect the amounts reported in the financial statements and accompanying notes. Actual results may differ from those estimates.

NOTE 3 - ACCOUNTABILITY AND COMPLIANCE

A. Change in Accounting Principles

For fiscal year 2022, the Academy has implemented GASB Statement No. 87, "Leases", GASB Implementation Guide 2019-3, "Leases", GASB Statement No. 89, "Accounting for Interest Cost Incurred before the End of a Construction Period", GASB Implementation Guide 2020-1, "Implementation Guide Update - 2020", GASB Statement No. 92, "Omnibus 2020", GASB Statement No. 93, "Replacement of Interbank Offered Rates", GASB Statement No. 97, "Certain Component Unit Criteria, and Accounting and Financial Reporting for Internal Revenue Code Section 457 Deferred Compensation Plans—an amendment of GASB Statements No. 14 and No. 84, and a supersession of GASB Statement No. 99, "Omnibus 2022".

GASB Statement No. 87 and GASB Implementation Guide 2019-3 enhance the relevance and consistency of information of the government's leasing activities. It establishes requirements for lease accounting based on the principle that leases are financings of the right to use an underlying asset. A lessee is required to recognize a lease liability and an intangible right to use lease asset, and a lessor is required to recognize a lease receivable and a deferred inflow of resources. These changes were incorporated in the Academy's fiscal year 2022 financial statements. The Academy recognized \$5,577,512 in leases payable at July 1, 2021; however, this entire amount was offset by the intangible asset, right to use lease - building.

GASB Statement No. 89 establishes accounting requirements for interest cost incurred before the end of a construction period. GASB Statement No. 89 requires that interest cost incurred before the end of a construction period be recognized as an expense in the period in which the cost is incurred for financial statements prepared using the economic resources measurement focus. GASB Statement No. 89 also reiterates that financial statements prepared using the current financial resources measurement focus, interest cost incurred before the end of a construction period should be recognized as an expenditure on a basis consistent with governmental fund accounting principles. The implementation of GASB Statement No. 89 did not have an effect on the financial statements of the Academy.

GASB Implementation Guide 2020-1 provides clarification on issues related to previously established GASB guidance. The implementation of GASB Implementation Guide 2020-1 did not have an effect on the financial statements of the Academy.

GASB Statement No. 92 enhances comparability in accounting and financial reporting and to improve the consistency of authoritative literature by addressing practice issues that have been identified during implementation and application of certain GASB Statements. The implementation of GASB Statement No. 92 did not have an effect on the financial statements of the Academy.

GASB Statement No. 93 establishes accounting and financial reporting requirements related to the replacement of Interbank Offered Rates (IBORs) in hedging derivative instruments and leases. It also identifies appropriate benchmark interest rates for hedging derivative instruments. The implementation of GASB Statement No. 93 did not have an effect on the financial statements of the Academy.

NOTES TO THE BASIC FINANCIAL STATEMENTS FOR THE FISCAL YEAR ENDED JUNE 30, 2022

NOTE 3 - ACCOUNTABILITY AND COMPLIANCE - (Continued)

GASB Statement No. 97 is to (1) increase consistency and comparability related to the reporting of fiduciary component units in circumstances in which a potential component unit does not have a governing board and the primary government performs the duties that a governing board typically would perform; (2) mitigate costs associated with the reporting of certain defined contribution pension plans, defined contribution other postemployment benefit (OPEB) plans, and employee benefit plans other than pension plans or OPEB plans (other employee benefit plans) as fiduciary component units in fiduciary fund financial statements; and (3) enhance the relevance, consistency, and comparability of the accounting and financial reporting for Internal Revenue Code (IRC) Section 457 deferred compensation plans (Section 457 plans) that meet the definition of a pension plan and for benefits provided through those plans. The implementation of GASB Statement No. 97 did not have an effect on the financial statements of the Academy.

GASB Statement No. 99 to enhance comparability in accounting and financial reporting and to improve the consistency of authoritative literature by addressing (1) practice issues that have been identified during implementation and application of certain GASB Statements and (2) accounting and financial reporting for financial guarantees. The implementation of GASB Statement No. 99 did not have an effect on the financial statements of the Academy.

B. Prior Period Adjustment

The Academy has reported a prior period adjustment to remove \$2,715,821 in advances payable to the operating company reported as a long-term liability at June 30, 2021. It has been determined a liability should not be reported for the advances payable to the operating company in accordance with the operating contract with Imagine Schools, Inc. Net position has been restated from a deficit \$4,227,527, as previously reported at June 30, 2021, to a deficit \$1,511,706 at July 1, 2021.

NOTE 4 - DEPOSITS

Custodial credit risk is the risk that, in the event of bank failure, the Academy's deposits may not be returned. The Academy does not have a deposit policy for custodial credit risk. At June 30, 2022, the carrying amount of the Academy's deposits and the bank balance was \$17,686. The entire bank balance was covered by the Federal Deposit Insurance Corporation (FDIC). There are no significant statutory restrictions regarding the deposit and investment of funds by the non-profit corporation.

NOTE 5 - RECEIVABLES

Receivables at June 30, 2022, consisted of intergovernmental receivables (e.g. grants and entitlements and amounts due from the retirement systems) and accounts receivable from Imagine Schools, Inc. All receivables are considered collectible in full.

NOTES TO THE BASIC FINANCIAL STATEMENTS FOR THE FISCAL YEAR ENDED JUNE 30, 2022

NOTE 6 - CAPITAL ASSETS

Due to the implementation of GASB Statement No. 87 (see Note 3.A for detail), the Academy has reported capital assets for intangible right to use, leased - building at July 1, 2021, which is reflected in the schedule below. Capital asset activity for the fiscal year ended June 30, 2022, was as follows:

	`	ed) Balance 1, 2021		Additions	Disposals		Balance ne 30, 2022
Capital assets, being amortized: Intangible right to use: Leased building	\$	5,577,512	¢			•	5,577,512
Accumulated amortization	φ . 	-	D	(464,793)		.	(464,793)
Capital assets, net	\$:	5,577,512	\$	(464,793)	\$ -	\$	5,112,719

NOTE 7 - LONG-TERM OBLIGATIONS

Long-term obligations have been restated at July 1, 2021, to remove the advance payable to operating company reported in the prior year, see Note 3.B for detail. In addition, due to the implementation of GASB Statement No. 87 (see Note 3.A for detail), the Academy has reported an obligation for a lease payable (\$5,577,512) at July 1, 2021, which is reflected in the schedule below. The Academy's long-term obligations activity during fiscal year 2022 consisted of the following.

	(Restated)								Amounts
		Balance						Balance		Due in
	<u>Jı</u>	ıly 1, 2021	_	Additions	Re	ductions	Ju	ne 30, 2022	_	One Year
Lease payable	\$	5,577,512	\$	-	\$	(340,272)	\$	5,237,240	\$	330,414
Net pension liability:										
STRS		878,578		-		(399,985)		478,593		-
SERS		319,142				(135,811)		183,331		
Total net pension liability		1,197,720				(535,796)		661,924		
Net OPEB liability:										
SERS		98,876		<u>-</u>		(9,152)		89,724		<u> </u>
Total long-term obligations	\$	6,874,108	\$	_	\$	(885,220)	\$	5,988,888	\$	330,414

Lease Payable

In a prior fiscal year, the Academy entered into a lease agreement for the right to use a building for classroom space. In accordance with GASB Statement No. 87, the Academy has reported an intangible capital asset and corresponding liability for the future scheduled payments under the lease agreements.

The Academy and its Sponsor, North Central Ohio ESC, entered into a sublease agreement on March 15, 2013, with Schoolhouse Finance, LLC (SHF) to lease classroom space for the Academy. The term of the lease commenced June 30, 2013, and continues through June 30, 2033. The Academy shall pay to Schoolhouse Finance, LLC \$679,428 in annual base rent payable in advance in monthly installments of one-twelfth each on the fifteenth day of each month of the term. The base rent shall escalate annually on July 1 at a rate equal to the lesser of the overall Consumer Price Index for the immediately preceding calendar year as reported by the Bureau of Labor Statistics and the maximum amount permitted by law.

NOTES TO THE BASIC FINANCIAL STATEMENTS FOR THE FISCAL YEAR ENDED JUNE 30, 2022

NOTE 7 - LONG-TERM OBLIGATIONS - (Continued)

The following is a schedule of future lease payments under the lease agreements:

Fiscal	_	Lease Payable					
<u>Year</u>	<u>_ F</u>	Principal	_	Interest	_	Total	
2023	\$	330,414	\$	349,014	\$	679,428	
2024		353,807		325,621		679,428	
2025		378,855		300,572		679,427	
2026		405,678		273,750		679,428	
2027		434,399		245,029		679,428	
2028-2032		2,679,246		717,894		3,397,140	
2033		654,841		24,588		679,429	
Total	\$	5,237,240	\$	2,236,468	\$	7,473,708	

Net Pension Liability: See Note 8 for information on the Academy's net pension liability.

Net OPEB Liability: See Note 9 for information on the Academy's net OPEB liability.

NOTE 8 - DEFINED BENEFIT PENSION PLANS

The Academy has contracted with Imagine Schools, Inc. (see Note 11.B) to provide employee services and to pay those employees. However, these contract services do not relieve the Academy of the obligation for remitting pension contributions. The retirement systems consider the Academy as the Employer-of-Record and the Academy is ultimately responsible for remitting retirement contributions to the systems noted below.

The Statewide retirement systems provide both pension benefits and other postemployment benefits (OPEB).

Net Pension Liability/Net OPEB Liability/Asset

The net pension liability/asset and the net OPEB liability/asset reported on the statement of net position represents a liability or asset to employees for pensions and OPEB, respectively.

Pensions and OPEB are a component of exchange transactions - between an employer and its employees - of salaries and benefits for employee services. Pensions/OPEB are provided to an employee - on a deferred-payment basis - as part of the total compensation package offered by an employer for employee services each financial period. The obligation to sacrifice resources for pensions is a present obligation because it was created as a result of employment exchanges that already have occurred.

The net pension/OPEB liability (asset) represent the Academy's proportionate share of each pension/OPEB plan's collective actuarial present value of projected benefit payments attributable to past periods of service, net of each pension/OPEB plan's fiduciary net position. The net pension/OPEB liability (asset) calculation is dependent on critical long-term variables, including estimated average life expectancies, earnings on investments, cost of living adjustments and others. While these estimates use the best information available, unknowable future events require adjusting these estimates annually.

The Ohio Revised Code limits the Academy's obligation for this liability to annually required payments. The Academy cannot control benefit terms or the manner in which pensions/OPEB are financed; however, the Academy does receive the benefit of employees' services in exchange for compensation including pension and OPEB.

NOTES TO THE BASIC FINANCIAL STATEMENTS FOR THE FISCAL YEAR ENDED JUNE 30, 2022

NOTE 8 - DEFINED BENEFIT PENSION PLANS - (Continued)

GASB 68/75 assumes the liability is solely the obligation of the employer, because (1) they benefit from employee services; and (2) State statute requires funding to come from these employers. All pension contributions to date have come solely from these employers (which also includes pension costs paid in the form of withholdings from employees). The retirement systems may allocate a portion of the employer contributions to provide for these OPEB benefits. In addition, health care plan enrollees pay a portion of the health care costs in the form of a monthly premium. State statute requires the retirement systems to amortize unfunded pension liabilities within 30 years. If the pension amortization period exceeds 30 years, each retirement system's board must propose corrective action to the State legislature. Any resulting legislative change to benefits or funding could significantly affect the net pension/OPEB liability (asset). Resulting adjustments to the net pension/OPEB liability (asset) would be effective when the changes are legally enforceable. The Ohio Revised Code permits, but does not require, the retirement systems to provide healthcare to eligible benefit recipients.

The remainder of this note includes the required pension disclosures. See Note 9 for the required OPEB disclosures.

The proportionate share of each plan's unfunded benefits is presented as a long-term *net pension/OPEB liability (asset)* on the accrual basis of accounting. Any liability for the contractually required pension contribution outstanding at the end of the year is included in intergovernmental payable.

Plan Description - School Employees Retirement System (SERS)

Plan Description - The Academy's non-teaching employees participate in SERS, a cost-sharing multiple-employer defined benefit pension plan administered by SERS. SERS provides retirement, disability and survivor benefits, annual cost-of-living adjustments, and death benefits to plan members and beneficiaries. Authority to establish and amend benefits is provided by Ohio Revised Code Chapter 3309. SERS issues a publicly available, stand-alone financial report that includes financial statements, required supplementary information and detailed information about SERS' fiduciary net position. That report can be obtained by visiting the SERS website at www.ohsers.org under Employers/Audit Resources.

Age and service requirements for retirement are as follows:

	Eligible to	Eligible to
	Retire on or before	Retire after
	August 1, 2017 *	August 1, 2017
Full benefits	Any age with 30 years of service credit	Age 67 with 10 years of service credit; or Age 57 with 30 years of service credit
Actuarially reduced benefits	Age 60 with 5 years of service credit; or Age 55 with 25 years of service credit	Age 62 with 10 years of service credit; or Age 60 with 25 years of service credit

^{*} Members with 25 years of service credit as of August 1, 2017 will be included in this plan.

Annual retirement benefits are calculated based on final average salary multiplied by a percentage that varies based on years of service; 2.2% for the first thirty years of service and 2.5% for years of service credit over 30. Final average salary is the average of the highest three years of salary.

An individual whose benefit effective date is before April 1, 2018, is eligible for a cost-of-living adjustment (COLA) on the first anniversary date of the benefit. Beginning April 1, 2018, new benefit recipients must wait until the fourth anniversary of their benefit for COLA eligibility. The COLA is added each year to the base benefit amount on the anniversary date of the benefit. A three-year COLA suspension was in effect for all benefit recipients for the years 2018, 2019, and 2020. Upon resumption of the COLA, it will be indexed to the percentage increase in the CPI-W, not to exceed 2.5% and with a floor of 0%. In 2021, the Board of Trustees approved a 2.5% cost-of-living adjustment (COLA) for eligible retirees and beneficiaries in 2022.

NOTES TO THE BASIC FINANCIAL STATEMENTS FOR THE FISCAL YEAR ENDED JUNE 30, 2022

NOTE 8 - DEFINED BENEFIT PENSION PLANS - (Continued)

Funding Policy - Plan members are required to contribute 10.00% of their annual covered salary and the Academy is required to contribute 14.00% of annual covered payroll. The contribution requirements of plan members and employers are established and may be amended by the SERS' Retirement Board up to statutory maximum amounts of 10.00% for plan members and 14.00% for employers. The Retirement Board, acting with the advice of the actuary, allocates the employer contribution rate among four of the System's funds (Pension Trust Fund, Death Benefit Fund, Medicare B Fund, and Health Care Fund). For the fiscal year ended June 30, 2022, the allocation to pension, death benefits, and Medicare B was 14.00%. For fiscal year 2022, the Retirement Board did not allocate any employer contribution to the Health Care Fund.

The Academy's contractually required contribution to SERS was \$23,766 for fiscal year 2022.

Plan Description - State Teachers Retirement System (STRS)

Plan Description - Licensed teachers participate in STRS, a cost-sharing multiple-employer public employee retirement system administered by STRS. STRS provides retirement and disability benefits to members and death and survivor benefits to beneficiaries. STRS issues a stand-alone financial report that includes financial statements, required supplementary information and detailed information about STRS' fiduciary net position. That report can be obtained by writing to STRS, 275 E. Broad St., Columbus, OH 43215-3771, by calling (888) 227-7877, or by visiting the STRS website at www.strsoh.org.

New members have a choice of three retirement plans: a Defined Benefit (DB) Plan, a Defined Contribution (DC) Plan and a Combined (CO) Plan. Benefits are established by Ohio Revised Code Chapter 3307.

The DB plan offers an annual retirement allowance based on final average salary multiplied by a percentage that varies based on years of service. Effective August 1, 2015, the calculation is 2.20% of final average salary for the five highest years of earnings multiplied by all years of service. In April 2017, the Retirement Board made the decision to reduce COLA granted on or after July 1, 2017, to 0% to preserve the fiscal integrity of the retirement system. Benefit recipients' base benefit and past cost-of living increases are not affected by this change. Eligibility changes will be phased in until August 1, 2026, when retirement eligibility for unreduced benefits will be five year of service credit and age 65, or 35 years of service credit and at least age 60.

Eligibility changes for DB Plan members who retire with actuarially reduced benefits will be phased in until August 1, 2026, when retirement eligibility will be five years of qualifying service credit and age 60, or 30 years of service credit at any age.

The DC Plan allows members to place all of their member contributions and 9.53% of the 14% employer contributions into an investment account. Investment allocation decisions are determined by the member. The remaining 4.47% of the 14% employer rate is allocated to the defined benefit unfunded liability. A member is eligible to receive a retirement benefit at age 50 and termination of employment. The member may elect to receive a lifetime monthly annuity or a lump sum withdrawal.

The Combined Plan offers features of both the DB Plan and the DC Plan. In the Combined Plan, 12% of the 14% member rate goes to the DC Plan and the remaining 2% is applied to the DB Plan. Member contributions to the DC Plan are allocated among investment choices by the member, and contributions to the DB Plan from the employer and the member are used to fund the defined benefit payment at a reduced level from the regular DB Plan. The defined benefit portion of the Combined Plan payment is payable to a member on or after age 60 with five years of service. The defined contribution portion of the account may be taken as a lump sum payment or converted to a lifetime monthly annuity after termination of employment at age 50 and after termination of employment.

NOTES TO THE BASIC FINANCIAL STATEMENTS FOR THE FISCAL YEAR ENDED JUNE 30, 2022

NOTE 8 - DEFINED BENEFIT PENSION PLANS - (Continued)

New members who choose the DC Plan or Combined Plan will have another opportunity to reselect a permanent plan during their fifth year of membership. Members may remain in the same plan or transfer to another STRS plan. The optional annuitization of a member's defined contribution account or the defined contribution portion of a member's Combined Plan account to a lifetime benefit results in STRS bearing the risk of investment gain or loss on the account. STRS has therefore included all three plan options as one defined benefit plan for GASB 68 reporting purposes.

A DB or Combined Plan member with five or more years of credited service who is determined to be disabled may qualify for a disability benefit. New members must have at least ten years of qualifying service credit that apply for disability benefits. Members in the DC Plan who become disabled are entitled only to their account balance. Eligible survivors of members who die before service retirement may qualify for monthly benefits. If a member of the DC Plan dies before retirement benefits begin, the member's designated beneficiary is entitled to receive the member's account balance.

Funding Policy - Employer and member contribution rates are established by the State Teachers Retirement Board and limited by Chapter 3307 of the Ohio Revised Code. The fiscal year 2022 employer and employee contribution rate of 14% was equal to the statutory maximum rates. For fiscal year 2022, the full employer contribution was allocated to pension.

The Academy's contractually required contribution to STRS was \$73,828 for fiscal year 2022.

Pension Liabilities, Pension Expense, and Deferred Outflows of Resources and Deferred Inflows of Resources Related to Pensions

The net pension liability was measured as of June 30, 2021, and the total pension liability used to calculate the net pension liability was determined by an actuarial valuation as of that date. The Academy's proportion of the net pension liability was based on the Academy's share of contributions to the pension plan relative to the projected contributions of all participating entities.

Following is information related to the proportionate share and pension expense:

		SERS		STRS	 Total
Proportion of the net pension					
liability prior measurement date	0.	.00482510%	0.	00363102%	
Proportion of the net pension					
liability current measurement date	0.	.00496870%	0.	00374313%	
Change in proportionate share	0.00014360%		0.00011211%		
Proportionate share of the net					
pension liability	\$	183,331	\$	478,593	\$ 661,924
Pension expense	\$	(47,350)	\$	(74,373)	\$ (121,723)

NOTES TO THE BASIC FINANCIAL STATEMENTS FOR THE FISCAL YEAR ENDED JUNE 30, 2022

NOTE 8 - DEFINED BENEFIT PENSION PLANS - (Continued)

At June 30, 2022, the Academy reported deferred outflows of resources and deferred inflows of resources related to pensions from the following sources:

	SERS		STRS		 Total
Deferred outflows of resources					
Differences between expected and					
actual experience	\$	18	\$	14,784	\$ 14,802
Changes of assumptions		3,860		132,770	136,630
Difference between employer contributions					
and proportionate share of contributions/					
change in proportionate share		7,491		13,912	21,403
Contributions subsequent to the					
measurement date		23,766		73,828	 97,594
Total deferred outflows of resources	\$	35,135	\$	235,294	\$ 270,429
		SERS		STRS	Total
Deferred inflows of resources					
Differences between expected and					
actual experience	\$	4,755	\$	3,000	\$ 7,755
Net difference between projected and					
actual earnings on pension plan investments		94,421		412,453	506,874
Difference between employer contributions and proportionate share of contributions/					
change in proportionate share		21,278		143,580	 164,858
Total deferred inflows of resources	\$	120,454	\$	559,033	\$ 679,487

\$97,594 reported as deferred outflows of resources related to pension resulting from Academy contributions subsequent to the measurement date will be recognized as a reduction of the net pension liability in the fiscal year ending June 30, 2023.

Other amounts reported as deferred outflows of resources and deferred inflows of resources related to pension will be recognized in pension expense as follows:

	 SERS	STRS		Total	
Fiscal Year Ending June 30:	 				
2023	\$ (39,813)	\$	(137,736)	\$	(177,549)
2024	(17,839)		(114,427)		(132,266)
2025	(22,450)		(67,121)		(89,571)
2026	 (28,983)		(78,283)		(107,266)
Total	\$ (109,085)	\$	(397,567)	\$	(506,652)

NOTES TO THE BASIC FINANCIAL STATEMENTS FOR THE FISCAL YEAR ENDED JUNE 30, 2022

NOTE 8 - DEFINED BENEFIT PENSION PLANS - (Continued)

Actuarial Assumptions - SERS

SERS' total pension liability was determined by their actuaries in accordance with GASB Statement No. 67, as part of their annual actuarial valuation for each defined benefit retirement plan. Actuarial valuations of an ongoing plan involve estimates of the value of reported amounts (e.g., salaries, credited service) and assumptions about the probability of occurrence of events far into the future (e.g., mortality, disabilities, retirements, employment termination). Actuarially determined amounts are subject to continual review and potential modifications, as actual results are compared with past expectations and new estimates are made about the future.

Projections of benefits for financial reporting purposes are based on the substantive plan (the plan as understood by the employers and plan members) and include the types of benefits provided at the time of each valuation and the historical pattern of sharing benefit costs between the employers and plan members to that point. The projection of benefits for financial reporting purposes does not explicitly incorporate the potential effects of legal or contractual funding limitations.

Actuarial calculations reflect a long-term perspective. For a newly hired employee, actuarial calculations will take into account the employee's entire career with the employer and also take into consideration the benefits, if any, paid to the employee after termination of employment until the death of the employee and any applicable contingent annuitant. In many cases actuarial calculations reflect several decades of service with the employer and the payment of benefits after termination.

Key methods and assumptions used in calculating the total pension liability in the latest actuarial valuation, prepared as of June 30, 2021, are presented below:

Wage inflation:

Current measurement date 2.40% Prior measurement date 3.00%

Future salary increases, including inflation:

Current measurement date 3.25% to 13.58% Prior measurement date 3.50% to 18.20%

COLA or ad hoc COLA:

Current measurement date 2.00% Prior measurement date 2.50%

Investment rate of return:

Current measurement date 7.00% net of system expenses
Prior measurement date 7.50% net of system expenses

Discount rate:

Current measurement date 7.00%
Prior measurement date 7.50%

Actuarial cost method Entry age normal (level percent of payroll)

In 2021, Mortality rates were based on the PUB-2010 General Employee Amount Weight Below Median Healthy Retiree mortality table projected to 2017 with ages set forward 1 year and adjusted 94.20% for males and set forward 2 years and adjusted 81.35% for females. Mortality among disabled members were based upon the PUB-2010 General Disabled Retiree mortality table projected to 2017 with ages set forward 5 years and adjusted 103.3% for males and set forward 3 years and adjusted 106.8% for females. Future improvement in mortality rates is reflected by applying the MP-2020 projection scale generationally.

NOTES TO THE BASIC FINANCIAL STATEMENTS FOR THE FISCAL YEAR ENDED JUNE 30, 2022

NOTE 8 - DEFINED BENEFIT PENSION PLANS - (Continued)

In the prior measurement date, the mortality rates were based on the RP-2014 Blue Collar Mortality Table with fully generational projection and a five-year age set-back for both males and females. Mortality among service retired members, and beneficiaries were based upon the RP-2014 Blue Collar Mortality Table with fully generational projection with Scale BB, 120% of male rates, and 110% of female rates. Mortality among disabled members was based upon the RP-2000 Disabled Mortality Table, 90% for male rates and 100% for female rates, set back five years is used for the period after disability retirement.

The most recent experience study was completed for the five-year period ended June 30, 2020.

The long-term return expectation for the Pension Plan Investments has been determined using a building-block approach and assumes a time horizon, as defined in SERS' *Statement of Investment Policy*. A forecasted rate of inflation serves as the baseline for the return expectation. Various real return premiums over the baseline inflation rate have been established for each asset class. The long-term expected nominal rate of return has been determined by calculating a weighted average of the expected real return premiums for each asset class, adding the projected inflation rate, and adding the expected return from rebalancing uncorrelated asset classes.

The target allocation and best estimates of arithmetic real rates of return for each major asset class are summarized in the following table:

	Target	Long-Term Expected
Asset Class	Allocation	Real Rate of Return
Cash	2.00 %	(0.33) %
US Equity	24.75	5.72
Non-US Equity Developed	13.50	6.55
Non-US Equity Emerging	6.75	8.54
Fixed Income/Global Bonds	19.00	1.14
Private Equity	11.00	10.03
Real Estate/Real Assets	16.00	5.41
Multi-Asset Strategy	4.00	3.47
Private Debt/Private Credit	3.00	5.28
Total	100.00 %	

Discount Rate - The total pension liability was calculated using the discount rate of 7.00%. The projection of cash flows used to determine the discount rate assumed the contributions from employers and from the members would be computed based on contribution requirements as stipulated by state statute. Projected inflows from investment earnings were calculated using the long-term assumed investment rate of return (7.00%). Based on those assumptions, the plan's fiduciary net position was projected to be available to make all future benefit payments of current plan members. Therefore, the long-term expected rate of return on pension plan investments was applied to all periods of projected benefits to determine the total pension liability.

Sensitivity of the Academy's Proportionate Share of the Net Pension Liability to Changes in the Discount Rate - Net pension liability is sensitive to changes in the discount rate, and to illustrate the potential impact the following table presents the net pension liability calculated using the discount rate of 7.00%, as well as what each plan's net pension liability would be if it were calculated using a discount rate that is one percentage point lower (6.00%), or one percentage point higher (8.00%) than the current rate.

			(Current		
	1%	1% Decrease		Discount Rate		Increase
Academy's proportionate share						
of the net pension liability	\$	305,017	\$	183,331	\$	80,707

NOTES TO THE BASIC FINANCIAL STATEMENTS FOR THE FISCAL YEAR ENDED JUNE 30, 2022

NOTE 8 - DEFINED BENEFIT PENSION PLANS - (Continued)

Actuarial Assumptions - STRS

Key methods and assumptions used in the latest actuarial valuation, reflecting experience study results used in the June 30, 2021, actuarial valuation are presented below:

	June 30, 2021	June 30, 2020
Inflation	2.50%	2.50%
Projected salary increases	12.50% at age 20 to	12.50% at age 20 to
	2.50% at age 65	2.50% at age 65
Investment rate of return	7.00%, net of investment expenses, including inflation	7.45%, net of investment expenses, including inflation
Discount rate of return	7.00%	7.45%
Payroll increases	3.00%	3.00%
Cost-of-living adjustments (COLA)	0.00%	0.00%

For the June 30, 2021, actuarial valuation, post-retirement mortality rates are based on the RP-2014 Annuitant Mortality Tables with 50% of rates through age 69, 70% of rates between ages 70 and 79, 90% of rates between ages 80 and 84, and 100% of rates thereafter, projected forward generationally using mortality improvement scale MP-2016. Preretirement mortality rates are based on RP-2014 Employee Mortality Tables, projected forward generationally using mortality improvement scale MP-2016. Post-retirement disabled mortality rates are based on the RP-2014 Disabled Mortality Tables with 90% of rates for males and 100% of rates for females, projected forward generationally using mortality improvement scale MP-2016.

Actuarial assumptions used in the June 30, 2021 valuation are based on the results of an actuarial experience study for the period July 1, 2011 through June 30, 2016.

STRS Ohio's investment consultant develops an estimate range for the investment return assumption based on the target allocation adopted by the Retirement Board. The target allocation and long-term expected rate of return for each major asset class are summarized as follows:

Asset Class	Target Allocation	Long-Term Expected Real Rate of Return *
Domestic Equity	28.00 %	7.35 %
International Equity	23.00	7.55
Alternatives	17.00	7.09
Fixed Income	21.00	3.00
Real Estate	10.00	6.00
Liquidity Reserves	1.00	2.25
Total	100.00 %	

^{*10-}Year geometric nominal returns, which include the real rate of return and inflation of 2.25% and does not include investment expenses. Over a 30-year period, STRS' investment consultant indicates that the above target allocations should generate a return above the actuarial rate of return, without net value added by management.

NOTES TO THE BASIC FINANCIAL STATEMENTS FOR THE FISCAL YEAR ENDED JUNE 30, 2022

NOTE 8 - DEFINED BENEFIT PENSION PLANS - (Continued)

Discount Rate - The discount rate used to measure the total pension liability was 7.00% as of June 30, 2021. The projection of cash flows used to determine the discount rate assumes that member and employer contributions will be made at the statutory contribution rates in accordance with the rates described previously. For this purpose, only employer contributions that are intended to fund benefits of current plan members and their beneficiaries are included. Based on those assumptions, STRS Ohio's fiduciary net position was projected to be available to make all projected future benefit payments to current plan members as of June 30, 2021. Therefore, the long-term expected rate of return on pension plan investments of 7.00% was applied to all periods of projected benefit payments to determine the total pension liability as of June 30, 2021.

Sensitivity of the Academy's Proportionate Share of the Net Pension Liability to Changes in the Discount Rate - The following table represents the net pension liability as of June 30, 2021, calculated using the current period discount rate assumption of 7.00%, as well as what the net pension liability would be if it were calculated using a discount rate that is one percentage point lower (6.00%) or one percentage point higher (8.00%) than the current assumption:

	Current							
	1%	1% Decrease		count Rate	1% Increase			
Academy's proportionate share								
of the net pension liability	\$	896,226	\$	478,593	\$	125,694		

Changes Between Measurement Date and Reporting Date - STRS approved a one-time 3.00% cost-of-living adjustment to eligible benefit recipients effective July 1, 2022. It is unknown what the effect this change will have on the net pension liability.

NOTE 9 - DEFINED BENEFIT OPEB PLANS

The Academy has contracted with Imagine Schools, Inc. (see Note 11.B) to provide employee services and to pay those employees. However, these contract services do not relieve the Academy of the obligation for remitting OPEB contributions. The retirement systems consider the Academy as the Employer-of-Record and the Academy is ultimately responsible for remitting retirement contributions to the systems noted below.

Net OPEB Liability/Asset

See Note 8 for a description of the net OPEB liability (asset).

Plan Description - School Employees Retirement System (SERS)

Health Care Plan Description - The Academy contributes to the SERS Health Care Fund, administered by SERS for non-certificated retirees and their beneficiaries. For GASB 75 purposes, this plan is considered a cost-sharing other postemployment benefit (OPEB) plan. SERS' Health Care Plan provides healthcare benefits to eligible individuals receiving retirement, disability, and survivor benefits, and to their eligible dependents. Members who retire after June 1, 1986, need 10 years of service credit, exclusive of most types of purchased credit, to qualify to participate in SERS' health care coverage. In addition to age and service retirees, disability benefit recipients and beneficiaries who are receiving monthly benefits due to the death of a member or retiree, are eligible for SERS' health care coverage. Most retirees and dependents choosing SERS' health care coverage are over the age of 65 and therefore enrolled in a fully insured Medicare Advantage plan; however, SERS maintains a traditional, self-insured preferred provider organization for its non-Medicare retiree population. For both groups, SERS offers a self-insured prescription drug program. Health care is a benefit that is permitted, not mandated, by statute. The financial report of the Plan is included in the SERS Annual Comprehensive Financial Report which can be obtained on SERS' website at www.ohsers.org under Employers/Audit Resources.

NOTES TO THE BASIC FINANCIAL STATEMENTS FOR THE FISCAL YEAR ENDED JUNE 30, 2022

NOTE 9 - DEFINED BENEFIT OPEB PLANS - (Continued)

Access to health care for retirees and beneficiaries is permitted in accordance with Section 3309 of the Ohio Revised Code. The Health Care Fund was established and is administered in accordance with Internal Revenue Code Section 105(e). SERS' Retirement Board reserves the right to change or discontinue any health plan or program. Active employee members do not contribute to the Health Care Plan. The SERS Retirement Board established the rules for the premiums paid by the retirees for health care coverage for themselves and their dependents or for their surviving beneficiaries. Premiums vary depending on the plan selected, qualified years of service, Medicare eligibility, and retirement status.

Funding Policy - State statute permits SERS to fund the health care benefits through employer contributions. Each year, after the allocation for statutorily required pensions and benefits, the Retirement Board may allocate the remainder of the employer contribution of 14% of covered payroll to the Health Care Fund in accordance with the funding policy. For the fiscal year ended June 30, 2022, SERS did not allocate any employer contributions to post-employment health care. An additional health care surcharge on employers is collected for employees earning less than an actuarially determined minimum compensation amount, pro-rated if less than a full year of service credit was earned. For fiscal year 2022, this amount was \$25,000. Statutes provide that no employer shall pay a health care surcharge greater than 2% of that employer's SERS-covered payroll; nor may SERS collect in aggregate more than 1.5% of the total statewide SERS-covered payroll for the health care surcharge. For fiscal year 2022, the Academy's surcharge obligation was \$3,283.

The surcharge added to the allocated portion of the 14% employer contribution rate is the total amount assigned to the Health Care Fund. The Academy's contractually required contribution to SERS was \$3,283 for fiscal year 2022 and is reported in intergovernmental payable.

Plan Description - State Teachers Retirement System (STRS)

Plan Description - The State Teachers Retirement System of Ohio (STRS) administers a cost-sharing Health Plan administered for eligible retirees who participated in the defined benefit or combined pension plans offered by STRS. Ohio law authorizes STRS to offer this plan. Benefits include hospitalization, physicians' fees, prescription drugs and partial reimbursement of monthly Medicare Part B premiums. The Medicare Part B monthly reimbursement elimination date was postponed indefinitely. The Plan is included in the report of STRS which can be obtained by visiting www.strsoh.org or by calling (888) 227-7877.

Funding Policy - Ohio Revised Code Chapter 3307 authorizes STRS to offer the Plan and gives the Retirement Board discretionary authority over how much, if any, of the health care costs will be absorbed by STRS. Active employee members do not contribute to the Health Care Plan. Nearly all health care plan enrollees, for the most recent year, pay a portion of the health care costs in the form of a monthly premium. Under Ohio law, funding for post-employment health care may be deducted from employer contributions, currently 14% of covered payroll. For the fiscal year ended June 30, 2022, STRS did not allocate any employer contributions to post-employment health care.

OPEB Liabilities/Assets, OPEB Expense, and Deferred Outflows of Resources and Deferred Inflows of Resources Related to OPEB

The net OPEB liability/asset was measured as of June 30, 2021, and the total OPEB liability/asset used to calculate the net OPEB liability/asset was determined by an actuarial valuation as of that date. The Academy's proportion of the net OPEB liability/asset was based on the Academy's share of contributions to the respective retirement systems relative to the contributions of all participating entities.

NOTES TO THE BASIC FINANCIAL STATEMENTS FOR THE FISCAL YEAR ENDED JUNE 30, 2022

NOTE 9 - DEFINED BENEFIT OPEB PLANS - (Continued)

Following is information related to the proportionate share and OPEB expense:

	SERS		STRS		Total	
Proportion of the net OPEB						
liability/asset prior measurement date	0	.00454950%	C	.00363102%		
Proportion of the net OPEB						
liability/asset current measurement date	0	.00474080%	<u>C</u>	.00374313%		
Change in proportionate share	0	.00019130%	0	.00011211%		
Proportionate share of the net						
OPEB liability	\$	89,724	\$	-	\$	89,724
Proportionate share of the net						
OPEB asset	\$	-	\$	(78,921)	\$	(78,921)
OPEB expense	\$	(15,988)	\$	(9,009)	\$	(24,997)

At June 30, 2022, the Academy reported deferred outflows of resources and deferred inflows of resources related to OPEB from the following sources:

	SERS		STRS		Total
Deferred outflows of resources		·		·	
Differences between expected and					
actual experience	\$ 956	\$	2,811	\$	3,767
Changes of assumptions	14,076		5,042		19,118
Difference between employer contributions					
and proportionate share of contributions/					
change in proportionate share	2,843		56		2,899
Contributions subsequent to the					
measurement date	 3,283				3,283
Total deferred outflows of resources	\$ 21,158	\$	7,909	\$	29,067
	SERS	;	STRS		Total
Deferred inflows of resources					
Differences between expected and					
actual experience	\$ 44,686	\$	14,461	\$	59,147
Net difference between projected and					
actual earnings on OPEB plan investments	1,950		21,875		23,825
Changes of assumptions	12,287		47,079		59,366
Difference between employer contributions and proportionate share of contributions/					
change in proportionate share	59,354		11,642		70,996
	 37,334		11,012)

\$3,283 reported as deferred outflows of resources related to OPEB resulting from Academy contributions subsequent to the measurement date will be recognized as a reduction of the net OPEB liability/asset in the fiscal year ending June 30, 2023.

NOTES TO THE BASIC FINANCIAL STATEMENTS FOR THE FISCAL YEAR ENDED JUNE 30, 2022

NOTE 9 - DEFINED BENEFIT OPEB PLANS - (Continued)

Other amounts reported as deferred outflows of resources and deferred inflows of resources related to OPEB will be recognized in OPEB expense as follows:

	SERS		STRS	Total		
Fiscal Year Ending June 30:						
2023	\$	(25,215)	\$ (25,052)	\$	(50,267)	
2024		(25,227)	(24,506)		(49,733)	
2025		(23,190)	(24,000)		(47,190)	
2026		(18,079)	(10,526)		(28,605)	
2027		(7,855)	(3,151)		(11,006)	
Thereafter		(836)	 87		(749)	
Total	\$	(100,402)	\$ (87,148)	\$	(187,550)	

Actuarial Assumptions - SERS

The total OPEB liability is determined by SERS' actuaries in accordance with GASB Statement No. 74, as part of their annual actuarial valuation for each retirement plan. Actuarial valuations of an ongoing plan involve estimates of the value of reported amounts (e.g., salaries, credited service) and assumptions about the probability of occurrence of events far into the future (e.g., mortality, disabilities, retirements, employment terminations). Actuarially determined amounts are subject to continual review and potential modifications, as actual results are compared with past expectations and new estimates are made about the future.

Projections of benefits for financial reporting purposes are based on the substantive plan (the plan as understood by the employers and plan members) and include the types of benefits provided at the time of each valuation and the historical pattern of sharing benefit costs between the employers and plan members to that point. The projection of benefits for financial reporting purposes does not explicitly incorporate the potential effects of legal or contractual funding limitations.

Actuarial calculations reflect a long-term perspective. For a newly hired employee, actuarial calculations will take into account the employee's entire career with the employer and also take into consideration the benefits, if any, paid to the employee after termination of employment until the death of the employee and any applicable contingent annuitant. In many cases, actuarial calculations reflect several decades of service with the employer and the payment of benefits after termination.

NOTES TO THE BASIC FINANCIAL STATEMENTS FOR THE FISCAL YEAR ENDED JUNE 30, 2022

NOTE 9 - DEFINED BENEFIT OPEB PLANS - (Continued)

Key methods and assumptions used in calculating the total OPEB liability in the latest actuarial valuation date of June 30, 2021 are presented below:

Wage inflation:	
Current measurement date	2.40%
Prior measurement date	3.00%
Future salary increases, including inflation:	
Current measurement date	3.25% to 13.58%
Prior measurement date	3.50% to 18.20%
Investment rate of return:	
Current measurement date	7.00% net of investment
	expense, including inflation
Prior measurement date	7.50% net of investment
	expense, including inflation
Municipal bond index rate:	
Current measurement date	1.92%
Prior measurement date	2.45%
Single equivalent interest rate, net of plan investment expense,	
including price inflation:	
Current measurement date	2.27%
Prior measurement date	2.63%
Medical trend assumption:	
Current measurement date	
Medicare	5.125 to 4.400%
Pre-Medicare	6.750 to 4.400%
Prior measurement date	
Medicare	5.25 to 4.75%
Pre-Medicare	7.00 to 4.75%

In 2021, Mortality rates were based on the PUB-2010 General Employee Amount Weight Below Median Healthy Retiree mortality table projected to 2017 with ages set forward 1 year and adjusted 94.20% for males and set forward 2 years and adjusted 81.35% for females. Mortality among disabled members were based upon the PUB-2010 General Disabled Retiree mortality table projected to 2017 with ages set forward 5 years and adjusted 103.3% for males and set forward 3 years and adjusted 106.8% for females. Future improvement in mortality rates is reflected by applying the MP-2020 projection scale generationally.

In the prior measurement date, the mortality rates were based on the RP-2014 Blue Collar Mortality Table with fully generational projection and a five-year age set-back for both males and females. Mortality among service retired members, and beneficiaries were based upon the RP-2014 Blue Collar Mortality Table with fully generational projection with Scale BB, 120% of male rates, and 110% of female rates. Mortality among disabled members was based upon the RP-2000 Disabled Mortality Table, 90% for male rates and 100% for female rates, set back five years is used for the period after disability retirement.

The most recent experience study was completed for the five-year period ended June 30, 2020.

NOTES TO THE BASIC FINANCIAL STATEMENTS FOR THE FISCAL YEAR ENDED JUNE 30, 2022

NOTE 9 - DEFINED BENEFIT OPEB PLANS - (Continued)

The long-term expected rate of return on plan assets is reviewed as part of the actuarial five-year experience study. The most recent study covers fiscal years 2015 through 2020 and was adopted by the Board in 2021. Several factors are considered in evaluating the long-term rate of return assumption including long-term historical data, estimates inherent in current market data, and a log-normal distribution analysis in which best-estimate ranges of expected future real rates of return were developed by the investment consultant for each major asset class. These ranges were combined to produce the long-term expected rate of return, 7.00%, by weighting the expected future real rates of return by the target asset allocation percentage and then adding expected inflation. The capital market assumptions developed by the investment consultant are intended for use over a 10-year horizon and may not be useful in setting the long-term rate of return for funding pension plans which covers a longer timeframe. The assumption is intended to be a long-term assumption and is not expected to change absent a significant change in the asset allocation, a change in the inflation assumption, or a fundamental change in the market that alters expected returns in future years.

The target asset allocation and best estimates of arithmetic real rates of return for each major asset class, as used in the June 30, 2020 five-year experience study, are summarized as follows:

	Target	Long-Term Expected
Asset Class	Allocation	Real Rate of Return
Cash	2.00 %	(0.33) %
US Equity	24.75	5.72
Non-US Equity Developed	13.50	6.55
Non-US Equity Emerging	6.75	8.54
Fixed Income/Global Bonds	19.00	1.14
Private Equity	11.00	10.03
Real Estate/Real Assets	16.00	5.41
Multi-Asset Strategy	4.00	3.47
Private Debt/Private Credit	3.00	5.28
Total	100.00 %	

Discount Rate - The discount rate used to measure the total OPEB liability at June 30, 2021 was 2.27%. The discount rate used to measure total OPEB liability prior to June 30, 2021 was 2.63%. The projection of cash flows used to determine the discount rate assumed that contributions will be made from members and the System at the contribution rate of 1.50% of projected covered payroll each year, which includes a 1.50% payroll surcharge and no contributions from the basic benefits plan. Based on these assumptions, the OPEB plan's fiduciary net position was projected to become insufficient to make all projected future benefit payments of current System members by SERS actuaries. The Municipal Bond Index Rate is used in the determination of the SEIR for both the June 30, 2020 and the June 30, 2021 total OPEB liability. The Municipal Bond Index rate is the single rate that will generate a present value of benefit payments equal to the sum of the present value determined by the long-term expected rate of return, and the present value determined by discounting those benefits after the date of depletion. The Municipal Bond Index Rate is 1.92% at June 30, 2021 and 2.45% at June 30, 2020.

Sensitivity of the Academy's Proportionate Share of the Net OPEB Liability to Changes in the Discount Rate and Changes in the Health Care Cost Trend Rates - The net OPEB liability is sensitive to changes in the discount rate and the health care cost trend rate. The following table presents the net OPEB liability, what the net OPEB liability would be if it were calculated using a discount rate that is 1 percentage point lower (1.27%) and higher (3.27%) than the current discount rate (2.27%). Also shown is what the net OPEB liability would be based on health care cost trend rates that are 1 percentage point lower (5.75% decreasing to 3.40%) and higher (7.75% decreasing to 5.40%) than the current rate (6.75% decreasing to 4.40%).

NOTES TO THE BASIC FINANCIAL STATEMENTS FOR THE FISCAL YEAR ENDED JUNE 30, 2022

NOTE 9 - DEFINED BENEFIT OPEB PLANS - (Continued)

			(Current		
	1%	Decrease	Disc	ount Rate	1%	Increase
Academy's proportionate share of the net OPEB liability	\$	111,178	\$	89,724	\$	72,584
	1%	Decrease	-	Current end Rate	1%	Increase
Academy's proportionate share of the net OPEB liability	\$	69,080	\$	89,724	\$	117,297

Actuarial Assumptions - STRS

Key methods and assumptions used in the latest actuarial valuation, reflecting experience study results used in the June 30, 2021, actuarial valuation, compared with June 30, 2020, are presented below:

	June 3	0, 2021	June 30, 2020			
Inflation	2.50%		2.50%			
Projected salary increases	12.50% at age 20) to	12.50% at age 20) to		
	2.50% at age 65		2.50% at age 65			
Investment rate of return	7.00%, net of invexpenses, include		7.45%, net of investment expenses, including inflation			
Payroll increases	3.00%		3.00%			
Cost-of-living adjustments (COLA)	0.00%		0.00%			
Discount rate of return	7.00%		7.45%			
Blended discount rate of return	N/A		N/A			
Health care cost trends						
	Initial	Ultimate	Initial	Ultimate		
Medical						
Pre-Medicare	5.00%	4.00%	5.00%	4.00%		
Medicare	-16.18%	4.00%	-6.69%	4.00%		
Prescription Drug						
Pre-Medicare	6.50%	4.00%	6.50%	4.00%		
Medicare	29.98%	4.00%	11.87%	4.00%		

Projections of benefits include the historical pattern of sharing benefit costs between the employers and retired plan members.

For healthy retirees the mortality rates are based on the RP-2014 Annuitant Mortality Tables with 50% of rates through age 69, 70% of rates between ages 70 and 79, 90% of rates between ages 80 and 84, and 100% of rates thereafter, projected forward generationally using mortality improvement scale MP-2016. For disabled retirees, mortality rates are based on the RP-2014 Disabled Mortality Tables with 90% of rates for males and 100% of rates for females, projected forward generationally using mortality improvement scale MP-2016.

Actuarial assumptions used in the June 30, 2021 valuation are based on the results of an actuarial experience study for the period July 1, 2011 through June 30, 2016.

Assumption Changes Since the Prior Measurement Date - The discount rate was adjusted to 7.00% from 7.45% for the June 30, 2021 valuation.

NOTES TO THE BASIC FINANCIAL STATEMENTS FOR THE FISCAL YEAR ENDED JUNE 30, 2022

NOTE 9 - DEFINED BENEFIT OPEB PLANS - (Continued)

Benefit Term Changes Since the Prior Measurement Date - The non-Medicare subsidy percentage was increased effective January 1, 2022 from 2.055% to 2.100%. The non-Medicare frozen subsidy base premium was increased effective January 1, 2022. The Medicare Part D subsidy was updated to reflect it is expected to be negative in CY2022. The Part B monthly reimbursement elimination date was postponed indefinitely.

STRS' investment consultant develops an estimate range for the investment return assumption based on the target allocation adopted by the Retirement Board. The target allocation and long-term expected rate of return for each major asset class are summarized as follows:

Asset Class	Target Allocation	Long-Term Expected Real Rate of Return *
Domestic Equity	28.00 %	7.35 %
International Equity	23.00	7.55
Alternatives	17.00	7.09
Fixed Income	21.00	3.00
Real Estate	10.00	6.00
Liquidity Reserves	1.00	2.25
Total	100.00 %	

^{*10-}Year geometric nominal returns, which include the real rate of return and inflation of 2.25% and does not include investment expenses. Over a 30-year period, STRS' investment consultant indicates that the above target allocations should generate a return above the actuarial rate of return, without net value added by management.

Discount Rate - The discount rate used to measure the total OPEB asset was 7.00% as of June 30, 2021. The projection of cash flows used to determine the discount rate assumed STRS Ohio continues to allocate no employer contributions to the health care fund. Based on these assumptions, the OPEB plan's fiduciary net position was projected to be available to make all projected future benefit payments to current plan members as of June 30, 2021. Therefore, the long-term expected rate of return on health care fund investments of 7.00% was applied to all periods of projected health care costs to determine the total OPEB liability as of June 30, 2021.

Sensitivity of the Academy's Proportionate Share of the Net OPEB Asset to Changes in the Discount and Health Care Cost Trend Rate - The following table represents the net OPEB asset as of June 30, 2021, calculated using the current period discount rate assumption of 7.00%, as well as what the net OPEB asset would be if it were calculated using a discount rate that is one percentage point lower (6.00%) or one percentage point higher (8.00%) than the current assumption. Also shown is the net OPEB asset as if it were calculated using health care cost trend rates that are one percentage point lower or one percentage point higher than the current health care cost trend rates.

			(Current		
	1% Decrease		Discount Rate		1% Increase	
Academy's proportionate share of the net OPEB asset	\$	66,597	\$	78,921	\$	89,216
	1%	Decrease	-	Current end Rate	1%	Increase
Academy's proportionate share of the net OPEB asset	\$	88,798	\$	78,921	\$	66,706

NOTES TO THE BASIC FINANCIAL STATEMENTS FOR THE FISCAL YEAR ENDED JUNE 30, 2022

NOTE 10 - RISK MANAGEMENT

The Academy is exposed to various risks of loss related to torts; theft of, damage to and destruction of assets; errors and omissions; injuries to employees; and natural disasters. During fiscal year 2022, the Academy maintained the following coverage: general liability, automobile liability, and excess/umbrella liability through Philadelphia Indemnity Insurance and workers compensation and employer's liability through MEMIC Indemnity Company.

Coverage	Limits of Coverage
General liability:	
Each occurrence	\$ 1,000,000
General aggregate	3,000,000
Medical expenses	10,000
Personal & advertising injury	1,000,000
Damages to rented premises, per occurrence	100,000
Products - aggregate	3,000,000
Automobile liability: Combined single limit - each accident	1,000,000
Excess/umbrella liability:	
Each occurrence	10,000,000
Aggregate	10,000,000
Workers compensation and employers liability: Each accident Disease - each employee Disease - policy limit	1,000,000 1,000,000 1,000,000

Settled claims have not exceeded commercial coverage in the past three years. There were no significant reduction in coverage from the prior year.

NOTE 11 - CONTRACTS

A. Sponsor Contract

The Academy entered into a sponsorship contract commencing on July 1, 2013 and ending on June 30, 2018, with the North Central Ohio Educational Service Center (the "Sponsor") for its establishment. On May 11, 2018, the Academy sponsorship contract was signed, commencing July 1, 2018 and ending June 30, 2023. The Sponsor shall carry out the responsibilities established by law, including:

- Monitor the Academy's compliance with all applicable laws and with the terms of the contract;
- Monitor and evaluate the academic and fiscal performance and the organization of the Academy on at least an annual basis;
- Provide technical assistance to the Academy in complying with all laws and terms of the contract;
- Take steps to intervene in the Academy's operation to correct problems with overall performance, declare the Academy to be on a probationary status pursuant to ORC Section 3314.073, suspend the operation of the Academy pursuant to ORC 3314.072 or terminate the contract pursuant to ORC 3314.07, as determined necessary by the Sponsor;

NOTES TO THE BASIC FINANCIAL STATEMENTS FOR THE FISCAL YEAR ENDED JUNE 30, 2022

NOTE 11 - CONTRACTS - (Continued)

- Establish a plan of action to be undertaken in the event the Academy experiences financial difficulties or closes prior to the end of a school year;
- Other activities designed to specifically benefit the Academy;
- Report on an annual basis the results of the evaluation conducted to the ODE and to the parents of students enrolled in the Academy;
- Review the financial and enrollment records of the Academy at least once per month with the Governing Board or the Academy's fiscal officer and provide a written report regarding the review within 10 days of the review;
- Annually submit by the 15th day of August a report to the ODE and to the Governing Board describing the amount and type of expenditures made to provide monitoring, oversight, and technical assistance to the Academy;
- Annually verify that a finding for recovery has not been issued by the Ohio Auditor of State against any member of the Governing Board, employee of the Academy, or any operator of the Academy;
- Perform such other duties as set forth in the agreement entered into with the ODE pursuant to ORC 3314.015(B).

The Academy paid the Sponsor \$36,248 for services during fiscal year 2022.

B. Operating Contract

The Academy entered into an operating contract with Imagine Schools, Inc. for management consulting services. The contract shall continue until termination or expiration without renewal of the charter. Imagine Schools, Inc. is required to provide the following services:

- Personnel and human resources administration
- Program of instruction
- Purchasing and contracts
- Budgeting, financial reporting and audit preparation
- Compliance issues
- Curriculum research and development
- Marketing and publicity
- Equipment and facilities
- Grant preparation and management

For the services listed above, the Academy is required to pay a fee to Imagine Schools, Inc. The fee is equal to approximately 50 percent of the total per pupil allowance received from the State of Ohio and of State and/or Federal grant funds received by the Academy for the creation and operation of its school. Imagine Schools, Inc. charges the Academy (retains) an amount equaling the excess of unrestricted revenue over expense. Payments to Imagine Schools, Inc. amounted to \$1,658,589 during fiscal year 2022.

At June 30, 2022, the Academy reported accounts payable to Imagine Schools, Inc. in the amount of \$93,724. This payable consists primarily of intergovernmental receivables (grants and amounts due from the retirement systems) to be transferred to Imagine Schools, Inc. to cover expenses incurred by Imagine Schools, Inc. on the Academy's behalf, in accordance with the operating contract.

NOTES TO THE BASIC FINANCIAL STATEMENTS FOR THE FISCAL YEAR ENDED JUNE 30, 2022

NOTE 11 - CONTRACTS - (Continued)

At June 30, 2022, the Academy had accounts receivable of \$3,739 from Imagine Schools, Inc. to cover the intergovernmental payables related to the amounts due to the retirement systems at fiscal year-end, in accordance with the operating contract.

C. Computer Services Contract

The Academy entered into a contract with the North Central Ohio Computer Cooperative/Heartland Council of Governments (NCOCC/H-COG) for computer services. The contract is in effect from July 1, 2021 through June 30, 2022. Imagine Schools, Inc., on behalf of the Academy, paid NCOCC/H-COG for services provided during the year.

D. Service Contract

The Academy entered into a service agreement with the Sponsor on December 15, 2015, for various staffing services detailed in the agreement, for a term of ten years commencing January 1, 2016 and ending on July 31, 2026.

NOTE 12 - PURCHASED SERVICES EXPENSES

For fiscal year 2022, purchased services expenses were as follows:

	Amount
Operating fees	\$ 1,658,589
Sponsorship fees	36,248
Professional and technical services	8,304
Property services	11,055
Total	\$1,714,196

THIS SPACE IS INTENTIONALLY LEFT BLANK

NOTES TO THE BASIC FINANCIAL STATEMENTS FOR THE FISCAL YEAR ENDED JUNE 30, 2022

NOTE 13 - OPERATING COMPANY EXPENSES

For the fiscal year ended June 30, 2022, Imagine Schools, Inc. and its affiliates incurred the following expenses (reported on cash-basis) on behalf of the Academy:

Expenses (Object Code)	Regular Instruction (1100 Function) Codes)	Special Instruction (1200 Function) Codes)	Other Instruction (1400 & 1900 Function) Codes)	Support Services (2000 Function) Codes)	Non- Instructional* (3000 - 7000 Function) Codes)	Total
Direct expenses:						
Salaries and wages (100)	\$ 330,482	\$ 135,075	\$ -	\$ 254,529	\$ -	\$ 720,086
Employees' benefits (200)	154,537	59,831	-	86,491	-	300,859
Professional & technical						
services (410)	101,292	5,679	60,284	345,274	679,813	1,192,342
Property services (420)	-	-	-	38,676	-	38,676
Utilities (450)	-	-	-	73,847	-	73,847
Contracted craft or						
trade services (460)	-	-	-	892	106,776	107,668
Transportation (480)	-	-	-	13,200	-	13,200
Supplies (500)	45,876	1,995	-	28,844	-	76,715
Other direct costs						
(all other object codes)	10,516			45,440		55,956
Total direct expenses	642,703	202,580	60,284	887,193	786,589	2,579,349
Indirect expenses:						
Overhead			82,162	116,314	109	198,585
Total direct and						
indirect expenses	\$ 642,703	\$ 202,580	\$ 142,446	\$ 1,003,507	\$ 786,698	\$ 2,777,934

^{*}Amounts reported in non-instructional include lease payments made directly to Schoolhouse Finance, LLC.

Overhead charges are assigned to the Academy based on a percentage of revenue. These charges represent the indirect cost of services in the operation of the Academy. Such services include, but are not limited to, facilities management, equipment, operational support services, management and management consulting, board relations, human resources management, training and orientation, financial reporting and compliance, purchasing and procurement, education services, technology support and marketing and communications.

NOTE 14 - CONTINGENCIES

A. Grants

The Academy received financial assistance from federal and state agencies in the form of grants. The expenditure of funds received under these programs generally requires compliance with terms and conditions specified in the grant agreements and are subject to audit by the grantor agencies. Any disallowed claims resulting from such audits could become a liability. However, in the opinion of management, any such disallowed claims will not have a material adverse effect on the overall financial position of the Academy at June 30, 2022.

B. Litigation

The Academy is not involved in any litigation that, in the opinion of management, would have a material effect on the financial statements.

NOTES TO THE BASIC FINANCIAL STATEMENTS FOR THE FISCAL YEAR ENDED JUNE 30, 2022

NOTE 15 - RELATED PARTY TRANSACTIONS

Imagine Schools, Inc. and Schoolhouse Finance, LLC are both subsidiaries of Imagine Schools Non-Profit, Inc.

NOTE 16 - MANAGEMENT PLAN

The Academy had an increase of \$91,363 in net position and deficit net position of \$1,420,343 at June 30, 2022. The deficit net position is primarily due to the net pension liability of \$661,924, net OPEB liability of \$89,724, net OPEB asset of \$78,921, deferred outflows of resources and deferred inflows of resources related to the net pension/OPEB liability of \$299,496 and \$892,821, respectively, at June 30, 2022, and the lease payable exceeding the right to use intangible capital assets-leased building by \$124,521. The Management Company will continue to support the Academy, financially, until no longer deemed effective. The net pension and net OPEB liability/asset and related deferred outflows of resources and deferred inflows of resources are required to be reported in accordance with GASB Statements No. 68 and 71, as described in Note 8 and GASB Statement No. 75, as described in Note 9. Management intends to continue to increase Academy enrollment and improve operating efficiencies.

NOTE 17 - TAX EXEMPT STATUS

The Academy was approved under 501(c)(3) of the Internal Revenue Code as a tax exempt organization on July 9, 2014. Management is not aware of any course of action or series of events that might adversely affect the Academy's tax exempt status.

NOTE 18 - COVID-19

The United States and the State of Ohio declared a state of emergency in March of 2020 due to the COVID-19 pandemic. Ohio's state of emergency ended in June 2021 while the national state of emergency continues. During fiscal year 2022, the Academy received COVID-19 funding. The financial impact of COVID-19 and the continuing emergency measures may impact subsequent periods of the Academy. The impact on the Academy's future operating costs, revenues, and additional recovery from emergency funding, either federal or state, cannot be estimated.

REQUIRED	SUPPLEMENTARY INFORMATION

L

SCHEDULES OF REQUIRED SUPPLEMENTARY INFORMATION

SCHEDULE OF THE ACADEMY'S PROPORTIONATE SHARE OF THE NET PENSION LIABILITY SCHOOL EMPLOYEES RETIREMENT SYSTEM (SERS) OF OHIO

LAST EIGHT FISCAL YEARS

		2022		2021		2020		2019
Academy's proportion of the net pension liability	0.	00496870%	0.	00482510%	0.	00640540%	0.	00747990%
Academy's proportionate share of the net pension liability	\$	183,331	\$	319,142	\$	383,246	\$	428,388
Academy's covered payroll	\$	195,479	\$	169,157	\$	219,748	\$	245,919
Academy's proportionate share of the net pension liability as a percentage of its covered payroll		93.79%		188.67%		174.40%		174.20%
Plan fiduciary net position as a percentage of the total pension liability		82.86%		68.55%		70.85%		71.36%

Note: Information prior to 2015 was unavailable. Schedule is intended to show information for 10 years. Additional years will be displayed as they become available.

Amounts presented for each fiscal year were determined as of the Academy's measurement date which is the prior year-end.

	2018		2017	2016			2015
0.	.00758250%	0.	00730010%	0.	00742040%	0.	00401000%
\$	453,038	\$	534,300	\$	423,415	\$	202,944
\$	249,029	\$	226,714	\$	223,392	\$	116,515
	181.92%		235.67%		189.54%		174.18%
	69.50%		62.98%		69.16%		71.70%

SCHEDULES OF REQUIRED SUPPLEMENTARY INFORMATION

SCHEDULE OF THE ACADEMY'S PROPORTIONATE SHARE OF THE NET PENSION LIABILITY STATE TEACHERS RETIREMENT SYSTEM (STRS) OF OHIO

LAST EIGHT FISCAL YEARS

		2022		2021	 2020		2019
Academy's proportion of the net pension liability	0.	00374313%	0.00363102% 0.00387007%		0.00522776		
Academy's proportionate share of the net pension liability	\$	478,593	\$	878,578	\$ 855,843	\$	1,149,467
Academy's covered payroll	\$	431,586	\$	487,336	\$ 454,364	\$	594,307
Academy's proportionate share of the net pension liability as a percentage of its covered payroll		110.89%		180.28%	188.36%		193.41%
Plan fiduciary net position as a percentage of the total pension liability		87.78%		75.48%	77.40%		77.31%

Note: Information prior to 2015 was unavailable. Schedule is intended to show information for 10 years. Additional years will be displayed as they become available.

Amounts presented for each fiscal year were determined as of the Academy's measurement date which is the prior year-end.

	2018		2017		2016		2015
C	0.00555501%	C	0.00557585%	C	0.00644595%	C	0.00583018%
\$	1,319,605	\$	1,866,405	\$	1,781,472	\$	1,418,102
\$	610,707	\$	586,686	\$	674,664	\$	595,685
	216.08%		318.13%		264.05%		238.06%
	75.30%		66.80%		72.10%		74.70%

SCHEDULES OF REQUIRED SUPPLEMENTARY INFORMATION

SCHEDULE OF ACADEMY PENSION CONTRIBUTIONS SCHOOL EMPLOYEES RETIREMENT SYSTEM (SERS) OF OHIO

LAST NINE FISCAL YEARS

	 2022	 2021	 2020	 2019
Contractually required contribution	\$ 23,766	\$ 27,367	\$ 23,682	\$ 29,666
Contributions in relation to the contractually required contribution	 (23,766)	 (27,367)	 (23,682)	(29,666)
Contribution deficiency (excess)	\$ 	\$ 	\$ 	\$
Academy's covered payroll	\$ 169,757	\$ 195,479	\$ 169,157	\$ 219,748
Contributions as a percentage of covered payroll	14.00%	14.00%	14.00%	13.50%

Note: The Academy began operations in fiscal year 2014; therefore, information prior to fiscal year 2014 is not applicable.

 2018	 2017	 2016	 2015	 2014
\$ 33,199	\$ 34,864	\$ 31,740	\$ 29,443	\$ 16,149
 (33,199)	(34,864)	(31,740)	 (29,443)	(16,149)
\$ 	\$ 	\$ 	\$ _	\$
\$ 245,919	\$ 249,029	\$ 226,714	\$ 223,392	\$ 116,515
13.50%	14.00%	14.00%	13.18%	13.86%

SCHEDULES OF REQUIRED SUPPLEMENTARY INFORMATION

SCHEDULE OF ACADEMY PENSION CONTRIBUTIONS STATE TEACHERS RETIREMENT SYSTEM (STRS) OF OHIO

LAST NINE FISCAL YEARS

	 2022	 2021	2020		 2019
Contractually required contribution	\$ 73,828	\$ 60,422	\$	68,227	\$ 63,611
Contributions in relation to the contractually required contribution	 (73,828)	 (60,422)		(68,227)	 (63,611)
Contribution deficiency (excess)	\$ 	\$ 	\$		\$
Academy's covered payroll	\$ 527,343	\$ 431,586	\$	487,336	\$ 454,364
Contributions as a percentage of covered payroll	14.00%	14.00%		14.00%	14.00%

Note: The Academy began operations in fiscal year 2014; therefore, information prior to fiscal year 2014 is not applicable.

 2018	 2017	 2016	 2015	 2014
\$ 83,203	\$ 85,499	\$ 82,136	\$ 94,453	\$ 77,439
 (83,203)	 (85,499)	 (82,136)	 (94,453)	 (77,439)
\$ 	\$ 	\$ 	\$ 	\$
\$ 594,307	\$ 610,707	\$ 586,686	\$ 674,664	\$ 595,685
14.00%	14.00%	14.00%	14.00%	13.00%

SCHEDULES OF REQUIRED SUPPLEMENTARY INFORMATION

SCHEDULE OF THE ACADEMY'S PROPORTIONATE SHARE OF THE NET OPEB LIABILITY SCHOOL EMPLOYEES RETIREMENT SYSTEM (SERS) OF OHIO

LAST SIX FISCAL YEARS

		2022		2021		2020		2019
Academy's proportion of the net OPEB liability	0.	.00474080%	0	0.00454950%	0	0.00623720%		00709320%
Academy's proportionate share of the net OPEB liability	\$	89,724	\$	98,876	\$	156,852	\$	196,785
Academy's covered payroll	\$	195,479	\$	169,157	\$	219,748	\$	245,919
Academy's proportionate share of the net OPEB liability as a percentage of its covered payroll		45.90%		58.45%		71.38%		80.02%
Plan fiduciary net position as a percentage of the total OPEB liability		24.08%		18.17%		15.57%		13.57%

Note: Information prior to 2017 was unavailable. Schedule is intended to show information for 10 years. Additional years will be displayed as they become available.

Amounts presented for each fiscal year were determined as of the Academy's measurement date which is the prior year-end.

	2018	2017						
0	.00765920%	0	0.00736318%					
\$	205,553	\$	209,878					
\$	249,029	\$	226,714					
	82.54%		92.57%					
	12.46%		11.49%					

SCHEDULES OF REQUIRED SUPPLEMENTARY INFORMATION

SCHEDULE OF THE ACADEMY'S PROPORTIONATE SHARE OF THE NET OPEB LIABILITY/ASSET STATE TEACHERS RETIREMENT SYSTEM (STRS) OF OHIO

LAST SIX FISCAL YEARS

		2022		2021		2020		2019
Academy's proportion of the net OPEB liability/asset	0.	0.00374313%		0.00387007%		0.	.00522776%	
Academy's proportionate share of the net OPEB liability/(asset)	\$	(78,921)	\$	(63,815)	\$	(64,098)	\$	(84,005)
Academy's covered payroll	\$	431,586	\$	487,336	\$	454,364	\$	594,307
Academy's proportionate share of the net OPEB liability/asset as a percentage of its covered payroll		18.29%		13.09%		14.11%		14.13%
Plan fiduciary net position as a percentage of the total OPEB liability/asset		174.73%		182.10%		174.70%		176.00%

Note: Information prior to 2017 was unavailable. Schedule is intended to show information for 10 years. Additional years will be displayed as they become available.

Amounts presented for each fiscal year were determined as of the Academy's measurement date which is the prior year-end.

	2018		2017
0.	.00555501%	0	.05575850%
\$	216,736	\$	298,198
\$	610,707	\$	586,686
	35.49%		50.83%
	47.10%		37.33%

SCHEDULES OF REQUIRED SUPPLEMENTARY INFORMATION

SCHEDULE OF ACADEMY OPEB CONTRIBUTIONS SCHOOL EMPLOYEES RETIREMENT SYSTEM (SERS) OF OHIO

LAST NINE FISCAL YEARS

	 2022	 2021	 2020	 2019
Contractually required contribution	\$ 3,283	\$ 1,279	\$ 759	\$ 3,373
Contributions in relation to the contractually required contribution	 (3,283)	 (1,279)	 (759)	 (3,373)
Contribution deficiency (excess)	\$ 	\$ 	\$ 	\$
Academy's covered payroll	\$ 169,757	\$ 195,479	\$ 169,157	\$ 219,748
Contributions as a percentage of covered payroll	1.93%	0.65%	0.45%	1.53%

Note: The Academy began operations in fiscal year 2014; therefore, information prior to fiscal year 2014 is not applicable.

2014	 2015	 2016	 2017	 2018	
107	\$ 3,401	\$ 3,577	\$ 4,011	\$ 2,863	\$
(107)	 (3,401)	 (3,577)	 (4,011)	 (2,863)	
	\$ 	\$ 	\$ 	\$ 	\$
116,515	\$ 223,392	\$ 226,714	\$ 249,029	\$ 245,919	\$
0.09%	1.52%	1.58%	1.61%	1.16%	

SCHEDULES OF REQUIRED SUPPLEMENTARY INFORMATION

SCHEDULE OF ACADEMY OPEB CONTRIBUTIONS STATE TEACHERS RETIREMENT SYSTEM (STRS) OF OHIO

LAST NINE FISCAL YEARS

	 2022	 2021	 2020	 2019
Contractually required contribution	\$ -	\$ -	\$ -	\$ -
Contributions in relation to the contractually required contribution	 			
Contribution deficiency (excess)	\$ 	\$ 	\$ 	\$
Academy's covered payroll	\$ 527,343	\$ 431,586	\$ 487,336	\$ 454,364
Contributions as a percentage of covered payroll	0.00%	0.00%	0.00%	0.00%

Note: The Academy began operations in fiscal year 2014; therefore, information prior to fiscal year 2014 is not applicable.

 2018	 2017	 2016	 2015	 2014
\$ -	\$ -	\$ -	\$ -	\$ 5,262
 	 	 	 	 (5,262)
\$ 	\$ 	\$ 	\$ 	\$
\$ 594,307	\$ 610,707	\$ 586,686	\$ 674,664	\$ 595,685
0.00%	0.00%	0.00%	0.00%	1.00%

NOTES TO THE REQUIRED SUPPLEMENTARY INFORMATION FOR THE FISCAL YEAR ENDED JUNE 30, 2022

PENSION

SCHOOL EMPLOYEES RETIREMENT SYSTEM (SERS) OF OHIO

Changes in benefit terms:

- ⁿ There were no changes in benefit terms from the amounts reported for fiscal years 2014-2017.
- ^a For fiscal year 2018, SERS changed from a fixed 3% annual increase to a Cost of Living Adjustment (COLA) based on the changes in the Consumer Price Index (CPI-W), with a cap of 2.5% and a floor of 0%.
- ^a There were no changes in benefit terms from the amounts previously reported for fiscal year 2019.
- ^a There were no changes in benefit terms from the amounts previously reported for fiscal year 2020.
- ^a There were no changes in benefit terms from the amounts previously reported for fiscal year 2021.
- For fiscal year 2022, SERS changed from a Cost of Living Adjustment (COLA) of 2.5% to 2.0%.

Changes in assumptions:

- ^a There were no changes in methods and assumptions used in the calculation of actuarial determined contributions for fiscal years 2014-2016.
- For fiscal year 2017, the following changes of assumptions affected the total pension liability since the prior measurement date: (a) the assumed rate of inflation was reduced from 3.25% to 3.00%, (b) payroll growth assumption was reduced from 4.00% to 3.50%, (c) assumed real wage growth was reduced from 0.75% to 0.50%, (d) rates of withdrawal, retirement and disability were updated to reflect recent experience, (e) mortality among active members was updated to RP-2014 Blue Collar Mortality Table with fully generational projection and a five year age set-back for both males and females, (f) mortality among service retired members and beneficiaries was updated to the following RP-2014 Blue Collar Mortality Table with fully generational projection with Scale BB, 120% of male rates and 110% of female rates, (g) mortality among disabled members was updated to RP-2000 Disabled Mortality Table, 90% for male rates and 100% for female rates, set back five years is used for the period after disability retirement and (h) the discount rate was reduced from 7.75% to 7.50%.
- ^a There were no changes in methods and assumptions used in the calculation of actuarial determined contributions for fiscal year 2018.
- ^a There were no changes in methods and assumptions used in the calculation of actuarial determined contributions for fiscal year 2019.
- ^a There were no changes in methods and assumptions used in the calculation of actuarial determined contributions for fiscal year 2020.
- ^a There were no changes in methods and assumptions used in the calculation of actuarial determined contributions for fiscal year 2021.
- For fiscal year 2022, the following changes of assumptions affected the total pension liability since the prior measurement date: (a) wage inflation decreased from 3.00% to 2.40%, (b) future salary increases changed from 3.50%-18.20% to 3.25%-13.58%, (c) investment rate of return decreased from 7.50% to 7.00%, (d) discount rate decreased from 7.50% to 7.00% and (e) mortality tables changed from the RP-2014 Blue Collar mortality table to the PUB-2010 General Employee Amount Weight Below Median Healthy Retiree mortality table.

STATE TEACHERS RETIREMENT SYSTEM (STRS) OF OHIO

Changes in benefit terms:

- ^a There were no changes in benefit terms from the amounts reported for fiscal years 2014-2017.
- [□] For fiscal year 2018, STRS decreased the Cost of Living Adjustment (COLA) to zero.
- ^a There were no changes in benefit terms from amounts previously reported for fiscal year 2019.
- ^a There were no changes in benefit terms from amounts previously reported for fiscal year 2020.
- ^a There were no changes in benefit terms from amounts previously reported for fiscal year 2021.
- ^a There were no changes in benefit terms from amounts previously reported for fiscal year 2022.

Changes in assumptions:

- There were no changes in methods and assumptions used in the calculation of actuarial determined contributions for fiscal years 2014-2017.
- For fiscal year 2018, the following changes of assumption affected the total pension liability since the prior measurement date: (a) the long-term expected rate of return was reduced from 7.75% to 7.45%, (b) the inflation assumption was lowered from 2.75% to 2.50%, (c) the payroll growth assumption was lowered to 3.00%, (d) total salary increases rate was lowered by decreasing the merit component of the individual salary increases, in addition to a decrease of 0.25% due to lower inflation, (e) the healthy and disabled mortality assumptions were updated to the RP-2014 mortality tables with generational improvement scale MP-2016 and (f) rates of retirement, termination and disability were modified to better reflect anticipated future experience.
- ^a There were no changes in methods and assumptions used in the calculation of actuarial determined contributions for fiscal year 2019.
- ^a There were no changes in methods and assumptions used in the calculation of actuarial determined contributions for fiscal year 2020.
- ^a There were no changes in methods and assumptions used in the calculation of actuarial determined contributions for fiscal year 2021.
- ^a For fiscal year 2022, the following changes of assumption affected the total pension liability since the prior measurement date: (a) the long-term expected rate of return was reduced from 7.45% to 7.00% and (b) the discount rate of return was reduced from 7.45% to 7.00%.

(Continued)

NOTES TO THE REQUIRED SUPPLEMENTARY INFORMATION (CONTINUED) FOR THE FISCAL YEAR ENDED JUNE 30, 2022

OTHER POSTEMPLOYMENT BENEFITS (OPEB)

SCHOOL EMPLOYEES RETIREMENT SYSTEM (SERS) OF OHIO

Changes in benefit terms:

ⁿ There were no changes in benefit terms from the amounts reported for fiscal years 2014-2022.

Changes in assumptions:

- ^a There were no changes in methods and assumptions used in the calculation of actuarial determined contributions for fiscal year 2017.
- For fiscal year 2018, the following changes of assumptions affected the total OPEB liability since the prior measurement date: (a) assumed rate of inflation was reduced from 3.25% to 3.00%, (b) payroll growth assumption was reduced from 4.00% to 3.50%, (c) assumed real wage growth was reduced from 0.75% to 0.50%, (d) rates of withdrawal, retirement, and disability were updated to reflect recent experience, (e) mortality among active members was updated to the following: RP-2014 Blue Collar Mortality Table with fully generational projection and a five-year age set-back for both males and females, (f) mortality among service retired members and beneficiaries was updated to the following: RP-2014 Blue Collar Mortality Table with fully generational projection with Scale BB, 120% of male rates, and 110% of female rates, (g) mortality among disabled members was updated to the following: RP-2000 Disabled Mortality Table, 90% for male rates and 100% for female rates, set back five years is used for the period after disability retirement, (h) the municipal bond index rate increased from 2.92% to 3.56% and (i) the single equivalent interest rate, net of plan investment expense, including price inflation increased from 2.98% to 3.63%.
- For fiscal year 2019, the following changes of assumptions affected the total OPEB liability since the prior measurement date: (a) the discount rate increased from 3.63% to 3.70%, (b) the health care cost trend rates for Medicare were changed from a range of 5.50%-5.00% to a range of 5.375%-4.75% and Pre-Medicare were changed from a range of 7.50%-5.00% to a range of 7.25%-4.75%, (c) the municipal bond index rate increased from 3.56% to 3.62% and (d) the single equivalent interest rate, net of plan investment expense, including price inflation increased from 3.63% to 3.70%.
- For fiscal year 2020, the following changes of assumptions affected the total OPEB liability since the prior measurement date: (a) the discount rate decreased from 3.70% to 3.22%, (b) the health care cost trend rates for Medicare were changed from a range of 5.375%-4.75% to a range of 5.25%-4.75% and Pre-Medicare were changed from a range of 7.25%-4.75% to a range of 7.00%-4.75%, (c) the municipal bond index rate decreased from 3.62% to 3.13% and (d) the single equivalent interest rate, net of plan investment expense, including price inflation decreased from 3.70% to 3.22%.
- ^a For fiscal year 2021, the following changes of assumptions affected the total OPEB liability since the prior measurement date: (a) the discount rate decreased from 3.22% to 2.63% and (b) the municipal bond index rate decreased from 3.13% to 2.45%.
- For fiscal year 2022, the following changes of assumptions affected the total pension liability since the prior measurement date: (a) wage inflation decreased from 3.00% to 2.40%, (b) future salary increases changed from 3.50%-18.20% to 3.25%-13.58%, (c) investment rate of return decreased from 7.50% to 7.00%, (d) discount rate decreased from 7.50% to 7.00% and (e) mortality tables changed from the RP-2014 Blue Collar mortality table to the PUB-2010 General Employee Amount Weight Below Median Healthy Retiree mortality table.

STATE TEACHERS RETIREMENT SYSTEM (STRS) OF OHIO

Changes in benefit terms:

- ^a There were no changes in benefit terms from the amounts previously reported for fiscal year 2017.
- ^a For fiscal year 2018, STRS reduced the subsidy multiplier for non-Medicare benefit recipients from 2.1% to 1.9% per year of service. Medicare Part B premium reimbursements were discontinued for certain survivors and beneficiaries and all remaining Medicare Part B premium reimbursements will be discontinued beginning January 2019.
- ^a For fiscal year 2019, STRS increased the subsidy multiplier for non-Medicare benefit recipients from 1.9% to 1.944% per year of service effective January 1, 2019. The non-Medicare frozen subsidy base premium was increased January 1, 2019 and all remaining Medicare Part B premium reimbursements will be discontinued beginning January 1, 2020.
- ^a For fiscal year 2020, STRS increased the subsidy percentage from 1.944% to 1.984% effective January 1, 2020. The Medicare subsidy percentages were adjusted effective January 1, 2021 to 2.1% for the Medicare plan. The Medicare Part B monthly reimbursement elimination date was postponed to January 1, 2021.
- ^a For fiscal year 2021, the non-Medicare subsidy percentage was increased effective January 1, 2021 from 1.984% to 2.055% per year of service. The non-Medicare frozen subsidy base premium was increased effective January 1, 2021. The Medicare subsidy percentages were adjusted effective January 1, 2021 to 2.1% for the AMA Medicare plan. The Medicare Part B monthly reimbursement elimination date was postponed indefinitely.
- ^a For fiscal year 2022, the non-Medicare subsidy percentage was increased effective January 1, 2022 from 2.055% to 2.100%. The non-Medicare frozen subsidy base premium was increased effective January 1, 2022. The Medicare Part D subsidy was updated to reflect it is expected to be negative in CY2022. The Part B monthly reimbursement elimination date was postponed indefinitely.

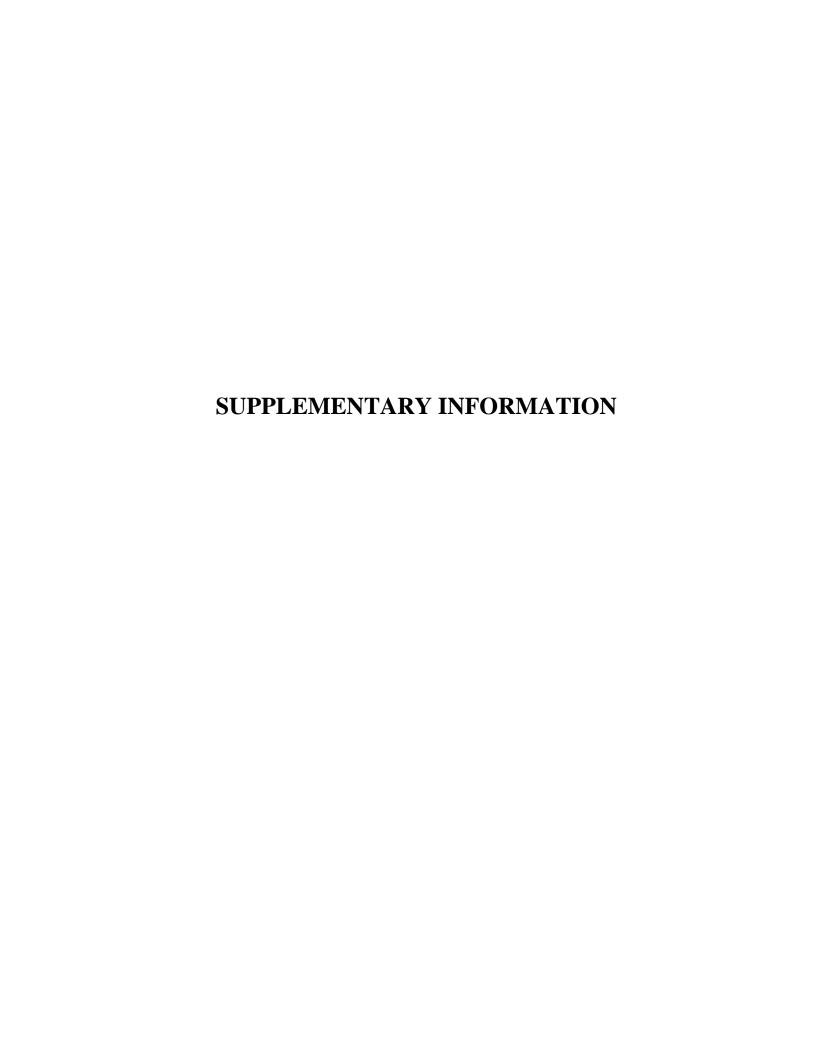
56 (Continued)

NOTES TO THE REQUIRED SUPPLEMENTARY INFORMATION (CONTINUED) FOR THE FISCAL YEAR ENDED JUNE 30, 2022

OTHER POSTEMPLOYMENT BENEFITS (OPEB) (CONTINUED)

Changes in assumptions:

- ^a There were no changes in methods and assumptions used in the calculation of actuarial determined contributions for fiscal year 2017.
- For fiscal year 2018, the following changes of assumptions affected the total OPEB liability since the prior measurement date: (a) the discount rate was increased from 3.26% to 4.13% based on the methodology defined under GASB Statement No. 74, Financial Reporting for Postemployment Benefit Plans Other Than Pension Plans (OPEB), (b) the long term expected rate of return was reduced from 7.75% to 7.45%, (c) valuation year per capita health care costs were updated, and the salary scale was modified, (d) the percentage of future retirees electing each option was updated based on current data and the percentage of future disabled retirees and terminated vested participants electing health coverage were decreased and (e) the assumed mortality, disability, retirement, withdrawal and future health care cost trend rates were modified along with the portion of rebated prescription drug costs.
- For fiscal year 2019, the following changes of assumptions affected the total OPEB liability/asset since the prior measurement date: (a) the discount rate was increased from the blended rate of 4.13% to the long-term expected rate of return of 7.45% based on the methodology defined under GASB Statement No. 74, Financial Reporting for Postemployment Benefit Plans Other Than Pension Plans (OPEB) and (b) decrease in health care cost trend rates from 6.00%-11.00% initial; 4.50% ultimate down to Medical Pre-Medicare 6.00% and Medicare 5.00% initial; 4.00% ultimate and Prescription Drug Pre-Medicare 8.00% and Medicare (5.23%) initial; 4.00% ultimate.
- For fiscal year 2020, health care cost trend rates were changed to the following: medical pre-Medicare from 6.00% initial 4.00% ultimate down to 5.87% initial 4.00% ultimate; medical Medicare from 5.00% initial 4.00% ultimate down to 4.93% initial 4.00% ultimate; prescription drug pre-Medicare from 8.00% initial 4.00% ultimate down to 7.73% initial 4.00% ultimate and (5.23%) initial 4.00% ultimate up to 9.62% initial 4.00% ultimate.
- ^a For fiscal year 2021, health care cost trend rates were changed to the following: medical pre-Medicare from 5.87% initial 4.00% ultimate down to 5.00% initial 4.00% ultimate; medical Medicare from 4.93% initial 4.00% ultimate down to -6.69% initial 4.00% ultimate; prescription drug pre-Medicare from 7.73% initial 4.00% ultimate down to 6.50% initial 4.00% ultimate; prescription drug Medicare from 9.62% initial 4.00% ultimate up to 11.87% initial 4.00% ultimate.
- For fiscal year 2022, the following changes of assumption affected the total OPEB liability since the prior measurement date: (a) the long-term expected rate of return was reduced from 7.45% to 7.00%, (b) the discount rate of return was reduced from 7.45% to 7.00% and (c) health care cost trend rates were changed to the following: medical Medicare from -6.69% initial 4.00% ultimate down to -16.18% initial 4.00% ultimate; prescription drug Medicare from 11.87% initial 4.00% ultimate up to 29.98% initial 4.00% ultimate.



IMAGINE LEADERSHIP ACADEMY SCHEDULE OF EXPENDITURES OF FEDERAL AWARDS FOR THE FISCAL YEAR ENDED JUNE 30, 2022

FEDERAL GRANTOR/ SUB GRANTOR/ PROGRAM TITLE	ASSISTANCE LISTING NUMBER	PASS-THROUGH ENTITY IDENTIFYING NUMBER / ADDITIONAL AWARD IDENTIFICATION	TOTAL EXPENDITURES OF FEDERAL AWARDS
U.S. DEPARTMENT OF AGRICULTURE PASSED THROUGH THE OHIO DEPARTMENT OF EDUCATION	_		
Child Nutrition Cluster: School Breakfast Program	10.553	2022	\$ 36,444
National School Lunch Program COVID-19 - National School Lunch Program Total National School Lunch Program	10.555 10.555	2022 COVID-19, 2022	67,779 16,171 83,950
Total Child Nutrition Cluster			120,394
COVID-19 - State Pandemic Electronic Benefit Transfer (P-EBT) Administrative Costs Grant	10.649	COVID-19, 2022	614
Total U.S. Department of Agriculture			121,008
U.S. DEPARTMENT OF TREASURY PASSED THROUGH THE OHIO DEPARTMENT OF EDUCATION	_		
COVID-19 - Coronavirus Relief Fund - Broadband Ohio Connectivity COVID-19 - Coronavirus Relief Fund - Other Education Entities Total U.S. Department of Treasury and Coronavirus Relief Fund	21.019 21.019	COVID-19, 2021 COVID-19, 2021	10,516 1,071 11,587
U.S. FEDERAL COMMUNICATION COMMISSION DIRECT	_		
COVID-19 - Emergency Connectivity Fund Program Total U.S. Federal Communication Commission	32.009	COVID-19, ECF2190028959, 2022	26,000 26,000
U.S. DEPARTMENT OF EDUCATION PASSED THROUGH THE OHIO DEPARTMENT OF EDUCATION	_		
Title I Grants to Local Educational Agencies - Supplemental School Improvement Title I Grants to Local Educational Agencies Title I Grants to Local Educational Agencies Title I Grants to Local Educational Agencies - Expanding Opportunities for Each Child Non-Competitive Total Title I Grants to Local Educational Agencies	84.010A 84.010A 84.010A 84.010A	84.010A, 2022 84.010A, 2021 84.010A, 2022 84.010A, 2022	27,085 4,704 131,130 3,435 166,354
Special Education Cluster (IDEA): Special Education_Grants to States (IDEA, Part B) COVID-19 - Special Education_Grants to States (IDEA, Part B) Total Special Education Grants to States	84.027A 84.027X	84.027A, 2022 COVID-19, 84.027X, 2022	33,294 1,000 34,294
Special Education_Preschool Grants (IDEA Preschool) COVID-19 - Special Education_Preschool Grants (IDEA Preschool) - ARP Total Special Education-Preschool Grants	84.173A 84.173X	84.173A, 2022 COVID-19, 84.173X, 2022	94 480 574
Total Special Education Cluster (IDEA)			34,868
Student Support and Academic Enrichment Program	84.424A	84.424A, 2022	20,687
Supporting Effective Instruction State Grants	84.367A	84.367A, 2022	9,322
COVID-19 - Elementary and Secondary School Emergency Relief (ESSER) Fund COVID-19 - Elementary and Secondary School Emergency Relief (ESSER) Fund COVID-19 - Elementary and Secondary School Emergency Relief (ESSER II) Fund COVID-19 - American Rescue Plan - Elementary and Secondary School Emergency Relief (ARP ESSER) Fund Total Education Stabilization Fund (ESF)	84.425D 84.425D 84.425D 84.425U	COVID-19, 84.425D, 2021 COVID-19, 84.425D, 2022 COVID-19, 84.425D, 2022 COVID-19, 84.425U, 2022	3,600 21,442 500,838 53,510 579,390
Total U.S. Department of Education			810,621
Total Expenditures of Federal Awards			\$ 969,216

 $\label{thm:companying} \textit{The accompanying notes are an integral part of this schedule}.$

NOTES TO THE SCHEDULE OF EXPENDITURES OF FEDERAL AWARDS 2 CFR 200.510(b)(6)
FOR THE FISCAL YEAR ENDED JUNE 30, 2022

NOTE 1 – BASIS OF PRESENTATION & SUMMARY OF SIGNIFICANT ACCOUNTING POLICIES

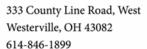
The accompanying Schedule of Expenditures of Federal Awards (the Schedule) includes the federal award activity of the Imagine Leadership Academy, Summit County, Ohio (the "Academy") under programs of the federal government for the fiscal year ended June 30, 2022 and is prepared in accordance with the cash basis of accounting. The information on this Schedule is prepared in accordance with the requirements of Title 2 U.S. Code of Federal Regulations Part 200, *Uniform Administrative Requirements, Cost Principles, and Audit Requirements for Federal Awards* (Uniform Guidance). Because the Schedule presents only a selected portion of the operations of the Academy, it is not intended to and does not present the financial position or changes in financial position or cash flows of the Academy. Such expenditures are recognized following cost principles contained in Uniform Guidance wherein certain types of expenditures may or may not be limited to as to reimbursement.

NOTE 2 – DE MINIMIS COST RATE

CFR Section 200.414 of the Uniform Guidance allows a non-federal entity that has never received a negotiated indirect cost rate to charge a de minimis rate of 10% of modified total direct costs to indirect costs. The Academy has elected not to use the 10-percent de minimis indirect cost rate as allowed under the Uniform Guidance.

NOTE 3 – CHILD NUTRITION CLUSTER

The Academy commingles cash receipts from the U.S. Department of Agriculture with similar State grants. When reporting expenditures on this Schedule, the Academy assumes it expends federal monies first.





jginc.biz

Independent Auditor's Report on Internal Control Over Financial Reporting and on Compliance and Other Matters Based on an Audit of Financial Statements Performed in Accordance With Government Auditing Standards

Imagine Leadership Academy Summit County 2405 Romig Road Akron, Ohio 44320

To the Members of the Board of Education:

We have audited, in accordance with the auditing standards generally accepted in the United States of America and the standards applicable to financial audits contained in *Government Auditing Standards* issued by the Comptroller General of the United States, the financial statements of the Imagine Leadership Academy, Summit County, Ohio, as of and for the fiscal year ended June 30, 2022, and the related notes to the financial statements, which collectively comprise the Imagine Leadership Academy's basic financial statements, and have issued our report thereon dated March 24, 2023, wherein we noted as discussed in Note 3.A to the financial statements, the Imagine Leadership Academy adopted a change in accounting principle by implementing GASB Statement No. 87, "*Leases*" and GASB Implementation Guide 2019-3, "*Leases*", which recognized a lease payable at July 1, 2021 that was equally offset by recognizing an intangible right-to-use asset. As discussed in Note 3.B to the financial statements, the Imagine Leadership Academy restated the beginning net position as it was determined that a liability should not be reported for the advances payable to the operating company in accordance with the operating contract with Imagine Schools, Inc. Additionally, as described in Note 18 to the financial statements, the financial impact of COVID-19 and the continuing emergency measures may impact subsequent periods.

Report on Internal Control over Financial Reporting

In planning and performing our audit of the financial statements, we considered the Imagine Leadership Academy's internal control over financial reporting (internal control) as a basis for designing audit procedures that are appropriate in the circumstances for the purpose of expressing our opinion on the financial statements, but not for the purpose of expressing an opinion on the effectiveness of the Imagine Leadership Academy's internal control. Accordingly, we do not express an opinion on the effectiveness of the Imagine Leadership Academy's internal control.

A deficiency in internal control exists when the design or operation of a control does not allow management or employees, in the normal course of performing their assigned functions, to prevent, or detect and correct, misstatements, on a timely basis. A material weakness is a deficiency, or a combination of deficiencies, in internal control, such that there is a reasonable possibility that a material misstatement of the Imagine Leadership Academy's financial statements will not be prevented, or detected and corrected, on a timely basis. A significant deficiency is a deficiency, or a combination of deficiencies, in internal control that is less severe than a material weakness, yet important enough to merit attention by those charged with governance.

Our consideration of internal control was for the limited purpose described in the first paragraph of this section and was not designed to identify all deficiencies in internal control that might be material weaknesses or, significant deficiencies. Given these limitations, during our audit we did not identify any deficiencies in internal control that we consider to be material weaknesses. However, material weaknesses or significant deficiencies may exist that were not identified.

Imagine Leadership Academy Summit County

Independent Auditor's Report on Internal Control Over Financial Reporting and on Compliance and Other Matters Based on an Audit of Financial Statements Performed in Accordance With *Government Auditing Standards* Page 2

Report on Compliance and Other Matters

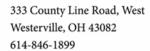
As part of obtaining reasonable assurance about whether the Imagine Leadership Academy's financial statements are free from material misstatement, we performed tests of its compliance with certain provisions of laws, regulations, contracts, and grant agreements, noncompliance with which could have a direct and material effect on the financial statements. However, providing an opinion on compliance with those provisions was not an objective of our audit, and accordingly, we do not express such an opinion. The results of our tests disclosed no instances of noncompliance or other matters that are required to be reported under *Government Auditing Standards*.

Purpose of this Report

The purpose of this report is solely to describe the scope of our testing of internal control and compliance and the results of that testing, and not to provide an opinion on the effectiveness of the Imagine Leadership Academy's internal control or on compliance. This report is an integral part of an audit performed in accordance with *Government Auditing Standards* in considering the Imagine Leadership Academy's internal control and compliance. Accordingly, this communication is not suitable for any other purpose.

Julian & Grube, Inc. March 24, 2023

Julian & Sube, Elne.





jginc.biz

Independent Auditor's Report on Compliance for Each Major Federal Program and on Internal Control Over Compliance Required by the Uniform Guidance

Imagine Leadership Academy Summit County 2405 Romig Road Akron, Ohio 44320

To the Governing Board:

Report on Compliance for Each Major Federal Program

Opinion on Each Major Federal Program

We have audited the Imagine Leadership Academy's compliance with the types of compliance requirements identified as subject to audit in the U.S. Office of Management and Budget (OMB) *Compliance Supplement* that could have a direct and material effect on each of the Imagine Leadership Academy's major federal programs for the fiscal year ended June 30, 2022. The Imagine Leadership Academy's major federal program is identified in the summary of auditor's results section of the accompanying schedule of findings.

In our opinion, the Imagine Leadership Academy complied, in all material respects, with the compliance requirements referred to above that could have a direct and material effect on each of its major federal program for the fiscal year ended June 30, 2022.

Basis for Opinion on Each Major Federal Program

We conducted our audit of compliance in accordance with auditing standards generally accepted in the United States of America (GAAS); the standards applicable to financial audits contained in *Government Auditing Standards*, issued by the Comptroller General of the United States (*Government Auditing Standards*); and the audit requirements of Title 2 U.S. *Code of Federal Regulations* Part 200, *Uniform Administrative Requirements, Cost Principles, and Audit Requirements for Federal Awards* (Uniform Guidance). Our responsibilities under those standards and the Uniform Guidance are further described in the "Auditor's Responsibilities for the Audit of Compliance" section of our report.

We are required to be independent of the Imagine Leadership Academy and to meet our other ethical responsibilities, in accordance with relevant ethical requirements relating to our audit. We believe that the audit evidence we have obtained is sufficient and appropriate to provide a basis for our opinion on compliance for each major federal program. Our audit does not provide a legal determination of the Imagine Leadership Academy's compliance with the compliance requirements referred to above.

Responsibilities of Management for Compliance

Management is responsible for compliance with the requirements referred to above and for the design, implementation, and maintenance of effective internal control over compliance with the requirements of laws, statutes, regulations, rules, and provisions of contracts or grant agreements applicable to the Imagine Leadership Academy's federal programs.

Imagine Leadership Academy
Summit County
Independent Auditor's Report on Compliance for Each Major Federal Program
and on Internal Control Over Compliance Required by the Uniform Guidance
Page 2

Auditor's Responsibilities for the Audit of Compliance

Our objectives are to obtain reasonable assurance about whether material noncompliance with the compliance requirements referred to above occurred, whether due to fraud or error, and express an opinion on the Imagine Leadership Academy's compliance based on our audit. Reasonable assurance is a high level of assurance but is not absolute assurance and therefore is not a guarantee that an audit conducted in accordance with GAAS, *Government Auditing Standards*, and the Uniform Guidance will always detect material noncompliance when it exists. The risk of not detecting material noncompliance resulting from fraud is higher than for that resulting from error, as fraud may involve collusion, forgery, intentional omissions, misrepresentations, or the override of internal control. Noncompliance with the compliance requirements referred to above is considered material if there is a substantial likelihood that, individually or in the aggregate, it would influence the judgment made by a reasonable user of the report on compliance about the Imagine Leadership Academy's compliance with the requirements of each major federal program as a whole.

In performing an audit in accordance with GAAS, Government Auditing Standards, and the Uniform Guidance, we:

- exercise professional judgment and maintain professional skepticism throughout the audit.
- identify and assess the risks of material noncompliance, whether due to fraud or error, and design and perform audit procedures responsive to those risks. Such procedures include examining, on a test basis, evidence regarding the Imagine Leadership Academy's compliance with the compliance requirements referred to above and performing such other procedures as we considered necessary in the circumstances.
- obtain an understanding of the Imagine Leadership Academy's internal control over compliance relevant to
 the audit in order to design audit procedures that are appropriate in the circumstances and to test and report
 on internal control over compliance in accordance with the Uniform Guidance, but not for the purpose of
 expressing an opinion on the effectiveness of the Imagine Leadership Academy's internal control over
 compliance. Accordingly, no such opinion is expressed.

We are required to communicate with those charged with governance regarding, among other matters, the planned scope and timing of the audit and any significant deficiencies and material weaknesses in internal control over compliance that we identified during the audit.

Report on Internal Control over Compliance

A deficiency in internal control over compliance exists when the design or operation of a control over compliance does not allow management or employees, in the normal course of performing their assigned functions, to prevent, or detect and correct, noncompliance with a type of compliance requirement of a federal program on a timely basis. A material weakness in internal control over compliance is a deficiency, or a combination of deficiencies, in internal control over compliance, such that there is a reasonable possibility that material noncompliance with a type of compliance requirement of a federal program will not be prevented, or detected and corrected, on a timely basis. A significant deficiency in internal control over compliance is a deficiency, or a combination of deficiencies, in internal control over compliance with a type of compliance requirement of a federal program that is less severe than a material weakness in internal control over compliance, yet important enough to merit attention by those charged with governance.

Our consideration of internal control over compliance was for the limited purpose described in the "Auditor's Responsibilities for the Audit of Compliance" section above and was not designed to identify all deficiencies in internal control over compliance that might be material weaknesses or significant deficiencies in internal control over compliance. Given these limitations, during our audit we did not identify any deficiencies in internal control over compliance that we consider to be material weaknesses, as defined above. However, material weaknesses or significant deficiencies in internal control over compliance may exist that were not identified.

Imagine Leadership Academy
Summit County
Independent Auditor's Report on Compliance for Each Major Federal Program
and on Internal Control Over Compliance Required by the Uniform Guidance
Page 3

Our audit was not designed for the purpose of expressing an opinion on the effectiveness of internal control over compliance. Accordingly, no such opinion is expressed.

The purpose of this report on internal control over compliance is solely to describe the scope of our testing of internal control over compliance and the results of that testing based on the requirements of the Uniform Guidance. Accordingly, this report is not suitable for any other purpose.

Julian & Grube, Inc.

Julian & Sube, Elne.

March 24, 2023

SCHEDULE OF FINDINGS 2 CFR § 200.515 JUNE 30, 2022

1. SUMMARY OF AUDITOR'S RESULTS					
(d)(1)(i)	Type of Financial Statement Opinion	Unmodified			
(d)(1)(ii)	Were there any material weaknesses in internal control reported at the financial statement level (GAGAS)?	No			
(d)(1)(ii)	Were there any other significant deficiencies in internal control reported at the financial statement level (GAGAS)?	No			
(d)(1)(iii)	Was there any reported material noncompliance at the financial statement level (GAGAS)?	No			
(d)(1)(iv)	Were there any material weaknesses in internal control reported for major federal programs?	No			
(d)(1)(iv)	Were there any significant deficiencies in internal control reported for major federal programs?	No			
(d)(1)(v)	Type of Major Program's Compliance Opinion	Unmodified			
(d)(1)(vi)	Are there any reportable findings under 2 CFR §200.516(a)?	No			
(d)(1)(vii)	Major Program (listed):	COVID-19 – Educational Stabilization Fund, ALN 84.425			
(d)(1)(viii)	Dollar Threshold: Type A/B Programs	Type A: > \$750,000 Type B: all others			
(d)(1)(ix)	Low Risk Auditee under 2 CFR § 200.520?	No			

2. FINDINGS RELATED TO THE FINANCIAL STATEMENTS REQUIRED TO BE REPORTED IN ACCORDANCE WITH GAGAS

None

3. FINDINGS AND QUESTIONED COSTS FOR FEDERAL AWARDS

None



IMAGINE LEADERSHIP ACADEMY

SUMMIT COUNTY

AUDITOR OF STATE OF OHIO CERTIFICATION

This is a true and correct copy of the report, which is required to be filed pursuant to Section 117.26, Revised Code, and which is filed in the Office of the Ohio Auditor of State in Columbus, Ohio.



Certified for Release 5/30/2023

88 East Broad Street, Columbus, Ohio 43215 Phone: 614-466-4514 or 800-282-0370